Certifying Model Accuracy under Distribution Shifts

Aounon Kumar University of Maryland aounon@umd.edu

Tom Goldstein University of Maryland tomg@cs.umd.edu Alexander Levine University of Maryland alevine0@cs.umd.edu

Soheil Feizi University of Maryland sfeizi@cs.umd.edu

Abstract

Certified robustness in machine learning has primarily focused on adversarial perturbations of the input with a fixed attack budget for each point in the data distribution. In this work, we present provable robustness guarantees on the accuracy of a model under bounded Wasserstein shifts of the data distribution. We show that a simple procedure that randomizes the input of the model within a transformation space is provably robust to distributional shifts under the transformation. Our framework allows the datum-specific perturbation size to vary across different points in the input distribution and is general enough to include fixed-sized perturbations as well. Our certificates produce guaranteed lower bounds on the performance of the model for any (natural or adversarial) shift of the input distribution within a Wasserstein ball around the original distribution. We apply our technique to: (i) certify robustness against natural (non-adversarial) transformations of images such as color shifts, hue shifts and changes in brightness and saturation, (ii) certify robustness against adversarial shifts of the input distribution, and (iii) show provable lower bounds (hardness results) on the performance of models trained on so-called "unlearnable" datasets that have been poisoned to interfere with model training. Code for our experiments is available on GitHub: https://github.com/aounon/distributional-robustness.

1 Introduction

Machine learning models often suffer significant performance loss under minor shifts in the data distribution that do not affect a human's ability to perform the same task– e.g., input noise [1, 2], image scaling, shifting and translation [3], spatial [4] and geometric transformations [5, 6], blurring [7, 8], acoustic corruptions [9] and adversarial perturbations [10–14]. Overcoming such robustness challenges is a major hurdle for deploying these models in safety-critical applications where reliability is paramount. Several training techniques have been developed to improve the empirical robustness of a model to data shifts, e.g., diversifying datasets [15], training with natural corruptions [16], data augmentations [17], contrastive learning [18–20] and adversarial training [12, 13, 21–23]. These methods are designed to withstand specific ways of introducing changes in inputs (e.g., a particular adversarial attack procedure) and may break down under a different method for generating perturbations, e.g., adversarial defenses becoming ineffective under newer attacks [11, 24–27].

Certifiable robustness, on the other hand, seeks to produce provable guarantees on the adversarial robustness of a model which hold regardless of the attack strategy. However, the study of provable robustness has mostly focused on perturbations with a fixed size budget (e.g., an ℓ_p -ball of same size) for all input points [28–40]. Among provable robustness methods, randomized smoothing based procedures have been able to successfully scale up to high-dimensional problems [28–31] and adapted effectively to other domains such as reinforcement learning [41, 42] and models with structured outputs [43]. Existing techniques do not extend to the aforementioned data shifts as

An updated version of this work titled 'Provable Robustness against Wasserstein Distribution Shifts via Input Randomization' is available on OpenReview: https://openreview.net/forum?id=HJFVrpCaGE.




Figure 1: Certified accuracies obtained for different natural transformations of CIFAR-10 images such as color shifts, hue shifts and changes in brightness and saturation. The Wasserstein distance of each distribution shift from the original distribution is defined with respect to the corresponding distance function.

the perturbations for each input point in the distribution need not have a fixed bound on their size. For example, stochastic changes in the input images of a vision model caused by lighting and weather conditions may vary across time and location. Even adversarial attacks may adjust the perturbation size depending on the input instance. Robustness against natural as well as adversarial shifts in the distribution is a major challenge for deploying machine learning algorithms in safety-critical applications such as self-driving, medical diagnosis and critical infrastructure. Verifiable robustness to both these shifts is an important goal in designing reliable real-world systems. A standard way to describe such data shifts is to constrain the Wasserstein distance between the original distribution \mathcal{D} and the shifted distribution $\tilde{\mathcal{D}}$, i.e., $W_1^d(\mathcal{D}, \tilde{\mathcal{D}}) \leq \epsilon$, for an appropriate distance function d and a real number ϵ . It essentially bounds the average perturbation size across the entire distribution instead of putting a hard budget constraint for each input point. Wasserstein distance is a standard similarity measure for probability distributions and has been extensively used to study distribution shifts [44–47]. Certifiable robustness against Wasserstein shifts is an interesting problem to study in its own right and a useful tool to have in the arsenal of provable robustness techniques in machine learning.

In this work, we present an efficient procedure to make any model robust to distributional shifts with verifiable guarantees on performance. We consider families of parameterized distribution shifts which may include shifts in the RBG color balance of an image, the hue/saturation balance, the brightness/contrast, and more. To achieve distributional robustness, we randomize the input to our model by replacing each input image with a shifted image randomly sampled from a "smoothing" distribution. By randomizing in this way, a given model can be made provably robust to any shifted distribution (natural or adversarial) within a Wasserstein radius ϵ from the original distribution.

We design robustness certificates that bound the difference between the accuracy of the robust model under the distributions \mathcal{D} and $\tilde{\mathcal{D}}$ as a function of ϵ . For a function \bar{h} representing the performance of the robust model on an input-output pair (x, y), our main theoretical result in Theorem 1 shows that

$$\left| \mathbb{E}_{(x_1,y_1)\sim\mathcal{D}}[\bar{h}(x_1,y_1)] - \mathbb{E}_{(x_2,y_2)\sim\tilde{\mathcal{D}}}[\bar{h}(x_2,y_2)] \right| \le \psi(\epsilon),$$

where ψ is a concave function that bounds the total variation between the smoothing distributions at two input points as a function of the distance between them (condition (3) in Section 3). Such an upper bound always exists for any smoothing distribution because the total variation remains between zero and one as the distance between the two input points increases. We discuss how to find the appropriate ψ for different smoothing distributions in appendix C. The above result places a Lipschitz-like bound on the change in performance with respect to the Wasserstein distance of the shifted distribution.

Robustness under distribution shifts is a fundamental problem in several areas of machine learning and our certificates could be applicable to a multitude of learning tasks. Our method does not make any assumptions on the model or significantly increase its computational requirements as it only needs one sample per input to make robust

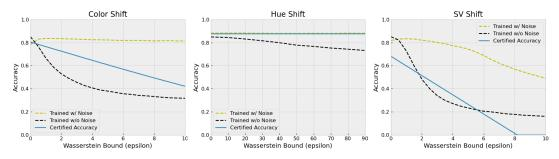


Figure 2: Comparison between the empirical performance (dashed lines) of two base models (trained on CIFAR-10 images with and without noise in transformation space) and the certified accuracy (solid line) of a robust model (noise-trained model smoothed using input randomization) under distribution shifts. The certified accuracy often outperforms the undefended model and remains reasonably close (almost overlaps for hue shift) to the model trained under noise for small shifts in the distribution.

predictions, making it viable for real-world applications that use conventional neural network architectures. The sample complexity for generating Wasserstein certificates over the entire distribution is roughly the same as obtaining adversarial certificates for a single input instance using existing randomized smoothing based techniques [28, 31]. We demonstrate the usefulness of our main theoretical result (Theorem 1) in three domains:

(i) Certifying model accuracy under natural shifts of the data distribution (Section 5): We consider three image transformations: color shift, hue shift and changes in brightness and saturation (SV shift). We define a parameter space for each of these transformations in such a way that the transformations satisfy properties, such as additive composability (equation (5)), required for the certificates. We show that by randomizing the input of a model in the parameter space of the transformation, we can derive distribution level robustness certificates which guarantee that the accuracy of the model will remain above a threshold for any shifted distribution within an ϵ -sized Wasserstein ball around the original input distribution. Figure (1) visualizes CIFAR-10 [48] images under each of these transformations and reports the corresponding certified accuracies obtained by our method. Figure (2) plots the accuracy of two base models (trained on CIFAR-10 images with and without noise in the transformation space) under a shifted distribution and compares it with the certified accuracy of a robust model (noise-trained model smoothed using input randomization). Note that we commpute the empirical accuracies of the base model (dashed lines) under random, non-adversarial perturbations in the parameter space because naturally occurring image transformations are not adversarial in nature. An adversarial attack that seeks to find the worst-case case perturbation could further lower the base models' accuracies. These results demonstrate that our certificates are significant and non-vacuous (see appendix E for more details).

(ii) Certifying population level robustness against adversarial attacks (Section 6): The distribution of instances generated by an adversarial attack can also be viewed as a shift in the input distribution within a Wasserstein bound. The Wasserstein distance of such a shift is given by the average size of the perturbation (ℓ_2 -norm) added per input instance in the data distribution. Since our certificates work for any distribution shift (natural or adversarial) satisfying the Wasserstein bound, we can certify the accuracy of models against adversarial attacks as well. Unlike existing certification techniques which assume a fixed perturbation budget across all inputs [28–31], our guarantees work for a more general threat model where the adversary is allowed to choose the perturbation size for each input instance as long as it respects the constraint on the average perturbation size over the entire data distribution. Also, our procedure only requires one sample from the smoothing distribution per input instance which makes computing population level certificates significantly more efficient than existing techniques. The certified accuracy we obtain significantly outperforms the base model under attack (figure 5a).

(iii) Hardness results for generating "unlearnable" datasets (Section 7): [49] proposed a method to make regular datasets unusable for modern deep learning models by poisoning them with adversarial perturbations to interfere with the training of the model. The intended purpose is to increase privacy for sensitive data such as personal images uploaded to social media sites. The dataset is poisoned in such a way that a model that minimizes the loss on this data distribution will have low accuracy on clean test samples. We show that our framework can obtain verifiable lower bounds on the performance of a model trained on such unlearnable datasets. Our certificates guarantee that the performance of the robust model (using input randomization) will remain above a certain threshold on the test distribution even when the base model is trained on the poisoned dataset with a smoothing noise of suitable magnitude. This demonstrates a fundamental limitation in producing unlearnable datasets.

2 Related Work

Augmenting training data with corruptions has been shown to improve empirical robustness of machine learning models [16, 17, 12, 13]. Training a model with randomly transformed inputs, such as blurring, cropping and rotating images, can improve its test performance against such perturbations. However, these methods do not seek to produce guarantees on the performance of the model with respect to the extent of the shift in the data distribution. Our method applies transformations during inference to produce verifiable performance guarantees against any shift in the data distribution within the certified Wasserstein radius. It does not depend on the underlying model's architecture or the training procedure and may be coupled with robust training techniques to improve the certified guarantees.

Smoothing based approaches that aggregate the predictions on a large number of noisy samples of the input [28–31] and that use input randomization [50] have been studied in the context of certified adversarial robustness. Certified robustness for parameterized transformations on images also exist [51]. These techniques produce instance-wise certificates and do not generate guarantees on shifts in the data distribution with varying perturbation budget across different points in the distribution. Our work also differs from instance-wise adversarial attacks and defenses [52, 53] that use the Wasserstein distance (instead of conventional ℓ_p distances) to measure difference between an image and its perturbed version. In contrast, our certificates consider the Wasserstein distance between data distributions from which images themselves are sampled.

Robustness bounds on the population loss against Wasserstein shifts under the ℓ_2 distance [54, 55] have been derived assuming Lipschitz-continuity of the base model. These bounds require the Lipschitz constant for the neural network model, which becomes extremely large for deep networks. Our certificates produce guarantees on the accuracy of an arbitrary neural model without requiring any restrictive assumptions or a global Lipschitz bound. Additionally, our approach can certify robustness under non- ℓ_p changes to the input images, such as visible color shifts, for which the ℓ_2 -norm of the perturbation in the image space will be very large. Another line of work seeks to prove generalization bounds with respect to divergence-based measures of distribution shift [56–58]. Divergence measures become arbitrarily large (e.g. KL-divergence becomes infinity) or attain their maximal value (e.g. total variation becomes one) when the supports of probability distributions do not coincide. Thus, these measures are not suitable for measuring out-of-distribution data shifts which by definition have non-overlapping support. Wasserstein distance, on the other hand, uses the spatial separation between two distributions to meaningfully measure their distance even when their supports are disjoint.

3 Preliminaries and Notations

Let \mathcal{D} be the data distribution representing a machine learning task over an input space \mathcal{X} and an output space \mathcal{Y} . We define a distribution shift as a covariate shift that only changes the distribution of the input element in samples $(x, y) \in \mathcal{X} \times \mathcal{Y}$ drawn from \mathcal{D} and leaves the output element unchanged, i.e., (x, y) changes to (\tilde{x}, y) under the shift. Given a distance function $d_{\mathcal{X}} : \mathcal{X} \times \mathcal{X} \to \mathbb{R}_{\geq 0}$ over the input space, we define the following distance function between two tuples $\tau_1 = (x_1, y_1)$ and $\tau_2 = (x_2, y_2)$ to capture the above shift:

$$d(\tau_1, \tau_2) = \begin{cases} d_{\mathcal{X}}(x_1, x_2) & \text{if } y_1 = y_2\\ \infty & \text{otherwise.} \end{cases}$$
(1)

Let $\tilde{\mathcal{D}}$ denote a shift in the original data distribution \mathcal{D} such that the Wasserstein distance under d between \mathcal{D} and $\tilde{\mathcal{D}}$ is bounded by ϵ (i.e., $W_1^d(\mathcal{D}, \tilde{\mathcal{D}}) \leq \epsilon$). Define the set of all joint probability distributions with marginals $\mu_{\mathcal{D}}$ and $\mu_{\tilde{\mathcal{D}}}$ as follows:

$$\Gamma(\mathcal{D},\tilde{\mathcal{D}}) = \bigg\{ \gamma \text{ s.t. } \int_{\mathcal{X}\times\mathcal{Y}} \gamma(\tau_1,\tau_2) d\tau_2 = \mu_{\mathcal{D}}(\tau_1) \text{ and } \int_{\mathcal{X}\times\mathcal{Y}} \gamma(\tau_1,\tau_2) d\tau_1 = \mu_{\tilde{\mathcal{D}}}(\tau_2) \bigg\}.$$

The Wasserstein bound implies that there exists an element $\gamma^* \in \Gamma(\mathcal{D}, \tilde{\mathcal{D}})$ such that

$$\mathbb{E}_{(\tau_1,\tau_2)\sim\gamma^*}[d(\tau_1,\tau_2)] \le \epsilon.$$
(2)

Let $S : \mathcal{X} \to \Delta(\mathcal{X})$ be a function mapping each element $x \in \mathcal{X}$ to a smoothing distribution S(x), where $\Delta(\mathcal{X})$ is the set of all probability distributions over \mathcal{X} . For example, smoothing with an isometric Gaussian noise distribution with variance σ^2 can be denoted as $S(x) = \mathcal{N}(x, \sigma^2 I)$. Let the total variation between the smoothing distributions at two points x_1 and x_2 be bounded by a concave increasing function ψ of the distance between them, i.e.,

$$\mathsf{TV}(\mathcal{S}(x_1), \mathcal{S}(x_2)) \le \psi(d_{\mathcal{X}}(x_1, x_2)).$$
(3)

For example, when the distance function d is the ℓ_2 -norm of the difference of x_1 and x_2 , and the smoothing distribution is an isometric Gaussian $\mathcal{N}(0, \sigma^2 I)$ with variance σ^2 , $\psi(\cdot) = \operatorname{erf}(\cdot/2\sqrt{2}\sigma)$ is a valid upper bound on the above total variation that is concave in the positive domain (see appendix C for more examples).

Consider a function $h: \mathcal{X} \times \mathcal{Y} \to [0, 1]$ that represents the accuracy of a model. For example, in the case of a classifier $\mu: \mathcal{X} \to \mathcal{Y}$ that maps inputs from space \mathcal{X} to a class label in \mathcal{Y} , $h(x, y) \coloneqq \mathbf{1}\{\mu(x) = y\}$ could indicate whether the prediction of μ on x matches the desired output label y or not. Another example could be that of segmentation/detection tasks, where y represents a region on an input image x. Then, $h(x, y) \coloneqq \mathrm{IoU}(\mu(x), y)^1$ could represent the overlap between the predicted regions $\mu(x)$ and the ground truth y. The overall accuracy of the model μ under \mathcal{D} is then given by $\mathbb{E}_{(x,y)\in\mathcal{D}}[h(x,y)]$. We define a robust model $\bar{\mu}(x) = \mu(x')$ where $x \sim \mathcal{S}(x)$. Our goal is to bound the difference in the expected performance of the robust model between the original distribution \mathcal{D} and the shifted distribution $\tilde{\mathcal{D}}$. We define a *smoothed* version of the function h to represent the performance of $\bar{\mu}$ on a given input-output pair (x, y):

$$\bar{h}(x,y) = \mathbb{E}_{x' \sim \mathcal{S}(x)}[h(x',y)]. \tag{4}$$

Our main theoretical result (Theorem 1) bounds the difference between the expected value of \bar{h} under \mathcal{D} and $\tilde{\mathcal{D}}$ using the function ψ and the Wasserstein bound ϵ .

3.1 Parameterized Transformations

We apply our distributional robustness certificates to certify the accuracy of an image classifier under natural transformations of the images such as color shifts, hue shifts and changes in brightness and saturation. We model each of them as a parameterized transformation $\mathcal{T} : \mathcal{X} \times P \to \mathcal{X}$ which is a function over the input/image space \mathcal{X} and a parameter space P which takes an image $x \in \mathcal{X}$ and a parameter vector

¹IoU stands for Intersection over Union.

 $\theta \in P$ and outputs a transformed image $x' = \mathcal{T}(x,\theta) \in \mathcal{X}$. An example of such a transformation could be a color shift in an RGB image produced by scaling the intensities in the red, green and blue channels $x = (\{x_{ij}^R\}, \{x_{ij}^G\}, \{x_{ij}^B\})$ defined as $\mathsf{CS}(x,\theta) = (2^{\theta_R}\{x_{ij}^R\}, 2^{\theta_G}\{x_{ij}^G\}, 2^{\theta_B}\{x_{ij}^B\})/\mathsf{MAX}$ for a tuple $\theta = (\theta_R, \theta_G, \theta_B)$, where MAX is the maximum of all the RGB values after scaling. Another example could be vector translations $\mathsf{VT}(x,\theta) = x + \theta$. In order to apply randomized smoothing, we assume that the transformation returns x if the parameters are all zero, i.e., $\mathcal{T}(x,0) = x$ and that the composition of two transformations with parameters θ_1 and θ_2 is a transformation with parameters $\theta_1 + \theta_2$ (additive composability), i.e.,

$$\mathcal{T}(\mathcal{T}(x,\theta_1),\theta_2) = \mathcal{T}(x,\theta_1+\theta_2).$$
(5)

Given a norm $\|\cdot\|$ in the parameter space P, we define a distance function in the input space \mathcal{X} as follows:

$$d_{\mathcal{T}}(x_1, x_2) = \begin{cases} \min\{\|\theta\| \mid \mathcal{T}(x_1, \theta) = x_2\} & \text{if } \exists \theta \text{ s.t. } \mathcal{T}(x_1, \theta) = x_2 \\ \infty & \text{otherwise.} \end{cases}$$
(6)

Now, define a smoothing distribution $S(x) = \mathcal{T}(x, \mathcal{Q}(0))$ for some distribution \mathcal{Q} in the parameter space of \mathcal{T} such that $\forall \theta \in P, \mathcal{Q}(\theta) = \theta + \mathcal{Q}(0)$ is the distribution of $\theta + \delta$ where $\delta \sim \mathcal{Q}(0)$, and $\mathsf{TV}(\mathcal{Q}(0), \mathcal{Q}(\theta)) \leq \psi(\|\theta\|)$ for a concave function ψ . For example, $\mathcal{Q}(\cdot) = \mathcal{N}(\cdot, \sigma^2 I)$ satisfies these properties for $\psi(\cdot) = \operatorname{erf}(\cdot/2\sqrt{2}\sigma)$. Then, the following lemma holds (proof in appendix B):

Lemma 1. For two points $x_1, x_2 \in \mathcal{X}$ such that $d_{\mathcal{T}}(x_1, x_2)$ is finite,

 $\mathsf{TV}(\mathcal{S}(x_1), \mathcal{S}(x_2)) \le \psi(d_{\mathcal{T}}(x_1, x_2)).$

4 Certified Distributional Robustness

In this section, we state our main theoretical result showing that the difference in the expectation of the smoothed performance function \bar{h} defined in equation (4) under the original distribution \mathcal{D} and the shifted distribution $\tilde{\mathcal{D}}$ can be bounded by the Wasserstein distance between \mathcal{D} and $\tilde{\mathcal{D}}$. Given a concave upper bound ψ on the total variation between the smoothing distributions at two points x_1 and x_2 (condition (3)), the following theorem holds.

Theorem 1. Given a function $h : \mathcal{X} \times \mathcal{Y} \to [0,1]$, define its smoothed version as $\bar{h}(x,y) = \mathbb{E}_{x' \sim \mathcal{S}(x)}[h(x',y)]$. Then,

$$\left| \mathbb{E}_{(x_1,y_1)\sim\mathcal{D}}[\bar{h}(x_1,y_1)] - \mathbb{E}_{(x_2,y_2)\sim\tilde{\mathcal{D}}}[\bar{h}(x_2,y_2)] \right| \le \psi(\epsilon).$$

We defer the proof to the appendix. The intuition behind the above guarantee is that if the overlap between the smoothing distributions between two individual points does not decrease rapidly with the distance between them, then the overlap between \mathcal{D} and $\tilde{\mathcal{D}}$ augmented with the smoothing distribution remains high when the Wasserstein distance between them is small. Thus, for a Wasserstein shift of ϵ , the accuracy of the model can be bounded as $\mathbb{E}_{(x_2,y_2)\sim\tilde{\mathcal{D}}}[\bar{h}(x_2,y_2)] \geq \mathbb{E}_{(x_1,y_1)\sim\mathcal{D}}[\bar{h}(x_1,y_1)] - \psi(\epsilon)$. But, in practice, we may only estimate $\mathbb{E}_{(x_1,y_1)\sim\mathcal{D}}[\bar{h}(x_1,y_1)]$ using a finite number of samples. In our experiments, we compute a confidence lower bound using the Clopper-Pearson method that holds with $1 - \alpha$ probability (for some $\alpha > 0$, usually 0.001) on the robust model's accuracy on the original distribution [59]. In the following sections, we will demonstrate the usefulness of this fundamental result in several applications.

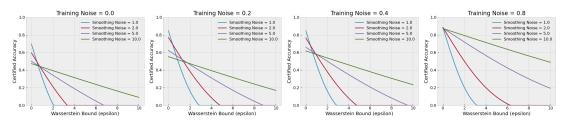


Figure 3: Certified accuracy under color shifts. Each plot corresponds to a particular training noise and each curve corresponds to a particular smoothing noise.

5 Certified Accuracy against Natural Transformations

We certify the accuracy of a ResNet-110 model trained on CIFAR-10 images under three types of image transformations: color shifts, hue shifts and variation in brightness and saturation (SV shift). We train our models with varying levels of noise in the transformation space and evaluate their certified performance using smoothing distributions of different noise levels. For color and SV shifts, we show how the certified accuracy varies as a function of the Wasserstein distance as we change the training and smoothing noise. For hue shift, we use a smoothing distribution (with fixed noise level) that is invariant to rotations in hue space and the certified accuracy remains constant with respect to the corresponding Wasserstein distance. Training each model for 90 epochs takes a few hours on a single NVIDIA GeForce RTX 2080 Ti GPU and computing the distribution level Wasserstein certificates using 10^5 samples with 99.9% confidence takes about 25 seconds.

5.1 Color Shifts

Denote an RGB image x as an $H \times W$ array of pixels where the red, green and blue components of the pixel in the *i*th row and *j*th column are given by the tuple $x_{ij} = (r, g, b)_{ij}$. Let r_{\max}, g_{\max} and b_{\max} be the maximum values of the red, green and blue channels, respectively. Assume that the RGB values are in the interval [0, 1] normalized such that the maximum over all intensity values is one, i.e., $\max(r_{\max}, g_{\max}, b_{\max}) = 1$. Define a color shift of the image x for a parameter vector $\theta \in \mathbb{R}^3$ as

$$\mathsf{CS}(x,\theta) = \left\{ \frac{(2^{\theta_R}r, 2^{\theta_G}g, 2^{\theta_B}b)_{ij}}{\max(2^{\theta_R}r_{\max}, 2^{\theta_G}g_{\max}, 2^{\theta_B}b_{\max})} \right\}^{H \times W}$$

which scales the intensities of each channel by the corresponding component of θ raised to the power of two and then normalizes the scaled image so that the maximum intensity is one. For example, $\theta = (1, -1, 0)$ would first double all the red intensities, halve the green intensities and leave the blue intensities unchanged, and then, normalize the image so that the maximum intensity value over all the channels is equal to one. The above transformation can be shown to satisfy the additive composability property in condition (5). See appendix D for a proof.

Given an image x, we define a smoothing distribution around x in the parameter space as $\mathsf{CS}(x, \delta)$ where $\delta \sim \mathcal{N}(0, \sigma^2 I_{3\times 3})$. Define the distance function d_{CS} as described in (6) using the ℓ_2 -norm in the parameter space. For a distribution $\tilde{\mathcal{D}}$ within a Wasserstein distance of ϵ from the original distribution \mathcal{D} , the performance of the smoothed model on $\tilde{\mathcal{D}}$ can be bounded as $\mathbb{E}_{(x_2,y_2)\sim \tilde{\mathcal{D}}}[\bar{h}(x_2,y_2)] \geq \mathbb{E}_{(x_1,y_1)\sim \mathcal{D}}[\bar{h}(x_1,y_1)] - \operatorname{erf}(\epsilon/2\sqrt{2}\sigma)$. Figure 3 plots the certified accuracy under color shift with respect to the Wasserstein bound ϵ for different values of training and smoothing noise. In appendix G, we consider a smoothing distribution that randomly picks one color channel achieving a constant certified accuracy of 87.1% with respect to the Wasserstein bound ϵ .

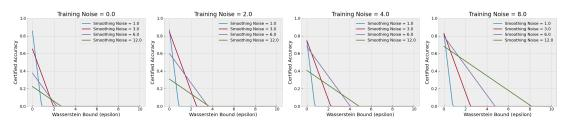


Figure 4: Certified accuracy under brightness and saturation changes. Each plot corresponds to a particular training noise and each curve corresponds to a particular smoothing noise.

5.2 Hue Shift

Any RGB image can be alternatively represented in the HSV image format by mapping the (r, g, b) tuple for each pixel to a point (h, s, v) in a cylindrical coordinate system where the values h, s and v represent the hue, saturation and brightness (value) of the pixel. The mapping from the RGB coordinate to the HSV coordinate takes the $[0, 1]^3$ color cube and transforms it into a cylinder of unit radius and height. The hue values are represented as angles in $[0, 2\pi)$ and the saturation and brightness values are in [0, 1]. Define a hue shift of an $H \times W$ sized image x by an angle $\theta \in [-\pi, \pi]$ in the HSV space that rotates each hue value by an angle θ and wraps it around to the $[0, 2\pi)$ range. In appendix F, we show that the certified accuracy under hue shifts does not depend on the Wasserstein distance of the shifted distribution and report the certified accuracies obtained by various base models trained under different noise levels

5.3 Brightness and Saturation Changes

Define the following transformation in the HSV space of an image that shifts the mean of the saturation (S) and brightness (V) values for each pixel by a certain amount:

$$\mathsf{SV}(x,\theta) = \left\{ \left(h, \frac{s + (2^{\theta_S} - 1)s_{\text{mean}}}{\mathsf{MAX}}, \frac{v + (2^{\theta_V} - 1)v_{\text{mean}}}{\mathsf{MAX}} \right)_{ij} \right\}^{H \times W}$$

where s_{mean} , s_{max} , v_{mean} and v_{max} are the means and maximums of the saturation and brightness values respectively before the shift is applied and $MAX = \max(s_{\text{max}} + (2^{\theta_S} - 1)s_{\text{mean}}, v_{\text{max}} + (2^{\theta_V} - 1)v_{\text{mean}})$ is the maximum of the brightness and saturation values after the shift. Similar to color shift , the SV transformation can also be shown to satisfy additive composability (appendix D).

Figure 4 plots the certified accuracy under saturation and brightness changes with respect to the Wasserstein bound ϵ for different values of training and smoothing noise. The smoothing distribution for this transformation is a uniform in the range $[0, a]^2$ in the parameter space, the distance function is the ℓ_1 -norm and $\psi(\epsilon) = \min(\epsilon/a, 1)$.

6 Population-Level Certificates against Adversarial Attacks

In this section, we consider the ℓ_2 -distance in the image space to measure the Wasserstein distance instead of a parameterized transformation. We use a pixel-space Gaussian smoothing distribution $\mathcal{S}(x) = \mathcal{N}(x, \sigma^2 I)$ to obtain robustness guarantees under this metric. To motivate this, consider an adversarial attacker Adv : $\mathcal{X} \to \mathcal{X}$, which takes an image x and computes perturbation Adv(x) to try and fool a model into misclassifying the input. If $(x, y) \sim \mathcal{D}$, define $\tilde{\mathcal{D}}$ to be the distribution of the tuples (Adv(x), y). Defining d in 1 using $d_{\mathcal{X}} = \ell_2$, it is easy to show that:

$$W_1^d(\mathcal{D}, \mathcal{D}) \le \mathbb{E}_{x \sim \mathcal{D}}[\|\operatorname{Adv}(x) - x\|_2]$$
(7)

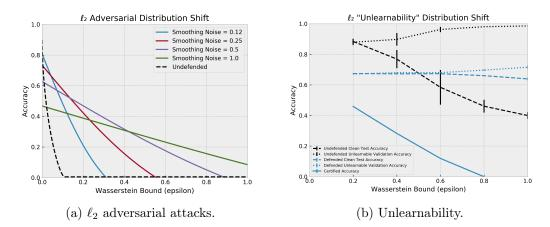


Figure 5: Distributional certificates against (a) adversarial attacks and (b) unlearnable datasets. The smoothing noise used in part (b) is 0.4. Results for other values are reported in the appendix.

So, if the *average* magnitude of perturbations induced by Adv is less than ϵ (i.e., $[||\operatorname{Adv}(x) - x||_2] < \epsilon$), then $W_1^d(\mathcal{D}, \tilde{\mathcal{D}}) < \epsilon$ which means that we can apply Theorem 1: the gap in the expected accuracy between $x \sim \mathcal{D}$ and $\operatorname{Adv}(x) \sim \tilde{\mathcal{D}}$ will be at most $\psi(\epsilon)$. Note that, under this threat model, Adv can be strategic in its use of the average perturbation "budget": if a certain point x would require a very large perturbation to be misclassified, or is already misclassified, then $\operatorname{Adv}(x)$ can save the budget by simply returning x and use it to attack a greater number of more vulnerable samples.

Note that our method differs from *sample-wise* certificates against ℓ_2 adversarial attacks which use randomized smoothing, such as [28]. Specifically, we use only one smoothing perturbation (and therefore only one forward pass) per sample. Our guarantees are on the overall accuracy of the classifier, not on the stability of any particular prediction. Finally, as discussed, our threat model is different, because we allow the adversary to strategically choose which samples to attack, with the certificate dependent on the *Wasserstein* magnitude of the *distributional* attack.

Results on CIFAR-10 are presented in Figure 5a. We use ResNet-110 models trained under noise from [28]. For the undefended baseline, (on an undefended classifier g), we first apply a Carlini and Wagner ℓ_2 attack to each sample x [11], generating adversarial examples x'. Define this attack as the function $CW(\cdot)$, such that x' = CW(x, y; g), where y is the ground-truth label. (If the attack fails, CW(x, y; g) = x). We then define a strategic adversary $\operatorname{Adv}_{\gamma}$ that returns CW(x, y; g) if $\|CW(x, y; g) - x\|_2 < \gamma$, otherwise it returns x. By not attacking samples which would require the largest ℓ_2 perturbations to cause misclassification, this attack efficiently balances maximizing misclassification rate with minimizing the Wasserstein distance between \mathcal{D} and \mathcal{D} . The threshold parameter γ controls the tradeoff between misclassification rate and the Wasserstein perturbation magnitude. The 'Undefended' baseline in Figure 5a plots the accuracy on attacked test samples under adversary Adv_{γ} , for a sweep of values of γ , against an upper bound on the Wasserstein distance, given by $\mathbb{E}_{x \sim \mathcal{D}_{test}}[\|\operatorname{Adv}_{\gamma}(x) - x\|_2]$. (Note that here we are using the finite test distribution \mathcal{D}_{test} , so this is technically an upper bound on $W_1^d(\mathcal{D}_{test}, \tilde{\mathcal{D}}_{test}))$. We can observe a large gap between this undefended model performance under attack, and the certified robustness of our model, showing that our certificate is highly nonvacuous. In the supplemental material, we include results to show the empirical robustness of the smoothed classifiers under an "adaptive" attack, based on the attack on sample-wise ℓ_2 smoothing proposed by [31].

7 Hardness Results on Unlearnability

In this section, we show that the pixel-space ℓ_2 -Wasserstein distributional robustness certificate shown above can also be applied to establish a hardness result in creating provably "unlearnable" datasets [49]. In these datasets, every sample of the released data is "poisoned" so that the accuracy of a classifier trained on this data is high on both the training set and any other (i.e., validation) set split from the released dataset, while the test accuracy on non-poisoned samples drawn from the same distribution is low. This technique has legitimate applications, such as protecting privacy by preventing one's personal data from being learned, but may also have malicious uses (e.g., a malicious actor could sell a useless classifier that nevertheless has good performance on a provided validation set.) We can view the "clean" data distribution as \mathcal{D} , and the distribution of the poisoned samples (i.e., the unlearnable distribution) as $\tilde{\mathcal{D}}$. If the magnitude of the perturbations is limited, Theorem 1 implies that the accuracy on \mathcal{D} and $\tilde{\mathcal{D}}$ must be similar, implying that our algorithm is provably resistant to unlearnablility attacks, effectively establishing provable hardness results to create unlearnable datasets.

In order to apply our guarantees, we must make a few modifications to the attack proposed in [49]. First, we bound each poisoning perturbation on the released dataset to within an ϵ -radius ℓ_2 ball, rather than an ℓ_{∞} ball. From Equation 7, this ensures that $W_1^d(\mathcal{D}, \tilde{\mathcal{D}}) \leq \epsilon$.

Second, we consider an "offline" version of the attack. In the original attack [49], perturbations for the entire dataset are optimized simultaneously with a proxy classifier model in an iterative manner. This makes the perturbations applied to each sample non-I.I.D., (because they may depend on each other through proxy-model parameters) which makes deriving generalizable guarantees for it difficult. However, this simultaneous proxy-model training and poisoning may not always represent a realistic threat model. In particular, an actor releasing "unlearnable" data at scale may not be able to constantly update the proxy model being used. For example, consider an "unlearnability" module in a camera, which would make photos unusable as training data. Because the camera itself has access to only a small number of photographs, such a module would likely rely on a fixed, pre-trained proxy classifier model to create the poisoning perturbations. To model this, we consider a threat model where the proxy classifier is first optimized using an unreleased dataset: the released "unlearnable" samples are then perturbed independently using this fixed proxy model. We see in Figure 5b that our modified attack is still highly effective at making data unlearnable, as shown by the high validation and low test accuracy of the undefended baseline.

In Figure 5b, we also show the performance of our algorithm on CIFAR-10 under unlearnability attack. We use an "adaptive" attack against the smoothed classifier, inspired by [31]: details are presented in the appendix. The defense is empirically effective at thwarting unlearnability: the poisoned validation and clean test sets have similar accuracies, even at large perturbation size. However, overall accuracy is reduced substantially. Certified lower bounds on the clean accuracy, computed from the poisoned validation accuracy using Theorem 1, are also given.

8 Conclusion

In this work, we show that it is possible to certify distributional robustness under natural as well as adversarial shifts in the data distribution. Our method can make any model provably robust without increasing its sample complexity. We certify accuracy with respect to the Wasserstein distance of the distribution shift which is a more suitable metric for out-of-distribution shifts than previously considered divergence measures such as KL-divergence and total variation. The robustness guarantees we derive do not make any assumptions on the base model such as Lipschitz-continuity, making our method suitable for most real-world applications using deep neural network architectures.

We show that by appropriately parameterizing the transformation space, one can obtain meaningful certificates for natural shifts that have a high perturbation size in image space. However, the distance functions we consider, such as ℓ_2 and parameterized

transformations, are predefined non-learnable functions which may not be suitable for modeling more sophisticated data shifts such as perceptual changes. A future direction of research could be to adapt our distributional certificates for more difficult domains such as weather patterns, user preferences, facial expressions, etc. We do not foresee any immediate negative impact of our work on society. It seeks to make machine learning models more robust and reliable against unexpected data shifts in the real world.

9 Acknowledgements

This project was supported in part by NSF CAREER AWARD 1942230, a grant from NIST 60NANB20D134, HR001119S0026 (GARD), the Office of Naval Research (N000142112557), the ONR YIP award N00014-22-1-2271, Army Grant No. W911NF2120076 and NSF award CCF2212458. Further support was provided by the AFOSR MURI program.

References

- Samuel F. Dodge and Lina J. Karam. Understanding how image quality affects deep neural networks. CoRR, abs/1604.04004, 2016. URL http://arxiv.org/ abs/1604.04004.
- [2] Robert Geirhos, Carlos R. Medina Temme, Jonas Rauber, Heiko H. Schütt, Matthias Bethge, and Felix A. Wichmann. Generalisation in humans and deep neural networks. In Samy Bengio, Hanna M. Wallach, Hugo Larochelle, Kristen Grauman, Nicolò Cesa-Bianchi, and Roman Garnett, editors, Advances in Neural Information Processing Systems 31: Annual Conference on Neural Information Processing Systems 2018, NeurIPS 2018, December 3-8, 2018, Montréal, Canada, pages 7549–7561, 2018.
- [3] Aharon Azulay and Yair Weiss. Why do deep convolutional networks generalize so poorly to small image transformations? *Journal of Machine Learning Research*, 20(184):1-25, 2019. URL http://jmlr.org/papers/v20/19-519.html.
- [4] Logan Engstrom, Brandon Tran, Dimitris Tsipras, Ludwig Schmidt, and Aleksander Madry. Exploring the landscape of spatial robustness. In Kamalika Chaudhuri and Ruslan Salakhutdinov, editors, Proceedings of the 36th International Conference on Machine Learning, ICML 2019, 9-15 June 2019, Long Beach, California, USA, volume 97 of Proceedings of Machine Learning Research, pages 1802–1811. PMLR, 2019. URL http://proceedings.mlr.press/v97/engstrom19a.html.
- [5] Alhussein Fawzi and Pascal Frossard. Manitest: Are classifiers really invariant? CoRR, abs/1507.06535, 2015. URL http://arxiv.org/abs/1507.06535.
- [6] Michael A. Alcorn, Qi Li, Zhitao Gong, Chengfei Wang, Long Mai, Wei-Shinn Ku, and Anh Nguyen. Strike (with) a pose: Neural networks are easily fooled by strange poses of familiar objects. In *IEEE Conference on Computer Vision and Pattern Recognition, CVPR 2019, Long Beach, CA, USA, June 16-20, 2019*, pages 4845– 4854. Computer Vision Foundation / IEEE, 2019. doi: 10.1109/CVPR.2019.00498.
- [7] Igor Vasiljevic, Ayan Chakrabarti, and Gregory Shakhnarovich. Examining the impact of blur on recognition by convolutional networks. CoRR, abs/1611.05760, 2016. URL http://arxiv.org/abs/1611.05760.
- [8] Yiren Zhou, Sibo Song, and Ngai-Man Cheung. On classification of distorted images with deep convolutional neural networks. CoRR, abs/1701.01924, 2017. URL http://arxiv.org/abs/1701.01924.
- [9] David J. B. Pearce and Hans-Günter Hirsch. The aurora experimental framework for the performance evaluation of speech recognition systems under noisy conditions. In *INTERSPEECH*, 2000.

- [10] Christian Szegedy, Wojciech Zaremba, Ilya Sutskever, Joan Bruna, Dumitru Erhan, Ian J. Goodfellow, and Rob Fergus. Intriguing properties of neural networks. In 2nd International Conference on Learning Representations, ICLR 2014, Banff, AB, Canada, April 14-16, 2014, Conference Track Proceedings, 2014.
- [11] Nicholas Carlini and David A. Wagner. Adversarial examples are not easily detected: Bypassing ten detection methods. In Proceedings of the 10th ACM Workshop on Artificial Intelligence and Security, AISec@CCS 2017, Dallas, TX, USA, November 3, 2017, pages 3–14, 2017.
- [12] Ian J. Goodfellow, Jonathon Shlens, and Christian Szegedy. Explaining and harnessing adversarial examples. In 3rd International Conference on Learning Representations, ICLR 2015, San Diego, CA, USA, May 7-9, 2015, Conference Track Proceedings, 2015.
- [13] Aleksander Madry, Aleksandar Makelov, Ludwig Schmidt, Dimitris Tsipras, and Adrian Vladu. Towards deep learning models resistant to adversarial attacks. In 6th International Conference on Learning Representations, ICLR 2018, Vancouver, BC, Canada, April 30 - May 3, 2018, Conference Track Proceedings, 2018.
- [14] Battista Biggio, Igino Corona, Davide Maiorca, Blaine Nelson, Nedim Srndic, Pavel Laskov, Giorgio Giacinto, and Fabio Roli. Evasion attacks against machine learning at test time. In Hendrik Blockeel, Kristian Kersting, Siegfried Nijssen, and Filip Zelezný, editors, Machine Learning and Knowledge Discovery in Databases - European Conference, ECML PKDD 2013, Prague, Czech Republic, September 23-27, 2013, Proceedings, Part III, volume 8190 of Lecture Notes in Computer Science, pages 387–402. Springer, 2013. doi: 10.1007/978-3-642-40994-3_25. URL https://doi.org/10.1007/978-3-642-40994-3_25.
- [15] Rohan Taori, Achal Dave, Vaishaal Shankar, Nicholas Carlini, Benjamin Recht, and Ludwig Schmidt. Measuring robustness to natural distribution shifts in image classification. In Hugo Larochelle, Marc'Aurelio Ranzato, Raia Hadsell, Maria-Florina Balcan, and Hsuan-Tien Lin, editors, Advances in Neural Information Processing Systems 33: Annual Conference on Neural Information Processing Systems 2020, NeurIPS 2020, December 6-12, 2020, virtual, 2020.
- [16] Dan Hendrycks and Thomas G. Dietterich. Benchmarking neural network robustness to common corruptions and perturbations. In 7th International Conference on Learning Representations, ICLR 2019, New Orleans, LA, USA, May 6-9, 2019. OpenReview.net, 2019. URL https://openreview.net/forum?id=HJz6tiCqYm.
- [17] Fanny Yang, Zuowen Wang, and Christina Heinze-Deml. Invariance-inducing regularization using worst-case transformations suffices to boost accuracy and spatial robustness. In Hanna M. Wallach, Hugo Larochelle, Alina Beygelzimer, Florence d'Alché-Buc, Emily B. Fox, and Roman Garnett, editors, Advances in Neural Information Processing Systems 32: Annual Conference on Neural Information Processing Systems 2019, NeurIPS 2019, December 8-14, 2019, Vancouver, BC, Canada, pages 14757–14768, 2019.
- [18] Minseon Kim, Jihoon Tack, and Sung Ju Hwang. Adversarial self-supervised contrastive learning. In Hugo Larochelle, Marc'Aurelio Ranzato, Raia Hadsell, Maria-Florina Balcan, and Hsuan-Tien Lin, editors, Advances in Neural Information Processing Systems 33: Annual Conference on Neural Information Processing Systems 2020, NeurIPS 2020, December 6-12, 2020, virtual, 2020.
- [19] Alec Radford, Jong Wook Kim, Chris Hallacy, Aditya Ramesh, Gabriel Goh, Sandhini Agarwal, Girish Sastry, Amanda Askell, Pamela Mishkin, Jack Clark, Gretchen Krueger, and Ilya Sutskever. Learning transferable visual models from natural language supervision. In Marina Meila and Tong Zhang, editors, Proceedings of the 38th International Conference on Machine Learning, ICML 2021, 18-24 July 2021, Virtual Event, volume 139 of Proceedings of Machine Learning Research, pages 8748-8763. PMLR, 2021. URL http://proceedings.mlr.press/ v139/radford21a.html.

- [20] Songwei Ge, Shlok Mishra, Haohan Wang, Chun-Liang Li, and David W. Jacobs. Robust contrastive learning using negative samples with diminished semantics. CoRR, abs/2110.14189, 2021. URL https://arxiv.org/abs/2110.14189.
- [21] Florian Tramèr and Dan Boneh. Adversarial training and robustness for multiple perturbations. In Hanna M. Wallach, Hugo Larochelle, Alina Beygelzimer, Florence d'Alché-Buc, Emily B. Fox, and Roman Garnett, editors, Advances in Neural Information Processing Systems 32: Annual Conference on Neural Information Processing Systems 2019, NeurIPS 2019, December 8-14, 2019, Vancouver, BC, Canada, pages 5858–5868, 2019.
- [22] Ali Shafahi, Mahyar Najibi, Amin Ghiasi, Zheng Xu, John P. Dickerson, Christoph Studer, Larry S. Davis, Gavin Taylor, and Tom Goldstein. Adversarial training for free! In Hanna M. Wallach, Hugo Larochelle, Alina Beygelzimer, Florence d'Alché-Buc, Emily B. Fox, and Roman Garnett, editors, Advances in Neural Information Processing Systems 32: Annual Conference on Neural Information Processing Systems 2019, NeurIPS 2019, December 8-14, 2019, Vancouver, BC, Canada, pages 3353–3364, 2019.
- [23] Pratyush Maini, Eric Wong, and J. Zico Kolter. Adversarial robustness against the union of multiple perturbation models. In *Proceedings of the 37th International Conference on Machine Learning, ICML 2020, 13-18 July 2020, Virtual Event*, volume 119 of *Proceedings of Machine Learning Research*, pages 6640–6650. PMLR, 2020. URL http://proceedings.mlr.press/v119/maini20a.html.
- [24] Anish Athalye, Nicholas Carlini, and David Wagner. Obfuscated gradients give a false sense of security: Circumventing defenses to adversarial examples. In Jennifer Dy and Andreas Krause, editors, *Proceedings of the 35th International Conference* on Machine Learning, volume 80 of Proceedings of Machine Learning Research, pages 274–283, Stockholmsmässan, Stockholm Sweden, 10–15 Jul 2018. PMLR.
- [25] Jonathan Uesato, Brendan O'Donoghue, Pushmeet Kohli, and Aäron van den Oord. Adversarial risk and the dangers of evaluating against weak attacks. In Proceedings of the 35th International Conference on Machine Learning, ICML 2018, Stockholmsmässan, Stockholm, Sweden, July 10-15, 2018, pages 5032–5041, 2018.
- [26] Cassidy Laidlaw and Soheil Feizi. Functional adversarial attacks. In Hanna M. Wallach, Hugo Larochelle, Alina Beygelzimer, Florence d'Alché-Buc, Emily B. Fox, and Roman Garnett, editors, Advances in Neural Information Processing Systems 32: Annual Conference on Neural Information Processing Systems 2019, NeurIPS 2019, 8-14 December 2019, Vancouver, BC, Canada, pages 10408–10418, 2019. URL http://papers.nips.cc/paper/9228-functional-adversarial-attacks.
- [27] Cassidy Laidlaw, Sahil Singla, and Soheil Feizi. Perceptual adversarial robustness: Defense against unseen threat models. In 9th International Conference on Learning Representations, ICLR 2021, Virtual Event, Austria, May 3-7, 2021. OpenReview.net, 2021. URL https://openreview.net/forum?id=dFwBosAcJkN.
- [28] Jeremy Cohen, Elan Rosenfeld, and Zico Kolter. Certified adversarial robustness via randomized smoothing. In Kamalika Chaudhuri and Ruslan Salakhutdinov, editors, *Proceedings of the 36th International Conference on Machine Learning*, volume 97 of *Proceedings of Machine Learning Research*, pages 1310–1320, Long Beach, California, USA, 09–15 Jun 2019. PMLR.
- [29] Mathias Lécuyer, Vaggelis Atlidakis, Roxana Geambasu, Daniel Hsu, and Suman Jana. Certified robustness to adversarial examples with differential privacy. In 2019 IEEE Symposium on Security and Privacy, SP 2019, San Francisco, CA, USA, May 19-23, 2019, pages 656–672, 2019.
- [30] Bai Li, Changyou Chen, Wenlin Wang, and Lawrence Carin. Certified adversarial robustness with additive noise. In Advances in Neural Information Processing Systems 32: Annual Conference on Neural Information Processing Systems 2019, NeurIPS 2019, 8-14 December 2019, Vancouver, BC, Canada, pages 9459–9469, 2019.

- [31] Hadi Salman, Jerry Li, Ilya P. Razenshteyn, Pengchuan Zhang, Huan Zhang, Sébastien Bubeck, and Greg Yang. Provably robust deep learning via adversarially trained smoothed classifiers. In Advances in Neural Information Processing Systems 32: Annual Conference on Neural Information Processing Systems 2019, NeurIPS 2019, 8-14 December 2019, Vancouver, BC, Canada, pages 11289–11300, 2019.
- [32] Sven Gowal, Krishnamurthy Dvijotham, Robert Stanforth, Rudy Bunel, Chongli Qin, Jonathan Uesato, Relja Arandjelovic, Timothy Mann, and Pushmeet Kohli. On the effectiveness of interval bound propagation for training verifiably robust models, 2018.
- [33] Po-Sen Huang, Robert Stanforth, Johannes Welbl, Chris Dyer, Dani Yogatama, Sven Gowal, Krishnamurthy Dvijotham, and Pushmeet Kohli. Achieving verified robustness to symbol substitutions via interval bound propagation. In Proceedings of the 2019 Conference on Empirical Methods in Natural Language Processing and the 9th International Joint Conference on Natural Language Processing, EMNLP-IJCNLP 2019, Hong Kong, China, November 3-7, 2019, pages 4081–4091, 2019. doi: 10.18653/v1/D19-1419. URL https://doi.org/10.18653/v1/D19-1419.
- [34] Eric Wong and J. Zico Kolter. Provable defenses against adversarial examples via the convex outer adversarial polytope. In Proceedings of the 35th International Conference on Machine Learning, ICML 2018, Stockholmsmässan, Stockholm, Sweden, July 10-15, 2018, pages 5283–5292, 2018.
- [35] Aditi Raghunathan, Jacob Steinhardt, and Percy Liang. Semidefinite relaxations for certifying robustness to adversarial examples. In *Proceedings of the 32nd International Conference on Neural Information Processing Systems*, NIPS'18, page 10900–10910, Red Hook, NY, USA, 2018. Curran Associates Inc.
- [36] Sahil Singla and Soheil Feizi. Robustness certificates against adversarial examples for relu networks. *CoRR*, abs/1902.01235, 2019.
- [37] Sahil Singla and Soheil Feizi. Second-order provable defenses against adversarial attacks. In Proceedings of the 37th International Conference on Machine Learning, ICML 2020, 13-18 July 2020, Virtual Event, volume 119 of Proceedings of Machine Learning Research, pages 8981-8991. PMLR, 2020. URL http://proceedings. mlr.press/v119/singla20a.html.
- [38] Alexander Levine and Soheil Feizi. Improved, deterministic smoothing for L1 certified robustness. CoRR, abs/2103.10834, 2021. URL https://arxiv.org/ abs/2103.10834.
- [39] Alexander Levine and Soheil Feizi. (de)randomized smoothing for certifiable defense against patch attacks. In Hugo Larochelle, Marc'Aurelio Ranzato, Raia Hadsell, Maria-Florina Balcan, and Hsuan-Tien Lin, editors, Advances in Neural Information Processing Systems 33: Annual Conference on Neural Information Processing Systems 2020, NeurIPS 2020, December 6-12, 2020, virtual, 2020.
- [40] Alexander Levine and Soheil Feizi. Robustness certificates for sparse adversarial attacks by randomized ablation. In *The Thirty-Fourth AAAI Conference on Artificial Intelligence, AAAI 2020, The Thirty-Second Innovative Applications* of *Artificial Intelligence Conference, IAAI 2020, The Tenth AAAI Symposium* on Educational Advances in Artificial Intelligence, EAAI 2020, New York, NY, USA, February 7-12, 2020, pages 4585–4593. AAAI Press, 2020. URL https: //aaai.org/ojs/index.php/AAAI/article/view/5888.
- [41] Aounon Kumar, Alexander Levine, and Soheil Feizi. Policy smoothing for provably robust reinforcement learning. CoRR, abs/2106.11420, 2021. URL https://arxiv. org/abs/2106.11420.
- [42] Fan Wu, Linyi Li, Zijian Huang, Yevgeniy Vorobeychik, Ding Zhao, and Bo Li. CROP: certifying robust policies for reinforcement learning through functional smoothing. *CoRR*, abs/2106.09292, 2021. URL https://arxiv.org/abs/2106. 09292.

- [43] Aounon Kumar and Tom Goldstein. Center smoothing: Certified robustness for networks with structured outputs. Advances in Neural Information Processing Systems, 34, 2021.
- [44] Nicolas Courty, Rémi Flamary, Amaury Habrard, and Alain Rakotomamonjy. Joint distribution optimal transportation for domain adaptation. In Isabelle Guyon, Ulrike von Luxburg, Samy Bengio, Hanna M. Wallach, Rob Fergus, S. V. N. Vishwanathan, and Roman Garnett, editors, Advances in Neural Information Processing Systems 30: Annual Conference on Neural Information Processing Systems 2017, December 4-9, 2017, Long Beach, CA, USA, pages 3730–3739, 2017.
- [45] Bharath Bhushan Damodaran, Benjamin Kellenberger, Rémi Flamary, Devis Tuia, and Nicolas Courty. Deepjdot: Deep joint distribution optimal transport for unsupervised domain adaptation. In Vittorio Ferrari, Martial Hebert, Cristian Sminchisescu, and Yair Weiss, editors, Computer Vision - ECCV 2018 - 15th European Conference, Munich, Germany, September 8-14, 2018, Proceedings, Part IV, volume 11208 of Lecture Notes in Computer Science, pages 467–483. Springer, 2018. doi: 10.1007/978-3-030-01225-0_28. URL https://doi.org/10.1007/ 978-3-030-01225-0_28.
- [46] Jaeho Lee and Maxim Raginsky. Minimax statistical learning with wasserstein distances. In Samy Bengio, Hanna M. Wallach, Hugo Larochelle, Kristen Grauman, Nicolò Cesa-Bianchi, and Roman Garnett, editors, Advances in Neural Information Processing Systems 31: Annual Conference on Neural Information Processing Systems 2018, NeurIPS 2018, December 3-8, 2018, Montréal, Canada, pages 2692–2701, 2018.
- [47] Yifan Wu, Ezra Winston, Divyansh Kaushik, and Zachary C. Lipton. Domain adaptation with asymmetrically-relaxed distribution alignment. In Kamalika Chaudhuri and Ruslan Salakhutdinov, editors, Proceedings of the 36th International Conference on Machine Learning, ICML 2019, 9-15 June 2019, Long Beach, California, USA, volume 97 of Proceedings of Machine Learning Research, pages 6872–6881. PMLR, 2019. URL http://proceedings.mlr.press/v97/wu19f.html.
- [48] Alex Krizhevsky, Vinod Nair, and Geoffrey Hinton. Cifar-10 (canadian institute for advanced research). URL http://www.cs.toronto.edu/~kriz/cifar.html.
- [49] Hanxun Huang, Xingjun Ma, Sarah Monazam Erfani, James Bailey, and Yisen Wang. Unlearnable examples: Making personal data unexploitable. In *ICLR*, 2021.
- [50] Rafael Pinot, Laurent Meunier, Florian Yger, Cédric Gouy-Pailler, Yann Chevaleyre, and Jamal Atif. On the robustness of randomized classifiers to adversarial examples. CoRR, abs/2102.10875, 2021. URL https://arxiv.org/abs/2102. 10875.
- [51] Marc Fischer, Maximilian Baader, and Martin T. Vechev. Certified defense to image transformations via randomized smoothing. In Hugo Larochelle, Marc'Aurelio Ranzato, Raia Hadsell, Maria-Florina Balcan, and Hsuan-Tien Lin, editors, Advances in Neural Information Processing Systems 33: Annual Conference on Neural Information Processing Systems 2020, NeurIPS 2020, December 6-12, 2020, virtual, 2020.
- [52] Eric Wong, Frank R. Schmidt, and J. Zico Kolter. Wasserstein adversarial examples via projected sinkhorn iterations. In Kamalika Chaudhuri and Ruslan Salakhutdinov, editors, Proceedings of the 36th International Conference on Machine Learning, ICML 2019, 9-15 June 2019, Long Beach, California, USA, volume 97 of Proceedings of Machine Learning Research, pages 6808-6817. PMLR, 2019. URL http://proceedings.mlr.press/v97/wong19a.html.
- [53] Alexander Levine and Soheil Feizi. Wasserstein smoothing: Certified robustness against wasserstein adversarial attacks, 2019.

- [54] Jian Shen, Yanru Qu, Weinan Zhang, and Yong Yu. Wasserstein distance guided representation learning for domain adaptation. In Sheila A. McIlraith and Kilian Q. Weinberger, editors, Proceedings of the Thirty-Second AAAI Conference on Artificial Intelligence, (AAAI-18), the 30th innovative Applications of Artificial Intelligence (IAAI-18), and the 8th AAAI Symposium on Educational Advances in Artificial Intelligence (EAAI-18), New Orleans, Louisiana, USA, February 2-7, 2018, pages 4058-4065. AAAI Press, 2018. URL https: //www.aaai.org/ocs/index.php/AAAI/AAAI18/paper/view/17155.
- [55] Aman Sinha, Hongseok Namkoong, and John C. Duchi. Certifying some distributional robustness with principled adversarial training. In 6th International Conference on Learning Representations, ICLR 2018, Vancouver, BC, Canada, April 30 - May 3, 2018, Conference Track Proceedings. OpenReview.net, 2018. URL https://openreview.net/forum?id=Hk6kPgZA-.
- [56] Shai Ben-David, John Blitzer, Koby Crammer, and Fernando Pereira. Analysis of representations for domain adaptation. In Bernhard Schölkopf, John C. Platt, and Thomas Hofmann, editors, Advances in Neural Information Processing Systems 19, Proceedings of the Twentieth Annual Conference on Neural Information Processing Systems, Vancouver, British Columbia, Canada, December 4-7, 2006, pages 137– 144. MIT Press, 2006. URL https://proceedings.neurips.cc/paper/2006/ hash/b1b0432ceafb0ce714426e9114852ac7-Abstract.html.
- [57] Han Zhao, Remi Tachet des Combes, Kun Zhang, and Geoffrey J. Gordon. On learning invariant representations for domain adaptation. In Kamalika Chaudhuri and Ruslan Salakhutdinov, editors, Proceedings of the 36th International Conference on Machine Learning, ICML 2019, 9-15 June 2019, Long Beach, California, USA, volume 97 of Proceedings of Machine Learning Research, pages 7523-7532. PMLR, 2019. URL http://proceedings.mlr.press/v97/zhao19a.html.
- [58] Akshay Mehra, Bhavya Kailkhura, Pin-Yu Chen, and Jihun Hamm. Understanding the limits of unsupervised domain adaptation via data poisoning. In Marc'Aurelio Ranzato, Alina Beygelzimer, Yann N. Dauphin, Percy Liang, and Jennifer Wortman Vaughan, editors, Advances in Neural Information Processing Systems 34: Annual Conference on Neural Information Processing Systems 2021, NeurIPS 2021, December 6-14, 2021, virtual, pages 17347–17359, 2021. URL https://proceedings.neurips.cc/paper/2021/hash/90cc440b1b8caa520c562ac4e4bbcb51-Abstract.html.
- [59] C. J. Clopper and E. S. Pearson. The use of confidence or fiducial limits illustrated in the case of the binomial. *Biometrika*, 26(4):404-413, 1934. ISSN 00063444. URL http://www.jstor.org/stable/2331986.
- [60] Maria-Irina Nicolae, Mathieu Sinn, Minh Ngoc Tran, Beat Buesser, Ambrish Rawat, Martin Wistuba, Valentina Zantedeschi, Nathalie Baracaldo, Bryant Chen, Heiko Ludwig, Ian Molloy, and Ben Edwards. Adversarial robustness toolbox v1.2.0. CoRR, 1807.01069, 2018. URL https://arxiv.org/pdf/1807.01069.

A Proof of Theorem 1

Statement. Given a function $h : \mathcal{X} \times \mathcal{Y} \to [0,1]$, define its smoothed version as $\bar{h}(x,y) = \mathbb{E}_{x' \sim \mathcal{S}(x)}[h(x',y)]$. Then,

$$\left| \mathbb{E}_{(x_1,y_1)\sim\mathcal{D}}[\bar{h}(x_1,y_1)] - \mathbb{E}_{(x_2,y_2)\sim\tilde{\mathcal{D}}}[\bar{h}(x_2,y_2)] \right| \le \psi(\epsilon).$$

Proof. Let $\tau_1 = (x_1, y_1)$ and $\tau_2 = (x_2, y_2)$ denote the input-output tuples sampled from \mathcal{D} and $\tilde{\mathcal{D}}$ respectively. Then, for the joint distribution $\gamma^* \in \Gamma(\mathcal{D}, \tilde{\mathcal{D}})$ in (2), we have

$$\mathbb{E}_{\tau_1 \sim \mathcal{D}}[\bar{h}(\tau_1)] = \mathbb{E}_{(\tau_1, \tau_2) \sim \gamma^*}[\bar{h}(\tau_1)] \quad \text{and} \quad \mathbb{E}_{\tau_2 \sim \tilde{\mathcal{D}}}[\bar{h}(\tau_2)] = \mathbb{E}_{(\tau_1, \tau_2) \sim \gamma^*}[\bar{h}(\tau_2)].$$

This is because when (τ_1, τ_2) is sampled from the joint distribution γ^* , τ_1 and τ_2 individually have distributions \mathcal{D} and $\tilde{\mathcal{D}}$ respectively. Also, since the expected distance between $\tau_1 = (x_1, y_1)$ and $\tau_2 = (x_2, y_2)$ is finite, the output elements of the sampled tuples must be the same, i.e. $y_1 = y_2 = y$ (say). See lemma 2 below. Then,

$$\begin{aligned} \left| \mathbb{E}_{(x_1,y_1)\sim\mathcal{D}}[\bar{h}(x_1,y_1)] - \mathbb{E}_{(x_2,y_2)\sim\tilde{\mathcal{D}}}[\bar{h}(x_2,y_2)] \right| \\ &= \left| \mathbb{E}_{\tau_1\sim\mathcal{D}}[\bar{h}(\tau_1)] - \mathbb{E}_{\tau_2\sim\tilde{\mathcal{D}}}[\bar{h}(\tau_2)] \right| \\ &= \left| \mathbb{E}_{(\tau_1,\tau_2)\sim\gamma^*}[\bar{h}(\tau_1) - \bar{h}(\tau_2)] \right| \\ &\leq \mathbb{E}_{(\tau_1,\tau_2)\sim\gamma^*}[|\bar{h}(\tau_1) - \bar{h}(\tau_2)|]. \end{aligned}$$

Now, from definition (4) and for i = 1 and 2,

$$\bar{h}(\tau_i) = \bar{h}(x_i, y) = \mathbb{E}_{x'_i \sim \mathcal{S}(x_i)}[h(x'_i, y)] = \mathbb{E}_{x'_i \sim \mathcal{S}(x_i)}[g(x'_i)]$$

can be expressed as the expected value of a function $g: \mathcal{X} \to [0, 1]$ under distribution $\mathcal{S}(x_i)$. Without loss of generality, assume $\mathbb{E}_{x'_1 \sim \mathcal{S}(x_1)}[g(x'_1)] \geq \mathbb{E}_{x'_2 \sim \mathcal{S}(x_2)}[g(x'_2)]$. Then,

$$\begin{split} \left| \mathbb{E}_{x_1' \sim \mathcal{S}(x_1)}[g(x_1')] - \mathbb{E}_{x_2' \sim \mathcal{S}(x_2)}[g(x_2')] \right| \\ &= \int_{\mathcal{X}} g(x)\mu_1(x)dx - \int_{\mathcal{X}} g(x)\mu_2(x)dx \\ &\quad (\mu_1 \text{ and } \mu_2 \text{ are the PDFs of } \mathcal{S}(x_1) \text{ and } \mathcal{S}(x_1)) \\ &= \int_{\mathcal{X}} g(x)(\mu_1(x) - \mu_2(x))dx \\ &= \int_{\mu_1 > \mu_2} g(x)(\mu_1(x) - \mu_2(x))dx - \int_{\mu_2 > \mu_1} g(x)(\mu_2(x) - \mu_1(x))dx \\ &\leq \int_{\mu_1 > \mu_2} \max_{x' \in \mathcal{X}} g(x')(\mu_1(x) - \mu_2(x))dx - \int_{\mu_2 > \mu_1} \min_{x' \in \mathcal{X}} g(x')(\mu_2(x) - \mu_1(x))dx \\ &\leq \int_{\mu_1 > \mu_2} (\mu_1(x) - \mu_2(x))dz \\ &\qquad (\text{since } \max_{x' \in \mathcal{X}} g(x') \leq 1 \text{ and } \min_{x' \in \mathcal{X}} g(x') \geq 0) \\ &= \frac{1}{2} \int_{\mathcal{X}} |\mu_1(x) - \mu_2(x)|dx = \mathsf{TV}(\mathcal{S}(x_1), \mathcal{S}(x_2)). \\ (\text{since } \int_{\mu_1 > \mu_2} (\mu_1(x) - \mu_2(x))dx = \int_{\mu_2 > \mu_1} (\mu_2(x) - \mu_1(x))dx \\ &= \frac{1}{2} \int_{\mathcal{X}} |\mu_1(x) - \mu_2(x)|dx = \int_{\mu_2 > \mu_1} (\mu_2(x) - \mu_1(x))dx \\ &= \frac{1}{2} \int_{\mathcal{X}} |\mu_1(x) - \mu_2(x)|dx = \int_{\mu_2 > \mu_1} (\mu_2(x) - \mu_1(x))dx \\ &= \frac{1}{2} \int_{\mathcal{X}} |\mu_1(x) - \mu_2(x)|dx = \int_{\mu_2 > \mu_1} (\mu_2(x) - \mu_1(x))dx \\ &= \frac{1}{2} \int_{\mathcal{X}} |\mu_1(x) - \mu_2(x)|dx = \int_{\mu_2 > \mu_1} (\mu_2(x) - \mu_1(x))dx \\ &= \frac{1}{2} \int_{\mathcal{X}} |\mu_1(x) - \mu_2(x)|dx = \int_{\mu_2 > \mu_1} (\mu_2(x) - \mu_1(x))dx \\ &= \frac{1}{2} \int_{\mathcal{X}} |\mu_1(x) - \mu_2(x)|dx = \int_{\mu_2 > \mu_1} (\mu_2(x) - \mu_1(x))dx \\ &= \frac{1}{2} \int_{\mathcal{X}} |\mu_1(x) - \mu_2(x)|dx = \int_{\mu_2 > \mu_1} (\mu_2(x) - \mu_1(x))dx \\ &= \frac{1}{2} \int_{\mathcal{X}} |\mu_1(x) - \mu_2(x)|dx = \int_{\mu_2 > \mu_1} (\mu_2(x) - \mu_1(x))dx \\ &= \frac{1}{2} \int_{\mathcal{X}} |\mu_1(x) - \mu_2(x)|dx = \int_{\mu_2 > \mu_1} (\mu_2(x) - \mu_1(x))dx \\ &= \frac{1}{2} \int_{\mathcal{X}} |\mu_1(x) - \mu_2(x)|dx = \int_{\mu_2 > \mu_1} (\mu_2(x) - \mu_1(x))dx \\ &= \frac{1}{2} \int_{\mathcal{X}} |\mu_1(x) - \mu_2(x)|dx = \int_{\mu_2 > \mu_1} (\mu_2(x) - \mu_2(x)|dx \\ &= \frac{1}{2} \int_{\mathcal{X}} |\mu_1(x) - \mu_2(x)|dx \\ &= \frac{1}{2} \int_{\mathcal{X}$$

Thus, from (1) and (3), we have $|\bar{h}(\tau_1) - \bar{h}(\tau_2)| \leq \psi(d_{\mathcal{X}}(x_1, x_2)) = \psi(d(\tau_1, \tau_2))$, and therefore,

$$\begin{aligned} \left| \mathbb{E}_{(x_1,y_1)\sim\mathcal{D}}[\bar{h}(x_1,y_1)] - \mathbb{E}_{(x_2,y_2)\sim\tilde{\mathcal{D}}}[\bar{h}(x_2,y_2)] \right| \\ &\leq \mathbb{E}_{(\tau_1,\tau_2)\sim\gamma^*}[\psi(d(\tau_1,\tau_2))] \\ &\leq \psi\left(\mathbb{E}_{(\tau_1,\tau_2)\sim\gamma^*}[d(\tau_1,\tau_2)]\right). \quad (\psi \text{ is concave, Jensen's inequality}) \end{aligned}$$

Hence, from (2) and since ψ is non-decreasing, we have

$$\left|\mathbb{E}_{(x_1,y_1)\sim\mathcal{D}}[\bar{h}(x_1,y_1)] - \mathbb{E}_{(x_2,y_2)\sim\tilde{\mathcal{D}}}[\bar{h}(x_2,y_2)]\right| \le \psi(\epsilon).$$

Lemma 2. Let $\Omega = \{(\tau_1, \tau_2) \text{ s.t. } y_1 \neq y_2 \text{ where } \tau_1 = (x_1, y_1) \text{ and } \tau_2 = (x_2, y_2)\}.$ Then

$$\mathbb{P}_{(\tau_1,\tau_2)\sim\gamma^*}[(\tau_1,\tau_2)\in\Omega]=0.$$

Proof. Assume, for the sake of contradiction, that

$$\mathbb{P}_{(\tau_1,\tau_2)\sim\gamma^*}[(\tau_1,\tau_2)\in\Omega]\geq p$$

for some p > 0. From condition (2), we have

$$\mathbb{E}_{(\tau_1,\tau_2)\sim\gamma^*}[d(\tau_1,\tau_2)]\leq\epsilon.$$

By the law of total expectation

$$\mathbb{E}_{\gamma^*}[d(\tau_1, \tau_2)] = \mathbb{E}_{\gamma^*}[d(\tau_1, \tau_2) \mid (\tau_1, \tau_2) \in \Omega] \ \mathbb{P}_{\gamma^*}[(\tau_1, \tau_2) \in \Omega] + \mathbb{E}_{\gamma^*}[d(\tau_1, \tau_2) \mid (\tau_1, \tau_2) \notin \Omega] \ \mathbb{P}_{\gamma^*}[(\tau_1, \tau_2) \notin \Omega].$$

We replace $(\tau_1, \tau_2) \sim \gamma^*$ with just γ^* in the subscripts for brevity. Since both summands are non-negative,

$$\mathbb{E}_{\gamma^*}[d(\tau_1,\tau_2) \mid (\tau_1,\tau_2) \in \Omega] \mathbb{P}_{\gamma^*}[(\tau_1,\tau_2) \in \Omega] \le \epsilon.$$

Consider a real number $l > \epsilon/p$. Then, for any $(\tau_1, \tau_2) \in \Omega$, from definition (1) and because $y_1 \neq y_2$, $d(\tau_1, \tau_2) \geq l$. Therefore, $\mathbb{E}_{\gamma^*}[d(\tau_1, \tau_2) \mid (\tau_1, \tau_2) \in \Omega] \geq l$ and

$$l \mathbb{P}_{\gamma^*}[(\tau_1, \tau_2) \in \Omega] \leq \mathbb{E}_{\gamma^*}[d(\tau_1, \tau_2) \mid (\tau_1, \tau_2) \in \Omega] \mathbb{P}_{\gamma^*}[(\tau_1, \tau_2) \in \Omega]$$
$$l \mathbb{P}_{\gamma^*}[(\tau_1, \tau_2) \in \Omega] \leq \epsilon$$
$$\mathbb{P}_{\gamma^*}[(\tau_1, \tau_2) \in \Omega] \leq \epsilon/l < p,$$

which contradicts our initial assumption.

B Proof of Lemma 1

Statement. For two points $x_1, x_2 \in \mathcal{X}$ such that $d_{\mathcal{T}}(x_1, x_2)$ is finite,

$$\mathsf{TV}(\mathcal{S}(x_1), \mathcal{S}(x_2)) \le \psi(d_{\mathcal{T}}(x_1, x_2)).$$

Proof. Consider the θ for which $d_{\mathcal{T}}(x_1, x_2) = \|\theta\|$. Then, $\mathcal{T}(x_1, \theta) = x_2$.

$$TV(\mathcal{S}(x), \mathcal{S}(x_2)) = TV(\mathcal{T}(x, \mathcal{Q}(0)), \mathcal{T}(z, \mathcal{Q}(0)))$$

= TV($\mathcal{T}(x, \mathcal{Q}(0)), \mathcal{T}(\mathcal{T}(x, \theta), \mathcal{Q}(0))$)
= TV($\mathcal{T}(x, \mathcal{Q}(0)), \mathcal{T}(x, \theta + \mathcal{Q}(0))$)
(additive composability, equation (5))
= TV($\mathcal{T}(x, \mathcal{Q}(0)), \mathcal{T}(x, \mathcal{Q}(\theta))$). (definition of \mathcal{Q})

Let A be the event in the space M that maximizes the difference in the probabilities assigned to A by $\mathcal{T}(x, \mathcal{Q}(0))$ and $\mathcal{T}(x, \mathcal{Q}(\theta))$. Let $u : P \to [0, 1]$ be a function that returns the probability (over the randomness of \mathcal{T}) of any parameter $\eta \in P$ being mapped to a point in A, i.e., $u(\eta) = \mathbb{P}\{\mathcal{T}(x, \eta) \in A\}$. For a deterministic transformation \mathcal{T}, u is a 0/1 function. Then, the probabilities assigned by $\mathcal{T}(x, \mathcal{Q}(0))$ and $\mathcal{T}(x, \mathcal{Q}(\theta))$ to A is equal to $\mathbb{E}_{\eta \sim \mathcal{Q}(0)}[u(\eta)]$ and $\mathbb{E}_{\eta \sim \mathcal{Q}(\theta)}[u(\eta)]$. Therefore,

$$\begin{aligned} \mathsf{TV}(\mathcal{S}(x), \mathcal{S}(x_2)) &= |\mathbb{E}_{\eta \sim \mathcal{Q}(0)}[u(\eta)] - \mathbb{E}_{\eta \sim \mathcal{Q}(\theta)}[u(\eta)]| \\ &\leq \mathsf{TV}(\mathcal{Q}(0), \mathcal{Q}(\theta)) \\ &\leq \psi(\|\theta\|) = \psi(d_{\mathcal{T}}(x_1, x_2)). \end{aligned}$$
 (definition of \mathcal{Q} and $d_{\mathcal{T}}$)

C Function ψ for Different Distributions

For an isometric Gaussian distribution $\mathcal{N}(0, \sigma^2 I)$,

$$\mathsf{TV}(\mathcal{N}(0,\sigma^2 I),\mathcal{N}(\theta,\sigma^2 I)) = \operatorname{erf}(\|\theta\|_2/2\sqrt{2}\sigma).$$

Proof. Due to the isometric symmetry of the Gaussian distribution and the ℓ_2 -norm, we may assume, without loss of generality, that $\mathcal{N}(\theta, \sigma^2 I)$ is obtained by shifting $\mathcal{N}(0, \sigma^2 I)$ only along the first dimension. Therefore, the total variation of the two distributions is equal to the difference in the probability of a normal random variable with variance σ^2 being less than $\|\theta\|_2/2$ and $-\|\theta\|_2/2$, i.e., $\Phi(\|\theta\|_2/2\sigma) - \Phi(-\|\theta\|_2/2\sigma)$ where Φ is the standard normal CDF.

$$\begin{aligned} \mathsf{TV}(\mathcal{N}(0,\sigma^2 I),\mathcal{N}(\theta,\sigma^2 I)) &= \Phi(\|\theta\|_2/2\sigma) - \Phi(-\|\theta\|_2/2\sigma) \\ &= 2\Phi(\|\theta\|_2/2\sigma) - 1 \\ &= 2\left(\frac{1 + \operatorname{erf}(\|\theta\|_2/2\sqrt{2}\sigma)}{2}\right) - 1 \\ &= \operatorname{erf}(\|\theta\|_2/2\sqrt{2}\sigma). \end{aligned}$$

For a uniform distribution $\mathcal{U}(\theta, b)$ between θ_i and $\theta_i + b$ in each dimension for $b \ge 0$ (as used for the SV shift transformations), $\mathsf{TV}(\mathcal{U}(0, b), \mathcal{U}(\theta, b)) \le \|\theta\|_1/b$. When $\|\theta\|_1$ is constrained, the volume of the overlap between $\mathcal{U}(0, b)$ and $\mathcal{U}(\theta, b)$ is minimized when the shift is only along one dimension.

D Additive Composability of Natural Transformations

In this section, we prove that the natural transformation CS, HS and SV defined in the paper all satisfy the additive composability property in condition (5).

Lemma 3. The transformation CS satisfies the additive composability property, i.e., $\forall x \in M, \theta_1, \theta_2 \in \mathbb{R}^3$,

$$\mathsf{CS}(\mathsf{CS}(x,\theta_1),\theta_2) = \mathsf{CS}(x,\theta_1+\theta_2).$$

Proof. Let $x = \{(r, g, b)_{ij}\}^{H \times W}, x' = \{(r', g', b')_{ij}\}^{H \times W} = \mathsf{CS}(x, \theta_1) \text{ and } x'' = \{(r'', g'', b'')_{ij}\}^{H \times W} = \mathsf{CS}(x', \theta_2)$. We need to show that $x'' = \mathsf{CS}(x, \theta_1 + \theta_2)$. Let r_{\max}, g_{\max} and b_{\max} be the maximum values of the red, green and blue channels respectively of x and r'_{\max}, g'_{\max} and b'_{\max} be the same for x'. From the definition of CS in section 5.1, we have:

$$\begin{aligned} r'_{ij} &= \frac{2^{\theta_1^R} r_{ij}}{\mathsf{MAX}}, \quad g'_{ij} = \frac{2^{\theta_1^G} g_{ij}}{\mathsf{MAX}}, \quad b'_{ij} = \frac{2^{\theta_1^B} b_{ij}}{\mathsf{MAX}} \\ \text{and} \quad r''_{ij} &= \frac{2^{\theta_2^R} r'_{ij}}{\mathsf{MAX}'}, \quad g''_{ij} = \frac{2^{\theta_2^G} g'_{ij}}{\mathsf{MAX}'}, \quad b''_{ij} = \frac{2^{\theta_2^B} b'_{ij}}{\mathsf{MAX}'} \end{aligned}$$

where $\mathsf{MAX} = \max(2^{\theta_1^R} r_{\max}, 2^{\theta_1^G} g_{\max}, 2^{\theta_1^B} b_{\max})$ and $\mathsf{MAX'} = \max(2^{\theta_2^R} r'_{\max}, 2^{\theta_2^G} g'_{\max}, 2^{\theta_2^B} b'_{\max})$. From the definition of r'_{\max} , we have:

$$r'_{\max} = \max r'_{ij} = \max \frac{2^{\theta_1^R} r_{ij}}{\mathsf{MAX}} = \frac{2^{\theta_1^R} \max r_{ij}}{\mathsf{MAX}} = \frac{2^{\theta_1^R} r_{\max}}{\mathsf{MAX}}.$$

Similarly,

$$g'_{\max} = \frac{2^{\theta_1^G} g_{\max}}{\mathsf{MAX}} \quad \text{and} \quad b'_{\max} = \frac{2^{\theta_1^B} b_{\max}}{\mathsf{MAX}}.$$

Therefore,

$$\mathsf{MAX}' = \frac{\max(2^{\theta_1^R + \theta_2^R} r_{\max}, 2^{\theta_1^G + \theta_2^G} g_{\max}, 2^{\theta_1^B + \theta_2^B} b_{\max})}{\mathsf{MAX}}.$$

Substituting r'_{ij} and MAX' in the expression for r''_{ij} , we get:

$$r_{ij}'' = \frac{2^{\theta_1^R} 2^{\theta_1^R} r_{ij}}{\mathsf{MAX'MAX}} = \frac{2^{\theta_1^R + \theta_2^R} r_{ij}}{\max(2^{\theta_1^R + \theta_2^R} r_{\max}, 2^{\theta_1^G + \theta_2^G} g_{\max}, 2^{\theta_1^B + \theta_2^B} b_{\max})}$$

Similarly,

$$g_{ij}'' = \frac{2^{\theta_1^G + \theta_2^G} g_{ij}}{\max(2^{\theta_1^R + \theta_2^R} r_{\max}, 2^{\theta_1^G + \theta_2^G} g_{\max}, 2^{\theta_1^B + \theta_2^B} b_{\max})} \quad \text{and} \quad b_{ij}'' = \frac{2^{\theta_1^B + \theta_2^B} b_{ij}}{\max(2^{\theta_1^R + \theta_2^R} r_{\max}, 2^{\theta_1^G + \theta_2^G} g_{\max}, 2^{\theta_1^B + \theta_2^B} b_{\max})}$$

Hence, $x'' = \mathsf{CS}(x, \theta_1 + \theta_2).$

Lemma 4. The transformation SV satisfies the additive composability property, i.e., $\forall x \in M, \theta_1, \theta_2 \in \mathbb{R}^2_{\geq 0}$,

$$\mathsf{SV}(\mathsf{SV}(x,\theta_1),\theta_2) = \mathsf{SV}(x,\theta_1+\theta_2).$$

Proof. Let $x = \{(h, s, v)_{ij}\}^{H \times W}$, $x' = \{(h, s', v')_{ij}\}^{H \times W} = \mathsf{SV}(x, \theta_1)$ and $x'' = \{(h, s'', v'')_{ij}\}^{H \times W} = \mathsf{SV}(x', \theta_2)$ in HSV format. We need to show that $x'' = \mathsf{SV}(x, \theta_1 + \theta_2)$. Let $s_{\text{mean}}, s_{\text{max}}, v_{\text{mean}}$ and v_{max} be the means and maximums of the saturation and brightness values of x and $s'_{\text{mean}}, s'_{\text{max}}, v'_{\text{mean}}$ and v'_{max} be the same for x'. From the definition of SV in section 5.3, we have:

$$s'_{ij} = \frac{s_{ij} + (2^{\theta_1^S} - 1)s_{\text{mean}}}{\mathsf{MAX}}, \quad v'_{ij} = \frac{v_{ij} + (2^{\theta_1^V} - 1)v_{\text{mean}}}{\mathsf{MAX}}$$

and $s''_{ij} = \frac{s'_{ij} + (2^{\theta_2^S} - 1)s'_{\text{mean}}}{\mathsf{MAX'}}, \quad v''_{ij} = \frac{v'_{ij} + (2^{\theta_2^V} - 1)v'_{\text{mean}}}{\mathsf{MAX'}}$

where $\mathsf{MAX} = \max(s_{\max} + (2^{\theta_1^S} - 1)s_{\max}, v_{\max} + (2^{\theta_1^V} - 1)v_{\max})$ and $\mathsf{MAX'} = \max(s'_{\max} + (2^{\theta_2^S} - 1)s'_{\max}, v'_{\max} + (2^{\theta_2^V} - 1)v'_{\max})$. From the definitions of s'_{\max} and s'_{\max} , we have:

$$s'_{\text{mean}} = \text{mean} \, s'_{ij} = \text{mean} \, \frac{s_{ij} + (2^{\theta_1^S} - 1)s_{\text{mean}}}{\mathsf{MAX}} = \frac{\text{mean} \, s_{ij} + (2^{\theta_1^S} - 1)s_{\text{mean}}}{\mathsf{MAX}} = \frac{2^{\theta_1^S} s_{\text{mean}}}{\mathsf{MAX}}$$
$$s'_{\text{max}} = \max s'_{ij} = \max \frac{s_{ij} + (2^{\theta_1^S} - 1)s_{\text{mean}}}{\mathsf{MAX}} = \frac{\max s_{ij} + (2^{\theta_1^S} - 1)s_{\text{mean}}}{\mathsf{MAX}} = \frac{s_{\text{max}} + (2^{\theta_1^S} - 1)s_{\text{mean}}}{\mathsf{MAX}}$$

Similarly,

$$v'_{\text{mean}} = \frac{2^{\theta_1^V} v_{\text{mean}}}{\mathsf{MAX}} \quad \text{and} \quad v'_{\text{max}} = \frac{v_{\text{max}} + (2^{\theta_1^V} - 1)v_{\text{mean}}}{\mathsf{MAX}}.$$

Therefore,

$$\begin{aligned} \mathsf{MAX}' &= \max(s'_{\max} + (2^{\theta_2^S} - 1)s'_{\max}, v'_{\max} + (2^{\theta_2^V} - 1)v'_{\max}) \\ &= \max(\frac{s_{\max} + (2^{\theta_1^S} - 1)s_{\max} + (2^{\theta_2^S} - 1)2^{\theta_1^S}s_{\max}}{\mathsf{MAX}}, v'_{\max} + (2^{\theta_2^V} - 1)v'_{\max}) \\ &= \max(\frac{s_{\max} + (2^{\theta_1^S + \theta_2^S} - 1)s_{\max}}{\mathsf{MAX}}, v'_{\max} + (2^{\theta_2^V} - 1)v'_{\max}) \\ &= \max(s_{\max} + (2^{\theta_1^S + \theta_2^S} - 1)s_{\max}, v_{\max} + (2^{\theta_1^V} - 1)v_{\max} + (2^{\theta_2^V} - 1)2^{\theta_1^V}v_{\max})/\mathsf{MAX} \\ &= \max(s_{\max} + (2^{\theta_1^S + \theta_2^S} - 1)s_{\max}, v_{\max} + (2^{\theta_1^V + \theta_2^V} - 1)v_{\max})/\mathsf{MAX}. \end{aligned}$$

Substituting $s'_{ij}, s'_{\text{mean}}$ and MAX' in the expression for s''_{ij} , we get:

$$\begin{split} s_{ij}'' &= \frac{s_{ij} + (2^{\theta_1^S} - 1)s_{\text{mean}} + (2^{\theta_2^S} - 1)2^{\theta_1^S}s_{\text{mean}}}{\mathsf{MAX'MAX}} \\ &= \frac{s_{ij} + (2^{\theta_1^S + \theta_2^S} - 1)s_{\text{mean}}}{\max(s_{\text{max}} + (2^{\theta_1^S + \theta_2^S} - 1)s_{\text{mean}}, v_{\text{max}} + (2^{\theta_1^V + \theta_2^V} - 1)v_{\text{mean}})}. \end{split}$$

Similarly,

$$v_{ij}'' = \frac{v_{ij} + (2^{\theta_1^V + \theta_2^V} - 1)v_{\text{mean}}}{\max(s_{\max} + (2^{\theta_1^S + \theta_2^S} - 1)s_{\text{mean}}, v_{\max} + (2^{\theta_1^V + \theta_2^V} - 1)v_{\text{mean}})}.$$

Hence, $x'' = \mathsf{SV}(x, \theta_1 + \theta_2)$.

E Details for Plots in Figure 2

The distribution shifts used to evaluate the empirical performance of the base models in figure 2 have been generated by first sampling an image x from the original distribution \mathcal{D} and then randomly transforming it images from the original distribution by adding a noise in the corresponding transformation space. The Wasserstein bound of these shifts can be calculated by computing the expected perturbation size of the smoothing distribution. For example, the expected ℓ_2 -norm of a 3-dimensional Gaussian vector is given by $2\sqrt{2}\sigma/\sqrt{\pi}$ and expected ℓ_1 -norm a 2-dimensional vector sampled uniformly from $[0, b]^2$ is b.

The training and smoothing noise levels used for color shift, hue shift and SV shift are $(0.8, 10.0), (180^\circ, 180^\circ)$ and (8.0, 12.0) respectively.

F Hue Shift

Define a hue shift of an $H \times W$ sized image x by an angle $\theta \in [-\pi, \pi]$ in the HSV space as:

$$\begin{split} \mathsf{HS}(x,\theta) &= \left\{ \left(w(h+\theta),s,v \right)_{ij} \right\}^{H \times W} \\ \text{where} \quad w(x) &= x - 2\pi \left\lfloor \frac{x}{2\pi} \right\rfloor \end{split}$$

which rotates each hue value by an angle θ and wraps it around to the $[0, 2\pi)$ range. It is easy to show that this transformation satisfies additive composability in condition (5). The Wasserstein distance is defined using the corresponding distance function d_{HS} by taking the absolute value of the hue shift $|\theta|$.

Lemma 5. The transformation HS satisfies the additive composability property, i.e., $\forall x \in M, \theta_1, \theta_2 \in [-\pi, \pi],$

$$\mathsf{HS}(\mathsf{HS}(x,\theta_1),\theta_2) = \mathsf{HS}(x,\theta_1 + \theta_2).$$

Proof. Let h be the hue value of the (i, j)th pixel of the image x. Since the transformation only affects the hue values, we ignore the other coordinates. The hue value after the transformation $\mathsf{HS}(\mathsf{HS}(x, \theta_1), \theta_2)$ is given by

$$w(w(h+\theta_1)+\theta_2) = w\left(h+\theta_1 - 2\pi \left\lfloor \frac{h+\theta_1}{2\pi} \right\rfloor + \theta_2\right)$$

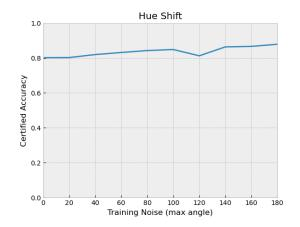


Figure 6: Certified accuracy under hue shift for different levels of training noise. Since, the certified accuracy remains constant with respect to the Wasserstein distance (ϵ) of the shifted distribution, we plot the certified accuracy of models trained with different noise levels β .

Define a smoothing distribution that applies a random hue rotation δ sampled uniformly from the range $[-\pi, \pi]$. Since HS wraps the hue values around in the interval, the distributions of $h + \delta$ and $(h + \theta) + \delta$ for two hue values shifted by an angle θ are both uniform in $[0, 2\pi]$. Thus, the smoothing distribution for two hue shifted images is the same which implies that $\psi(d(x_1, x_2)) = 0$ whenever $d(x_1, x_2)$ is finite. Hence, from Theorem 1, we have $\mathbb{E}_{(x_2, y_2) \sim \tilde{\mathcal{D}}}[\bar{h}(x_2, y_2)] \geq \mathbb{E}_{(x_1, y_1) \sim \mathcal{D}}[\bar{h}(x_1, y_1)]$ for hue shifts. Since, the certified accuracy remains constant with respect to the Wasserstein distance of the shift, we just plot the certified accuracies obtained by various base models trained under different noise levels in figure 6. We plot the certified accuracies obtained by various models trained using random hue rotations picked uniformly from the range $[-\beta, \beta]$ for different values of the maximum angle β in the range. The certified accuracy roughly increases with the training noise achieving a maximum of 87.9% for a max angle $\beta = 180^{\circ}$ for the training noise level.

G Random Channel Selection

Consider a smoothing distribution that randomly picks one of the RGB channels with equal probability, scales it so that the maximum pixel value in that channel is one and sets all the other channels to zero. This smoothing distribution is invariant to the color shift transformation CS and thus, satisfies $\psi(d_{\mathcal{T}}(x_1, x_2)) = 0$ whenever $d_{\mathcal{T}}(x_1, x_2)$ is finite. Therefore, from theorem 1, we have $\mathbb{E}_{z\sim\tilde{\mathcal{D}}}[\bar{h}(z)] \geq \mathbb{E}_{x\sim\mathcal{D}}[\bar{h}(x)]$ under this smoothing distribution for all Wasserstein bounds ϵ with respect to d_{CS} . Figure 7 plots the certified accuracies, using random channel selection for smoothing, achieved by models trained using Gaussian distributions of varying noise levels in the transformation space. The certified accuracy roughly increases with the training noise achieving a maximum of 87.1% for a training noise of 0.8.

H Experiment Details for Section 6

As mentioned, for the certified models, we use the released pre-trained ResNet110 models from [28], using the same level of Gaussian Noise for training and testing. For empirical results, we use the implementation of the ℓ_2 Carlini and Wagner [11] attack provided by the IBM ART package [60] with default parameters (except for batch size which we set at 256 to increase processing speed.)

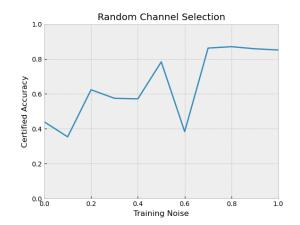


Figure 7: Certified robustness against color shift using random channel selection as the smoothing distribution. Since, the certified accuracy remains constant with respect to the Wasserstein distance (ϵ) of the shifted distribution, we plot the certified accuracy of models trained with various levels of Gaussian noise in the transformation space.

I Experiment details for Section 7

Our experimental setting is adapted from the "sample-wise perturbation" CIFAR-10 experiments in [49]: hyperparameters are the same as in that work unless otherwise stated. For background, [49] creates an unlearnable dataset by performing the following "bi-level" minimization, to simultaneously train a proxy classifier model and create unlearnable examples:

$$\min_{\theta} \min_{(\epsilon_1, \dots, \epsilon_n)} \frac{1}{n} \sum_{i=1}^n \mathcal{L}(f_{\theta}(x_i + \epsilon_i), y_i)$$
(8)

In other words, in contrast with standard training, both the samples and the proxy classifier are optimized to decrease the loss. New classifiers trained on the resulting samples fail to generalize to unperturbed samples. In the experiments, as in [49], the inner minimization over perturbations is performed for 20 steps over the entire dataset, for every one batch update step of the outer minimization. Training stops when training accuracy reaches a threshold value of 99%.

We now detail differences in experimental setup from [49]:

I.1 Adaptation to ℓ_2 attack setting

After each optimization step, we project ϵ_i 's into an ℓ_2 ball (of radius given by the Wasserstein bound ϵ) rather than an ℓ_{∞} ball. We also use an ℓ_2 PGD step:

$$\epsilon_i' = \epsilon_i + \tau \frac{\nabla_{\epsilon_i} \mathcal{L}(\cdot)}{\|\nabla_{\epsilon_i} \mathcal{L}(\cdot)\|_2} \tag{9}$$

Step size τ was set as 0.1 times the total $\ell_2 \epsilon$ bound.

I.2 Adaptation to offline setting

As discussed in the test, we modify the algorithm such that the simultaneous training of the proxy model and generation of perturbations does not introduce statistical dependencies between perturbed training samples. This is especially important because, if the victim later makes a train-validation split, this would introduce statistical dependencies between training and validation samples, making it hard to generalize certificates to a test set.

To avoid this, we construct four data splits:

- Test set (10000 samples): The original CIFAR-10 test set. Never perturbed, only used in final model evaluation.
- Proxy training set (20000 samples): Used for the optimization of the proxy classifier model parameters θ in Equation 8 and discarded afterward.
- Training set (20000 samples): Perturbed using one round of the the standard 20 steps of the inner optimization of Equation 8, while keeping θ fixed.
- Validation set (10000 samples): Perturbed using the same method as the "Training set."

The victim model is trained on the "Training Set" and evaluated on the "Validation set" and "Test set". We also tested on the clean (unperturbed) version of the validation set.

I.3 Adaptive attack setting

When testing our smoothing algorithm, we tested two types of attacks:

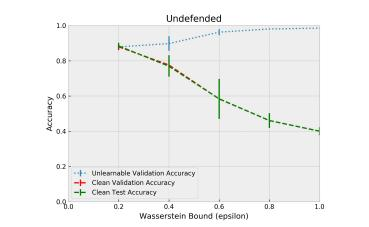
- Non-adaptive attack: the proxy model is trained and perturbations are generated using undefended models without smoothing: only the victim policy applies smoothing noise during training and evaluation.
- Adaptive attack: In the minimization of Equation 8, the loss term $\mathcal{L}(f_{\theta}(x_i + \epsilon_i), y_i)$ is replaced by the expectation:

$$\mathop{\mathbb{E}}_{\delta \sim \mathcal{N}(0,\sigma^2 I)} \mathcal{L}(f_{\theta}(x_i + \epsilon_i + \delta), y_i) \tag{10}$$

In other words, this models the expectation of a *smoothed* model, like the victim classifier. This smoothed optimization is used in both the proxy model training, as well as the generation of the training and validation sets. Following [31], which proposed a similar adaptive attack for sample-wise smoothed classifiers we approximate the expectation using a small number of random perturbations, which are held fixed for the 20 steps of the inner optimization. In our experiments, we use 8 samples for approximation. Because, at large smoothing noises, this makes the attack much less effective, we cut off training after 20 steps of the outer maximization, rather than relying on the accuracy to reach 99%. (the maximum number of steps required to converge we observed for the non-adaptive attack was 15).

I.4 Results

Complete experimental results are presented in Figure 8. All results are means of 5 independent runs, and error bars represent standard errors of the means.



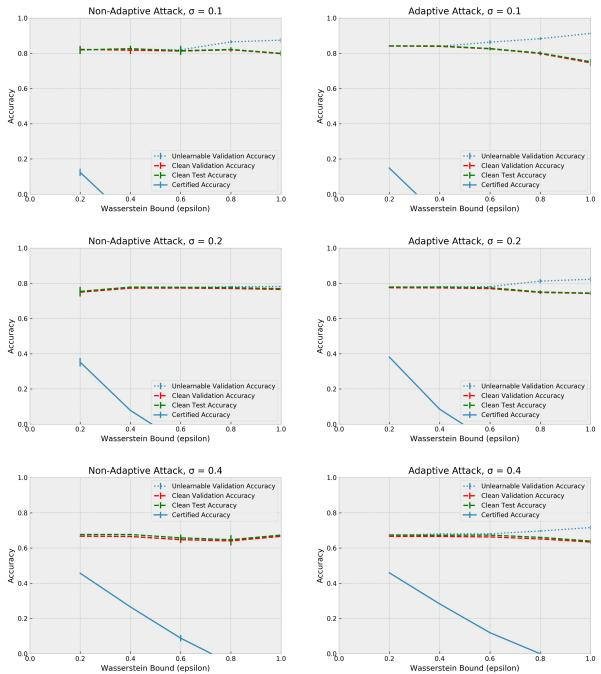


Figure 8: Complete Experimental results for unlearnability experiments.

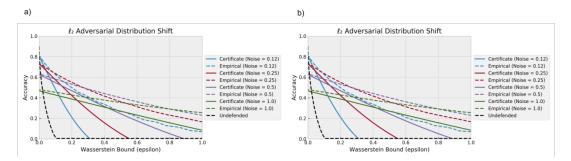


Figure 9: Adversarial attack on distributionally-smoothed classifiers, for CIFAR-10. For smoothed classifiers, we us the PGD attack described in this section; see main text for details on the baseline. The dashed lines represent an upper bound on the empirical Wasserstein distances. In plot (a), we use the loss function in Equation 11, while in (b) we use Equation 12.

J Empirical Attacks on ℓ_2 -distributional robustness.

In this section, we describe an empirical attack on ℓ_2 -distributional smoothing. Our attack is based on the attack from [31], and we use the code for PGD attack against smoothed classifiers from that work as a base, but there are a few considerations we must make.

First, while the goal of the attacker in [31] is to change the output of a classifier that uses the *expected* logits, the goal in our case is to instead reduce the average classification accuracy of *each noise instance*. Concretely, [31] uses an attacker loss function for each sample x, y of the following form:

$$\max_{\epsilon} \mathcal{L}_{\text{Cross Ent.}} \left(\mathbb{E}_{\delta \sim \mathcal{N}(0, \sigma^2 I)} [\tilde{f}_{\theta}(x + \epsilon + \delta)], y \right)$$
(11)

Where we use \tilde{f} to represent the SoftMax-ed logit function. However, because in our case, the classifier under attack is not $\mathbb{E}_{\delta \sim \mathcal{N}(0,\sigma^2 I)}[\tilde{f}_{\theta}(x+\epsilon+\delta)]$, but rather $\tilde{f}_{\theta}(x+\epsilon+\delta)$ itself, we instead considered the loss function:

$$\max_{\epsilon} \mathop{\mathbb{E}}_{\delta \sim \mathcal{N}(0,\sigma^2 I)} \left[\mathcal{L}_{\text{Cross Ent.}} \left(\tilde{f}_{\theta}(x+\epsilon+\delta), y \right) \right]$$
(12)

Empirically, we find the choice of loss function to make very little difference: see Figure 9.

We also must consider how to correctly make the attacker "strategic": that is, how to allocate attack magnitude so as to attack most effectively while minimizing Wasserstein distance. This is more difficult than in the undefended case, because it is no longer true that for each sample x, we can identify the magnitude $||CW(x, y; g) - x||_2$ such that an attack of this magnitude is guaranteed to be successful, while a smaller attack is unsuccessful and hence is not attempted. Rather, for a given attack magnitude, there is instead a *probability of success*, over the distribution of δ .

In order to deal with this, we perform PGD at a range of attack magnitudes, specifically $E = \{i/8 | i \in \{1, ..., 16\}\}$. Let $PGD_e(x, y; g)$ be the result of the attack at magnitude $e \in E$. We then define the adaptive attacker as:

$$Adv_{\gamma}(x) := PGD_{e*}(x, y; g) \tag{13}$$

Where:

$$e^{*} := \max e \in E \text{ such that} \\ \frac{\mathbb{E}_{\delta} \left[\mathcal{L}_{0/1} \left(\tilde{f}_{\theta}(PGD_{e}(x, y; g) + \delta), y \right) \right] - \mathbb{E}_{\delta} \left[\mathcal{L}_{0/1} \left(\tilde{f}_{\theta}(x + \delta), y \right) \right]}{e} > \gamma$$
(14)

In other words, we use the largest attack such that the *increase in misclassification* rate per unit attack magnitude is above the threshold γ . If this is not the case for any $e \in E$, we elect not to attack, and set $\operatorname{Adv}_{\gamma}(x) := x$. As was described in the main text for the baseline case, we sweep over a range of threshold values γ when reporting results. When evaluating the expectations in Equation 14, we use a sample of 100 noise instances. However, once e^* is identified, we then use a different sample of 100 noise instances per training sample x when reporting the final accuracy: this is to de-correlate the attack generation of $\operatorname{Adv}_{\gamma}(x)$ with the evaluation of the attack. (However, noise instances are kept constant over the sweep of γ). When reporting results (the upper bounds of empirical Wasserstein distances), we use e^* as an upper bound on $\|PGD_{e^*}(x, y; g) - x\|_2$, rather than using $\|PGD_{e^*}(x, y; g) - x\|_2$ directly.

Attack hyperparameters are taken from [31]: We use 20 attack steps, a step size of e/10, and use 128 noise instances when computing gradients. We evaluate using 10% of the CIFAR-10 test set.