Overcoming Exploration: Deep Reinforcement Learning for Continuous Control in Cluttered Environments from Temporal Logic Specifications

Mingyu Cai¹, Erfan Aasi², Calin Belta², Cristian-Ioan Vasile¹

Abstract-Model-free continuous control for robot navigation tasks using Deep Reinforcement Learning (DRL) that relies on noisy policies for exploration is sensitive to the density of rewards. In practice, robots are usually deployed in cluttered environments, containing many obstacles and narrow passageways. Designing dense effective rewards is challenging, resulting in exploration issues during training. Such a problem becomes even more serious when tasks are described using temporal logic specifications. This work presents a deep policy gradient algorithm for controlling a robot with unknown dynamics operating in a cluttered environment when the task is specified as a Linear Temporal Logic (LTL) formula. To overcome the environmental challenge of exploration during training, we propose a novel path planning-guided reward scheme by integrating sampling-based methods to effectively complete goalreaching missions. To facilitate LTL satisfaction, our approach decomposes the LTL mission into sub-goal-reaching tasks that are solved in a distributed manner. Our framework is shown to significantly improve performance (effectiveness, efficiency) and exploration of robots tasked with complex missions in large-scale cluttered environments. A video demonstration can be found on YouTube Channel: https://youtu.be/yMh_NUNWxho.

Index Terms—Formal Methods in Robotics and Automation, Deep Reinforcement Learning, Sampling-based Method

I. INTRODUCTION

Model-free Deep Reinforcement Learning (DRL) employs neural networks to find optimal policies for unknown dynamic systems via maximizing long-term rewards [1]. In principle, DRL offers a method to learn such policies based on the exploration vs. exploitation trade-off [2], but the efficiency of the required exploration has prohibited its usage in real-world robotic navigation applications due to natural sparse rewards. To effectively collect non-zero rewards, existing DRL algorithms simply explore the environments, using noisy policies and goal-oriented reward schemes. As the environment

Manuscript received: September, 9, 2022; December, 24, 2022; Accepted February, 1, 2023. (Corresponding author: Mingyu Cai)

This paper was recommended for publication by Editor Lucia Pallottino upon evaluation of the Associate Editor and Reviewers' comments.

This work was parially supported by the Under Secretary of Defense for Research and Engineering under Air Force Contract No. FA8702-15-D-0001 at Lehigh University and by the NSF under grant IIS-2024606 at Boston University.

¹Mingyu Cai and Cristian-Ioan Vasile are with Mechanical Engineering, Lehigh University, Bethlehem, PA, 18015 USA. mic221@lehigh.edu, crv519@lehigh.edu

²Erfan Asai and Calin Belta are with Mechanical Engineering Department, Boston University, Boston, MA 02215, USA. eaasi@bu.edu,cbelta@bu.edu

Digital Object Identifier (DOI): see top of this page.

becomes cluttered and large-scale, naive exploration strategies and standard rewards become less effective resulting in local optima. This problem becomes even more challenging for complex and long-horizon robotic tasks. Consequently, the desired DRL-based approaches for robotic target-driven tasks are expected to have the capability of guiding the exploration during training toward task satisfaction.

Related Work: For exploration in learning processes, many prior works [3]–[7] employ noise-based exploration strategies integrated with different versions of DRLs, whereas their sampling efficiency relies mainly on the density of specified rewards. Recent works [8], [9] leverage human demonstrations to address exploration issues for robotic manipulation. On the other hand, the works in [10], [11] focus on effectively utilizing the dataset stored in the reply buffer to speed up the training. However, these advances assume a prior dataset is given beforehand, and they can not be applied to learn from scratch. In cluttered environments containing dense obstacles and narrow passageways, their natural rewards are sparse, resulting in local optimal behaviors and failure to reach destinations.

The common problem is how to generate guidance for robot navigation control in cluttered environments. Sampling-based planning methods, such as Rapidly-exploring Random Tree (RRT) [12], RRT* [13] and Probabilistic Road Map (PRM) [14], find collision-free paths over continuous geometric spaces. In robotic navigation, they are typically integrated with path-tracking control approaches such as Model Predictive Control (MPC) [15], control contraction metrics [16] and learning Lyapunov-barrier functions [17]. While these methods are effective, their control designs are model-based. Model-free path tracking, which is the focus of this paper, is still an open problem.

Furthermore, this work also considers complex navigation tasks instead of simple goal-reaching requirements. Motivated by task-guided planning and control, formal languages are shown to be efficient tools for expressing a diverse set of high-level specifications [18]. For unknown dynamics, temporal logic-based rewards are developed and integrated with various DRL algorithms. In particular, deep Q-learning is employed in [19]–[22] over discrete action-space. For continuous state-action spaces, the authors in [23]–[25] utilize actor-critic algorithms, e.g., proximal policy optimization (PPO) [5] for policy optimization, validated in robotic manipulation and safety tasks, respectively. All aforementioned works only study LTL specifications over finite horizons. To facilitate defining LTL tasks over infinite horizons, recent works [26],

[27] improve the results from [28] by converting LTL into a novel automaton called E-LDGBA, a variant of the Limit Deterministic Generalized Büchi Automaton (LDGBA) [29]. To improve the performance for the long-term (infinite horizon) satisfaction, the authors propose a modular architecture of Deep Deterministic Policy Gradient (DDPG) [4] to decompose the global missions into sub-tasks. However, none of the existing works can address large-scale, cluttered environments, since an LTL-based reward requires the RL-agent to visit the regions of interest towards the LTL satisfaction. Such sparse rewards can not tackle challenging environments. Sampling-based methods and reachability control synthesis for LTL satisfaction are investigated in [30]–[33]. All assume known system dynamics. In contrast, our paper proposes a model-free approach for LTL-based navigation control in cluttered environments.

Contributions: Intuitively, the most effective way of addressing the environmental challenges of learning is to optimize the density of rewards such that the portion of transitions with positive rewards in the reply buffer is dramatically increased. To do so, we bridge the gap between sampling-based planning and model-free DPGs to solve standard reachability problems. In particular, we develop a novel exploration guidance technique using geometric RRT* [13], to design the rewards. We then propose a distributed DRL framework for LTL satisfaction by decomposing a global complex and long-horizon task into individual reachability sub-tasks.

Moreover, we propose an augmentation method to address the non-Markovianity of the reward design process. Due to unknown dynamics, we overcome the infeasibility of the geometric RRT* guidance. Our algorithm is validated through case studies to demonstrate its performance increase compared to the distance and goal-oriented baselines. We show that our method employing geometric path planning guidance achieves significant training improvements for DRL-based navigation in cluttered environments, where the tasks can be expressed using LTL formulas.

Organization: Sec. II introduces basic concepts of robot dynamics, Markov Decision Processes (MDP) that capture the interactions between robot and environment, RL for solving learning-based control for the MDP model, and LTL for defining robot navigation specifications. In Sec. III, we define the problem and emphasize the challenges. Sec. IV presents our approach for addressing simple goal-reaching tasks via reward design using sampling-based methods over the workspace. In Sec. V, we show how to use and extend the proposed approach to general LTL mission specifications. The performance of the proposed method is shown in Sec. VI.

II. PRELIMINARIES

The evolution of a continuous-time dynamic system S starting from an initial state $s_0 \in S_0 \subset S$ is given by

$$\dot{s} = f(s, a), \tag{1}$$

where $s \in S \subseteq \mathbb{R}^n$ is the state vector in the compact set S, $a \in A \subseteq \mathbb{R}^m$ is the control input, and S_0 is the initial set. The

function $f: \mathbb{R}^n \times \mathbb{R}^m \to \mathbb{R}^n$ is locally Lipschitz continuous and unknown.

Consider a robot with the unknown dynamics (1), operating in an environment Env that is represented by a compact subset $X \subset \mathbb{R}^d, d \in \{2,3\}$ as a workspace of the robot. The relation between \mathcal{S} and X is defined by the projection $Proj: S \to X$. The space X contains regions of interest that are labeled by a set of atomic propositions AP. We use 2^{AP} to represent the power set of AP. We denote $L_X: X \to 2^{AP}$ to label regions in the workspace. Let $L: S \to 2^{AP}$ be the induced labeling function over \mathcal{S} and we have $L(s) = L_X(Proj(s))$. Note that S represents the robot state space that can be high-dimensional while X is the workspace it is deployed in, i.e., two or three-dimensional Euclidean space.

Reinforcement Learning: The interactions between environment Env and the unknown dynamic system S with the state-space S can be captured by a continuous labeled-MDP (cl-MDP) [34]. A cl-MDP is a tuple $\mathcal{M} = (S, S_0, A, p_S, AP, L, R, \gamma)$, where $S \subseteq \mathbb{R}^n$ is the continuous state space, S_0 is the set of initial states, $A \subseteq \mathbb{R}^m$ is the continuous action space, p_S represents the unknown system dynamics as a distribution, AP is the set of atomic propositions, $L: S \to 2^{AP}$ is the labeling function, $R: S \times A \times S \to \mathbb{R}$ is the reward function, and $\gamma \in (0,1)$ is the discount factor. The distribution $p_S: \mathfrak{B}(\mathbb{R}^n) \times A \times S \to [0,1]$ is a Borel-measurable conditional transition kernel, s.t. $p_S(\cdot \mid s, a)$ is the probability measure of the next state given current $s \in S$ and $a \in A$ over the Borel space $(\mathbb{R}^n, \mathfrak{B}(\mathbb{R}^n))$, where $\mathfrak{B}(\mathbb{R}^n)$ is the set of all Borel sets on \mathbb{R}^n .

Let $\pi(a|s)$ denote a policy that is either deterministic, i.e., $\pi:S\to A$, or stochastic, i.e., $\pi:S\times A\to [0,1]$, which maps states to distributions over actions. At each episode, the initial state of the robot in Env is denoted by $s_0\in S_0$. At each time step t, the agent observes the state $s_t\in S$ and executes an action $a_t\in A$, according to the policy $\pi(a_t|s_t)$, and Env returns the next state s_{t+1} sampled from $p_S(s_{t+1}|s_t,a_t)$. The process is repeated until the episode is terminated. The objective of the robot is to learn an optimal policy $\pi^*(a|s)$ that maximizes the expected discounted return $J(\pi)=\mathbb{E}^\pi\left[\sum_{k=0}^\infty \gamma^k\cdot R(s_k,a_k,s_{k+1})\right]$ under the policy π .

Linear Temporal Logic (LTL): An LTL formula is built to describe high-level specifications of a system. Its ingredients are a set of atomic propositions, and combinations of Boolean and temporal operators. The syntax of LTL formulas is defined:

$$\phi := \text{true} | a | \phi_1 \wedge \phi_2 | \neg \phi_1 | \bigcirc \phi | \phi_1 \mathcal{U} \phi_2$$

where $a \in AP$ is an atomic proposition, true, $negation \neg$, and $conjunction \land$ are propositional logic operators, and $next \bigcirc$ and $until \ \mathcal{U}$ are temporal operators. Alongside the standard operators introduced above, other propositional logic operators, such as false, $disjunction \lor$, and $implication \rightarrow$, and temporal operators, such as $always \square$ and $eventually \diamondsuit$, are derived from the standard operators.

For a infinite word o starting from the step 0, let $o_t, t \in \mathbb{N}$ denotes the value at step t. The semantics of an LTL formula are interpreted over words, where a word is an infinite sequence $o = o_0 o_1 \dots$, with $o_i \in 2^{AP}$ for all $i \geq 0$. The satisfaction of

an LTL formula ϕ by the word o is denote by $o \models \phi$. More details about LTL formulas can be found in [18].

In this work, we restrict our attention to LTL formulas that exclude the *next* temporal operator, which is not meaningful for continuous state-action space [33], [35].

III. PROBLEM FORMULATION

Consider a cl-MDP $\mathcal{M}=(S,S_0,A,p_S,AP,L,R,\gamma)$. The induced path under a policy $\pi=\pi_0\pi_1\dots$ over \mathcal{M} is $s_\infty^\pi=s_0\dots s_is_{i+1}\dots$, where $p_S(s_{i+1}|s_i,a_i)>0$ if $\pi_i(a_i|s_i)>0$. Let $L(s_\infty^\pi)=o_0o_1\dots$ be the sequence of labels associated with s_∞^π , such that $o_i=L(s_i), \forall i\in\{0,1,2,\dots\}$. We denote the satisfaction relation of the induced trace with ϕ by $L(s_\infty^\pi)\models\phi$. The probability of satisfying ϕ under the policy π , starting from an initial state $s_0\in S_0$, is defined as

$$\Pr_{M}^{\pi}(\phi) = \Pr_{M}^{\pi}(L(\boldsymbol{s}_{\infty}^{\pi}) \models \phi \mid \boldsymbol{s}_{\infty}^{\pi} \in \boldsymbol{S}_{\infty}^{\pi}),$$

where S_{∞}^{π} is the set of admissible paths from the initial state s_0 , under the policy π , and the detailed computation of $\Pr_{M}^{\pi}(\phi)$ can be found in [18]. The transition distributions p_S of \mathcal{M} are unknown due to the unknown dynamic \mathcal{S} , and DRL algorithms are employed to learn the optimal control policies.

In this paper, the cl-MDP \mathcal{M} captures the interactions between a cluttered environment Env with geometric space X, and an unknown dynamic system \mathcal{S} . Note that explicitly constructing a cl-MDP \mathcal{M} is impossible, due to the continuous state-action space. We track any cl-MDP \mathcal{M} on-the-fly (abstraction-free) using deep neural network, according to the evolution of the dynamic system \mathcal{S} operating in Env.

Problem 1. Consider a set of labeled goal regions in Env i.e., $AP_{\mathcal{G}} = \{\mathcal{G}_1, \mathcal{G}_2, \ldots\}$. The safety-critical specification is expressed as $\phi = \Box \neg \mathcal{O} \land \phi_g$, where \mathcal{O} denotes the atomic proposition for obstacles. The expression $\phi = \Box \neg \mathcal{O} \land \phi_g$ requires the robot satisfying a general navigation task ϕ_g , e.g., goal-reaching, while avoiding obstacles. The objective is to synthesize the optimal policy π^* of \mathcal{M} satisfying the task ϕ , i.e., $\Pr_{\mathcal{M}}^{\pi}(\phi) > 0$.

Assumption 1. Let X_{free} denote the obstacle-free space. We assume that there exists at least one policy that drives the robot from initial states toward the regions of interest while always operating in X_{free} . This is reasonable since the assumption ensures the existence of policies satisfying a given valid LTL specification.

For Problem 1, typical learning-based algorithms for target-driven problems only assign positive rewards when the robot reaches any goal region $X_{\mathcal{G}_i}$ toward the LTL satisfaction, resulting exploration issues of DRL rendered from the environmental challenge. This point is obvious even when considering the special case of goal-reaching tasks, i.e., $\phi_p = \Box \neg \mathcal{O} \land \Diamond \mathcal{G}_i$, where the sub-task $\Diamond \mathcal{G}_i$ requires to eventually visit the goal region $X_{\mathcal{G}_i}$ labeled as \mathcal{G}_i .

Example 1. Consider an autonomous vehicle as an RL-agent with unknown dynamics that is tasked with specification ϕ , shown in Fig. 1 (a). For a goal-reaching task as a special LTL formula $\phi_p = \Box \neg \mathcal{O} \land \Diamond \mathcal{G}_1$, if the RL-agent only receives a reward after reaching the goal region \mathcal{G}_1 , it will be hard

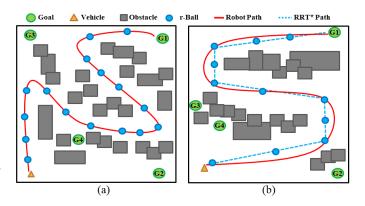


Fig. 1. Consider an autonomous vehicle operating in a cluttered and largescale environment. It is challenging to learn optimal policies as described in Example 1. The trajectories provide insights of reward design in Sec. IV.

to effectively explore using data with positive rewards task and noisy policies. The problem becomes more challenging for specifications such as $\phi_{ex} = \Box \neg \mathcal{O} \land \phi_{g,ex} = \Box \neg \mathcal{O} \land \Box((\Diamond \mathcal{G}_1 \land \Diamond(\mathcal{G}_2 \land \Diamond... \land \Diamond \mathcal{G}_4)))$ that require the robot to visit regions $\mathcal{G}_1, \mathcal{G}_2, \mathcal{G}_3, \mathcal{G}_4$ sequentially infinitely many times.

In Sec. IV, we show how to learn the control policy of completing a standard goal-reaching mission $\phi_p = \Box \neg \mathcal{O} \land \Diamond \mathcal{G}_i$ in cluttered environments. Then, Sec. V builds upon and extends the approach to solve a general safety-critical navigation task $\phi = \Box \neg \mathcal{O} \land \phi_q$ in a distributed manner.

IV. OVERCOMING EXPLORATION

In Sec. IV-A, we briefly introduce the geometric sampling-based algorithm to generate an optimal path for the standard goal-reaching tasks $\phi_p = \Box \neg \mathcal{O} \land \Diamond \mathcal{G}_i$. Subsequently, Sec. IV-B develops a novel dense reward to overcome the exploration challenges and provides rigorous analysis for learning performance.

A. Geometric RRT*

The standard optimal RRT* method [13] is a variant of RRT [12]. Both RRT and RRT* are able to handle the path planning in cluttered and large-scale environments. Due to its optimality, we choose RRT* over RRT, to improve the learned performance of the optimal policies. Since the dynamic system \mathcal{S} is unknown, we use the geometric RRT* method that builds a tree G=(V,E) incrementally in X, where V is the set of vertices and E is the set of edges. If V intersects the goal region, we find a geometric trajectory to complete the task ϕ . The detailed procedure of geometric RRT* is described in the Appendix A. Here, we briefly introduce two of the functions in the geometric RRT* method, which are used in explaining our method in the next sections.

Distance and cost: The function $dist: X \times X \to [0,\infty)$ is the metric that computes the geometric Euclidean distance between two states. The function $Cost: X \to [0,\infty)$ returns the length of the path in the tree between two input states.

Steering: Given two states x and x', the function Steer returns a state x_{new} such that x_{new} lies on the geometric line connecting x to x', and its distance from x is at most η ,

i.e., $dist(x, x') \leq \eta$, where η is an user-specified parameter. In addition, the state x_{new} must satisfy $dist(x_{new}, x') \leq dist(x, x')$.

Having the tree G=(V,E) generated by the RRT* method, if there exists at least one node $x\in V$ that is located within the goal regions, we find the optimal state trajectory satisfying the task ϕ as a sequence of geometric states $\boldsymbol{x}^*=x_0x_1\dots x_{N_p}$, where $x_{N_p}\in X_{\mathcal{G}}$ and $x_i\in V,\ \forall i=0,1\dots,N_p$.

B. Sampling-based reward

Here we use the optimal geometric trajectory x^* and the properties of the generated tree G = (V, E) to synthesize the reward scheme. First, let $x|x^*$ denote a state of x^* , and the total length of x^* in the tree G be equal to $Cost(x_{N_n}|x^*)$. We define the distance from each state $x \in x^*$ to the destination x_{N_p} as $Dist(x|\mathbf{x}^*) = Cost(x_{N_p}|\mathbf{x}^*) - Cost(x|\mathbf{x}^*)$. Based on the distance, we design the RRT* reward scheme to guide the learning progress towards the satisfaction of ϕ . Reaching an exact state in the continuous state space is challenging for robots. Thus, we define the norm r-ball for each state $x|x^*$ to allow the robot to visit the neighboring area of the state as $Ball_r(x|\mathbf{x}^*) = \{x' \in X \mid dist(x|\mathbf{x}^*, x') \leq r\}, \text{ where } x|\mathbf{x}^* \text{ is }$ the center and r is the radius. For simplicity, we select $r \leq \frac{\eta}{2}$ based on the steering function of the geometric RRT*, such that the adjacent r-balls along the optimal trajectory x^* do not intersect with each other.

We develop a progression function $D: X \to [0, \infty)$ to track whether the current state is getting closer to the goal region, by following the sequence of balls along x^* as:

$$D(x) = \begin{cases} Dist(x_i|\mathbf{x}^*) & \text{if } x \in Ball_r(x_i|\mathbf{x}^*) \\ \infty & \text{otherwise} \end{cases}$$
 (2)

For the cl-MDP \mathcal{M} capturing the interactions between \mathcal{S} and Env, the intuition behind the sampling-based reward design is to assign a positive reward whenever the robot gets geometrically closer to the goal region, along the optimal path obtained by the RRT* (Alg. 2).

During each episode of learning, a state-action sequence $s_0a_0s_1a_i\ldots s_t$ up to current time t is projected into the state and action sequences $s_t=s_0s_1\ldots s_t$ and $a_t=a_0a_1\ldots a_{t-1}$, respectively. We define

$$D_{min}(\boldsymbol{s}_t) = \min_{s \in \boldsymbol{s}_t} \{ D(Proj(s)) \}$$

as the progression energy that is equal to the minimum distance along the optimal path towards the destination, up to step t. The objective of the reward is to drive the robot such that $D_{min}(s_t)$ decreases. However, employing the function $D_{min}(s_t)$ for reward design that depends on the history of the trajectory results in a non-Markovian reward function [19], while the policy $\pi(s)$ only takes the current state as input and can not distinguish the progress achieved by the histories s_t .

To address the issue, inspired by the product MPD [18], given the history s_t , we keep tracking the index $i_t \in \{0, 1, \dots, N_p\}$ of the center state of the visited r-ball regions $Ball_r(x_{i_t}|\mathbf{x}^*)$ with minimum distance $Dist(x_{i_t}|\mathbf{x}^*)$ deterministically, i.e.,

$$x_{i_t} = Proj(s_{i_t}), \text{ where } s_{i_t} = \underset{s \in s_t}{\operatorname{arg min}} \{D(Proj(s))\}$$

If none of the r-balls are visited up to t, we set $i_t = 0$. Then, the current state s_t is embedded with the index i_t as a product state $s_t^{\times} = (s_t, i_t)$, which is considered as the input of the policy, i.e., $\pi(s_t^{\times})$. Note that we treat the embedded component i_t as the state of a deterministic automaton [18]. The relevant analysis can be found in Appendix B.

Let $R: s^{\times} \to \mathbb{R}$ denote the episodic reward function. We propose a novel scheme to assign the Markovian reward with respect to the product state s_t^{\times} as:

$$R(s_{t}^{\times}) = \begin{cases} R_{-}, & \text{if } Proj(s_{t}) \in X_{\mathcal{O}}, \\ R_{++}, & \text{if } D(Proj(s_{t})) = 0, \\ R_{+}, & \text{if } D(Proj(s_{t})) < D_{min}(s_{t-1}), \\ 0, & \text{otherwise,} \end{cases}$$
(3)

where R_+ is a positive constant reward, R_{++} is a boosted positive constant that is awarded when the robot reaches the destination, and R_- is the negative constant reward that is assigned when the robot violates the safety task of ϕ , i.e., $\phi_{safe} = \Box \neg \mathcal{O}$. Note that if the robot crosses both obstacles and r-balls, it receives the negative reward R_- , which has first priority. This setting does not restrict selections of the parameter r (radius of r-balls) for implementations.

Example 2. As shown in Fig. 1 (a), we apply the RRT* method to generate the optimal trajectory (shown in red) in a challenging environment. Then, we construct the sequence of r-balls along it and apply the reward design (3) to guide the learning and overcome exploration difficulties.

Remark 1. Since geometric RRT* does not consider the dynamic system, the optimal path \boldsymbol{x}^* may be infeasible for the robot to follow exactly, with respect to any policy. As a running example in Fig. 1 (b), our RRT* reward is robust such that the robot is not required to strictly follow all r-balls of the optimal path. Instead, in order to receive the positive reward, the robot only needs to move towards the destination and pass through the partial r-balls $Ball_r(x_i|\boldsymbol{x}^*), i \in \{0,1\dots,N_p\}$ along the optimal path. If we want the robot to reach the goal with desired orientations, we can add another reward that measures the errors between the robot's actual and desired orientations.

By applying the reward design (3), we formally verify the performance of the reward (3) for the reach-avoid task ϕ_p .

Theorem 1. If Assumption 1 holds, by selecting R_{++} to be sufficiently larger than R_{+} , i.e., $R_{++} \gg R_{+}$, any algorithm that optimizes the expected return $J(\pi)$ is guaranteed to find the optimal policy π^* satisfying the goal-reaching task ϕ_p , i.e., $\Pr_{M}^{\pi^*}(\phi_p) > 0$.

The proof is presented in Appendix C. Theorem 1 provides a theoretical guarantee for the optimization performance, allowing us to apply practical algorithms to find the approximated optimal policy in continuous space.

Based on Theorem 1 and regarding the continuous control task, we apply advanced DRL methods, e.g., actor-critic algorithms [4], [5], [7], to find the optimal policy π^* . Consider a policy $\pi_{\theta}(a|s^{\times})$, parameterized by θ , the learning objective aims to find the optimal policy via optimizing the parameters θ and maximizing the expected discount return $J(\theta)=$

 $\mathbb{E}^{\pi_{\theta}}\left[\sum_{t=0}^{\infty}\gamma^{t}\cdot R(s_{t}^{\times})\right]$, which minimizes the loss function:

$$\mathcal{L}(\theta) = \mathbb{E}_{(s^{\times} \ a \ r \ s'^{\times}) \backsim \mathcal{D}}[(Q(s, a|\omega) - y)^{2}], \tag{4}$$

where \mathcal{D} is the reply buffer that stores experience tuples $(s^{\times}, a, R, s'^{\times})$, $Q(s, a|\omega)$ is the state-action valuation function parameterized by ω , and $y = r + \gamma \, Q(s'^{\times}, a'|\omega)$. As observed in (4), actor-critics rely on effective data in the replay buffer, or sample efficiency of the state distribution to minimize the loss function. Due to its high reward density over geometric space, the sampling-based reward is easy to explore and improves the training performance using noisy policies.

Theorem 2. If Assumption 1 holds, by selecting R_{++} to be sufficiently larger than R_+ , i.e., $R_{++} \gg R_+$, a suitable DPG algorithm that optimizes the expected return $J(\theta)$, finds the optimal parameterized policy π_{θ}^* satisfying the LTL tasks ϕ_p , i.e., $\Pr_{\pi}^{\pi_{\theta}^*}(\phi_p) > 0$ in the limit.

Theorem 2 is an immediate result of Theorem 1 and the nature of nonlinear regressions in deep neural networks. In practice, the number of episodes and steps are limited and training has to be stopped eventually.

V. LTL TASK SATISFACTION

Sec. V-A describes how to generate and decompose the optimal path of satisfying general LTL task ϕ in a sequence of paths of completing goal-reaching missions ϕ_p , and Sec. V-B explains how to integrate distributed DPGs with the novel exploration guidance of Sec. IV, to learn the optimal policy.

A. Geometric TL-RRT*

Due to the unknown dynamic system, we define the transition system over the geometric space X, referred as Geometric-Weighted Transition System (G-WTS).

Definition 1. A G-WTS of Env is a tuple $\mathcal{T} = (X, x_0, \to_{\mathcal{T}}, AP, L_X, C_{\mathcal{T}})$, where X is the geometric space of Env, x_0 is the initial state of robot; $\to_{\mathcal{T}} \subseteq X \times X$ is the geometric transition relation s.t. $x \to_{\mathcal{T}} x'$ if $dist(x, x') \leq \eta$ and the straight line σ connecting x to x_{new} is collision-free, AP is the set of atomic propositions as the labels of regions, $L_X : X \to AP$ is the labeling function that returns an atomic proposition satisfied at a location x, and $C_{\mathcal{T}} : (\to_{\mathcal{T}}) \to \mathbb{R}^+$ is the geometric Euclidean distance, i.e., $C_{\mathcal{T}}(x, x') = dist(x, x'), \forall (x, x') \in \to_{\mathcal{T}}.$

The standard WTS [33], [35] defines the transition relations $x \to_{\mathcal{T}} x'$ according to the existence of model-based controllers that drive the robot between neighbor regions x, x'. Differently, we only consider the geometric connection among states in a model-free manner.

Let $\tau_{\mathcal{T}} = x_0 x_1 x_3 \dots$ denote a valid run of \mathcal{T} . An LTL formula ϕ can be converted into a Non-deterministic Büchi Automata (NBA) to verify its satisfaction.

Definition 2. [36] An NBA over 2^{AP} is a tuple $\mathcal{B} = (Q, Q_0, \Sigma, \rightarrow_{\mathcal{B}}, Q_F)$, where Q is the set of states, $Q_0 \subseteq Q$ is the set of initial states, $\Sigma = 2^{AP}$ is the finite alphabet,

 $\rightarrow_{\mathcal{B}} \subseteq Q \times \Sigma \times Q$ is the transition relation, and $Q_F \subseteq Q$ is the set of accepting states.

A valid infinite run $\tau_{\mathcal{B}}=q_0q_1q_2\ldots$ of \mathcal{B} is called accepting, if it intersects with Q_F infinite often. Infinite words $\tau_o=o_0o_1o_2\ldots,\forall o\in 2^{AP}$ generated from an accepting run satisfy the corresponding LTL formula ϕ . An LTL formula is converted into NBA using the tool [37]. As in [31], we prune the infeasible transitions of the resulting NBA to obtain the truncated NBA.

Definition 3. Given the G-WTS \mathcal{T} and the NBA \mathcal{B} , the product Büchi automaton (PBA) is a tuple $P = \mathcal{T} \times \mathcal{B} = (Q_P, Q_P^0, \to_P, Q_P^F, C_P, L_P)$, where $Q_P = X \times Q$ is the set of infinite product states, $Q_P^0 = x_0 \times Q_0$ is the set of initial states; $\to_P \subseteq Q_P \times 2^{AP} \times Q_P$ is the transition relation defined by the rule: $\frac{x \to \tau x' \wedge q' \to_B x''}{q_P = (x,q) \to_P q'_P = (x',q')}$, where $q_P \to_P q'_P$ denotes the transition $(q_P, q'_P) \in \to_P, Q_P^F = X \times Q_F$ is the set of accepting states, $C_P \colon (\to_P) \to \mathbb{R}^+$ is the cost function defined as the cost in the geometric space, e.g., $C_P(q_P = (x,q), q'_P = (x',q')) = C_T(x,x'), \forall (q_P,q'_P) \in \to_P$, and $L_P \colon Q_P \to AP$ is the labelling function s.t. $L_P(q_P) = L_X(x), \forall q_P = (x,q)$.

A valid trace $\tau_P = q_P^0 q_P^1 q_P^2 \dots$ of a PBA is called accepting, if it visits Q_P^F infinitely often, referred as the acceptance condition. Its accepting words $\tau_o = o_0 o_1 o_2 \dots, \forall o_i = L_P(q_P^i)$ satisfy the corresponding LTL formula ϕ . Let τ_F denote an accepting trace, and $proj|_X:Q_P\to X$ is a function that projects product state space into the workspace, i.e., $proj|_X(q_p) = x, \forall q_P = (x,q)$. Using the projection, we extract the geometric trajectory $\tau_T = proj|_X(\tau_F)$ that satisfies the LTL formula. More details are presented in [18]. Therefore, the planning objective is to find an acceptable path τ_P of PBA, with minimum cumulative geometric cost C_P .

However, the state space of G-WTS and PBA are both infinite. Consequently, we are not able to apply a graph search method to a PBA with infinite states. Thanks to the TL-RRT* algorithm [33] for providing an abstraction-free method, it allows us to incrementally build trees that explore the product state-space and find the feasible optimal accepting path. The procedure applies the sampling-based method over the PBA, and is inspired by the fact that the accepting run τ_F admits a lasso-type sequence in the form of prefix-suffix structure, i.e., $\tau_F = \tau_P^{pre} [\tau_P^{suf}]^\omega$, where the prefix part $\tau_P^{pre} = q_P^0 q_P^1 \dots q_P^K$ is only executed once, and the suffix part $\tau_P^{suf} = q_P^K q_P^{K+1} \dots q_P^{K+M}$ with $q_P^K = q_P^{K+M}$ is executed infinitely often.

Following this idea, we build the trees for the prefix and suffix paths, respectively. To satisfy the acceptance condition, the set of goal states of the prefix tree $G_P^{pre} = (V_P^{pre}, E_P^{pre})$ is defined as $Q_{goal}^{pre} = \{q_P = (x,q) \in X_{free} \times Q \subseteq Q_P \mid q \in Q_F\}$, where X_{free} is the collision-free geometric space. After obtaining the prefix tree, we construct the set $Q_{goal}^* = V_P^{pre} \cap Q_{goal}^{pre}$, and compute the optimal prefix path τ_{pre}^* reaching a state $q_P^* \in Q_{goal}^*$ from the root q_P^0 . The suffix tree $G_P^{suf} = (V_P^{suf}, E_P^{suf})$ is built by treating $q_P^* = (x^*, q^*)$ as the root, and its goal states are:

$$Q_{goal}^{suf}(q_P^*) = \{ q_P = (x, q) \in X_{free} \times Q \subseteq Q_P \mid x \to_{\mathcal{T}} x^* \land q \xrightarrow{L_X(x)} q^* \}.$$

Algorithm 1 LTL-RRT*-Distributed DPGs

- 1: **Input:** Env, $\phi = \Box \neg \mathcal{O} \wedge \phi_q$, Black-box \mathcal{S} ;
- 2: **Initialize:** Geometric space X, Primitives of TL-RRT*;
- 3: Convert ϕ into NBA \mathcal{B}
- 4: Build the incremental trees for PBA geometrically, based on definition 1 and definition 3
- 5: Generate the optimal trajectory $au_F^* = au_{pre}^* [au_{suf}^*]^\omega$
- 6: Reformulate the trajectory into the modular form

$$\mathcal{R}_F = (\mathcal{R}_0 \mathcal{R}_1 \dots \mathcal{R}_K) (\mathcal{R}_{K+1} \dots \mathcal{R}_{K+l})^{\omega}$$

- 7: **for** i = 1, ..., K + l **do**
- 8: Construct the RRT* reward based on (3) for \mathcal{R}_i
- 9: Assign an actor-critic DPG e.g., DDPG, PPO, for \mathcal{R}_i
- 10: end for
- 11: Assign the rewards (3) and DPGs for each \mathcal{R}_i .
- 12: Train the distributed DPGs in parallel
- 13: Extract the optimal policy π_i^* from each DPG \mathcal{R}_i
- 14: Concatenate all optimal policies in the form

$$\pi_{\theta}^* = (\pi_0^* \pi_1^* \dots \pi_K^*) (\pi_{K+1}^* \dots \pi_{K+l}^*)^{\omega}$$

 $Q_{goal}^{suf}(q_P^*)$ collects all states that can reach the state q_P^* via one transition, and this way it ensures the feasible cyclic path matching the suffix structure. Finally, we search the optimal suffix path τ_{suf}^* , by constructing $V_P^{suf} \cap Q_{goal}^{suf}$.

B. Distributed DPGs

In this section, we first employ the optimal geometric path $\tau_F^* = \tau_{pre}^* [\tau_{suf}^*]^\omega$ from Sec. IV-A, to propose a distributed reward scheme. Since the policy gradient strategy suffers from the variance issue and only finds the optimal policy in the limit (see Theorem 2), instead of directly applying the reward design (3) for the whole path τ_F^* , we decompose it into sub-tasks. To do so, we divide τ_F^* into separated consecutive segments, each of which shares the same automaton components, i.e., $\tau_F^* = \tau_0^* \tau_1^* \dots \tau_K^* [\tau_{K+1}^* \dots \tau_{K+l}^*]^\omega$ such that all states of each sub trajectory τ_i^* have the same automaton components. Each segment can be treated as a collision-free goal-reaching problem, denoted as $\mathcal{R}_i(\mathcal{G}_i, \mathcal{O})$, where \mathcal{G}_i is label of the i^{th} goal region. Specifically, suppose the state trajectory of each $\mathcal{R}_i(\mathcal{G}_i, \mathcal{O})$ is $\tau_i^* = q_{P,i}^0 q_{P,i}^1 \dots q_{P,i}^{N_i}$, we select the region labeled as $L_P(q_{P,i}^{N_i})$ containing the geometric state $proj|_X(q_{P,i}^{N_i})$.

We show an example of the optimal decomposition in Fig. 2, where the LTL task $\phi_{1,inf} = \Box \neg \mathcal{O} \land \phi_{g_1}$ over infinite horizons with $\phi_{g_1} = \Box \diamondsuit \mathcal{G}_1 \land \Box \diamondsuit \mathcal{G}_2 \land \Box \diamondsuit \mathcal{G}_3$ that requires to infinitely visit goal regions labeled as $\mathcal{G}_1, \mathcal{G}_2, \mathcal{G}_3$. The resulting truncated NBA and decomposed trajectories of TL-RRT* are shown in Fig. 2 (a) and (b), respectively, where decomposed sub-paths are expressed as $\mathcal{R}_F = \mathcal{R}_{red}(\mathcal{R}_{blue}\mathcal{R}_{pink}\mathcal{R}_{brown})^\omega$, such that the distributed DPGs are applied to train the optimal sub-policies for each one in parallel.

The lasso-type optimal trajectory is reformulated as: $\mathcal{R}_F = (\mathcal{R}_0 \mathcal{R}_1 \dots \mathcal{R}_K) (\mathcal{R}_{K+1} \dots \mathcal{R}_{K+l})^{\omega}$. For the cl-MDP \mathcal{M} , we treat each \mathcal{R}_i as a task $\phi_{\mathcal{R}_i} = \Box \neg \mathcal{O} \land \Diamond \mathcal{G}_i$ solved in Sec. IV-B. In particular, we propose collaborative team of RRT* rewards in (3) for each sub-task and assign distributed DPGs for each \mathcal{R}_i that are trained in parallel. After training, we extract the

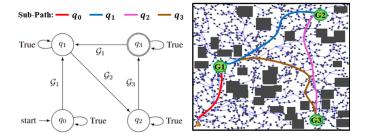


Fig. 2. Decomposition example. (Left) Truncated NBA $\mathcal B$ of the LTL formula $\phi_{g_1} = \Box \diamondsuit \mathcal G_1 \wedge \Box \diamondsuit \mathcal G_2 \wedge \Box \diamondsuit \mathcal G_3$ for $\phi_{1,inf} = \Box \neg \mathcal O \wedge \phi_{g_1}$; (Right) Decomposed sub goal-reaching tasks.

concatenate policy π_i^* of each \mathcal{R}_i to obtain the global optimal policy as $\pi_\theta^* = (\pi_0^* \pi_1^* \dots \pi_K^*) (\pi_{K+1}^* \dots \pi_{K+l}^*)^\omega$. The overall procedure is summarized in Alg. 1, and a detailed diagram with rigorous analysis is presented in Appendix D. Based on the decomposition properties and Theorem 2, we can conclude that the concatenated optimal policy of Alg. 1 satisfies the global LTL specification.

VI. EXPERIMENTAL RESULTS

We evaluate the framework on different nonlinear dynamic systems tasked to satisfy various LTL specifications. The tests focus on large-scale cluttered environments that generalize the simple ones to demonstrate the method's performance. Obstacles are randomly sampled. We integrate all baselines with either DDPG or SAC as DPG algorithms. Finally, we show that our algorithm improves the success rates of task satisfaction over both infinite and finite horizons in cluttered environments, and significantly reduces training time for the task over finite horizons. Detailed descriptions of environments and LTL tasks will be introduced.

Recall that \diamondsuit denotes the *eventually* operator used to specify feasibility properties (e.g., goal-reaching), while \square stand for the *always* operator used for safety (e.g., collision avoidance) and invariance (e.g., geo-fencing) properties.

Baseline Approaches: We refer to our distributed framework as "RRT*" or "D-RRT*", and compare it against three baselines: (i) The TL-based rewards in [26], [28] referred as "TL", for the single LTL task, have shown excellent performance in non-cluttered environments, which generalizes the cases of finite horizons in existing literature [23]–[25]; (ii) Similar as [38], [39], for the goal-reading task ϕ , the baseline referred to as "NED" designs the reward based on the negative Euclidean distance between the robot and destination; (iii) For a complex LTL task, instead of decomposition, this baseline directly apply the reward scheme (3) for the global trajectory $\tau_F^* = \tau_{pre}^* [\tau_{suf}^*]^\omega$ referred as "G-RRT*". Note that we focus on comparing the baseline "NED" for finite-horizon tasks and the baseline "G-RRT*" for infinite-horizon and complex tasks.

6.1 Autonomous Vehicle We first implement the carlike model of Pybullet¹ physical engine shown in Fig. 3. We consider the sequential LTL task and surveillance LTL task over both finite and infinite horizons as $\phi_{2,fin} =$

¹https://pybullet.org/wordpress/

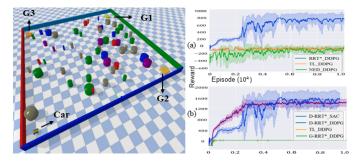


Fig. 3. Baselines comparison of tasks $\phi_{2,fin}$ (a) and $\phi_{2,inf}$ (b) in the Pybullet environment.

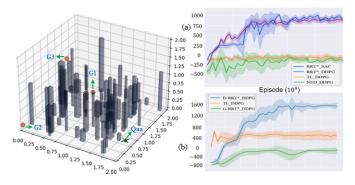


Fig. 4. Baselines comparison of tasks $\phi_{1,fin}$ in (a) and $\phi_{1,inf}$ in (b) of the cluttered 3D quadrotor environment.

 $\Box \neg \mathcal{O} \land \diamondsuit (\mathcal{G}_1 \land \diamondsuit (\mathcal{G}_2 \land \diamondsuit (\mathcal{G}_3 \land \diamondsuit \mathcal{G}_{init})))$ and $\phi_{2,inf} = \Box \neg \mathcal{O} \land \Box \diamondsuit (\mathcal{G}_1 \land \diamondsuit (\mathcal{G}_2 \land \diamondsuit (\mathcal{G}_3)))$, respectively, where $\phi_{2,fin}$ requires the vehicle to visit goal regions labeled as $\mathcal{G}_1, \mathcal{G}_2, \mathcal{G}_3$ and initial position sequentially, and $\phi_{1,inf}$ requires to visit initial positions and other goal regions infinitely often. Fig. 3 (a) and (b) show the learning curves of task $\phi_{2,fin}$ and $\phi_{2,inf}$, respectively, compared with different baselines. We can observe that our framework can be adopted in both DDPG and SAC to provide better performance than other baselines in cluttered environments.

6.2 Quadrotor Model We implement our algorithms in a 3D environment with Quadrotor² dynamics shown in Fig. 4, which shows the capability of handling cluttered environments and high dimensional systems. We also test two types of LTL specifications as $\phi_{1,fin} = \Box \neg \mathcal{O} \land \Diamond \mathcal{G}_1 \land \Diamond \mathcal{G}_2 \land \Diamond \mathcal{G}_3$ and $\phi_{1,inf} = \Box \neg \mathcal{O} \land \Box \Diamond \mathcal{G}_1 \land \Box \Diamond \mathcal{G}_2 \land \Box \Diamond \mathcal{G}_3$. The learning results for these tasks are shown in Fig 4 (a) and (b), respectively.

Then, we increase the complexity by random sampling 12 obstacle-free goal regions in the 3D environment and set the rich specifications as $\phi_{3,fin} = \Box \neg \mathcal{O} \land ((\Diamond \mathcal{G}_1 \land \Diamond (\mathcal{G}_2 \land \Diamond \ldots \land \Diamond \mathcal{G}_{12}))$, and $\phi_{3,inf} = \Box \neg \mathcal{O} \land \Box \Diamond \mathcal{G}_1 \land \Box \Diamond \mathcal{G}_2 \ldots \land \Box \Diamond \mathcal{G}_{12}$. The results are shown in Fig. 5 (a) and (b), and we observe that the "TL" baseline is sensitive to the environments and has poor performances, and when the optimal trajectories become complicated in the sense of the complexity of LTL tasks, "G-RRT*" easily converges to the sub-optimal solutions.

6.3 Performance Evaluation Since our algorithm learns to complete the task faster, it terminates each episode during

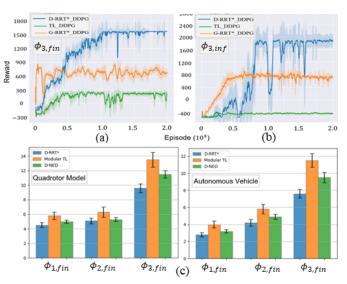


Fig. 5. (a) (b) Results of baselines for more complex task $\phi_{3,fin}$ and $\phi_{3,inf}$ in cluttered 3D environments; (c) Training time comparison for all tasks over finite horizons in both environments and dynamic systems.

learning earlier for tasks over finite horizons. To illustrate the efficiency, we implement the training process 10 times for tasks ϕ , $\phi_{1,fin}$, $\phi_{2,fin}$, $\phi_{3,fin}$ in both cluttered environments and dynamics, and record the average training time compared with the baseline modular "TL" [26] and distributed "NED" (DNED). The results in Fig. 5 (d) show that we have optimized the learning efficiency and the training time is reduced. In practice, we can apply distributed computing to train each local DPG of sub-tasks simultaneously for complicated global tasks to alleviate the training burden.

We statistically run 200 trials of the learned policies for each sub-task and record the average success rates and training time of both models, i.e., autonomous vehicle and quadrotor. The results are shown in Table I. We see that in cluttered environments, success rates of other all baselines are 0, and our method achieves success rates of near 100%. As a result, the effectiveness of the performance has been significantly improved under environmental challenges.

VII. CONCLUSION

Applying DPG algorithms to cluttered environments produces vastly different behaviors and results in failure to complete complex tasks. A persistent problem is the exploration phase of the learning process and the density of reward designs that limit its applications to real-world robotic systems. This paper provides a novel path-planning-based reward scheme to alleviate this problem, enabling significant improvement of reward performance and generating optimal policies satisfying complex specifications in cluttered environments. To facilitate rich high-level specification, we develop an optimal decomposition strategy for the global LTL task, allowing to train all sub-tasks in parallel and optimize the efficiency. The main limitation of our approach is to generalize various environments from a distribution. Future works aim at shrinking the gap of sim-to-real. We will also consider safety-

²https://github.com/Bharath2/Quadrotor-Simulation/tree/main/PathPlanning

LTL Task	Dynamic model	Baseline rate	Success rate
$\phi_{1,fin}$	Quadrotor	D-RRT*	100%
		TL, G-RRT*	0%
$\phi_{2,fin}$	Vehicle	D-RRT*	100%
		TL, G-RRT*	0%
$\phi_{3,fin}$	Quadrotor	D-RRT*	100%
		TL, G-RRT*	0%
$\phi_{3,fin}$	Vehicle	D-RRT*	100%
		TL, G-RRT*	0%
$\phi_{1,inf}$	Quadrotor	D-RRT*	100%
		TL, G-RRT*	0%
$\phi_{2,inf}$	Vehicle	D-RRT*	100%
		TL, G-RRT*	0%
$\phi_{3,inf}$	Quadrotor	D-RRT*	100%
		TL, G-RRT*	0%
$\phi_{3,inf}$	Vehicle	D-RRT*	100%
		TL, G-RRT*	0%

TABLE I
ANALYSIS OF SUCCESS RATES AND TRAINING TIME.

critical exploration during learning and investigate multi-agent systems.

REFERENCES

- [1] V. Mnih, K. Kavukcuoglu, D. Silver, A. A. Rusu, J. Veness, M. G. Bellemare, A. Graves, M. Riedmiller, A. K. Fidjeland, G. Ostrovski *et al.*, "Human-level control through deep reinforcement learning," *Nature*, vol. 518, no. 7540, pp. 529–533, 2015.
- [2] R. S. Sutton and A. G. Barto, Reinforcement learning: An introduction. MIT press, 2018.
- [3] J. Schulman, S. Levine, P. Abbeel, M. Jordan, and P. Moritz, "Trust region policy optimization," in *International Conference on Machine Learning*. PMLR, 2015, pp. 1889–1897.
- [4] T. P. Lillicrap, J. J. Hunt, A. Pritzel, N. Heess, T. Erez, Y. Tassa, D. Silver, and D. Wierstra, "Continuous control with deep reinforcement learning," arXiv preprint arXiv:1509.02971, 2015.
- [5] J. Schulman, F. Wolski, P. Dhariwal, A. Radford, and O. Klimov, "Proximal policy optimization algorithms," *OpenAI*, 2017.
- [6] R. Lowe, Y. Wu, A. Tamar, J. Harb, P. Abbeel, and I. Mordatch, "Multi-agent actor-critic for mixed cooperative-competitive environments," Advances in Neural Information Processing Systems (NeurIPS), 2017.
- [7] T. Haarnoja, A. Zhou, P. Abbeel, and S. Levine, "Soft actor-critic: Off-policy maximum entropy deep reinforcement learning with a stochastic actor," in *International Conference on Machine Learning*. PMLR, 2018, pp. 1861–1870.
- [8] T. Hester, M. Vecerik, O. Pietquin, M. Lanctot, T. Schaul, B. Piot, D. Horgan, J. Quan, A. Sendonaris, I. Osband et al., "Deep q-learning from demonstrations," in AAAI Conference on Artificial Intelligence, 2018
- [9] A. Nair, B. McGrew, M. Andrychowicz, W. Zaremba, and P. Abbeel, "Overcoming exploration in reinforcement learning with demonstrations," in *International Conference on Robotics and Automation (ICRA)*. IEEE, 2018, pp. 6292–6299.
- [10] M. Vecerik, T. Hester, J. Scholz, F. Wang, O. Pietquin, B. Piot, N. Heess, T. Rothörl, T. Lampe, and M. Riedmiller, "Leveraging demonstrations for deep reinforcement learning on robotics problems with sparse rewards," arXiv preprint arXiv:1707.08817, 2017.
- [11] S. Fujimoto, D. Meger, and D. Precup, "Off-policy deep reinforcement learning without exploration," in *International Conference on Machine Learning*. PMLR, 2019, pp. 2052–2062.
- [12] S. M. LaValle and J. J. Kuffner Jr, "Randomized kinodynamic planning," The International Journal of Robotics Research, vol. 20, no. 5, pp. 378–400, 2001.
- [13] S. Karaman and E. Frazzoli, "Sampling-based algorithms for optimal motion planning," *The International Journal of Robotics Research*, vol. 30, no. 7, pp. 846–894, 2011.

- [14] S. M. LaValle, M. S. Branicky, and S. R. Lindemann, "On the relationship between classical grid search and probabilistic roadmaps," *The International Journal of Robotics Research*, vol. 23, no. 7-8, pp. 673–692, 2004.
- [15] S. J. Qin and T. A. Badgwell, "A survey of industrial model predictive control technology," *Control engineering practice*, vol. 11, no. 7, pp. 733–764, 2003.
- [16] I. R. Manchester and J.-J. E. Slotine, "Control contraction metrics: Convex and intrinsic criteria for nonlinear feedback design," *IEEE Transactions* on Automatic Control, vol. 62, no. 6, pp. 3046–3053, 2017.
- [17] C. Dawson, Z. Qin, S. Gao, and C. Fan, "Safe nonlinear control using robust neural lyapunov-barrier functions," in *Conference on Robot Learning*. PMLR, 2022, pp. 1724–1735.
- [18] C. Baier and J.-P. Katoen, Principles of model checking. MIT press, 2008.
- [19] R. T. Icarte, T. Klassen, R. Valenzano, and S. McIlraith, "Using reward machines for high-level task specification and decomposition in reinforcement learning," in *International Conference on Machine Learning*, 2018, pp. 2107–2116.
- [20] A. Camacho, R. T. Icarte, T. Q. Klassen, R. A. Valenzano, and S. A. McIlraith, "LTL and beyond: Formal languages for reward function specification in reinforcement learning." in *IJCAI*, vol. 19, 2019, pp. 6065–6073.
- [21] M. Hasanbeig, N. Y. Jeppu, A. Abate, T. Melham, and D. Kroening, "Deepsynth: Program synthesis for automatic task segmentation in deep reinforcement learning," in AAAI Conference on Artificial Intelligence, 2019.
- [22] Z. Xu, I. Gavran, Y. Ahmad, R. Majumdar, D. Neider, U. Topcu, and B. Wu, "Joint inference of reward machines and policies for reinforcement learning," in *International Conference on Automated Planning and Scheduling*, vol. 30, 2020, pp. 590–598.
- [23] X. Li, Z. Serlin, G. Yang, and C. Belta, "A formal methods approach to interpretable reinforcement learning for robotic planning," *Science Robotics*, vol. 4, no. 37, 2019.
- [24] P. Vaezipoor, A. Li, R. T. Icarte, and S. McIlraith, "Ltl2action: Generalizing ltl instructions for multi-task rl," *International Conference on Machine Learning, PMLR*, 2021.
- [25] R. T. Icarte, T. Q. Klassen, R. Valenzano, and S. A. McIlraith, "Reward machines: Exploiting reward function structure in reinforcement learning," *Journal of Artificial Intelligence Research*, vol. 73, pp. 173–208, 2022.
- [26] M. Cai, M. Hasanbeig, S. Xiao, A. Abate, and Z. Kan, "Modular deep reinforcement learning for continuous motion planning with temporal logic," *IEEE Robotics and Automation Letters*, vol. 6, no. 4, pp. 7973– 7980, 2021.
- [27] M. Cai and C.-I. Vasile, "Safety-critical modular deep reinforcement learning with temporal logic through gaussian processes and control barrier functions," arXiv preprint arXiv:2109.02791, 2021.
- [28] M. Hasanbeig, D. Kroening, and A. Abate, "Deep reinforcement learning with temporal logics," in *International Conference on Formal Modeling* and Analysis of Timed Systems. Springer, 2020, pp. 1–22.
- [29] S. Sickert, J. Esparza, S. Jaax, and J. Křetínský, "Limit-deterministic Büchi automata for linear temporal logic," in *Int. Conf. Comput. Aided Verif.* Springer, 2016, pp. 312–332.
- [30] C. I. Vasile, X. Li, and C. Belta, "Reactive sampling-based path planning with temporal logic specifications," *The International Journal of Robotics Research*, vol. 39, no. 8, pp. 1002–1028, 2020.
- [31] Y. Kantaros and M. M. Zavlanos, "Stylus*: A temporal logic optimal control synthesis algorithm for large-scale multi-robot systems," *The Intl. Journal of Robotics Research*, vol. 39, no. 7, pp. 812–836, 2020.
- [32] M. Srinivasan and S. Coogan, "Control of mobile robots using barrier functions under temporal logic specifications," *IEEE Transactions on Robotics*, vol. 37, no. 2, pp. 363–374, 2020.
- [33] X. Luo, Y. Kantaros, and M. M. Zavlanos, "An abstraction-free method for multirobot temporal logic optimal control synthesis," *IEEE Transactions* on Robotics, 2021.
- [34] S. Thrun, "Probabilistic robotics," *Communications of the ACM*, vol. 45, no. 3, pp. 52–57, 2002.
- [35] M. Kloetzer and C. Belta, "A fully automated framework for control of linear systems from temporal logic specifications," *IEEE Transactions* on Automatic Control, vol. 53, no. 1, pp. 287–297, 2008.
- [36] M. Y. Vardi and P. Wolper, "An automata-theoretic approach to automatic program verification," in *Proceedings of the First Symposium on Logic in Computer Science*. IEEE Computer Society, 1986, pp. 322–331.
- [37] P. Gastin and D. Oddoux, "Fast ltl to büchi automata translation," in Intl. Conf. on Computer Aided Verification. Springer, 2001, pp. 53–65.

- [38] P. Long, T. Fan, X. Liao, W. Liu, H. Zhang, and J. Pan, "Towards optimally decentralized multi-robot collision avoidance via deep reinforcement learning," in *International Conference on Robotics and Automation (ICRA)*. IEEE, 2018, pp. 6252–6259.
- [39] C. Dawson, B. Lowenkamp, D. Goff, and C. Fan, "Learning safe, generalizable perception-based hybrid control with certificates," *IEEE Robotics and Automation Letters*, vol. 7, no. 2, pp. 1904–1911, 2022.
- [40] R. Durrett and R. Durrett, *Essentials of stochastic processes*. Springer, 1999, vol. 1.

APPENDIX

A. Summary of Geometric RRT*

Before discussing the algorithm in details, it is necessary to introduce few algorithmic primitives as follows:

Random sampling: The Sample function provides independent, uniformly distributed random samples of states, from the geometric space X.

Distance and cost: The function $dist: X \times X \to [0,\infty)$ is the metric that returns the geometric Euclidean distance. The function $Cost: X \to [0,\infty)$ returns the length of the path from the initial state x_0 to the input state.

Nearest neighbor: Given a set of vertices V in the tree G and a state x', the function Nearest(V,x) generates the closest state $x \in V$ from which x' can be reached with the lowest distance metric.

Steering: Given two states x,x', the function Steer returns a state x_{new} such that x_{new} lies on the geometric line connecting x to x', and its distance from x is at most η , i.e., $dist(x,x') \le \eta$, where η is an user-specified parameter. In addition, the state x_{new} must satisfy $dist(x_{new},x') \le dist(x,x')$. The function Steer also returns the straight line σ connecting x to x_{new} .

Collision check: A function $CollisionFree(\sigma)$ that detects if a state trajectory σ lies in the obstacle-free portion of space X. $C(\sigma)$ is the distance of σ .

Near nodes: Given a set of vertices V in the tree G and a state x', the function Near(V,x') returns a set of states that are closer than a threshold cost to x':

$$Near(V, x') = \left\{ x \in V : dist(x, x') \le \kappa \left(\frac{\log n}{n} \right)^{1/d} \right\},$$

where n is the number of vertices in the tree, d is the dimension of the geometric space, and κ is a constant.

Optimal Path: Given two states x, x' in V, the function Path(x, x') returns a local optimal trajectory σ .

The Alg. 2 proceeds as follows. First, the graph G is initialized with $V \leftarrow \{x_0\}$ and $E \leftarrow \emptyset$ (line 1). Then a state x_{rand} is sampled from X of Env (line 3), then, the nearest node $x_{nearest}$ in the tree is found (line 4) and extended toward the sample, denoted by x_{new} , in addition to the straight line σ_{new} connecting them (line 5). If line σ_{new} is collision free (line 6), the algorithm iterates over all near neighbors of the state x_{new} and finds the state x_{min} that has the lowest cost to reach x_{new} (lines 7-15). Then the tree is updated with the new state (lines 16-17), and the algorithm rewires the near nodes, using Alg. 3 (line 18). Alg. 3 iterates over the near neighbors of the new state x_{new} and updates the parent of a near state x_{near} to x_{new} if the cost of reaching x_{near} from x_{new} is less than the current cost of reaching to x_{near} .

B. Analysis of Product State

In this section, we show that the product state can be applied with RL algorithms and the (3) is a Markovian reward for the state $s^{\times} = (s_t, i_t)$. Let $I = \{0, 1, \dots, N_p\}$ be a set of all sequential indexes of the r-balls for an optimal trajectory \boldsymbol{x}^* , and define $f_I : \mathbb{R} \to I$ as function to return the index at each

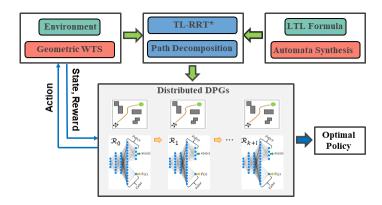


Fig. 6. General diagram of the LTL-RRT*-Distributed DPGs method explained in Alg. 1.

```
Algorithm 2 Geometric RRT* ((V, E), N)
  1: Initialize: G = (V, E); V \leftarrow \{x_0\}, E \leftarrow \emptyset
 2: for i = 1, ..., N do
          x_{rand} \leftarrow Sample
 3:
 4:
           x_{nearest} \leftarrow Nearest(V, x_{rand})
 5:
           x_{new}, \sigma_{new} \leftarrow Steer(x_{nearest}, x_{rand})
           if CollisonFree(\sigma_{new}) then
 6:
                X_{near} \leftarrow Near(V, x_{new})
  7:
                c_{min} \leftarrow \infty, x_{min} \leftarrow \text{NULL}, \sigma_{min} \leftarrow \text{NULL}
  8:
                for x_{near} \in X_{near} do
 9.
                     \sigma \leftarrow Path(x_{near}, x_{new})
10:
                     if Cost(x_{near}) + C(z) < c_{min} then
11:
                          c_{min} \leftarrow Cost(x_{near}) + Cost(\sigma)
12:
                          x_{min} \leftarrow x_{near}; \, \sigma_{min} \leftarrow \sigma
13:
                     end if
14:
15:
                end for
                V \leftarrow V \cup \{x_{new}\}
16:
                E \leftarrow E \cup \{(x_{min}, x_{new})\}
17:
                (V, E) \leftarrow \text{Rewire}((V, E), X_{near}, x_{new})
18:
           end if
19:
20: end for
21: return G = (V, E)
```

Algorithm 3 Rewire($(V, E), X_{near}, x_{new}$)

```
1: for x_{near} \in X_{near} do
           \sigma \leftarrow Path(x_{new}, x_{near})
2:
           if Cost(x_{new}) + C(\sigma) < Cost(x_{near}) then
3:
                 if CollisonFree(x) then
 4:
                       \begin{aligned} x_{parent} &\leftarrow Parent(x_{near}) \\ E &\leftarrow E \setminus \{(x_{parent}, x_{near})\} \end{aligned}
 5:
 6:
                       E \leftarrow E \cup \{(x_{new}, x_{near})\}
 7:
                 end if
 8:
           end if
 9:
10: end for
11: return G = (V, E)
```

time t s.t. $f_I(t) = i_t$, where the output of the function f_I follows the requirements:

```
 \left\{ \begin{array}{l} i_t = 0, \text{ if none of the r-balls are visited up to } t, \\ x_{i_t} = Proj(s_{i_t}), \text{ where } s_{i_t} = \mathop{\arg\min}_{s \in \boldsymbol{s}_t} \left\{ D(Proj(s)) \right\}. \end{array} \right.
```

Consequently, given an input t, the f_I generates a deterministic output such that we regard the tuple (I, f_I, i_0) as a deterministic automaton without accepting states [18], where $i_0 = 0$. The state s_t^{\times} is derived from a product structure defined as:

Definition 4. The product between cl-MPD $\mathcal{M} = (S, S_0, A, p_S, AP, L, R, \gamma)$ and (I, f_I, i_0) is a tuple $\mathcal{M}^{\times} = (S^{\times}, S_0^{\times}, A, p_S^{\times}, AP, L^{\times}, R, \gamma)$, where $S^{\times} = S \times I$ is a set of product states; $S_0^{\times} = S_0 \times i_0$ is a set of initial states; p_S^{\times} is the transition distribution s.t. for states $(s^{\times} = (s, i), (s'^{\times} = (s', i'), p_S^{\times}(s'^{\times}|s^{\times}, a) > 0$ iff $p_S(s'|s, a) > 0, a \in A$ and $i' = f_I(i)$; $L^{\times}(s^{\times} = L(s), \forall s^{\times} = (s, i).$

According to [18], \mathcal{M}^{\times} is a product MDP structure that allows using RL methods to find the optimal policy, where the state i_t of s_t^{\times} tracks the history of state trajectory s_{t-1} up to t. Consequently, the reward (3) is a Markovian reward function.

C. Theorem 1 Proof

First, we introduce two relevant definitions:

Definition 5. [18] A Markov chain $MC_{\mathcal{P}}^{\pi}$ of the \mathcal{M} is a sub-MDP of \mathcal{M} induced by a policy π .

Definition 6. [40] States of any Markov chain $MC_{\mathcal{P}}^{\pi}$ under policy π are represented by a disjoint union of a transient class $T(\pi)$ and n_R closed irreducible recurrent classes $Re^j(\pi)$, $j \in \{1, \ldots, n_{Re}\}$, where a class is a set of states. That is, for any policy π , one has

$$MC_{\mathcal{D}}^{\pi} = Tr(\pi) \sqcup Re^{1}(\pi) \sqcup Re^{2}(\pi) \sqcup \dots Re^{n_{Re}(\pi)}.$$

As discussed in [40], for each state in recurrent class, it holds that $\sum\limits_{n=0}^{\infty}p^{n}\left(s^{\times},s^{\times}\right)=\infty$, where $s^{\times}\in R_{\pi}^{j}\cap F_{k}^{\mathcal{P}}$ and $p^{n}\left(s^{\times},s^{\times}\right)$ denotes the probability of returning from a transient state s^{\times} to itself in n steps. This means that each state in the recurrent class occurs infinitely often.

Then, we prove it by the contradiction. Suppose we have a policy $\bar{\pi}$ that is optimal and does not satisfy go-reach task ϕ_p , which means the robot derived by $\bar{\pi}$ will not reach the goal station. According to the reward design (3), the robot is only assigned repetitive reward R_{++} when it reaches and stays at the destination s.t. $D(Proj(s_t)) = 0$. We have that rewards of states in recurrent classes are equal zero i.e., $R(s_t^{\times}) =$

 $0, \forall s_t^{\times} \in Re^j(\bar{\pi}), \forall j \in \{1, \dots, n_{Re}\}$. Recall that we have N_p r-balls, and the best case of $\bar{\pi}$ is to consecutively pass all these balls sequentially without reaching destination. We obtain the upper-bound of $J(\bar{\pi})$ as:

$$J(\bar{\pi}) < R_{+} \cdot \frac{1 - \gamma^{N_p}}{1 - \gamma} \tag{5}$$

Per assumption 1, we can find another policy π^* that reaches and stays at the destination s.t. $R(s_t'^\times) = R_{++}, \forall s'^\times \in Re^j(\pi^*), \forall j \in \{1,\ldots,n_{Re}\}$. The worst case of π^* is to pass no r-balls in the class $Tr(\bar{\pi})$ and only reach the goal stations. We obtain the lower-bound of $J(\pi^*)$ as:

$$J(\pi^*) \ge \underline{M}R_{++} \cdot \frac{1}{1-\gamma},\tag{6}$$

where $\underline{M} = \gamma^{\overline{n}}$, and \overline{n} is maximum number of steps reaching the goal station region. Consequently, for (5) and (6), if we select

$$R_{++} \ge \frac{R_+ \cdot (1 - \gamma^{N_p})}{M},$$
 (7)

we guarantee that $J(\pi^*) > J(\bar{\pi})$, which contradicts the fact that $\bar{\pi}$ is an optimal policy. This concludes the theorem.

Note that, the above proof only considers the worst case of optimal policies satisfying goal-reaching task ϕ_p . According to the design of the RRT* reward (2), in practice, we can achieve better convergence due to the high density of r-balls in geometric space.

D. Diagram for Alg. 1

Here we present a general diagram of our proposed method in Alg. 1. From the given environment Env with geometric space X, the G-WTS $\mathcal T$ is constructed. This transition system, together with the NBA $\mathcal B$ generated from the LTL task ϕ_{p2} , are used to construct the PBA P. The TL-RRT* method is applied over P to compute the optimal accepting run τ_F^* and the optimal trajectory R_F^* . Using the path decomposition with respect to the order of segments in (6), distributed DPGs are trained in parallel over the episodes, and the resulting optimal distributed policies are concatenated sequentially to satisfy the LTL formula in the form of ϕ_{p2} . Based on the decomposition properties, we have:

Lemma 1. If Assumption 1 holds, by selecting R_{++} to be sufficiently larger than R_+ , i.e., $R_{++} \gg R_+$, Alg. 1 using a suitable DPG algorithm can generate the optimal policy $\pi_{\theta}^* = (\pi_0^* \pi_i^* \dots \pi_K^*) (\pi_{K+1}^* \dots \pi_{K+l}^*)^{\omega}$ satisfying the general LTL task ϕ_{p2} , i.e., $\Pr_{M}^{\pi}(\phi_{p2}) > 0$ in the limit.

Proof. Since the TL-RRT* [33] has shown to find the optimal geometric path to satisfy ϕ_{p2} , which is decomposed into subtasks in the form of $\mathcal{R}_F^* = (\mathcal{R}_0 \mathcal{R}_i \dots \mathcal{R}_K)(\mathcal{R}_{K+1} \dots \mathcal{R}_{K+l})^{\omega}$, from Theorem 2, each optimal sub-policy π_i^* achieves the subtask of \mathcal{R}_i . This concludes Lemma 1. Note that the LTL formula ϕ is a special case of ϕ_{p2} that only has one DPG for training and is solved via Alg. 1.

E. Experimental Setting

All experiments are conducted on a 16GB computer using 1 Nvidia RTX 3060 GPU. In each experiment, the LTL tasks

are converted into NBA using the tool: http://www.lsv.fr/~gastin/ltl2ba/. The cl-MDP between the dynamic system and environmental geometric space is synthesized on-the-fly. The parameters of the reward scheme are set as $R_- \in \{-100, -200\}$, $R_{++} = 200$, $R_+ = 5$.

We run 10000 episodes for the task $\phi_{2,inf}, \phi_{2,fin}$, 20000 episodes for the tasks $\phi_{1,inf}, \phi_{1,fin}, \phi_{3,inf}, \phi_{3,fin}$. Every episode has maximum 1000 steps for tasks $\phi_{1,inf}, \phi_{1,fin}, \phi_{2,inf}, \phi_{2,fin}$, and each episode of the tasks $\phi_{3,inf}, \phi_{3,f}$ has maximum 1500 steps.

As for each actor/critic structure, we use the same feed-forward neural network setting with 3 fully connected layers with [64, 64, 64] units and the ReLU activation function. We use the implementations of DDPG and PPO for tuning parameters according to the OpenAI baselines: https://github.com/openai/baselines.