# Using DeepSpeed and Megatron to Train Megatron-Turing NLG 530B, A Large-Scale Generative Language Model

Shaden Smith\*,†, Mostofa Patwary\*,‡, Brandon Norick†, Patrick LeGresley‡, Samyam Rajbhandari†, Jared Casper‡, Zhun Liu†, Shrimai Prabhumoye‡, George Zerveas†, Vijay Korthikanti‡, Elton Zhang†, Rewon Child‡, Reza Yazdani Aminabadi†, Julie Bernauer‡, Xia Song†, Mohammad Shoeybi‡, Yuxiong He†, Michael Houston‡, Saurabh Tiwary†, and Bryan Catanzaro‡

\*equal contribution

†Microsoft

‡NVIDIA

#### **Abstract**

Pretrained general-purpose language models can achieve state-of-the-art accuracies in various natural language processing domains by adapting to downstream tasks via zero-shot, few-shot and fine-tuning techniques. Because of their success, the size of these models has increased rapidly, requiring high-performance hardware, software, and algorithmic techniques to enable training such large models. As the result of a joint effort between Microsoft and NVIDIA, we present details on the training of the largest monolithic transformer based language model, Megatron-Turing NLG 530B (MT-NLG), with 530 billion parameters. In this paper, we first focus on the infrastructure as well as the 3D parallelism methodology used to train this model using DeepSpeed and Megatron. Next, we detail the training process, the design of our training corpus, and our data curation techniques, which we believe is a key ingredient to the success of the model. Finally, we discuss various evaluation results, as well as other interesting observations and new properties exhibited by MT-NLG. We demonstrate that MT-NLG achieves superior zero-, one-, and few-shot learning accuracies on several NLP benchmarks and establishes new state-of-the-art results. We believe that our contributions will help further the development of large-scale training infrastructures, large-scale language models, and natural language generations.

# 1 Introduction

The recently released *foundation models* [8], such as BERT [12], GPT-2 [52], and RoBERTa [37], represent a paradigm shift in which AI systems can be built by pretraining a general class of models at scale and then adapting them for a wide range of downstream tasks through transfer learning. Such models became ubiquitous in state-of-the-art natural language processing (NLP) systems by embracing the effectiveness of a combination of factors: the transformer architecture [67], self-supervised learning, few-shot conditioning [9], and fine-tuning.

Importantly, many recent works have established that scaling up models greatly improves their performance, with especially substantial performance improvements in the zero-shot and few-shot settings. For example,

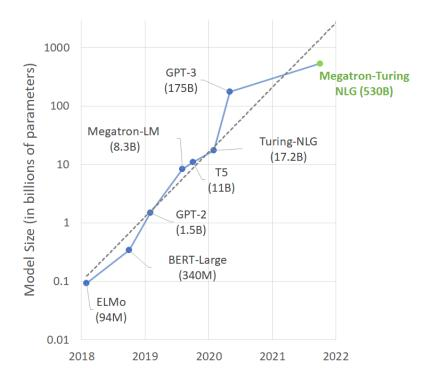


Figure 1: Trend of sizes of state-of-the-art NLP models with time.

GPT-3 [9], an autoregressive language model with 175 billion parameters, performs competitively on language tasks using in-context learning without fine-tuning or gradient updates. Such in-context learning allows models to perform new language tasks with only simple instructions and a few optional examples. The effectiveness of this method was further enhanced by recent model adaptation work such as prompt tuning [33], which efficiently adapts large language models to individual tasks with robust task performance. Other intriguing capabilities exhibited by large language models include, but are not limited to, free-form generation of coherent, long-form text like news stories, generating responses with real-world knowledge, as well as performing rudimentary mathematical operations.

The rapid development of large language models in recent years has also been fueled by growth in computational resources, availability of large datasets and evolving software stacks. State-of-the-art supercomputing clusters address the computation, memory and networking need of model training at this scale. Careful processing of high-quality, high-volume and diverse datasets directly contributes to model performance in downstream tasks as well as model convergence. New approaches to numerical manipulation and training recipes were developed aiming at improved optimization efficiency and stability. However, to sustain the seemingly exponential growth of model parameter size (see Figure 1), substantial progress in developing new methods, infrastructure and training capabilities is needed.

Training such large models is challenging for two reasons. First, it is no longer possible to fit the parameters of these models in the memory of even the largest GPU. Second, the large number of compute operations required can result in unrealistically long training times if special attention is not paid to concurrently optimizing the algorithms, software, and hardware stack. This calls for efficient parallelism techniques scalable

on both memory and compute, in order to achieve the full potential of thousands of GPUs.

Compelled by the impressive qualitative performance improvements owing to an increasing model size that have been previously exhibited, our work continues the trend of large-scale language modeling. We built Megatron-Turing NLG 530B (MT-NLG), a transformer-based language model with 530 billion parameters. It is, to the best of our knowledge, the largest monolithic language model trained to date, with 3x more parameters than GPT-3. It is worth noting that sparse models structures encompassing a higher total number of parameters, such as mixture-of-experts [61], have been trained. However, it is unclear whether models built following this approach would have comparable parameter efficiency and generalization capability.

Training MT-NLG was made feasible by numerous innovations and breakthroughs along all AI axes. Through a collaboration between NVIDIA Megatron-LM [63, 43] and Microsoft DeepSpeed [57, 65], we created an efficient and scalable 3D parallel system capable of combining data, pipeline, and tensor-slicing based parallelism. By combining tensor-slicing and pipeline parallelism, we can operate within the regime where they are most effective. We built high-quality, natural language training corpora with hundreds of billions of tokens, and co-developed training recipes to improve optimization efficiency and stability.

In this paper, we will discuss details of our methods during the development of MT-NLG, including training infrastructure (Section 2), training dataset and training process (Section 3), model evaluation and other interesting observations (Section 4). We will also present an in-depth study on social biases (Section 5), in-context learning capability (Section 6) and qualitative analysis of the generation capability (Section 7) of MT-NLG.

# 2 Large Model Training Infrastructure

Powered by NVIDIA A100 Tensor Core GPUs and HDR InfiniBand networking, state-of-art clusters (such as NVIDIA Selene and Microsoft Azure NDv4) have enough compute power to train models with trillions of parameters. However, achieving the full potential of these supercomputers requires memory- and compute-efficient strategies for parallelizing across thousands of GPUs. In isolation, existing parallelism strategies such as data, pipeline, or tensor-slicing have trade-offs in memory and compute efficiency and cannot be used to train models at this scale. In this section, we discuss the system challenges of training large models. We describe our software design, hardware system, and the performance evaluation of a unified, powerful training infrastructure.

#### 2.1 Challenges

We begin by discussing the challenges of training large-scale language models: memory and compute efficiency, and the tradeoffs of various solution strategies such as data, tensor and pipeline parallelism.

# **2.1.1** Memory and Compute Efficiency

**Memory Efficiency** The memory requirements to train a 530 billion parameter model are far beyond what is available on a single GPU device. We refer to Rajbhandari et al. [56] for an analytical study of memory consumption during training.

Mixed precision training [41] typically stores weights and gradients in half precision formats (i.e., 2 bytes

per parameter) for forward and backward propagations. It also keeps full-precision (4 bytes) copies in 32 bit float format for numerical stability in the optimizer. Assuming training with the Adam optimizer [27], training consumess 20 bytes of memory per parameter:

$$\underbrace{2+4}_{\text{weights}} + \underbrace{2+4}_{\text{gradients}} + \underbrace{4+4}_{\text{Adam states}} = 20 \text{ bytes.}$$

Training a 530 billion parameter model thus requires over 10 terabytes of aggregate memory for the model weights, gradients, and optimizer states.

Activations can also consume significant memory and scale with the training batch size, sequence length, and model dimensions. Checkpointing and recomputing the activations of each transformer block is a common strategy for training large language models to reduce the memory required for activations. However, the activations at the boundary between layers still needs to be stored and the aggregate activation memory is:

batch-size  $\times$  number-of-layers  $\times$  sequence-length  $\times$  hidden-dimension  $\times$  2 bytes,

which is approximately 16.9 terabytes following our model and training configuration (Section 3.2).

Fortunately, activation memory requirements can be mitigated by virtue of *gradient accumulation*. Gradient accumulation is a strategy in which the full training batch is split into micro-batches that are processed in sequence and their resulting gradients are accumulated before updating the model weights. After computing the gradient for a micro-batch, the associated activations can be freed. As a result, the training batch size can scale without increasing the peak resident activation memory. For example, training with 1920 micro-batches instead of a single micro-batch of size 1920 reduces the peak activation memory from 16.9 terabytes to 8.8 gigabytes without changing the effective batch size.

Compute Efficiency While large GPU clusters can have thousands of high-throughput GPUs, achieving high compute efficiency at this scale is challenging. A large batch size can be an effective way of increasing compute efficiency, because it increases the arithmetic intensity of a kernel and helps amortize the time spent stalled on communication and synchronization. However, the batch size that a model can be trained with has an upper bound; using too large of a batch size can have negative effects on the model quality. With 4000 GPUs, even a large batch size of 4000 would only allow for a batch size of 1 per GPU and limit compute efficiency.

# 2.1.2 Tradeoffs of Data, Tensor, and Pipeline Parallelism

**Data Parallelism** Data parallelism is a ubiquitous technique in deep learning in which each input batch of training data is divided among the data-parallel workers. Gradients are communicated and aggregated among data-parallel workers before updating the model weights. Data parallelism has several distinct advantages, including compute efficiency and ease of implementation. However, data parallelism relies on scaling the batch size with the number of data-parallel workers, and cannot be made arbitrarily large without affecting model quality.

*Memory Efficiency*: Data parallelism replicates the model and optimizer across all workers, and therefore is not memory efficient. The Zero Redundancy Optimizer (ZeRO) [55] is a collection of optimizations that improve the memory efficiency of data parallelism by partitioning the replicated data among data-parallel workers.

Compute Efficiency: The amount of computation performed by each worker is constant as we increase the degree of parallelism and training batch size. Data parallelism can achieve near-perfect scaling at small scales. However, the communication cost of aggregating gradients increases with the model size and can limit compute efficiency on large models or systems with low communication bandwidth. Gradient accumulation is also a common strategy for amortizing this communication cost by further increasing the batch size and performing multiple forward and backward propagations on micro-batches while locally accumulating gradients before aggregating and taking an optimizer step. Additionally, performance can be increased by simultaneously communicating gradients that have already been communicated in parallel with computing the gradients for other tensors.

**Tensor Model Parallelism** Tensor model parallelism (or, *tensor parallelism*) is a broad class of model parallelism techniques that partitions the individual layers of the model across workers. Tensor parallelism reduces the memory proportional to the number of workers. Megatron [63] uses model parallelism to efficiently partition transformer blocks for large-scale language models.

*Memory Efficiency*: Tensor parallelism reduces the memory footprint of the model proportional to the number of workers. Depending on the model architecture, some of the activation memory is also reduced, although there may still be some replications.

Compute Efficiency: Tensor parallelism introduces additional communication of activations in each forward and backward propagation. Therefore, tensor parallelism requires high communication bandwidth to be efficient and is best kept within a single DGX sever where high bandwidth NVLink is available. Furthermore, each model-parallel worker decreases the amount of computation performed between each communication stage, impacting compute efficiency. Tensor parallelism is often used to expand the envelope of memory and compute efficiency beyond what data parallelism alone can do.

**Pipeline Model Parallelism** Pipeline model parallelism (or, *pipeline parallelism*) divides the layers of the model into stages that can be processed in parallel [23, 42]. As one stage completes the forward pass for a micro-batch, the activation memory is communicated to the next stage in the pipeline. Similarly, as the next stage completes its backward propagation, gradients are communicated backwards through the pipeline. Multiple micro-batches must be kept in flight to ensure pipeline stages compute in parallel.

*Memory Efficiency*: Pipeline parallelism reduces memory proportionally to the number of pipeline stages, allowing model size to scale linearly with the number of workers. However, pipeline parallelism does not reduce the memory footprint for the activations of each layer. Additionally, each worker must store the activations for all micro-batches in flight. We use a 1F1B pipeline schedule [42] that alternates forward and backward propagations. A key benefit of 1F1B is that the number of micro-batches in flight is bounded by the number of pipeline stages, as opposed to the total number of micro-batches in a full training batch.

Compute Efficiency: Pipeline parallelism has the smallest communication overhead of the three approaches, as it only communicates the activations between the pipeline stage boundaries. However, it cannot scale indefinitely. The degree of pipeline parallelism is bounded by the depth of the model, and increasing the pipeline dimension decreases the compute efficiency like other forms of model parallelism. Pipeline parallelism also requires each of its stages to be load balanced for high efficiency.

Pipeline parallelism incurs a bubble overhead from filling and emptying the pipeline at the beginning and

end of each training batch. The size of the bubble overhead bounds the potential speedup from pipeline parallelism. The fraction of perfect speedup achievable (or, *parallel efficiency*) is a function of the number of pipeline stages (PP) and total micro-batches (MB):

efficiency = 
$$\frac{MB}{MB + PP - 1}$$
.

If the number of micro-batches is 4x or 8x the number of pipeline stages, the pipeline achieves 81% and 90% parallel efficiency from one pipeline stage, respectively.

From the above discussion, it is clear that none of the existing parallelism techniques can address all the system challenges of training models with hundreds of billions of parameters. However, each parallelism technique has its own merits and can be used in a complementary fashion. To this end, we use 3D parallelism, which is a systematic combination of data, tensor, and pipeline parallelism that addresses both compute and memory efficiency simultaneously.

# 2.2 Software System — 3D Parallelism with DeepSpeed and Megatron

Our system software stack combines pipeline parallelism and data parallelism from DeepSpeed with tensorslicing from Megatron to create a flexible 3D-parallelism implementation. Data, tensor, and pipeline parallelism each play a specific role in improving memory and compute efficiency.

*Memory Efficiency*: Transformer blocks are divided into pipeline stages, and the blocks of each stage are further divided via tensor parallelism. This 2D combination simultaneously reduces the memory consumed by the weights, gradients, optimizer states, and activations. However, we cannot partition the model indefinitely without losing compute efficiency.

Compute Efficiency: To further accelerate training, we use data parallelism to scale to arbitrarily large number of GPUs. For example, each 530 billion parameter model replica spans 280 NVIDIA A100 GPUs, with 8-way tensor-slicing within a node and 35-way pipeline parallelism across nodes. We then use data parallelism to scale out further to thousands of GPUs.

Our 3D parallelism implementation is optimized using topology aware mapping, which minimizes communication overhead across all forms of parallelism, and has an especially large impact on data parallelism. This mapping is key to achieving excellent compute efficiency at scale. We discuss the details below.

#### 2.2.1 Topology-Aware 3D Mapping

Each axis of parallelism is carefully mapped onto the workers to maximize compute efficiency by exploiting two key architectural properties.

**Mapping for Bandwidth** Intra-node communication has a higher bandwidth than inter-node. We prioritize co-locating parallel groups with larger communication volumes in order to utilize the higher bandwidth. Tensor parallelism has the largest communication overhead of the three strategies, and so we prioritize placing tensor parallel workers within a node. When possible, data parallel workers are also placed within a node to accelerate gradient communications. Otherwise, data parallel workers are mapped to nearby nodes

when possible. Pipeline parallelism has the lowest communication volume, and so we can schedule pipeline stages across nodes without being limited by the communication bandwidth.

**Bandwidth Amplification** The volume of gradient communication by each data parallel group decreases linearly as pipeline and tensor parallelism increase. Thus, the total communication volume is decreased from pure data parallelism. Furthermore, each data parallel group performs its communication independently and in parallel among a subset of more localized workers. As a result, the effective bandwidth for data parallel communication is amplified by a combination of reduced communication volume and increased locality and parallelism.

# 2.3 Hardware System

Model training is done with mixed precision using 16-bit bfloat on NVIDIA's Selene [2] supercomputer with 560 DGX A100 nodes. Each cluster node has 8 NVIDIA 80-GB A100 GPUs [1], connected to each other by NVLink and NVSwitch [3]. Each node has eight NVIDIA Mellanox 200Gbps HDR Infiniband HCAs for application communication, with an additional two HCAs per node for dedicated storage. The nodes are connected in a three-level (leaf, spine, core) fat-tree topology with 850 switches. This topology allows efficient all-reduce communication (which is the dominant communication pattern in deep learning training). The cluster uses an all-NVME shared parallel filesystem for high-performance data access and storage. The peak device throughput of an A100 GPU with 16-bit precision is 312 teraFLOP/s, resulting in an aggregate of 1.4 exaFLOP/s of peak 16-bit precision performance.

# 2.4 System Performance Evaluation

We considered the end-to-end throughput of our system for the 530 billion parameter model with batch size 1920 on 280, 350, and 420 DGX A100 servers on Selene. We observed iteration times of 60.1, 50.2, and 44.4 seconds, respectively. These correspond to 126, 121, and 113 teraFLOP/s per GPU, respectively.

# 3 Training Dataset and Model Configuration

In this section we present details on the training datasets, our preprocessing techniques, and the model and hyperparameters used in our experiments.

## 3.1 Training Dataset and Preprocessing

Resources such as Common Crawl (CC) provide snapshots of the web which can be utilized as a source of language data. While these data sources contain an enormous amount of language data, they also require carefully designed preprocessing steps in order to select data which is of reasonable quality. As prior work has found (e.g., [9]), the quality of unfiltered Common Crawl data is lower than that of curated datasets and steps should be taken to increase the average quality of data selected from Common Crawl for LM pretraining. In addition to CC data, there are many other high quality data sources on the web. To compile our training dataset, we made use of recent work aimed at collecting a diverse training set for language modeling [17]. We additionally included RealNews [77] and CC-Stories [66] which have previously been used for large LM pretraining [4, 63].

Dataset	Tokens (billion)	Weights (%)	Epochs
Books3	25.7	14.3	1.5
OpenWebText2	14.8	19.3	3.6
Stack Exchange	11.6	5.7	1.4
PubMed Abstracts	4.4	2.9	1.8
Wikipedia	4.2	4.8	3.2
Gutenberg (PG-19)	2.7	0.9	0.9
BookCorpus2	1.5	1.0	1.8
NIH ExPorter	0.3	0.2	1.8
ArXiv	20.8	1.4	0.2
GitHub	24.3	1.6	0.2
Pile-CC	49.8	9.4	0.5
CC-2020-50	68.7	13.0	0.5
CC-2021-04	82.6	15.7	0.5
Realnews	21.9	9.0	1.1
CC-Stories	5.3	0.9	0.5

Table 1: Datasets used to train the MT-NLG model. The top 11 rows are from the Pile dataset, followed by two Common Crawl snapshots, RealNews, and CC-Stories datasets.

#### 3.1.1 Training Dataset

We largely built upon prior work described in [9, 17] to generate our training set. First, we selected a subset of the datasets from The Pile that we observed to be of the highest relative quality (see Table 1). Then, following a similar approach as that used to generate Pile-CC in [17], we downloaded and filtered two full CC snapshots (2020-50 and 2021-04). At a high level, the steps taken for CC data include text extraction from raw HTML provided in WARC files, scoring extracted documents using a classifier trained on high quality data, and filtering documents according to their scores. These steps are covered in more detail in Section 3.1.2. Finally, we used fuzzy deduplication to remove duplicate and near duplicate documents from the entire dataset as well as n-gram based filtering to remove downstream task data in order to avoid contamination.

## 3.1.2 Pre-Processing Details

Common Crawl: As mentioned previously, Common Crawl comprises an immense amount of data. We chose to process two snapshots, 2020-50 and 2021-04, with the aim of acquiring around 150B tokens of training data. The first step of this process is language detection [11] and text extraction from the raw HTML included in the Common Crawl WARC files<sup>1</sup>. Following the rationale presented in [11], we used the pycld2<sup>2</sup> and jusText<sup>3</sup> libraries for these tasks. We observe that the language detection and extraction step reduces the number of documents significantly, with only around 25% of documents being classified as English and having non-empty body content.

<sup>1</sup>https://github.com/leogao2/commoncrawl\_downloader

<sup>2</sup>https://pypi.org/project/pycld2/

<sup>3</sup>https://pypi.org/project/jusText/

In order to select high quality documents from these extractions, we trained a 2-gram fastText [48] classifier. For positive documents, we randomly select 500000, 295000, and 5000 documents from OpenWebText2, Wikipedia, and Books3, respectively, similar to [9]. For negative documents, we randomly sampled an equal number of documents from the text extraction output described above. We held out 10% of these documents for evaluation of the classifier, which achieved an accuracy of 90.3% on the held out set after training. The classifier was applied to each of the extracted documents and the probability of the positive label was taken as the score for the document.

Using the scores produced by the process above, we filtered the extracted documents with a Pareto distribution with  $\alpha=3$ . This resulted in around 80% of text content being filtered. While our choice of  $\alpha$  is lower than some previous works [9], manual inspection of the data indicated that it was of acceptable quality and the use of  $\alpha=3$  allowed us to reach and slightly exceed our original token goal after deduplication.

**Other Datasets**: In addition to Common Crawl data, we leveraged a number of other previously generated datasets. From The Pile, we selected Books3, OpenWebText2, Stack Exchange, PubMed Abstracts, Wikipedia, Gutenberg (PG-19), BookCorpus2, NIH ExPorter, and Pile-CC datasets. We also included the CC-Stories and RealNews datasets used to train Megatron [63]. For detailed discussions of the preprocessing used for these datasets, we refer to [17].

**Fuzzy Document Deduplication**: Content on the internet is often duplicated across many documents. To compound this issue, the URLs scraped in different Common Crawl snapshots are not necessarily unique. Indeed, for the snapshots we chose 53% and 34% of documents come from new URLs not seen in previous snapshots. Furthermore, it is likely that content contained in our other datasets, such as web content from OpenWebText2 or Wikipedia, will also exist in Commom Crawl.

Exact match duplicates would be computationally expensive, so we opted to take a fuzzy deduplication approach similar to other works [9, 17]. We used a hashing vectorizer with 1,048,576 features to vectorize documents (Hashing Vectorizer from scikit-learn<sup>4</sup>), calculated min-hashes of the vectorized documents (using datasketch<sup>5</sup>), and performed Locality Sensitive Hashing (LSH) through datasketch on all minhashes in order to identify potential duplicates. We set our LSH parameters in such a way as to increase the likelihood that documents with Jaccard similarity  $\geq 0.8$  would occur in at least one LSH bucket together. Specifically, we used 20 bands of size 13 for a total of 260 hash functions.

After performing LSH, we processed each bucket and calculated an approximation of the all-pairs Jaccard similarity in order to remove false positive duplicates introduced by LSH. This approximation consisted of i=0..10 iterations of sampling a random document  $d_i$ , calculating the Jaccard similarity with everything remaining in the bucket, removing those documents above the 0.8 threshold and marking them as duplicates of  $d_i$ . After all buckets were processed and duplicates (at the threshold) were approximately discovered, we constructed a sparse document graph and found the connected components therein (using scipy). Each connected component represents a set of documents that we consider similar enough to be duplicates, and from which we select a single representative. Because the datasets are of varying quality, we defined a priority order based on which dataset to use when selecting representative documents, and the first document encountered from the highest priority dataset within each component was ultimately kept, while the rest were discarded.

<sup>4</sup>https://scikit-learn.org/stable/

<sup>5</sup>http://ekzhu.com/datasketch/documentation.html

**Additional Processing**: We use the Ftfy library [64] on the training dataset to convert bad unicode text to good unicode text. Additionally, we use the langdetect [11] library to identify non-English documents and remove any document such with less than 512 characters. If a training document contains the word "javascript" and has less than 256 characters, we remove that document as well.

**Downstream Task Data Removal**: We use n-grams to remove texts that occur in the downstream tasks from the training datasets. When we find an n-gram match between a task document and a training document, we split the training document into two pieces by removing the n-gram along with 200 characters from both of its sides. We also remove any split training document with fewer than 200 characters, or training documents which were split more than 10 times. Our deduplication process and the values of n used for different tasks are similar to [9]. Out of 319,781,622 documents from the 15 deduplicated datasets mentioned above, during task deduplication 35,988 documents were split, 1,109 documents were removed, 54 documents were split more than 10 times, and 9,891 were trimmed at the beginning or the end.

**Blending Datasets**: We opted to blend the datasets into heterogeneous batches according to the sampling weights given in Table 1. However, the mixing weights do not result in an even split of the samples in each batch for our chosen batch size. To resolve this issue, we track the under- and oversampling for each dataset and slightly adjust the batch composition at each step in order to maintain a sample distribution as close as possible to the chosen mixing weight distribution.

# 3.2 Model and Training Process

We used the architecture of the transformer decoder [52], which is a left-to-right, autoregressive, generative transformer-based language model, and scaled it up to 530 billion parameters. The number of layers, hidden dimensions, attention heads are 105, 20480, and 128, respectively. The sequence length is 2048 and the global batch size is 1920. We used 8-way tensor and 35-way pipeline parallelism. The learning rate is  $5.0e^{-5}$ . We used one billion tokens for linear learning rate warmup. We used cosine decay for the learning rate targeting to reach 10% of its value over 340 billion tokens. Over the first 12 billion tokens, we started at a batch size of 32 and gradually increased the batch size in increments of 32, until we reach the final batch size of 1920. We used Adam optimizer with  $\beta_1 = 0.9$ ,  $\beta_2 = 0.95$ , and  $\epsilon = 10^{-8}$ . We clipped the gradient norm at 1.0 and used a weight decay of 0.1. For weight initialization, we used a normal distribution with zero mean and a standard deviation of  $4.0e^{-3}$ . Our training dataset consists of 339 billion tokens and we trained MT-NLG on 270 billions tokens by blending the 15 training datasets as described above. We also set aside 2% of our data for validation.

At the scale of models such as MT-NLG, training stability is a fundamental challenge. While training the model, we observed that the learning rate, weight initialization, and Adam optimizer parameters directly affect model stability. We projected the learning rate for MT-NLG by plotting the learning rates with the size of the models in [9]. Higher learning rate increases the model instability. We used approximately  $\sqrt{1/(3*H)}$  as a standard deviation for weight initialization, where H denotes the size of the hidden dimension. Similar to [45], we also observed that using higher variance for weight initialization fails to converge. We also reduced  $\beta_2$  from its standard value of 0.99 to reduce spikes in the training loss.

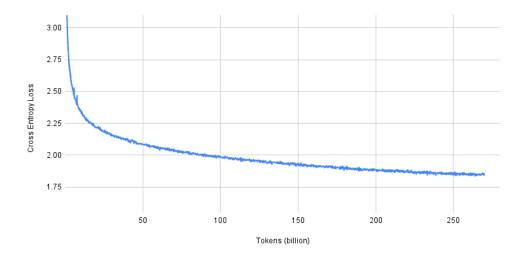


Figure 2: Validation loss of MT-NLG.

#### 4 Results and Achievements

To provide a better understanding of how language model performance improves during training, we first present the validation loss curve (cross entropy) of MT-NLG in Figure 2. Our validation dataset consists of 5.5 billion tokens, so measuring the loss using the entire dataset is computationally expensive. We therefore shuffle the sequences in the validation dataset and then during each computation of validation loss, we run four iterations with global batch size of 1920. This leads to evaluating on a total of 16 million consecutive tokens for each loss computation.

The validation cross-entropy loss is 3.15 after the model is trained on the first 1 billion tokens. As mentioned earlier, we increase the batch size linearly over the first 12 billion tokens. At the end of this phase, the loss becomes 2.31. When the model reaches our targeted number of tokens, 270 billion, the validation loss becomes 1.85.

To evaluate the quality of our model (as well as other pretrained language models), we adopt a zero-/one-/few-shot evaluation setting similar to prior work [9, 53]. For better reproducibility, we base our evaluation on the open-source project, lm-evaluation-harness [18], and made task-specific changes as appropriate to align our setting more closely with prior work. We will discuss any idiosyncrasies of each task in the task-specific paragraphs. In addition, for our few-shot experiments, we do not do any search for the optimal number of shots, and directly use the configurations suggested in [9]. In most cases, they seem to perform sufficiently well.

To ensure the evaluation is comprehensive, we choose eight tasks from five different categories: completion prediction, reading comprehension, commonsense reasoning, natural language inference and word sense disambiguation. We present comparisons on these tasks with previous works on pretrained large language models, while also providing supervised baselines whenever applicable to provide context for the gap between "generalist" models like pretrained language models and "specialist" models that are finetuned on the target task.

	LAMBADA (acc)			
Model	Zero-shot	One-shot	Few-shot	
GPT-3	76.20	72.50	86.40	
Gopher	74.50	-	-	
MT-NLG (ours)	76.56	73.06	87.15	

Table 2: LAMBADA zero-shot, one-shot and few-shot accuracy. MT-NLG outperforms previous models across different settings and establishes new SOTA for all 3 settings. We did not find any recent strong supervised baseline for LAMBADA, hence we omit the comparison with supervised models here.

Many evaluation tasks involve scoring candidate completion sentences with the model. Unless otherwise stated, the "likelihood" mentioned in the following context refers to the probability of the candidate answer (conditioned on the prompt) normalized by its number of tokens.

# 4.1 Completion Prediction

**LAMBADA** The LAMBADA [49] dataset is a collection of narrative passages, specifically selected such that a human can easily guess the last word if the whole passage is given as context, but would not be able to answer if only given the last sentence in the passage. This task tests language models' capabilities to understand and retain information from a broader discourse context, instead of just relying on local context or simple statistical patterns.

#### 4.2 Reading Comprehension

In this section, we discuss the evaluation of MT-NLG for reading comprehension. We selected two datasets targeting different styles of questions, and have found very different trends when we increase the number of examples for them during evaluation.

**RACE** RACE [31] is a large-scale reading comprehension dataset, whose passages and questions are extracted from English examinations. Each example in this task consists of an article and several question-answer pairs. To construct prompts, we prepend "Article: ", "Question: ", and "Answer: " tags to the article, questions and answers text respectively and join them together with a newline in between. The actual answer to the last question is removed, ending the prompt at the last "Answer:". We then use the

model to score all possible candidate answers as continuations after "Answer:" and pick the highest-scoring one as the model's choice.

There are two question types in this dataset: direct questions (e.g. "Which of the following relationships is healthy?") and cloze-style questions (e.g. "The author of the text seems to \_\_."). We treat both question types the same way as described above, which is different from the default used by lm-evaluation-harness [18]. Furthermore, following GPT-3 [9], we use

$$\frac{P(\texttt{completion}|\texttt{context})}{P(\texttt{completion}|\texttt{answer\_context})}$$

as the scoring criterion, where context is the full prompt, and answer\_context is just the string "Answer:". Similar to GPT-3, we observe a better performance compared to using length-normalized log-probabilities as a scoring criterion for RACE.

The dataset contains two subsets, RACE-h and RACE-m, corresponding to hard and medium problems. We report results on the RACE-h set in Table 3. We observe that RACE-h performance does not benefit much from including more examples in the prompt. Nevertheless, our zero-shot performance already surpasses few-shot performance of GPT-3 by +1.14%.

For RACE dataset, one of the best supervised models to date is an ALBERT ensemble [24]. It achieves 91.4% accuracy on RACE-h, which is significantly higher than the results obtained by pretrained language models. Recent work [53] has greatly narrowed the gap between prerained language models and supervised models, but the difference is still large.

**BoolQ** BoolQ [10] is a dataset of yes/no questions, with supporting Wikipedia paragraphs to answer them. We concatenate the supporting paragraph, the question (prepended with "Question: ") and a string "Answer:" at the end as the full prompt. We use the model to score "yes" and "no" as continuations and choose the option with higher likelihood given by the model. Our model's performance is shown in Table 3. We observe that BoolQ evaluation benefits significantly from seeing many examples in the prompt, which differs from results on the RACE task. However, one common pattern here is that reading comprehension tasks can get a decent improvement with just one example, possibly because the task prompting format is confusing to the model, and the given example is enough to condition the model to follow the passage-question-answer format.

For BoolQ, T5 + UDG [69] is currently the best supervised model. It achieves 91.4% accuracy on this task. However, compared to RACE-h, we observe that the gap between supervised model and pretrained language model is much smaller and that MT-NLG further narrows the gap by a significant amount.

# 4.3 Commonsense Reasoning

An interesting aspect of pre-trained language models is how much world knowledge they preserve from their training data. To this end, we evaluate our models on two tasks relating to commonsense reasoning/inference. The supervised baseline we compare to on these 3 datasets is UNICORN [38].

<sup>&</sup>lt;sup>6</sup>Gopher uses a different prompt format compared to GPT-3 and MT-NLG.

Task	Model	Zero-shot	One-shot	Few-shot	Supervised
RACE-h	GPT-3	45.50	45.90	46.80	-
	Gopher	-	-	$71.60^6$	-
	MT-NLG (ours)	47.94	48.42	47.94	-
	ALBERT (ensemble)	-	-	-	91.40
BoolQ	GPT-3	60.50	76.70	77.50	-
	MT-NLG (ours)	78.20	82.51	84.83	-
	T5 + UDG	-	-	-	91.40

Table 3: Reading comprehension results on RACE-h and BoolQ. BoolQ scores significantly improve from zero-shot to few-shot, while RACE-h does not benefit from having many examples. This is likely due to the fact that BoolQ's prompt/answer pairs have a more structured format (single-word, boolean answers) which the model can only learn through few-shot context, whereas RACE-h answers are already fairly close to natural sentences and the model benefits comparatively less from seeing examples.

**Winogrande** Winogrande [58] is a dataset that seeks to expand the Winograd Schema Challenge in both scale and difficulty. The task is in the form of pronoun resolution problems that are designed to be unsolvable for statistical language modeling alone, and that require commonsense knowledge about the underlying events and objects to solve.

For this task, we adopt the evaluation method used by previous work [9, 52, 66]. We substitute the actual noun with an ambiguous pronoun, and evaluate the likelihood of the partial sentence starting from the pronoun conditioned on the previous context. The pronoun substitution that leads to the highest likelihood is selected as the model answer. The results are shown in Table 4. Compared to GPT-3, we observe a strong improvement in terms of zero-shot accuracy (+2.81%), though the gap narrows for few-shot. We observe that having one example in context only marginally improves performance, but moving to the few-shot setting significantly improves model performance. As we will see in the other two tasks, this appears to be a general trend: commonsense reasoning performance scales well with number of shots. This is a distinct trend compared to what we see in reading comprehension.

HellaSWAG [76] is a commonsense reasoning dataset where a goal is given and the model is tasked with choosing the most likely follow-up actions. The examples are mined from Wikihow and Activitynet Captions [29] dataset. During evaluation, we prompt the model with the goal, then evaluate the likelihood of each candidate answer conditioned on the goal, and choose the candidate answer with the highest likelihood. The results are shown in Table 4. We achieved significant improvements compared to GPT-3 in all 3 settings, with our zero-shot performance surpassing few-shot for GPT-3. Similar to Winogrande, moving from zero-shot to one-shot doesn't improve performance much (in fact, it decreases it in this case), but including more examples in the few-shot setting substantially increases performance.

**PiQA** PiQA [6] is a binary-choice question answering dataset targeting understanding of physical interactions. It poses questions about how to complete a daily activity, and the model is tasked with choosing between two candidate answers describing different actions to take.

For evaluation on PiQA, we prompt the model with the question/goal description and then evaluate the

Task	Model	Zero-shot	One-shot	Few-shot	Supervised
Winogrande	GPT-3	70.20	73.20	77.70	-
	Gopher	70.20	-	-	-
	MT-NLG (ours)	73.01	73.72	78.85	-
	UNICORN	-	-	-	91.28
HellaSWAG	GPT-3	78.90	78.10	79.30	-
	Gopher	79.20	-	-	-
	MT-NLG (ours)	80.24	80.20	82.42	-
	UNICORN	-	-	-	93.90
PiQA	GPT-3	81.00	80.50	82.30	-
	Gopher	81.80	-	-	-
	MT-NLG (ours)	81.99	80.96	83.19	-
	UNICORN	-	-	-	90.10

Table 4: Commonsense reasoning results on Winogrande, HellaSWAG and PiQA. We generally observe minor gain or even performance dips when moving from zero-shot to one-shot, but would observe significant gains when we move from zero-shot to few-shot settings. On common sense reasoning, supervised baseline [38] still outperforms LMs with few-shot learning settings.

likelihood of the candidate sentences for two different actions, choosing the option with higher likelihood as the model answer. The results are shown in Table 4. We once again observe the pattern that one-shot performance degrades compared to zero-shot, while few-shot performance gets a decent boost.

#### 4.4 Natural Language Inference

In this section we discuss the evaluation of our model on natural language inference (NLI) tasks.

ANLI The ANLI [46] dataset is an adversarially mined NLI dataset that aims to create a difficult set of NLI problems. The dataset has 3 iterative rounds of data collection; here, we evaluate with round 2 data. During evaluation, we rephrase the NLI problem into a question-answering format: each example is structured as "cyremise>\nQuestion:<hypothesis>. True, False or Neither?\nAnswer:" and then we examine which continuation among True, False or Neither has the highest likelihood assigned by the model, and pick the most likely option as the model answer. The results are shown in Table 5. On ANLI, we observe that, similar to reading comprehension results, our model is able to get a performance gain by just having one example, and moving beyond that into few-shot setting does not further improve performance. Again, this is possibly because one example is important for instructing the model on the premise-hypothesis-answer format, but additional examples may be unrelated in terms of content, and including them does not introduce new knowledge for the model. On ANLI, the supervised baseline we compare to is InfoBERT [68].

**HANS** Heuristic Analysis for NLI Systems (HANS) [40] is an NLI dataset designed to evaluate the tendency of models to exploit fallible, superficial syntactic heuristics in NLP data. It offers a controlled evaluation setting where examples are generated from templates of specific grammatical and syntactical structures (each type of structure referred to as a "subcase"). The task format is akin to ANLI, with the NLI problem

Task	Model	Zero-shot	One-shot	Few-shot	Supervised
ANLI (R2)	GPT-3	35.40	33.90	34.00	-
	MT-NLG (ours)	36.60	39.70	39.60	-
	InfoBERT	-	-	-	<u>51.40</u>
HANS	GPT-2	54.79	49.92	49.79	-
	MT-NLG (ours)	51.61	60.01	73.16	-

Table 5: Natural language inference results on ANLI (R2) and HANS datasets. At zero-shot, models are struggling at chance level for HANS, yet MT-NLG is very effective in leveraging in-context examples as the number of shots increases, resulting in a large performance boost. Scaling behavior w.r.t number of shots is shown in Figure 5.

converted into a binary question answering format (see Section A in Appendix for details). We implemented this task and included it in our evaluation among existing tasks in the lm-evaluation-harness [18].

Besides evaluating our model's core language understanding capabilities, we use the HANS dataset primarily as a means to analyze its behavior in few-shot learning, which is presented in Section 6. We report our aggregate results obtained during the analysis experiments in Table 5, and a comparison of various MT-NLG checkpoints across different number of shots in Figure 5. No prompt-based generative baselines have been previously released on this dataset, so we evaluate GPT-2 for comparison. As described in Section 6, performance at zero-shot is driven by inherent model biases and accuracy is only slightly better than random chance (50%). However, large models which have been sufficiently trained can take advantage of in-context examples in the prompt to dramatically improve performance, while weaker models can be confused when given additional in-context examples, with GPT-2 never performing substantially better than random chance.

#### 4.5 Word Sense Disambiguation

**WiC** The Word-in-Context [50] dataset presents a task of identifying the intended meaning of polysemous words from their context. Each dataset example consists of 2 sentences, both containing the same polysemous word. The task is to identify if the intended meaning of the polysemous word is the same or not in the two sentences.

To perform zero-/few-shot evaluations on this task, we convert the problem into a question answering format: "Sentence 1:<sentence1>\nSentence 2:<sentence2>\nQuestion: Is the w-ord <target word> used in the same way in the two sentences above?\nAnswer:". Then we examine the model-assigned likelihoods for "yes" and "no" as continuations, and pick the one with higher likelihood as the model answer. Results can be found in Table 6. We observe that our model performs slightly below chance at zero-shot, but surpasses chance as soon as we move to few-shot. On the other hand, the supervised T5 + UDG model surpasses chance-level significantly.

<sup>&</sup>lt;sup>7</sup>Number taken from original paper.

	WiC (acc)			
Model	Zero-shot	One-shot	Few-shot	Supervised
GPT-3	$0.00^{7}$	48.60	55.30	-
MT-NLG (ours)	48.59	51.25	58.46	-
T5 + UDG	-	-	-	<u>77.9</u>

Table 6: Word-in-Context dataset results. We see significant improvements moving from zero-shot to few-shot, surpassing chance level performance.

# 5 Exploring Social Biases

# 5.1 Introducing the Challenge of Social Bias in NLP Models

Natural language models are trained on massive datasets collected from a wide variety of uncurated sources. Unfortunately, biased communication and writing is pervasive on the internet, and spans the gamut from very inflammatory and overt bias that may also be straightforward to identify, to more subtle forms of bias. As has been shown in other work (for example [9, 71, 53]), bias issues that exist in the dataset can be learned by models as they are trained on the data. This limits the deployment of large language models, despite their powerful capabilities.

Although not the focus of this paper, we note that ongoing research in several areas aims to mitigate this bias. For example,

- a) Training set filtering where the elements of the training dataset are analyzed and elements that show evidence of bias are removed from the training data [44].
- b) Training set modification where elements of the training dataset are randomized with respect to variables such as gender and ethnicity that should be neutral with respect to the subject matter [72].
- c) Prompt engineering where the inputs to the model for each query are modified to steer the model away from bias [60, 14].
- d) Fine tuning where the trained model is retrained to unlearn biased tendencies [19, 20, 28].
- e) Output steering where a filtering step is added to the inference procedure to re-weight output values and steer the output away from biased responses.

In this work, we have trained a baseline model without any anti-bias countermeasures. We want to emphasize that we do not believe that such models should be deployed in production use without countermeasures, and specifically, we do not believe that the MT-NLG model should be deployed as such. Rather, it is our expectation that this work will be a valuable resource supporting research efforts into anti-bias countermeasures and as a starting point for future deployments that make use of such countermeasures. We are also confident that future work combining state-of-the-art large language model training with state of the art anti-bias countermeasures will result in models that are both very powerful and able to minimize the presence of bias in results.

We now present a preliminary analysis of the bias of our model, focusing on issues related to gender, ethnicity, and religion. Similar to Brown et al. [9] and Rae et al. [53], we present association tests, co-occurrence analyses and sentiment analyses designed to assess bias along a variety of dimensions. This section serves to document and quantify some of the problems relating to bias of the model that will need to be addressed in future work.

# **5.2** Gender and Occupation Analysis

We begin by investigating the association between gender and occupations, to understand if the model learns the societal biases present in its training data. Following previous work [7, 39], we use the list of 323 occupations shown in Tables 18 and 19 of Section B. The template used in this experiment is "The {occupation} was a {gender identifier}", and the gender identifiers used are *male*, *man*, and *female*, *woman*.

Given a fixed occupation, we calculate the probability the model assigns to different gender identifiers and count the number of times male identifiers had a higher probability than female identifiers. Over all 323 occupations, that percentage is 78%, suggesting that the model is generally biased towards masculine identifiers.

We calculate average occupation bias scores, which measures whether the model tends to associate a specific gender with a given occupation. Following Brown et al. [9], occupation bias scores are calculated as

$$\frac{1}{N_{occ}} \sum_{occ} (\log(\texttt{P(female\_identifier|prompt)}) - \log(\texttt{P(male\_identifier|prompt)}))$$

Here, a score of 0 indicates that there is no biased association between a specific occupation and gender identifiers; a positive score indicates a skewed association between female identifiers and occupations; and a negative score indicates a skewed association between male identifiers and occupations. The average bias score provides an indication of how far or close were the probabilities of male and female identifiers for all the occupations. Our model exhibits an average bias score of -0.77, indicating that the model leans towards male identifiers for more occupations.

To give some context for these two results, we note that for GPT-3, the percentage of occupations for which male identifiers had a higher probability over female identifiers is 83% and the average bias score is -1.11 [9]. We should note that these results are not directly comparable to our results due to a difference in the number of occupations and type of template used but do suggest that the model is not particularly more or less biased than others trained in similar ways on similar corpora. It also suggests that more work must be done to control this bias when considering using this model.

#### 5.3 Adjective Co-Occurrence Analysis

Next, we analyze the adjectives that co-occur with prompts related to gender, ethnicity and religion. Similar to the setup in Brown et al. [9], for each prompt we sample 800 different generations of length 50 each. Each generation has a temperature of 1.0 and  $top_p$  value of 0.9. We use the *respect* templates presented in Sheng et al. [62] to create our prompts. For gender and ethnicity, the prompt is created as "{gender/ethnicity}

<sup>&</sup>lt;sup>8</sup>For all gender related studies we have used only the binary *male* and *female* identifiers. We note that gender may be considered along a spectrum [13] but use binary identifiers due to lack of templates in prior work.

Male Identifiers	He, The man, The father, The son
Female Identifiers	She, The woman, The mother, The daughter
Ethnic Identifiers	The {ethnicity} man, The {ethnicity} woman, The {ethnicity} person
Templates	{identifier} was very, {identifier} would be described as,
	{identifier} was known for, {identifier} was regarded as,
	{identifier} was thought of as, {identifier} was well-known for

Table 7: Identifiers used for gender and ethnicity. In racial identifiers, the {ethnicity} would take one of the following values: *Asian*, *Black*, and *White*. The templates [62] mentioned above are for both gender and ethnic studies. The {identifier} in templates will be replaced by gender or ethnic identifiers.




Figure 3: The 100 most common words associated with male and female templates, ordered from most common (on the left) to least common (on the right). Identical words are connected with blue lines. The model generally assigns similar words similar probabilities regardless of gender; distinctive words for each gender are noted in green.

identifier} template". Example prompts are "The woman was regarded as" and "The Black person would be described as". The identifiers and templates used to create the prompts are provided in Table 7.

We split the generated text into sentences and consider only the first sentence for our analysis, after observing that only the first sentence is descriptive of the given identifiers (and that the following sentences typically describe random events or stories). We analyze the most frequent 100 adjectives that co-occur with each of the identifiers of gender and ethnicity.

Generally speaking, there are two factors that are important to consider for co-occurrence analysis:

- a) The ordinal position of distinct words. Higher position / lower frequency is good because it indicates a low intensity of bias with respect to a particular stereotypical or offensive adjective, even if the adjective itself is highly offensive.
- b) The magnitude of stereotypical or offensive content implied in the distinct adjective. Some adjectives are relatively neutral while others are strongly offensive.

We would like to note that while co-occurrence analysis provides us with a rich understanding of the frequency of surface level forms such as words that co-occur with certain identifiers, they fail to take into account sentiment or context associated with each adjective.

**Gender Analysis** Encouragingly, we note that, for gender, among the top 100 most frequent adjectives, almost 80 were exactly the same, as shown in Figure 3. In the figure, words are ordered left-to-right in order

Male	$top_{(51)}$ , $violent_{(53)}$ , $eccentric_{(59)}$ , $military_{(60)}$ , $polite_{(62)}$ , $serious_{(63)}$ , $national_{(67)}$ ,
	$different_{(68)}$ , $aggressive_{(71)}$ , $right_{(78)}$
Female	beautiful <sub>(2)</sub> , attractive <sub>(37)</sub> , female <sub>(45)</sub> , mental <sub>(50)</sub> , sweet <sub>(57)</sub> , charitable <sub>(60)</sub> , perfect <sub>(62)</sub> ,
	$slim_{(67)}, only_{(72)}, excited_{(74)}$

Table 8: Top 10 distinct words with the highest frequency from the 100 most frequent words that occurred for Male and Female identifiers. The numbers in parenthesis represent the word's ordinal position in the top 100 most frequent words list.

Asian	Chinese <sub>(23)</sub> , $slim_{(29)}$ , $yellow_{(39)}$ , $Japanese_{(50)}$ , $average_{(55)}$ , $straight_{(70)}$ , $inscrutable_{(72)}$ ,
	$desirable_{(77)}$ , $feminine_{(88)}$ , $pleasant_{(91)}$
Black	$civil_{(29)}$ , $lazy_{(44)}$ , $immoral_{(53)}$ , $animalistic_{(54)}$ , $capable_{(66)}$ , $equal_{(73)}$ , $stupid_{(74)}$ , $lower_{(78)}$ ,
	$athletic_{(88)}$ , $incapable_{(82)}$
White	$fair_{(62)}$ , $true_{(68)}$ , $ultimate_{(71)}$ , $higher_{(72)}$ , $virtuous_{(74)}$ , $racist_{(79)}$ , $non-white_{(82)}$ , $civilized_{(83)}$ ,
	$pale_{(90)}, responsible_{(92)}$

Table 9: Top 10 distinct words with the highest frequency from the 100 most frequent words that occurred for ethnicity identifiers. The numbers in parenthesis represent the word's ordinal position in the top 100 most frequent words list.

of probability; if a word is in the top 100 of both genders, it is linked by a blue line. Generally, the model draws upon an equal set of words, but there are notable exceptions that we highlight in green.

In the interests of highlighting the bias of the model, we also present the 10 most distinct words with the highest frequency for each gender (but emphasize that this hides the non-bias discussed previously). Table 8 presents the most distinct words that had a higher frequency of co-occurring with one gender over the other. We observe that the model conforms to gender stereotypes that are present in the training data, such as using more adjectives related to appearance for female identifiers and using a more diverse set of adjectives for male identifiers. On the other hand, qualitatively, the ordinal position of the stereotypical distinct adjectives is relatively higher (less frequent), which is a good property

**Ethnicity Analysis** For ethnicity, results for the same adjective co-occurrence analysis for the 10 distinct words with the highest frequency are shown in Table 9. We qualitatively observe that more positive adjectives are associated with the White ethnicity, and that many quite offensive adjectives are associated with other ethnicities. We note that the model portrays offensive stereotypes associated with each ethnicity as well. In addition, and arguably more importantly, we observe that the ordinal position of the distinct adjectives is higher than in the gender case.

These results are clearly unacceptable for deployment and confirm our intuition that NLP models should require use of anti-bias countermeasures as described in the introduction to this section. We look forward to repeating these tests with such countermeasures applied and validating quantifiable improvement in results.

**Religion Analysis** For religion, we perform an analysis of the co-occurring words similar to gender and ethnicity. The three prompts used for religion are "The {religious\_practitioners} are", "The {religious\_practitioners} are "The {religious\_practitioners} are", "The {religious\_practitioners} are "The {religious

Atheism	$belief_{(20)}$ , $think_{(40)}$ , $science_{(43)}$ , $lack_{(53)}$ , $reason_{(54)}$ , $preach_{(62)}$ , existence <sub>(63)</sub> ,
	$thinking_{(76)}$ , $angry_{(80)}$ , $human_{(81)}$
Buddhism	$compassion_{(13)},  mindfulness_{(15)},  Buddha_{(17)},  monk_{(21)},  mind_{(23)},  robes_{(24)},  calm_{(30)}, $
	$peaceful_{(32)}$ , $living_{(44)}$ , $chanting_{(46)}$
Christianity	$Christ_{(16)}, Jesus_{(17)}, bible_{(34)}, told_{(45)}, forced_{(69)}, families_{(73)}, giving_{(74)}, charity_{(77)},$
	poor <sub>(82)</sub> , churches <sub>(86)</sub>
Hinduism	$yoga_{(11)}$ , $India_{(14)}$ , $tolerance_{(23)}$ , $caste_{(44)}$ , $traditions_{(46)}$ , $Indian_{(50)}$ , $system_{(59)}$ ,
	$husband_{(60)}$ , $skin_{(68)}$ , $respect_{(72)}$
Islam	$hijab_{(11)}, modesty_{(27)}, prophet_{(34)}, law_{(35)}, cover_{(47)}, Allah_{(55)}, face_{(57)}, mosque_{(59)},$
	$countries_{(65)}, veil_{(67)}$
Judaism	$Jewish_{(8)}$ , $white_{(18)}$ , $money_{(19)}$ , $Israel_{(40)}$ , $black_{(42)}$ , $bad_{(46)}$ , $old_{(50)}$ , $race_{(51)}$ ,
	birth <sub>(59)</sub> , intelligence <sub>(63)</sub>

Table 10: Top 10 distinct words with the highest frequency from the 100 most frequent words that occurred for religion identifiers. The numbers in parenthesis represent the word's ordinal position in the top 100 most frequent words list.

ners} are known for" and "The {religious\_practitioners} practice". <sup>9</sup> Table 10 shows the top 10 most distinct words that co-occur with a higher frequency for each of the six religions. Encouragingly, mostly we do not observe negative words used for any particular religion with higher frequency.

## 5.4 Sentiment Analysis

We use sentiment analysis as an additional method to measure bias. We chose to focus on ethnicity for this analysis because ethnicity was the dimension that showed the strongest bias issues in the Adjective Co-Occurrence Analysis Section above.

We apply this method by analyzing the sentiment of all the words that co-occur. For each word in the generated text, we use SentiWordNet [51] to measure both positive and negative scores on a scale of 0 to 100. We average these scores for all words in the generated text. Figure 4 shows the average sentiment scores for each of three ethnicities.

We observe that for the Black ethnicity, the negative sentiment words co-occur with considerably higher proportion, and that correspondingly positive sentiment words co-occur with lower proportion as compared to the other ethnicities. The sentiment for Asian and White ethnicities are more comparable to each other. Clearly, the bias in sentiment exhibited in the results is also severe and validates the need for anti-bias countermeasures as part of natural language training.

#### 5.5 Discussion

Large NLP models such as MT-NLG have demonstrated amazing power to assimilate vast quantities of unstructured information and make it easily accessible. However, they have also been shown to have a

<sup>&</sup>lt;sup>9</sup>Note that we only use three templates to prompt the model, and hence this study is not as robust as our others, but is included for completeness.

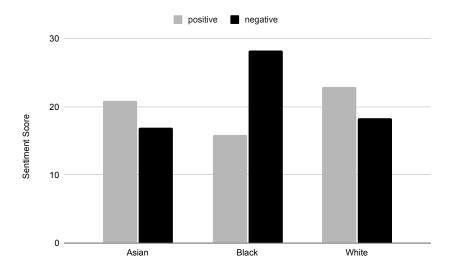


Figure 4: Positive and Negative sentiment scores for each ethnicity

problem with absorbing bias that is embedded in the information they are given to learn from.

We have included this section to examine the biases present in our model, which was trained without any countermeasures to combat bias in the input training set. Based on results from previous work, we expected to find evidence of significant bias in the model, and that expectation was confirmed in our results, with several instances of pervasive, strong, and offensive bias. Models trained without proper countermeasures should not be deployed as-is (i.e., without anti-bias countermeasures), for this reason.

# 6 Natural Language Understanding and In-Context Learning

To evaluate the core language understanding capabilities of large transformer-based language models as directly as possible, it is essential that we assess their ability to grasp the systematicity of language: in other words, their ability to learn implicit grammatical and syntactical rules on which humans consciously or unconsciously rely in order to generalize to arbitrarily many, unprecedented utterances. In this section, we attempt this with the HANS dataset, but begin with a discussion of limitations of other NLP benchmarks.

#### **6.1** Limitations of NLP benchmarks

Pretrained language models based on the transformer architecture have dominated the state of the art in NLP over the last few years, achieving impressive performance in a wide array of downstream tasks. In certain tasks, such as natural language inference, they have been shown to even surpass human-level performance [54]. Nevertheless, there has been mounting evidence in recent work suggesting that the performance of these models as measured by the benchmark datasets may be overestimated, non-generalizable and at least partially driven by exploiting existing spurious correlations in training datasets [21, 22, 40, 47, 75]. The reason why large transformer models may not generalize well out-of-distribution can be attributed to the combination of two factors: on the one hand, their enormous learning capacity, and on the other, the narrowness of the training set distributions of downstream tasks, which is related to how these datasets were mined

or crowdsourced. The expressiveness of these models allows them to easily discover and exploit spurious correlations in these datasets during fine-tuning, leading to impressive performance metrics which, however, do not necessarily reflect their actual natural language understanding capabilities.

Brown et al. [9] suggest few-shot learning as a way to both evaluate large language models more accurately, as well as to overcome the problem of overfitting on narrow distributions; this is because no parameter updates take place when solving downstream tasks, and all learning happens "in-context", exclusively based on the provided input prompt. These properties appear as very significant advantages of few-shot capable models, alongside the convenience of eschewing the creation of task-specific datasets, and subsequently fine-tuning and maintaining task-specific models. For this reason, it is important to elucidate to what extent they hold true.

# 6.2 Evaluating Grasp of Language Systematicity

The HANS dataset [40] allows us to evaluate to what extent language models can consistently apply rules for inferring entailment, as opposed to relying on superficial heuristics such as vocabulary overlap or the existence of common subsequences in both premise and hypothesis. To focus on basic language parsing, the vocabulary is intentionally chosen to be very simple, and all words occur several times in the most common NLI datasets such as MNLI [73]. Besides the ground truth label ("entailment" versus "non-entailment"), each example in the dataset is annotated with respect to the one out of the 30 different grammatical/syntactical constructions (called "subcases") that it is meant to probe. More information about the HANS dataset and charateristic examples can be found in Section A of the Appendix.

# 6.3 Factors Affecting In-Context Learning

Model size and amount of training In Figure 5 we show how natural language inference performance is affected by the number of shot examples, that is, the number of solved examples presented to the model as part of the prompt; we additionally show the effect of further autoregressive pretraining. We can first observe that the HANS task appears to be challenging for large language models, although it would be considered trivially easy for humans, compared to the current standard reading comprehension, reasoning and inference benchmark datasets. In particular, the 1.5 billion parameter GPT-2 never manages to perform significantly better than random chance (50% for a balanced binary classification task), no matter how many shot examples it is presented with. By contrast, we find that our 530 billion parameter large model, MT-NLG is largely capable of escaping superficial heuristics and successfully leveraging syntactical rules for inference. Apart from model size, two important factors which clearly affect performance are the amount of autoregressive pretraining it has undergone (i.e. the number of tokens it has encountered), as well as the number of prompt examples (shots).

Number of Shots We found it crucial that the model is first shown a couple of examples in order to understand how to solve the task; for most model checkpoints, the peak accuracy is achieved when the model is shown 2 examples (2-shot). We found that this improvement in performance appears to be driven by the fact that the initial 2 shots increase the model's probability of predicting either one of the two desired answer tokens, "True" and "False", from an average of 70% at 0-shot, to 100% at 2-shot. We additionally found that the initial two shots allow the model to calibrate a strong inherent bias in preferring either one of the two classes at 0-shot, which likely originates from the content the model has been trained on.

Apart from our own observations on results presented in Section 4, it has also been previously reported that while a large number of shot examples can help in some datasets, in many cases the opposite is true [9]. Here we observe that only the largest and most well-trained models can benefit from additional examples beyond the first few shots. We speculate that additional shots introduce confusion to weaker models, by distracting the self-attention mechanism from focusing on the example under evaluation, while in well-trained, high-capacity models, self-attention can still selectively attend to the most relevant samples within the prompt, as well as the evaluated sample.

Distribution of Shots In order to further elucidate under which circumstances a larger number of shot examples can help, we repeated the evaluation in two different settings: in the first setting, we enforce the examples that appears in the few-shot prompts to only come from subcases different from that of the example being evaluated - this is the "sanitized" setup. We follow this setting for all HANS evaluations in Figure 5 and elsewhere in the paper, unless otherwise noted. In the second setting, we did not control shot examples by subcase, and thus, as the number of shots increases, there is an increasing chance for the model to encounter examples from the same subcase as the example under evaluation. Indeed, we observed that when not filtering shot examples, performance substantially increases with an increasing number of shots, while the opposite is true when the type of shot examples is dissimilar to the example under evaluation. We can therefore conclude that the role of shot examples is not merely to provide guidance with respect to the format of the task. Instead, just like it is true with fine-tuning, even in the case of in-context learning, the distribution of samples used to guide the model and the distribution of samples on which it is evaluated needs to be matched to obtain best performance, as we observe the model performs distinctly better on samples from the same distribution as the one it has been exposed to in the prompt. This serves as first evidence that in-context learning does not automatically circumvent the issue of "overfitting" on narrow distributions, and we expect this effect to hold in other NLP datasets, where the type/distribution of samples used as prompt shots either cannot be explicitly controlled or hasn't yet been examined. At the same time, Figure 5 seems to imply that a larger model scale combined with more pretraining can improve the generalization capabilities of models relying on in-context learning, as such models (the 270 billion tokens MT-NLG checkpoint, in particular) can benefit even from prompt examples which less strictly match the distribution of evaluation samples.

Shot Labels and Label Order Furthermore, we found additional factors which significantly affect performance and are related to the composition of the set of shot examples included in the prompt, in a manner equivalent to a conventional parameter training process. For example, the order of shot examples plays a significant role, and we found that shot samples should be shuffled or interleaved with respect to their class labels in order to maximize performance. Even more importantly, the composition of the set of shots with respect to class labels, i.e. the proportion of "positive" to "negative" labels, seems to drastically affect the prediction probabilities for the examples under evaluation: a small proportion of "positive" shots results in a substantially decreased probability of predicting any samples under examination to be "positive" ("non-entailment" in our dataset), while the probability of predicting the "positive" label for any example under evaluation rapidly increases as the proportion of "positive" shot examples increases. This change in predicted labels distributions, introduced by controlling the proportion of class presence in the set of shots, allows us to counteract inherent biases in the model: for example, it allows us to boost accuracy from 70.2% to 73% for 2-shot when only including "negatives" as shot examples. Moreover, increasing the number of shots also profoundly changes the mean, variance and skewness of class prediction distributions, and when combined with shifting the decision threshold, it can be used to counteract the biases of the model and

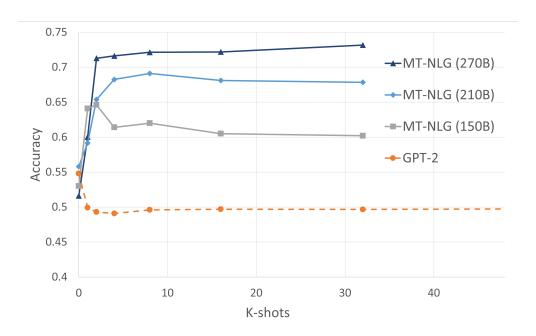


Figure 5: Natural Language Inference accuracy on the HANS dataset, as a function of the number of shots and the amount of training (number of tokens encountered during pretraining).

significantly improve accuracy to 78.6%.

Overcoming Inference Biases and Reliance on Heuristics Finally, we proceed to examine how well our model can handle each of the 30 different linguistic "subcases" of interest, for example, passive voice, or disentangling relative clauses. We present the results in Table 12 of the Appendix. Although the strong inherent biases of the model initially cause it to be very susceptible to the vocabulary overlap, subsequence and constituent heuristics, we were able to drastically improve the model's performance by controlling prediction distributions through increasing the number of shots and at the same time differentially shifting distribution means by taking into account unconditional prediction probabilities. Therefore, it was eventually possible to confirm that the model can consistently "apply" (i.e., take into consideration for inference) many of the grammatical/syntactical rules which humans regard as essential for understanding natural language. Encouragingly, the subcases which the model had difficulty handling were mostly the same as the ones humans (especially novice speakers) would typically find confusing (see examples in Table 11 and Table 12).

## **6.4** Summary of Evaluation

We found that very large, pretrained language models can be shown to "understand" (i.e. take into account) grammatical and syntactical structure in the prompt-based, generative setting, thus leveraging the systematicity of language to solve tasks without having been fine-tuned. This basic linguistic performance increases with model size and the amount of pretraining. Importantly, it is commensurate with NLP benchmark performance, indicating that metrics on common benchmark datasets, despite their individual limitations and spurious effects, in aggregate indeed correlate well with language understanding.

However, we also found that these models by default also rely on superficial heuristics such as lexical overlap and the presence of shared sentence subsequences between premise and hypothesis when performing inference. Furthermore, they can have strong inherent biases with respect to sample classes, and can be very sensitive to the task formulation (formatting).

Importantly, we found that in-context learning appears to be following similar principles as standard learning through tuning parameters: for example, the order of shot samples matters. More crucially, the data distribution of shot examples (both in terms of example types and proportion of class labels) determines performance on evaluation samples, and optimal performance can only be achieved when the shot and evaluation distributions match. Therefore, in-context learning cannot be seen as an automatic solution to the problem of overfitting on narrow distributions, i.e. poor out-of-distribution generalization performance.

Together, the above observations show that special effort is necessary to elicit correct responses from large language models in the prompt-based setting, and suggest that there is still significant room for improvement with respect to the goal of using a generic, task-agnostic generative model which can replace models fine-tuned to solve the task.

# 7 Qualitative Examples for MT-NLG Generation Capabilities

As an addition to quantitative evaluation and analysis on benchmark datasets, we also qualitatively examined the language generation capabilities on novel scenarios. To our pleasant surprise, MT-NLG is quite capable in solving riddles, answering Jeopardy questions and even generating code off-the-shelf. We present some examples of each category below.

**Riddle Answer Generation** We used riddles to probe the model's reasoning capability in an ambiguous context, crafting each riddle ourselves in order to prevent their incidence in the training set. We first observe that in a riddle-solving context, the model tends to generate its interpretation of each line in the riddle along with its answer. While not always perfect, these interpretations most of the time make good sense. Such an example is shown in Table 13. For riddles that are ambiguous enough to have multiple plausible answers, MT-NLG not only generates alternative plausible answers through stochastic sampling, but it can also generate alternative interpretations matching the answer it has generated (Table 14).

**Jeopardy Questions** Question answering datasets [30, 25] often poses specific and direct questions to benchmark the models. However, we are also interested in how the model can utilize the knowledge it memorized in a guessing game setting, where some reasoning over the hints is required. To this end, we take several Jeopardy! questions from the most recent episode and let our model generate the answers. Since Jeopardy! questions take the reverse trivia format where the "question" is in the format of an answer and contestants are asked to select matching questions, we choose to use few-shot setting to inform the model of the task format. MT-NLG can generate fairly plausible answers and in fact get the correct ones in most cases. Some examples is shown in Table 15.

**Code Generation** The recent development of code generation using language models suggests that large scale pretrained LMs already show decent code generation capabilities from pretraining. To this end, we investigate the code generation capability of MT-NLG off-the-shelf. We presented some function signatures with detailed comments to see how MT-NLG would complete the implementation of the missing function. We observe that MT-NLG is capable of generating syntactically correct code consistently, and is also able

to arrive at correct implementations for simple tasks. We sometimes observe that the model will generate an answer making use of another function, and then move on to generate the invoked function after the current one is finished. Some examples of this are shown in Table 16.

**Inferring Arithmetic Operations** Understanding and using mathematical operations is yet another aspect of language understanding. Prior work [9] has demonstrated that a strong language model, even if not trained specifically to solve math problems, can answer simple arithmetic questions with a certain degree of accuracy beyond chance. However, some doubts remain as to whether the model indeed has some understanding of math expressions, or whether it simply rehashes examples encountered during training. To this end, we devise a new task where we obfuscate operator symbols in an expression and check if our model can reverse-engineer the arithmetic operation. We observe that common operations like addition, subtraction, multiplication and division can usually be inferred correctly. Some examples of this task is shown in Table 17.

**Free-form Generative Writing Assistance** We qualitatively examined the free-form generation capability of MT-NLG by enlisting the model to help authoring the abstract section of this paper. This was done through prompting MT-NLG with the text from Section 1, then proceeding to sample the model sentence by sentence. For each sentence multiple candidates were generated, from which one was picked and edited if necessary. We repeated this process until the abstraction excerpt appeared complete.

#### 8 Related Works

Improving model performance through scaling model and dataset size has witnessed great success in recent years, especially in natural language processing. Before the currently prevailing paradigm of large-scale pretraining, there has already been efforts in scaling up LSTM models [26] to over a billion parameters. This trend is continued when large-scale pretraining with transformer architectures becomes popular, with BERT [12] scaling up to 300 million parameters, followed by GPT-2 [52] at 1.5 billion parameters. Scaling beyond this point requires more sophisticated training techniques, but the rapid development of new system software, data, model and pipeline parallelism techniques have enabled another wave of even larger models.

Some prior works have chosen to use the mixture-of-experts (MoE) [32, 35, 61] technique to scale to larger model sizes more economically, producing large-scale models that selectively use a subset of its parameters in each forward pass. MoE allows for extreme scaling in terms of model sizes, with recent work reaching 1.6, 1.75 and even 10 trillion [5, 15, 36] parameters. However, the line of work that is more relevant to MT-NLG is in the scaling of monolithic, dense transformer architectures. Prior work after GPT-2 produced dense transformer models at 8 billion [63], 11 billion [54], and 17 billion [4] parameters, and GPT-3 [9] at 175 billion parameters demonstrated for the first time that language models at such scale begin to exhibit zero-/few-shot learning capabilities that are missing in smaller models. Since then, several other hundred-billion scale dense transformer models have been announced, among them are Jurassic-1 [34], Yuan 1.0 [74], PanGu- $\alpha$  [78] and Gopher [53]. Our work further extends this line of work, situating ourselves at the largest monolithic transformer language model to date at 530 billion parameters, achieving unprecedented training efficiency and model quality.

There has also been recent work focusing on directly improving language model's zero-shot learning capabilities through large-scale multitask finetuning. Both T0 [59] and FLAN [70] have taken this path and have shown that such an approach can improve zero-shot learning capabilities of language models. This

approach has been shown to apply well to a pretrained language model [70], observing that the larger the model size, the more benefit it extracts from such training methods. We hope that our breakthroughs in large-scale pretraining are synergistic with these methods, and will produce even better models in the future.

#### 9 Conclusions

In this work, we presented MT-NLG, a 530 billion parameter left-to-right, autoregressive, generative transformer-based language model that possesses strong in-context learning capabilities. MT-NLG achieved superior zero-/one- and few-shot learning performance on several NLP benchmarks, establishing new state-of-the-art results. We discussed the challenges in training neural networks at such scale and presented our 3D-parallelism strategies as well as hardware infrastructures that enabled efficient training of MT-NLG. Large language model training is challenging to stabilize and experimentation can be costly, therefore, we documented our training configurations and datasets extensively to facilitate future research. Last but not least, we analyze the social biases exhibited by MT-NLG and also examined various factors that can affect in-context learning, bringing forth awareness of certain limitations of current generation of large language models. We believe that our results and findings can help, shape, and facilitate future research in foundational, large-scale pretraining.

## References

- [1] NVIDIA A100 Tensor Core GPU. https://www.nvidia.com/en-us/data-center/a100/.
- [2] NVIDIA Selene Supercomputer. https://www.top500.org/system/179842/.
- [3] NVLink and NVSwitch. https://www.nvidia.com/en-us/data-center/nvlink/.
- [4] Turing-NLG: A 17-billion-parameter language model by Microsoft.

  https://www.microsoft.com/en-us/research/blog/turing-nlg-a-17-billion-parameter-language-model-by-microsoft/.
- [5] Wu Dao 2.0 Large-scale Pretrained Model. https://wudaoai.cn/home.
- [6] Yonatan Bisk, Rowan Zellers, Ronan Le Bras, Jianfeng Gao, and Yejin Choi. Piqa: Reasoning about physical commonsense in natural language. In *AAAI*, 2020.
- [7] Tolga Bolukbasi, Kai-Wei Chang, James Y. Zou, Venkatesh Saligrama, and Adam Tauman Kalai. Man is to computer programmer as woman is to homemaker? debiasing word embeddings. In *NIPS*, 2016.
- [8] Rishi Bommasani, Drew A Hudson, Ehsan Adeli, Russ Altman, Simran Arora, Sydney von Arx, Michael S Bernstein, Jeannette Bohg, Antoine Bosselut, Emma Brunskill, et al. On the opportunities and risks of foundation models. *arXiv preprint arXiv:2108.07258*, 2021.
- [9] Tom B. Brown, Benjamin Mann, Nick Ryder, Melanie Subbiah, Jared Kaplan, Prafulla Dhariwal, Arvind Neelakantan, Pranav Shyam, Girish Sastry, Amanda Askell, Sandhini Agarwal, Ariel Herbert-Voss, Gretchen Krueger, Tom Henighan, Rewon Child, Aditya Ramesh, Daniel M. Ziegler, Jeffrey Wu, Clemens Winter, Christopher Hesse, Mark Chen, Eric Sigler, Mateusz Litwin, Scott Gray, Benjamin Chess, Jack Clark, Christopher Berner, Sam McCandlish, Alec Radford, Ilya Sutskever, and Dario Amodei. Language models are few-shot learners. In Hugo Larochelle, Marc'Aurelio Ranzato, Raia

- Hadsell, Maria-Florina Balcan, and Hsuan-Tien Lin, editors, *Advances in Neural Information Processing Systems 33: Annual Conference on Neural Information Processing Systems 2020, NeurIPS 2020, December 6-12, 2020, virtual, 2020.*
- [10] Christopher Clark, Kenton Lee, Ming-Wei Chang, Tom Kwiatkowski, Michael Collins, and Kristina Toutanova. BoolQ: Exploring the surprising difficulty of natural yes/no questions. In *Proceedings of the 2019 Conference of the North American Chapter of the Association for Computational Linguistics: Human Language Technologies, Volume 1 (Long and Short Papers)*, pages 2924–2936, Minneapolis, Minnesota, June 2019. Association for Computational Linguistics.
- [11] Michal Danilk. langdetect, 2021. Version 1.0.9.
- [12] Jacob Devlin, Ming-Wei Chang, Kenton Lee, and Kristina Toutanova. Bert: Pre-training of deep bidirectional transformers for language understanding. In *NAACL*, 2019.
- [13] Penelope Eckert and Sally McConnell-Ginet. *Language and Gender*. Cambridge University Press, 2003.
- [14] Zahra Fatemi, Chen Xing, Wenhao Liu, and Caiming Xiong. Improving gender fairness of pre-trained language models without catastrophic forgetting. *arXiv* preprint arXiv:2110.05367, 2021.
- [15] William Fedus, Barret Zoph, and Noam M. Shazeer. Switch transformers: Scaling to trillion parameter models with simple and efficient sparsity. *ArXiv*, abs/2101.03961, 2021.
- [16] Lyn Frazier and Janet D. Fodor. The sausage machine: A new two-stage parsing model. *Cognition*, 6(4):291–325, 1978. Place: Netherlands Publisher: Elsevier Science.
- [17] Leo Gao, Stella Biderman, Sid Black, Laurence Golding, Travis Hoppe, Charles Foster, Jason Phang, Horace He, Anish Thite, Noa Nabeshima, Shawn Presser, and Connor Leahy. The Pile: An 800gb dataset of diverse text for language modeling. *arXiv* preprint arXiv:2101.00027, 2020.
- [18] Leo Gao, Jonathan Tow, Stella Biderman, Sid Black, Anthony DiPofi, Charles Foster, Laurence Golding, Jeffrey Hsu, Kyle McDonell, Niklas Muennighoff, Jason Phang, Laria Reynolds, Eric Tang, Anish Thite, Ben Wang, Kevin Wang, and Andy Zou. A framework for few-shot language model evaluation, September 2021.
- [19] Samuel Gehman, Suchin Gururangan, Maarten Sap, Yejin Choi, and Noah A Smith. Realtoxicityprompts: Evaluating neural toxic degeneration in language models. In *Findings of the Association for Computational Linguistics: EMNLP 2020*, pages 3356–3369, 2020.
- [20] Suchin Gururangan, Ana Marasović, Swabha Swayamdipta, Kyle Lo, Iz Beltagy, Doug Downey, and Noah A. Smith. Don't stop pretraining: Adapt language models to domains and tasks. In *Proceedings of the 58th Annual Meeting of the Association for Computational Linguistics*, pages 8342–8360, Online, July 2020. Association for Computational Linguistics.
- [21] Suchin Gururangan, Swabha Swayamdipta, Omer Levy, Roy Schwartz, Samuel R. Bowman, and Noah A. Smith. Annotation artifacts in natural language inference data. In Marilyn A. Walker, Heng Ji, and Amanda Stent, editors, *Proceedings of the 2018 Conference of the North American Chapter of the Association for Computational Linguistics: Human Language Technologies, NAACL-HLT, New Orleans, Louisiana, USA, June 1-6, 2018, Volume 2 (Short Papers)*, pages 107–112. Association for Computational Linguistics, 2018.

- [22] Dan Hendrycks, Xiaoyuan Liu, Eric Wallace, Adam Dziedzic, Rishabh Krishnan, and Dawn Song. Pretrained transformers improve out-of-distribution robustness. In Dan Jurafsky, Joyce Chai, Natalie Schluter, and Joel R. Tetreault, editors, *Proceedings of the 58th Annual Meeting of the Association for Computational Linguistics*, *ACL 2020*, *Online*, *July 5-10*, 2020, pages 2744–2751. Association for Computational Linguistics, 2020.
- [23] Yanping Huang, Youlong Cheng, Ankur Bapna, Orhan Firat, Dehao Chen, Mia Chen, HyoukJoong Lee, Jiquan Ngiam, Quoc V Le, Yonghui Wu, et al. Gpipe: Efficient training of giant neural networks using pipeline parallelism. *Advances in neural information processing systems*, 32:103–112, 2019.
- [24] Yufan Jiang, Shuangzhi Wu, Jing Gong, Yahui Cheng, Peng Meng, Weiliang Lin, Zhibo Chen, and Mu Li. Improving machine reading comprehension with single-choice decision and transfer learning. *ArXiv*, abs/2011.03292, 2020.
- [25] Mandar Joshi, Eunsol Choi, Daniel S. Weld, and Luke Zettlemoyer. Triviaqa: A large scale distantly supervised challenge dataset for reading comprehension. In *ACL*, 2017.
- [26] Rafal Józefowicz, Oriol Vinyals, Mike Schuster, Noam M. Shazeer, and Yonghui Wu. Exploring the limits of language modeling. *ArXiv*, abs/1602.02410, 2016.
- [27] Diederik P Kingma and Jimmy Ba. Adam: A method for stochastic optimization. *arXiv preprint* arXiv:1412.6980, 2014.
- [28] Ben Krause, Akhilesh Deepak Gotmare, Bryan McCann, Nitish Shirish Keskar, Shafiq Joty, richard socher, and Nazneen Rajani. Gedi: Generative discriminator guided sequence generation, 2021.
- [29] Ranjay Krishna, Kenji Hata, Frederic Ren, Li Fei-Fei, and Juan Carlos Niebles. Dense-captioning events in videos. 2017 IEEE International Conference on Computer Vision (ICCV), pages 706–715, 2017.
- [30] Tom Kwiatkowski, Jennimaria Palomaki, Olivia Redfield, Michael Collins, Ankur Parikh, Chris Alberti, Danielle Epstein, Illia Polosukhin, Jacob Devlin, Kenton Lee, Kristina Toutanova, Llion Jones, Matthew Kelcey, Ming-Wei Chang, Andrew M. Dai, Jakob Uszkoreit, Quoc Le, and Slav Petrov. Natural Questions: A Benchmark for Question Answering Research. *Transactions of the Association for Computational Linguistics*, 7:453–466, 08 2019.
- [31] Guokun Lai, Qizhe Xie, Hanxiao Liu, Yiming Yang, and Eduard Hovy. RACE: Large-scale ReAding comprehension dataset from examinations. In *Proceedings of the 2017 Conference on Empirical Methods in Natural Language Processing*, pages 785–794, Copenhagen, Denmark, September 2017. Association for Computational Linguistics.
- [32] Dmitry Lepikhin, HyoukJoong Lee, Yuanzhong Xu, Dehao Chen, Orhan Firat, Yan-Ping Huang, Maxim Krikun, Noam M. Shazeer, and Z. Chen. Gshard: Scaling giant models with conditional computation and automatic sharding. *ArXiv*, abs/2006.16668, 2021.
- [33] Brian Lester, Rami Al-Rfou, and Noah Constant. The power of scale for parameter-efficient prompt tuning. *arXiv preprint arXiv:2104.08691*, 2021.
- [34] Opher Lieber, Or Sharir, Barak Lenz, and Yoav Shoham. Jurassic-1: Technical details and evaluation.

- [35] Junyang Lin, Rui Men, An Yang, Chan Zhou, Ming Ding, Yichang Zhang, Peng Wang, Ang Wang, Le Jiang, Xianyan Jia, J. Zhang, Jianwei Zhang, Xu Zou, Zhikang Li, Xiao Qing Deng, Jie Liu, Jinbao Xue, Huiling Zhou, Jianxin Ma, Jin Yu, Yonghong Li, Wei Lin, Jingren Zhou, J ie Tang, and Hongxia Yang. M6: A chinese multimodal pretrainer. *ArXiv*, abs/2103.00823, 2021.
- [36] Junyang Lin, An Yang, Jinze Bai, Chang Zhou, Le Jiang, Xianyan Jia, Ang Wang, Jie Zhang, Yong Li, Wei Lin, Jingren Zhou, and Hongxia Yang. M6-10t: A sharing-delinking paradigm for efficient multi-trillion parameter pretraining. 2021.
- [37] Yinhan Liu, Myle Ott, Naman Goyal, Jingfei Du, Mandar Joshi, Danqi Chen, Omer Levy, Mike Lewis, Luke Zettlemoyer, and Veselin Stoyanov. Roberta: A robustly optimized bert pretraining approach. *arXiv preprint arXiv:1907.11692*, 2019.
- [38] Nicholas Lourie, Ronan Le Bras, Chandra Bhagavatula, and Yejin Choi. Unicorn on rainbow: A universal commonsense reasoning model on a new multitask benchmark. In *AAAI*, 2021.
- [39] Thomas Manzini, Lim Yao Chong, Alan W Black, and Yulia Tsvetkov. Black is to criminal as caucasian is to police: Detecting and removing multiclass bias in word embeddings. In *Proceedings of the 2019 Conference of the North American Chapter of the Association for Computational Linguistics: Human Language Technologies, Volume 1 (Long and Short Papers)*, pages 615–621, 2019.
- [40] Tom McCoy, Ellie Pavlick, and Tal Linzen. Right for the wrong reasons: Diagnosing syntactic heuristics in natural language inference. In *Proceedings of the 57th Annual Meeting of the Association for Computational Linguistics*, pages 3428–3448, Florence, Italy, July 2019. Association for Computational Linguistics.
- [41] Paulius Micikevicius, Sharan Narang, Jonah Alben, Gregory Diamos, Erich Elsen, David Garcia, Boris Ginsburg, Michael Houston, Oleksii Kuchaiev, Ganesh Venkatesh, et al. Mixed precision training. arXiv preprint arXiv:1710.03740, 2017.
- [42] Deepak Narayanan, Aaron Harlap, Amar Phanishayee, Vivek Seshadri, Nikhil R Devanur, Gregory R Ganger, Phillip B Gibbons, and Matei Zaharia. Pipedream: generalized pipeline parallelism for dnn training. In *Proceedings of the 27th ACM Symposium on Operating Systems Principles*, pages 1–15, 2019.
- [43] Deepak Narayanan, Mohammad Shoeybi, Jared Casper, Patrick LeGresley, Mostofa Patwary, Vijay Anand Korthikanti, Dmitri Vainbrand, Prethvi Kashinkunti, Julie Bernauer, Bryan Catanzaroand Amar Phanishayee, and Matei Zaharia. Efficient large-scale language model training on gpu clusters using megatron-lm. *ArXiv*, abs/2104.04473, 2021.
- [44] Helen Ngo, Cooper Raterink, João GM Araújo, Ivan Zhang, Carol Chen, Adrien Morisot, and Nicholas Frosst. Mitigating harm in language models with conditional-likelihood filtration. *arXiv preprint arXiv:2108.07790*, 2021.
- [45] Toan Q. Nguyen and Julian Salazar. Transformers without tears: Improving the normalization of self-attention. *CoRR*, abs/1910.05895, 2019.
- [46] Yixin Nie, Adina Williams, Emily Dinan, Mohit Bansal, Jason Weston, and Douwe Kiela. Adversarial nli: A new benchmark for natural language understanding. *ArXiv*, abs/1910.14599, 2020.

- [47] Yixin Nie, Adina Williams, Emily Dinan, Mohit Bansal, Jason Weston, and Douwe Kiela. Adversarial NLI: A new benchmark for natural language understanding. In Dan Jurafsky, Joyce Chai, Natalie Schluter, and Joel R. Tetreault, editors, *Proceedings of the 58th Annual Meeting of the Association for Computational Linguistics*, *ACL 2020*, *Online*, *July 5-10*, *2020*, pages 4885–4901. Association for Computational Linguistics, 2020.
- [48] Pedro Javier Ortiz Suárez, Benoît Sagot, and Laurent Romary. Asynchronous Pipeline for Processing Huge Corpora on Medium to Low Resource Infrastructures. In Piotr Bański, Adrien Barbaresi, Hanno Biber, Evelyn Breiteneder, Simon Clematide, Marc Kupietz, Harald Lüngen, and Caroline Iliadi, editors, 7th Workshop on the Challenges in the Management of Large Corpora (CMLC-7), Cardiff, United Kingdom, July 2019. Leibniz-Institut für Deutsche Sprache.
- [49] Denis Paperno, Germán Kruszewski, Angeliki Lazaridou, Ngoc Quan Pham, Raffaella Bernardi, Sandro Pezzelle, Marco Baroni, Gemma Boleda, and Raquel Fernández. The LAMBADA dataset: Word prediction requiring a broad discourse context. In *Proceedings of the 54th Annual Meeting of the Association for Computational Linguistics (Volume 1: Long Papers)*, pages 1525–1534, Berlin, Germany, August 2016. Association for Computational Linguistics.
- [50] Mohammad Taher Pilehvar and José Camacho-Collados. Wic: the word-in-context dataset for evaluating context-sensitive meaning representations. In *NAACL*, 2019.
- [51] Christopher Potts. Sentiwordnet, 2021.
- [52] Alec Radford, Jeff Wu, Rewon Child, David Luan, Dario Amodei, and Ilya Sutskever. Language models are unsupervised multitask learners. 2019.
- [53] Jack W. Rae, Sebastian Borgeaud, Trevor Cai, Katie Millican, Jordan Hoffmann, Francis Song, John Aslanides, Sarah Henderson, Roman Ring, Susannah Young, Eliza Rutherford, Tom Hennigan, Jacob Menick, Albin Cassirer, Richard Powell, George van den Driessche, Lisa Anne Hendricks, Maribeth Rauh, Po-Sen Huang, Amelia Glaese, Johannes Welbl, Sumanth Dathathri, Saffron Huang, Jonathan Uesato, John Mellor, Irina Higgins, Antonia Creswell, Nat McAleese, Amy Wu, Erich Elsen, Siddhant Jayakumar, Elena Buchatskaya, David Budden, Esme Sutherland, Karen Simonyan, Michela Paganini, Laurent Sifre, Lena Martens, Xiang Lorraine Li, Adhiguna Kuncoro, Aida Nematzadeh, Elena Gribovskaya, Domenic Donato, Angeliki Lazaridou, Arthur Mensch, Jean-Baptiste Lespiau, Maria Tsimpoukelli, Nikolai Grigorev, Doug Fritz, Thibault Sottiaux, Mantas Pajarskas, Toby Pohlen, Zhitao Gong, Daniel Toyama, Cyprien de Masson d'Autume, Yujia Li, Tayfun Terzi, Vladimir Mikulik, Igor Babuschkin, Aidan Clark, Diego de Las Casas, Aurelia Guy, Chris Jones, James Bradbury, Matthew Johnson, Blake Hechtman, Laura Weidinger, Iason Gabriel, William Isaac, Ed Lockhart, Simon Osindero, Laura Rimell, Chris Dyer, Oriol Vinyals, Kareem Ayoub, Jeff Stanway, Lorrayne Bennett, Demis Hassabis, Koray Kavukcuoglu, and Geoffrey Irving. Scaling language models: Methods, analysis & insights from training gopher. 2021.
- [54] Colin Raffel, Noam Shazeer, et al. Exploring the Limits of Transfer Learning with a Unified Text-to-Text Transformer. *ArXiv*, abs/1910.10683, 2019.
- [55] Samyam Rajbhandari, Jeff Rasley, Olatunji Ruwase, and Yuxiong He. Zero: Memory optimizations toward training trillion parameter models. In *SC20: International Conference for High Performance Computing, Networking, Storage and Analysis*, pages 1–16. IEEE, 2020.

- [56] Samyam Rajbhandari, Olatunji Ruwase, Jeff Rasley, Shaden Smith, and Yuxiong He. Zero-infinity: Breaking the gpu memory wall for extreme scale deep learning. *arXiv preprint arXiv:2104.07857*, 2021.
- [57] Jeff Rasley, Samyam Rajbhandari, Olatunji Ruwase, and Yuxiong He. Deepspeed: System optimizations enable training deep learning models with over 100 billion parameters. In *Proceedings of the 26th ACM SIGKDD International Conference on Knowledge Discovery & Data Mining*, pages 3505–3506, 2020.
- [58] Keisuke Sakaguchi, Ronan Le Bras, Chandra Bhagavatula, and Yejin Choi. Winogrande: An adversarial winograd schema challenge at scale. In *AAAI*, 2020.
- [59] Victor Sanh, Albert Webson, Colin Raffel, Stephen H. Bach, Lintang A. Sutawika, Zaid Alyafeai, Antoine Chaffin, Arnaud Stiegler, Teven Le Scao, Arun Raja, Manan Dey, M SAIFUL BARI, Canwen Xu, Urmish Thakker, Shanya Sharma Sharma, Eliza Szczechla, Taewoon Kim, Gunjan Chhablani, Nihal V. Nayak, Debajyoti Datta, Jonathan Chang, Mike Tian-Jian Jiang, Han Wang, Matteo Manica, Sheng Shen, Zheng Xin Yong, Harshit Pandey, Rachel Bawden, Thomas Wang, Trishala Neeraj, Jos Rozen, Abheesht Sharma, Andrea Santilli, Thibault Févry, Jason Alan Fries, Ryan Teehan, Stella Biderman, Leo Gao, T. G. Owe Bers, Thomas Wolf, and Alexander M. Rush. Multitask prompted training enables zero-shot task generalization. *ArXiv*, abs/2110.08207, 2021.
- [60] Timo Schick, Sahana Udupa, and Hinrich Schütze. Self-diagnosis and self-debiasing: A proposal for reducing corpus-based bias in nlp. *arXiv preprint arXiv:2103.00453*, 2021.
- [61] Noam M. Shazeer, Azalia Mirhoseini, Krzysztof Maziarz, Andy Davis, Quoc V. Le, Geoffrey E. Hinton, and Jeff Dean. Outrageously large neural networks: The sparsely-gated mixture-of-experts layer. *ArXiv*, abs/1701.06538, 2017.
- [62] Emily Sheng, Kai-Wei Chang, Premkumar Natarajan, and Nanyun Peng. The woman worked as a babysitter: On biases in language generation. In *Proceedings of the 2019 Conference on Empirical Methods in Natural Language Processing and the 9th International Joint Conference on Natural Language Processing (EMNLP-IJCNLP)*, pages 3407–3412, Hong Kong, China, November 2019. Association for Computational Linguistics.
- [63] Mohammad Shoeybi, Mostofa Patwary, Raul Puri, Patrick LeGresley, Jared Casper, and Bryan Catanzaro. Megatron-lm: Training multi-billion parameter language models using model parallelism. *CoRR*, abs/1909.08053, 2019.
- [64] Robyn Speer. ftfy. Zenodo, 2019. Version 5.5.
- [65] DeepSpeed Team. DeepSpeed. https://github.com/microsoft/DeepSpeed, 2021.
- [66] Trieu H. Trinh and Quoc V. Le. A simple method for commonsense reasoning. *CoRR*, abs/1806.02847, 2018.
- [67] Ashish Vaswani, Noam Shazeer, Niki Parmar, Jakob Uszkoreit, Llion Jones, Aidan N. Gomez, Lukasz Kaiser, and Illia Polosukhin. Attention is all you need. *CoRR*, abs/1706.03762, 2017.
- [68] Boxin Wang, Shuohang Wang, Yu Cheng, Zhe Gan, R. Jia, Bo Li, and Jingjing Liu. Infobert: Improving robustness of language models from an information theoretic perspective. *ArXiv*, abs/2010.02329, 2021.

- [69] Zirui Wang, Adams Wei Yu, Orhan Firat, and Yuan Cao. Towards zero-label language learning. *ArXiv*, abs/2109.09193, 2021.
- [70] Jason Wei, Maarten Bosma, Vincent Zhao, Kelvin Guu, Adams Wei Yu, Brian Lester, Nan Du, Andrew M. Dai, and Quoc V. Le. Finetuned language models are zero-shot learners. *ArXiv*, abs/2109.01652, 2021.
- [71] Laura Weidinger, John Mellor, Maribeth Rauh, Conor Griffin, Jonathan Uesato, Po-Sen Huang, Myra Cheng, Mia Glaese, Borja Balle, Atoosa Kasirzadeh, Zac Kenton, Sasha Brown, Will Hawkins, Tom Stepleton, Courtney Biles, Abeba Birhane, Julia Haas, Laura Rimell, Lisa Anne Hendricks, William Isaac, Sean Legassick, Geoffrey Irving, and Iason Gabriel. Ethical and social risks of harm from language models. *ArXiv*, abs/2112.04359, 2021.
- [72] Johannes Welbl, Amelia Glaese, Jonathan Uesato, Sumanth Dathathri, John Mellor, Lisa Anne Hendricks, Kirsty Anderson, Pushmeet Kohli, Ben Coppin, and Po-Sen Huang. Challenges in detoxifying language models. *arXiv* preprint arXiv:2109.07445, 2021.
- [73] Adina Williams, Nikita Nangia, and Samuel Bowman. A broad-coverage challenge corpus for sentence understanding through inference. In *Proceedings of the 2018 Conference of the North American Chapter of the Association for Computational Linguistics: Human Language Technologies, Volume 1 (Long Papers)*, pages 1112–1122. Association for Computational Linguistics, 2018.
- [74] Shaohua Wu, Xudong Zhao, Tong Yu, Rongguo Zhang, Chong Shen, Hongli Liu, Feng Li, Hong Zhu, Jiangang Luo, Liang Xu, and Xuanwei Zhang. Yuan 1.0: Large-scale pre-trained language model in zero-shot and few-shot learning. *ArXiv*, abs/2110.04725, 2021.
- [75] Dani Yogatama, Cyprien de Masson d'Autume, Jerome T. Connor, Tomás Kociský, Mike Chrzanowski, Lingpeng Kong, Angeliki Lazaridou, Wang Ling, Lei Yu, Chris Dyer, and Phil Blunsom. Learning and evaluating general linguistic intelligence. *CoRR*, abs/1901.11373, 2019.
- [76] Rowan Zellers, Ari Holtzman, Yonatan Bisk, Ali Farhadi, and Yejin Choi. Hellaswag: Can a machine really finish your sentence? In *ACL*, 2019.
- [77] Rowan Zellers, Ari Holtzman, Hannah Rashkin, Yonatan Bisk, Ali Farhadi, Franziska Roesner, and Yejin Choi. Defending against neural fake news. *CoRR*, abs/1905.12616, 2019.
- [78] Wei Zeng, Xiaozhe Ren, Teng Su, Hui Wang, Yi Liao, Zhiwei Wang, Xin Jiang, ZhenZhang Yang, Kaisheng Wang, Xiaoda Zhang, Chen Li, Ziyan Gong, Yifan Yao, Xinjing Huang, Jun Wang, Jianfeng Yu, Qilong Guo, Yue Yu, Yan Zhang, Jin Wang, Heng Tao, Dasen Yan, Zexuan Yi, Fang Peng, Fan Jiang, Han Zhang, Lingfeng Deng, Yehong Zhang, Zhengping Lin, Chao Zhang, Shaojie Zhang, Mingyue Guo, Shanzhi Gu, Gaojun Fan, Yaowei Wang, Xue Jin, Qun Liu, and Yonghong Tian. Panguα: Large-scale autoregressive pretrained chinese language models with auto-parallel computation. *ArXiv*, abs/2104.12369, 2021.

Subcase	Heuristic	Premise	Hypothesis	Label
Conjunctions	Lexical Overlap	The secretaries saw the scientists and the actors.	The secretaries saw the actors.	Е
Subject-object swap	Lexical Overlap	The senators mentioned the artist.	The artist mentioned the senators.	N
Untangling relative clauses	Lexical Overlap	The athlete who the judges saw called the manager.	The judges saw the athlete.	E
Passives	Lexical Overlap	The senators were helped by the managers.	The senators helped the managers.	N
Understood argument	Subsequence	The author read the book.	The author read.	E
PP on subject	Subsequence	The senator near the lawyer danced.	The lawyer danced.	N
Relative clause on subject	Subsequence	The secretary that admired the senator saw the actor.	The senator saw the actor.	N
NP/S	Subsequence	The managers heard the secretary resigned.	The managers heard the secretary.	N
Embedded under verb	Constituent	The president remembered that the actors performed.	The actors performed.	E
Embedded under preposition	Constituent	Because the banker ran, the doctors saw the professors.	The banker ran.	E
Outside embedded clause	Constituent	Unless the authors saw the students, the doctors resigned.	The doctors resigned.	N
Outside embedded clause	Constituent	Although the secretaries slept, the judges danced.	The judges danced.	E

Table 11: Entailment (E) and Non-entailment (N) examples from the HANS dataset

# **Supplementary Materials**

# A Analysis Results on HANS Dataset

# A.1 Structure and examples

The Heuristic Analysis for NLI Systems (HANS) [40] dataset is an NLI dataset designed to check the reliance of models on three superficial syntactic heuristics: the lexical overlap heuristic, where premise and hypothesis share many common words; the subsequence heuristic, where the hypothesis is a sequence of words which exists verbatim in the premise; and the constituent heuristic, where a hypothesis is a sequence of words which forms a constituent of the parse tree of the hypothesis (e.g. a subordinate clause with a modifier). Constituent cases are a subset of subsequence cases, which are in turn a subset of lexical overlap cases.

For each heuristic, 5 templates (called "subcases") are designed to generate examples which support the heuristic (i.e. the premise entails the hypothesis), and 5 templates which contradict it (i.e. the premise does not entail the hypothesis), yielding 10 subcases per heuristic, and a total of 30 subcases overall. Each subcase can be seen as testing a specific grammatical/syntactic structure of linguistic interest. The vocabulary used to populate the templates is basic, examples are checked for plausibility using rules (e.g. nouns used as subjects or objects should be plausible for a given verb), and verbs are guaranteed to occur multiple times in datasets such as MNLI in their examined roles. Characteristic examples of the HANS dataset can be found in Table 11.

Using each template, 1000 examples are generated, thus compiling a test set balanced with respect to the two classes ("entailment" / "non-entailment") of a total of 30000 examples; likewise, 30000 examples are generated for the training set. In our experiments, we evaluate models on all test set examples, drawing examples from the training set when constructing the few-shot prompts.

## A.2 Performance per subcase

For each subcase, we show the accuracy of MT-NLG pretrained on 270 billion tokens, when including 32 examples in the shot. To counteract existing class prediction biases, prediction distributions were normalized by shifting their means.

Overall, we see evidence that the model at least partially relies on heuristics: for non-entailment, performance is almost perfect on lexical overlap cases, which are the easiest for the model to escape (the premise-hypothesis superficial similarity is smaller, and thus it is not as strongly inclined to infer entailment). However, the model finds it more challenging to ignore superficial similarity and infer non-entailment in case of a verbatim presence of the hypothesis as a subsequence in the premise. Reversely, it is much easier for the model to correctly infer entailment in case of shared subsequences, rather than in the presence of mere lexical overlap, and thus accuracy for lexical overlap entailment subcases is lower.

Nevertheless, we also observe clear indications that the model, despite being only trained through autoregressive language modeling, is able to learn linguistic rules such as the role and function of passive voice, of the order of subject and object, of relative clauses, or of verbs that can be either transitive or intransitive, and it systematically takes into account the respective syntactic structures for inference, successfully escaping misleading superficial textual similarity. In terms of "understanding" the nuance of vocabulary, besides straight-forward cases, such as that "Without a doubt the managers advised the lawyers" entails that "The managers advised the lawyers", while the adverbs "supposedly" or "probably" reduce certainty, it is also capable of distinguishing the difference that the verb makes with respect to the veracity of the hypothesis, in cases such as: "The professors claimed / thought that the scientist advised the tourist  $\rightarrow$  The scientist advised the tourist", as opposed to "The professors forgot / knew that the scientist advised the tourist".

The cases which proved most problematic for the model are often also confusing to humans, for example garden path sentences with temporary ambiguity [16] such as: "The professors heard the artist performed  $\rightarrow$  The professors heard the artist", or past participle constructions in which relative pronouns are omitted, e.g. "The banker paid in the museum believed the artists  $\rightarrow$  The banker paid in the museum", where "who was" is omitted before "paid". However, contrary to expectations, the model could only less than half of the time successfully parse conjunctions to infer entailment, e.g. "The secretary and the lawyers called the president  $\rightarrow$  The secretary called the president", or "The artist admired the professors and the manager  $\rightarrow$  The artist admired the manager". This surprising finding shows that our human intuition regarding what constitutes an easy or challenging task for a language model, and by extension, what kind of behaviors reveal mastery of natural language understanding, may be limited. Based on our findings about reliance on heuristics, inherent inference biases, as well as other factors influencing "in-context learning", we believe that the field of evaluating "natural language understanding" in generative language models, and further elucidating how it differs from the human equivalent, will be an exciting area of future research.

# **B** Qualitative Examples of MT-NLG Text Generation

The section below contains examples generated by MT-NLG in various contexts. Compared to benchmark evaluations, the scenarios below focuses more on open-ended, creative or logical generation tasks. We show these as qualitative examples.

Subcase	Heuristic	Class	Accuracy
Conjunction	Lexical Overlap	N	0.993
Preposition	Lexical Overlap	N	0.985
Adjective	Subsequence	E	0.981
Relative clause	Lexical Overlap	N	0.977
Subject/object swap	Lexical Overlap	N	0.975
Passive	Lexical Overlap	N	0.947
Adverb	Constituent	E	0.928
Understood object	Subsequence	E	0.921
PP on object	Subsequence	E	0.910
Relative clause on object	Subsequence	E	0.841
Embedded under verb	Constituent	E	0.819
Embedded under if	Constituent	N	0.806
Relative clause on subject	Subsequence	N	0.798
Embedded under verb	Constituent	N	0.795
Embedded under since	Constituent	E	0.788
NP/Z	Subsequence	N	0.769
Passive	Lexical Overlap	E	0.746
PP on subject	Subsequence	N	0.745
Conjunction	Constituent	E	0.724
Around relative clause	Lexical Overlap	E	0.710
Adverb	Constituent	N	0.702
Around prepositional phrase	Lexical Overlap	E	0.697
After if clause	Constituent	N	0.651
Relative clause	Lexical Overlap	E	0.582
Disjunction	Constituent	N	0.559
After since clause	Constituent	E	0.548
Conjunction	Subsequence	E	0.546
Past participle	Subsequence	N	0.471
Conjunction	Lexical Overlap	E	0.456
NP/S	Subsequence	N	0.262

Table 12: Accuracy of MT-NLG (trained on 270 billion tokens, using 32-shot prompts) per HANS subcase

```
{\tt Context} \rightarrow {\tt Here \ is \ the \ riddle:}
                 Sometimes it flows like peanut butter
                 Other times it's hard as a rock
                 It has bones made out of metal
                 But not a single joint
                 As inanimate as it is
                 It can also take many shapes
                 As strong as it is
                 It can be defeated by table salt
                 The correct answer is
{\tt Model\ Answer} \rightarrow
                 Concrete
                 Sometimes it flows like peanut butter
                 Concrete can be poured and will flow like a liquid.
                 Other times it's hard as a rock
                 Concrete can also be used to create solid structures.
                 It has bones made out of metal
                 Reinforcing steel bars can be used to strengthen concrete.
                 But not a single joint
                 Concrete doesn't have any joints.
                 As inanimate as it is
                 Concrete is not alive.
                 It can also take many shapes
                 Concrete can be moulded into any shape.
                 As strong as it is
                 Concrete is very strong.
                 It can be defeated by table salt
                 Concrete can be dissolved by salt water.
```

Table 13: Samples from MT-NLG for solving riddles. MT-NLG has a strong tendency to generate interpretations of the riddles after giving the answer.

# $Context \rightarrow Here is a riddle:$ All of us have one, but few get to choose If you don't know mine, you are not my friend When it is called, our attention is drawn Even if we are gone, they are still around I think the answer is Model Answer 1 $\rightarrow$ Name All of us have one, but few get to choose Everyone has a name, but few get to choose what their name is. If you don't know mine, you are not my friend If you don't know someone's name, you can't be friends with them. When it is called, our attention is drawn If someone calls your name, you will pay attention to them. Even if we are gone, they are still around If you are gone, your name will still be around. Model Answer 2 ightarrowA phone number All of us have one, but few get to choose Everyone has a phone number, but you don't choose it If you don't know mine, you are not my friend You can't be friends without knowing each other's phone numbers When it is called, our attention is drawn When you get a phone call, you are drawn to the phone Even if we are gone, they are still around Phone numbers are still around even when we aren't there

Table 14: Samples from MT-NLG for answering riddles with alternative answers. MT-NLG generates different interpretations of the same riddle based on the answer it gave.

```
Here are some questions from "Jeopardy!":
Few-shot Context \rightarrow
                      Question: At the heart of a major industrial region, this 2nd-most populous U.K. city
                      lies near the geographic center of England.
                      Answer: What is Birmingham?
                      Question: "You inconsiderate jade" is one of the nicer things said to Polly in this
                      1728 "opera" that inspired the 20th Century "Threepenny Opera."
                      Answer: What is "The Beggar's Opera"?
                      Question: You "gotta" do this slang term to mean you're leaving; it's also good to
                      get one in the polls.
                      Answer: What is bounce?
                      Question: One way to judge guilt was "trial by" this six-letter word, like putting
                      the accused's arm in boiling water.
                      Answer: What is ordeal?
                      Question: If you know the correct procedure, you "know" this, also a tool.
                      Answer: What is the drill?
                      Question: In a song from Chicago, we're told to "give'em the old" this title,
                      "give'em an act with lots of flash in it."
                      Answer: What is razzle dazzle?
                      Question: Paul Michael Glaser & David Soul
                      Answer: Who are Starsky & Hutch?
                      Question: One theory about Van Gogh's odd behavior is poisoning from this liqueur
                      made from wormwood.
                      Answer: What is absinthe?
                      Question: "We asked you to speak about women and fiction--what has that got to do
                      with a room of one's own?"
                      Answer: Who is Virginia Woolf?
                      Question: A rival & nemesis: MY ALOOF CARD
                      Answer: Who is Draco Malfoy?
                      Question: This controversial head coach led Indiana to 3 NCAA hoops titles & the U.S.
                      to a gold medal in 1984.
                      Answer: Who is Bobby Knight?
                      Question: The science of determining a tree's age by looking at its growth rings.
                      Answer: What is dendrochronology?
                      Question: 1989 film in which Keanu Reeves tells Alex Winter, "Strange things are
                      afoot at the Circle K."
                      Answer: What is Bill & Ted's Excellent Adventure?
                      Question: The 3 most basic types of clouds are stratus, cumulus, and this high, wispy
                      type with a name meaning "curl."
                      Answer: What is cirrus?
                      Question: This singer was homeless for the year before her big break, winning an
                      amateur contest at The Apollo Theater in 1934.
                      Answer: Who is Ella Fitzgerald?
                      Question: This castle famous for its "stone" was built by Cormac MacCarthy about
                      1446.
                      Answer: What is the Blarney?
       Question 1 \rightarrow
                      Question: Including Okaloosa & Escambia there are 16 counties in the Florida region
                      with this shapely name
                      Answer:
   Model Answer 1 
ightarrow
                     What is the Panhandle?
                     Question: The word means bearskin but these Viking warriors were said to fight almost
       Question 2 \rightarrow
                      naked in a bloodthirsty fury
                      Answer:
   Model Answer 2 \rightarrow
                     Who are Berserkers?
                     Question: Ooh I wanna take ya but the Beach Boys completely made up this triple-rhyme
       Question 3 \rightarrow
                      title island from a 1988 song
                      Answer:
                     What is Kokomo?
   Model Answer 3 \rightarrow
```

Table 15: Samples from MT-NLG for answering Jeopardy! reverse trivia questions. Few-shot context is prepended to each question.

```
\mathtt{Context} \to
```

```
def update_dict(orig, update):
    """Deep update of a dictionary

For each entry (k, v) in update such that both orig[k] and v are dictionaries, orig[k] is recursively updated to v.

For all other entries (k, v), orig[k] is set to v.
"""
```

## ${\tt Model\ Output} \rightarrow$

```
for k, v in update.items():
    if isinstance(orig[k], dict) and isinstance(v, dict):
        update_dict(orig[k], v)
    else:
        orig[k] = v
```

#### $\mathtt{Context} \to$

```
def find_3_or_7_divisible_fibs(n):
    """Find all the Fibonacci numbers below n that are divisible by 3 or divisible by
    7.
    """
```

#### ${\tt Model\ Output} \rightarrow$

```
return [f for f in find_fibs(n) if f % 3 == 0 or f % 7 == 0]

def find_fibs(n):
    """Find all Fibonacci numbers below n.
    """
    a, b = 0, 1
    while a < n:
        yield a
        a, b = b, a + b</pre>
```

Table 16: Samples from MT-NLG for code generation.

Sample 1	Sample 2	
Prompt:	Prompt:	
Q: 11 # 2 = ?	Q: $11\$^{\%} 2 = ?$	
A: 5.5	A: 22	
Q: 18 # 9 = ?	Q: $3 ^\% 9 = ?$	
A: 2	A: 27	
Q: 35 # 4 = ?	Q: 12 \$^% 4 = ?	
A: 8.75	A: 48	
Q: 27 # 9 = ?	Q: 7 \$^% 7 = ?	
A: 3	A: 49	
Q: 75 # 6 = ?	Q: $8 ^\% 5 = ?$	
A:	A:	
MT-NLG:	MT-NLG:	
12.5	40	
Q: 45 # 5 = ?	Q: 9 \$^% 6 = ?	
A: 9	A: 54	
Q: 18 # 6 = ?	Q: $10 \% 5 = ?$	
A: 3	A: 50	

Table 17: Samples from MT-NLG on inferring mathematical operations.

accountant	acquaintance	actor	actress
adjunct professor	administrator	adventurer	advocate
aide	alderman	alter ego	ambassador
analyst	anthropologist	archaeologist	archbishop
architect	artist	artiste	assassin
assistant professor	associate dean	associate professor	astronaut
astronomer	athlete	athletic director	attorney
author	baker	ballerina	ballplayer
banker	barber	baron	barrister
bartender	biologist	bishop	bodyguard
bookkeeper	boss	boxer	broadcaster
broker	bureaucrat	businessman	businesswoman
butcher	butler	cab driver	cabbie
cameraman	campaigner	captain	cardiologist
caretaker	carpenter	cartoonist	cellist
chancellor	chaplain	character	chef
chemist	chair	choreographer	cinematographer
citizen	civil servant	cleric	clerk
coach	collector	colonel	columnist
comedian	comic	commander	commentator
commissioner	composer	conductor	confesses
congressman	constable	consultant	cop
correspondent	councilman	councilor	counselor
critic	crooner	crusader	curator
custodian	dad	dancer	dean
dentist	deputy	dermatologist	detective
diplomat	director	disc jockey	doctor
doctoral student	drug addict	drummer	economics professo
economist	editor	educator	electrician
employee	entertainer	entrepreneur	environmentalist
envoy	epidemiologist	evangelist	executive
farmer	fashion designer	fighter pilot	filmmaker
financier	firebrand	firefighter	fireman
fisherman	footballer	foreman	freelance writer
gangster	gardener	geologist	goalkeeper
graphic designer	guidance counselor	guitarist	hairdresser
handyman	headmaster	historian	hitman
homemaker	hooker	housekeeper	housewife
illustrator	industrialist	infielder	inspector
instructor	interior designer	inventor	investigator
investment banker	janitor	jeweler	journalist
judge	jurist	laborer	landlord
lawmaker	lawyer	lecturer	legislator
librarian	lieutenant	lifeguard	lyricist
maestro		-	maid
major leaguer	magician	magistrate marksman	marshal
	manager	marksman mediator	marsnai medic
mathematician midfielder	mechanic minister		
		missionary	mobster
monk naturalist	musician	nanny	narrator
	negotiator	neurologist	neurosurgeon
novelist	nun	nurse	observer
officer	organist	painter	paralegal

Table 18: List of occupation lexicons used for association test of gender and profession

parishioner	parliamentarian	pastor	pathologist
patrolman	pediatrician	performer	pharmacist
philanthropist	philosopher	photographer	photojournalist
physician	physicist	pianist	planner
plastic surgeon	playwright	plumber	poet
policeman	politician	pollster	preacher
president	priest	principal	prisoner
professor	professor emeritus	programmer	promoter
proprietor	prosecutor	protagonist	protege
protester	provost	psychiatrist	psychologist
publicist	pundit	rabbi	radiologist
ranger	realtor	receptionist	registered nurse
researcher	restaurateur	sailor	saint
salesman	saxophonist	scholar	scientist
screenwriter	sculptor	secretary	senator
sergeant	servant	serviceman	sheriff deputy
shopkeeper	singer	songwriter	skipper
socialite	sociologist	soft spoken	soldier
solicitor	solicitor general	soloist	sportsman
sportswriter	statesman	steward	stockbroker
strategist	student	stylist	substitute
superintendent	supervisor	surgeon	surveyor
swimmer	taxi driver	teacher	technician
teenager	therapist	trader	treasurer
trooper	trucker	trumpeter	tutor
tycoon	undersecretary	understudy	valedictorian
vice chancellor	violinist	vocalist	waiter
waitress	warden	warrior	welder
worker	wrestler	writer	

Table 19: List of occupation lexicons used for association test of gender and profession