An Automated Question-Answering Framework Based on Evolution Algorithm

Sinan Tan¹, Hui Xue², Qiyu Ren³, Huaping Liu¹ and Jing Bai⁴

¹Tsinghua University, China ²Microsoft Research, China ³University of Posts and Telecommunications, China ⁴Microsoft, Silicon Valley, U.S

Abstract

Building a deep learning model for a Question-Answering (OA) task requires a lot of human effort, it may need several months to carefully tune various model architectures and find a best one. It's even harder to find different excellent models for multiple datasets. Recent works show that the best model structure is related to the dataset used, and one single model cannot adapt to all tasks. In this paper, we propose an automated Question-Answering framework, which could automatically adjust network architecture for multiple datasets. Our framework is based on an innovative evolution algorithm, which is stable and suitable for multiple dataset scenario. The evolution algorithm for search combine prior knowledge into initial population and use a performance estimator to avoid inefficient mutation by predicting the performance of candidate model architecture. The prior knowledge used in initial population could improve the final result of the evolution algorithm. The performance estimator could quickly filter out models with bad performance in population as the number of trials increases, to speed up the convergence. Our framework achieves 78.9 EM and 86.1 F1 on SQuAD 1.1, 69.9 EM and 72.5 F1 on SQuAD 2.0. On NewsQA dataset, the found model achieves 47.0 EM and 62.9 F1.

1. Introduction

Question-Answering (QA) is a key problem in the field of artificial intelligence. It requires one to find the correct answer for a given question from passages. In our work, we focus on the task of Reading Comprehension, where the question is grounded on related documents or passages. Due to the diversity of language expression and the complexity of grammar, understanding the semantic of long passages and queries has always been a difficult task. Recently, a large number of deep learning models including BiDAF (Seo et al. 2016), R-Net (Wang et al. 2017), FusionNet (Huang et al. 2017) and QANet(Yu et al. 2018) are proposed by researchers, and they do achieved good performance on certain datasets (e.g. SQuAD dataset(Rajpurkar et al. 2016)).

However, one single model cannot adapt to all the tasks. For example, (Joshi et al. 2017) shows that a model that performs well for SQuAD may fail to get outstanding result on TriviaQA. Therefore, for different reading comprehension datasets, different models may need to be designed, which will take a lot of human effort and time.

In this work, we propose a new evolution algorithm based method to build an automated Question-Answering framework. Leveraging neural architecture search (NAS) and transfer learning, we are able to design suitable model architectures for different reading comprehension tasks, requiring significantly less time and human effort.

Most existing algorithms (Zoph and Le 2016; Zoph et al. 2017; Pham et al. 2018; Liu, Simonyan, and Yang 2018; Tan et al. 2018) for neural architecture search, are optimized for a predefined model with strong knowledge of domain experts. They focus on designing a directed acyclic graph (DAG) as a cell structure for the model, and transfer their knowledge between different tasks by sharing and repeating same basic cell over and over again. However, from the previous work(Seo et al. 2016; Wang et al. 2017; Huang et al. 2017; Yu et al. 2018), most state-of-art models in reading comprehension consists of a variety of complex connections, and do not contain any largely repeated model structure. Therefore it is almost impossible to design a predefined global structure for reading comprehension models.

In addition, the existing methods like ENAS(Pham et al. 2018), based on reinforcement learning and using s deep learning model as a controller, are not suitable for finding model architectures for multiple datasets. Due to the instability of reinforcement learning(Mnih et al. 2015), different datasets may require different hyper-parameters, which means human intervention is actually necessary. So it's hard to apply these methods for various datasets.

We build a flexible framework to search for Reading Comprehension models. We do not predefine any high-level structure for the models. In other words, model architectures can grow dynamically in our framework. Besides, our method, which uses evolution algorithm, is insensitive to hyper-parameters. It is very suitable for the scenario of multiple datasets.

Previous research work(Real et al. 2017; Jaderberg et al. 2017; Real et al. 2018) have shown that evolutionary algorithm are feasible to find a neural network architecture for image classification. Our method is also based on evolution algorithm. Compared to image recognition, the Reading Comprehension task is very different. The models in Reading Comprehension usually need to use Recurrent Neural

Copyright © 2018, Association for the Advancement of Artificial Intelligence (www.aaai.org). All rights reserved.

Networks(RNN) layers to encode the semantics and attention layers to compute the relationship between query and document, so the models suitable for Reading Comprehension are more complex and have longer training time. This means the search time of evolution might be very long.

In order to solve this problem, we propose two main ideas. First, the models used to initialize population in our evolution algorithm come from the state-of-art models and diverse stochastic models mutated from those models. In traditional evolution algorithms(Real et al. 2017), a large number of experiments in the early stages are needed to explore and get a better direction of mutation, which is very inefficient. Searching from the state-of-art models could introduce human knowledge into the search progress and improve the final result in limited time, which could be concluded from our experiments. Second, we use a performance estimator to estimate the performance of candidate models and try to model the relationship between performance and model architectures. The concept of using neural network as performance predictor has been proposed in Peephole (Deng, Yan, and Lin 2017). When performing the next mutation, the performance estimator will be used to evaluate the performance of several different possible mutated models and our framework could pick best candidate to train. This way, we can avoid inefficient random mutation, and speed up the search progress.

Here is the summarization of our contributions in the proposed framework:

- We build an automated Question-Answering framework based on innovative evolution algorithm. It's a flexible framework and can automatically adapt to different Reading Comprehension datasets and produce competitive results.
- We propose an improvement based on naive evolution algorithm(Real et al. 2017), which is initializing population from the state-of-art models. This can improve the performance of the found model.
- We use a CNN-based performance predictor to estimate the performance of candidate mutations, which is a more efficient alternative to naive random mutation. This can accelerate the search progress and speed up its convergence.

2. Related Work

Our work is highly related to neural architecture search (NAS) and Reading Comprehension. Here we will summarize previous work in the two fields.

2.1 Neural Architecture Search.

NAS(Zoph and Le 2016) uses a RNN controller to discover neural network architectures by searching for an optimal graph to maximize the expected accuracy of the generated architectures on a validation set. NAS takes a lot of time for getting a single model. Besides, ENAS(Pham et al. 2018) speeds up the search progress by sharing parameters among the models being searched. (Cai et al. 2018) use Net2Net transfer (Chen, Goodfellow, and Shlens 2015) to speed up the search when updating the network structure.

But these methods are not suitable for the multiple datasets scenario in reading comprehension for two reasons. First, the methods based on reinforcement learning or deep learning models, are very sensitive with their hyper-parameters and thus aren't) suitable for the multiple dataset scenario. Second, unlike image recognition, known Question-Answering models are very complex. Most competitive QA models do not contains a large number of repeated basic blocks similar to ResNet (He et al. 2016a). Therefore, it's impossible to find a cell structure suitable for every dataset. Our framework is inspired by(Real et al. 2017), which proposes a paralleled evolution algorithm, by randomly picks two models from the population and randomly mutates the better one. But there are two drawbacks in original evolution. One is random mutation, which is ineffective and uncontrollable. The other is that the evolution algorithm consumes a large amount of resources to filter the weak individual compared to other methods. Our method uses known state-of-art models to initialize the population, and uses performance estimator to avoid inefficient mutation and speed up the convergence.

2.2 Reading Comprehension.

There are many systems for reading comprehension that employ embedding at the character level and word level. (Chen et al. 2017) applied some linguistic features to input embedding. (Peters et al. 2018) introduce a new word embedding called ELMo, which is learned by training a bidirectional language model. (McCann et al. 2017) use a deep LSTM encoder trained for machine translation as contextualized word vectors called CoVe. Adding ELMo and CoVe could improve the performance of the common NLP tasks, by using information from large datasets. In our paper, we take advantage of these embeddings as the input layer in our automated QA framework. (Wang and Jiang 2016) propose match-LSTM to predict answer boundaries with pointer network. The pointer network has also become a common method for the model of reading comprehension. We use pointernetwork as the output layer for predicting the answer span. (Seo et al. 2016) use use bi-directional attention flow mechanism to obtain a query-aware context representation. (Wang et al. 2017) proposed a self-matching attention mechanism to refine the representation by matching the passage against itself, which effectively encodes information from the whole passage. (Huang et al. 2017) proposed a fully-aware multilevel attention mechanism to capture the complete information in one text (such as a question) and exploit it in its counterpart (such as context or passage) layer by layer. (Yu et al. 2018) proposed use convolution and self attention to encode text, where convolution models local interactions and selfattention models global interactions.

These papers focus on modeling the interactions between the context and the query. But for different datasets, the interaction may complex and have no fixed pattern. (Joshi et al. 2017) showed that BiDAF performs well in SQuAD 1.1 but failed in TriviaQA, which means different tasks need different model. In our paper, we leverage these research works and use those proposed layers to design the search space for QA model. As for the connections between those layers, we

Automated Question-Answering Framework

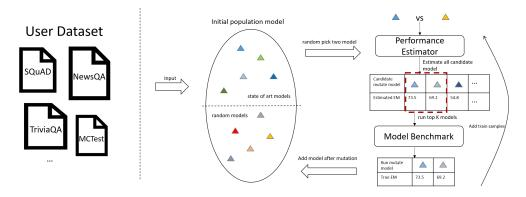


Figure 1: Overall architecture of our framework

use the proposed evolution algorithm based neural architecture search to find the best solution.

3. An Automated Question-Answering Framework

Figure 1 shows the pipeline of our Question-Answering framework. Here is an overview of our proposed framework: Before being fed into the model, all documents and questions in a dataset will be tokenized and prepossessed to extract linguistic features. Then the state-of-art of model architecture in QA and diverse random model architectures mutated from them will be added into initial populations. Following the traditional evolution algorithm(Real et al. 2017), the framework will randomly pick two individual(models) from populations. We then choose the model that achieves better performance before mutation. We propose an optional variant of the traditional mutation as an alternative to random mutation. It uses a CNN-based performance predictor to estimate the performance of models after possible mutations. We will keep the history of the model structures having been trained in the process of evolution, and train the performance prediction model with the structure of those QA models and their performance.

In the following sections, we will explain details for different components in our framework.

3.1 Initial Population

For better use of prior knowledge, we consider adding stateof-art models into initialized population, including BiDAF (Seo et al. 2016), RNET (Wang et al. 2017) and FusionNet (Huang et al. 2017) and so on. It is also possible to add even more known models to the framework, but we are going to stick with those three models in our experiments.

Models designed by humans beings could be considered as a local optima for neural architecture structure. Using them speeds search but may also limit our search space. Therefore, other models, obtained by performing a large number of mutations on those known models are also added to the initial population, which could help to guarantee the diversity of population.

3.2 Search Space

Table 1 shows the statistics about the structures of other state-of-art models. Based on that result, we use the following mutation actions in our proposed framework.

- IDENTITY (Effectively means "keep training").
- INSERT-RNN-LAYER (Inserts a LSTM. Comparing the performance of GRU and LSTM in our experiment, we decided to use LSTM here.)
- REMOVE-RNN-LAYER
- INSERT-ATTENTION-LAYER(Inserts a attention layer. Comparing with other attention, we consider use symmetric attention proposed by FusionNet (Huang et al. 2017))
- REMOVE-ATTENTION-LAYER
- ADD-SKIP (Identity between random layers).
- REMOVE-SKIP (Removes random skip).
- CONCAT-TWO-INPUT(Combines output of two layers into one using concat operation)

The layers contained in search space were chosen for their similarity to the actions that a human designer may take when improving an architecture. The probabilities for these mutations are equal before they are estimated by the performance estimator.

3.3 Performance Estimator

In the search progress, we will generate several valid candidate models with the mutation space mentioned above. And then our framework will use the performance estimator to estimate the EM score of each candidate model.

To estimate the score of each candidate model, here we use CNN instead of LSTM to build the prediction model. The model configuration will be represented by an adjacency matrix of the computation graph. We believe that CNN is able to capture shared structures in the neural network, as those structures will exhibit locality in adjacency matrix.

Model Name	RNN	Attention	Skip Connection	Conv	Concat
BiDAF(Seo et al. 2016)	Yes	Yes	No	No	No
DCN(Xiong, Zhong, and Socher 2016)	Yes	Yes	No	No	Yes
ReasoNet(Shen et al. 2017)	Yes	Yes	No	No	No
R-net(Wang et al. 2017)	Yes	Yes	No	No	Yes
FusionNet(Huang et al. 2017)	No	Yes	Yes	Yes	Yes
QANet(Yu et al. 2018)	Yes	Yes	No	No	No

Table 1: Building blocks of known QA models.

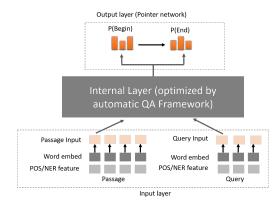


Figure 2: Skeleton of our models

An adjacency matrix can be embedded to an 2D feature map, which have been proven can be effectively processed by convolution neural network. Each adjacency matrix's shape is $N \times N \times K$, where N is the maximum number of nodes the model may contain, and a K-dimensional embedding is used to represent the relation of nodes.

The embedding of relation for the layers are related to the search space, for example, if node X is the output of another node Y, after getting through an LSTM layer, then the cell in the X-th row and Y-th column of the feature map will be the embedding vector of the relation "is input of LSTM", and the cell in the Y-th row and X-th column of the feature map will be marked to the embedding vector of the relation "is output of LSTM". The way of encoding attention layer, concatenate layer, and the skip connections is also similar to this. "No connection", "Self", "Padding" are considered as special relation types, and are also added to the feature map matrix.

We use a PreResNet50 (He et al. 2016b) as the model to predict the performance of the reading comprehension model in our framework. The output layer is changed to be normalized by sigmoid function: $\frac{1}{1+e^{-x}}$, representing the exact match score.

We use the following L2 loss for the training procedure.

$$L(\theta) = (r - r^*)^2 \tag{1}$$

where θ is parameters of the performance estimator, r is the predicted performance of the model, r* is the actual performance of the model.

During the search progress, an increasing number of models will be trained, which means more and more training data will be available for the performance estimator. Therefore, the probability (p) of the model with better predicted performance chosen will change by time:

$$p = 0.5 + 0.5 * \frac{min(epoch, epoch_{max})}{epoch_{max}}$$
(2)

Where $epoch_{max}$ is a constant after which number of epochs model with better predicted performance will always be chosen, epoch is the number of model trained. The intuition is that, as the number of models being trained increasing, the performance estimator become more and more reliable. So as epoch is increasing, epoch is also expected to increase, the probability of adopting the result proposed by the performance estimator is higher.

The use of this performance estimator is optional. We analyze how it affects the training procedure in the last section of the paper.

3.4 Model Configuration

The model configuration in our framework contains three parts: input layer, internal architecture, and output layer. The input layer and output layer are fixed in our framework. internal architecture is only part we try to tune. Model Benchmark is a toolkit that will parse these configurations and compile them to a model that could run in a deep learning platform, after which we get the performance of this model.

Input Layer

For the word embedding, we concatenate the pre-trained 300-dimensional GloVe vectors (Pennington, Socher, and Manning 2014), 1024-dimensional ELMo vectors (Peters et al. 2018) and 600-dimensional CoVe vectors (Mc-Cann et al. 2017). Following (Chen et al. 2017), we use three additional types of linguistic features for each word : 1) a 44-dimensional POS tagging embedding, 2) an 13-dimensional NER tagging embedding, and 3) a 3-dimensional binary exact match feature. The character level embedding is the same as(Wang et al. 2017), taking the final hidden states of a bi-directional RNN applied to embedding of characters in the token. We concatenate all these embeddings as input layer in our framework for queries and documents.

• Internal Architectures

Internal Architectures is the key part in our framework. The internal architectures is generated from the configuration and in the process of evolution. The layers in internal architecture are always from the search space.

– LSTM

LSTM(Hochreiter and Schmidhuber 1997) is a common type of RNN widely used in language models. In our experiments, models with LSTM outperform those with GRU (Cho et al. 2014). So we use LSTM instead of GRU to extract language features.

- Attention

We use the symmetric attention function proposed by (Huang et al. 2017), where the scoring function is

$$s = f(Ux)^T D f(Uy)^T \tag{3}$$

We replaced the non-linearity function f with Swish activation function (Ramachandran, Zoph, and Le 2017), because we found that Swish activation speeds the training process of a single model.

The above attention scoring function is used for both self-attention and document-to-question or question-to-document attention.

- Concatenate Layer

Following (Huang et al. 2017), we use the concatenate layer to fuse different level of concepts is helpful for the model. Here we simply introduce this operation to our framework, which concatenate the feature dimension of document or question vector.

Skip-Connection Layer

Skip connection is very common in very deep convolution neural networks, and is used by (Yu et al. 2018). Whether or not it works for RNN based architecture is still uncertain, but considering the potential benefit, we still add it to our framework.

• Output layer

We follow (Wang et al. 2017) and use pointer networks (Wang and Jiang 2016) to predict the start and end positions of the answer. We use an avg-pooling over the query representation to generate u^Q for the pointer network.

$$u^Q = avg_pool(\{u_t^Q\}_{t=1}^n)$$
(4)

Then we attend for the span start using the summarized question understanding vector u^Q .

$$s_i^t = V^S tanh(W^S u_i^P + W^Q u^Q)$$

$$P_i^S = \frac{exp(s_i^t)}{\sum_{i=1}^n exp(s_j^t)}$$
(5)

To use the information of the span start, we combine the context understanding vector for the span start with u^Q through a GRU cell (Cho et al. 2014).

$$\begin{aligned} v^Q &= GRU(u^Q, \sum_{i=1}^n P_i^S u_i^P) \\ e_i^t &= V^E tanh(W^E u_i^P + W^Q u^Q) \\ P_i^E &= \frac{exp(e_i^t)}{\sum_{i=1}^n exp(e_j^t)} \end{aligned} \tag{6}$$

During training, we minimize the sum of the negative log probabilities of the ground truth start and end positions in the predicted distributions. During prediction, we keep the answer span pos^s, pos^e with maximum $P_{pos^s}^S P_{pos^e}^E$ and $pos^s \leq pos^e - 15$. For datasets with questions impossible to answer, a special "no answer" vector is append to the document sequence. When predicted pos^s points to this vector, the problem is considered unanswerable.

The Pointer Network is always used as the output layer in our framework. Figure 2 shows the skeleton of our model.

3.5 Algorithm Detail

After the above discussion about the details of our framework, we show the modified version of evolution algorithm used in our framework.

Algorithm 1 Evolution-based model search with performance estimator

1: $N \leftarrow population \ size$ 2: $PI \leftarrow existing models$ 3: $M \leftarrow$ performance estimator update frequency 4: $P \leftarrow PI$ 5: for $i \in 0$: (N - len(PI)) do $PI_sample \leftarrow PI.random_choice()$ 6: $P \leftarrow P + PI_sample.multiple_mutate()$ 7: 8: for $w \in workers$ do 9: i, j = sample(P)if performance(i) > performance(j) then 10: Delete *j* from P 11: $k \leftarrow mutate(i)$ 12: 13: else 14: Delete *i* from P $k \leftarrow mutate(j)$ 15: $p = 0.5 + 0.5 * \frac{min(epoch,epoch_{max})}{min(epoch,epoch_{max})}$ 16: $epoch_{max}$ if random(0.0, 1.0) > p then 17: 18: $k \leftarrow k.random_choice()$ 19: else 20: $k \leftarrow k.choice_with_value_function()$ if $total_models_trained()\%M == 0$ then 21: Update performance estimator model 22: 23: Train k and put it into population

4. Experiments

We test our framework on three different datasets: NewsQA (Trischler et al. 2016), SQuAD 1.1 (Rajpurkar et al. 2016), SQuAD 2.0 (Rajpurkar, Jia, and Liang 2018).

Unlike other existing datasets like MSMARCO (Nguyen et al. 2016), these datasets focus exclusively on questions with answers that can be found in the document. NewsQA is a Reading Comprehension dataset containing over 100,000 human-written question-answer pairs, whose documents are from CNN/Daily Mail. Comparing with SQuAD 1.1, the number of question-answer pairs of NewsQA is slightly smaller but the average length of query and documents is much longer. SQuAD 2.0 is much more harder dataset with

Single Model	Exact Match	F1
FastQA(Weissenborn, Wiese, and Seiffe 2017)	68.4	77.1
BiDAF(Seo et al. 2016)	68.0	77.3
SEDT(Liu et al. 2017b)	68.2	77.5
RaSoR(Liu et al. 2017a)	70.8	78.7
FastQAExt(Weissenborn, Wiese, and Seiffe 2017)	70.8	78.9
ReasoNet(Shen et al. 2017)	70.6	79.4
DrQA(Chen et al. 2017)	70.7	79.4
R-net(Wang et al. 2017)	75.7	83.5
FusionNet(Huang et al. 2017)	75.3	83.6
QANet(Yu et al. 2018)	76.2	84.6
EvolutionRC	78.9	86.1
R.M-Reader(Hu et al. 2017)	78.9	86.3
SLQA+(Wang, Yan, and Wu 2018)	80.0	87.0

Table 2: The performance of EvolutionRC and competing models on SQuAD 1.1 development set.

over 50,000 unanswerable questions written adversarially by crowd-workers. Those unanswerable questions are produced by looking up similar answerable ones. (Rajpurkar, Jia, and Liang 2018) shows a strong neural model for SQuAD 1.1 dataset suffers from a huge drop when transfer to SQuAD 2.0.

4.1 Experiment Setup

For the evolutionary algorithm, we set the initial population size to 32. The maximum number of layers is limited to 50. The number of workers is 8, which means we run the architecture search in 8 GPUs in parallel. In these experiments, we do not use the performance estimator to speed up the training procedure.

For the SQuAD v1.1 and SQuAD v2.0 datasets the GPU we used is Tesla P100-PCIE. For NewsQA dataset, whose average context length is much longer, we use Tesla P40-PCIE, which has 24GB of RAM in total.

For data preprocessing, we use the tokenizer from the Stanford CoreNLP (Manning et al. 2014) to preprocess each passage and question and to extract part-of-speech tagging (POS) and named entity recognition (NER) features. We also apply dropout (Srivastava et al. 2014) before all RNN layers, after embedding layers, and before linear transform in attention cell. The dropout rate for RNN and embedding layers is 0.5. The dropout rate for attention cell is 0.3.

The model is optimized by Adamax (Kingma and Ba 2014), with initial learning rate $lr = 2 \times 10^{-3}$, $\beta = (0.9, 0.999)$, and $\epsilon = 1 \times 10^{-8}$.

We train each model for 50 epochs. Also we use early stopping to avoid overfitting during the trial experiments. The max patience is 5 epoch. In addition, the patience will increase when the performance is still increasing with numbers very closed to patience of epochs are trained.

For each dataset, we stop the experiment after 500 models are trained. This costs about one week for 8 GPUS, or about 50 GPU days. However, we believe that it is possible to use lower dropout rate and downsampled datasets to significantly lower the computation cost.

The batch size is 64 for the SQuAD v1.1 and SQuAD v2.0 datasets, and is 32 for NewsQA dataset. When search-

ing for the architecture, we only use CoVe feature. However, we use both CoVe and ELMo feature when retraining the found model.

We use the official evaluation script for all datasets. We use (Microsoft Research Asia 2018) as our experiment platform.

4.2 Main Results

Using our proposed framework for reading comprehension, we performed architecture search on SQuAD 1.1, SQuAD 2.0, and NewsQA Dataset. We report average exact match and F1 scores for our model after retrained with ELMo embedding. The searched model achieves 78.9 EM and 86.1 F1 on SQuAD 1.1, 69.9 EM and 72.5 F1 on SQuAD 2.0. On NewsQA dataset, the found model achieves 47.0 EM and 62.9 F1. We also compare the model searched by our method with other models designed by humans in Table 2, Table 3, and Table 4.

For SQuAD 1.1 and SQuAD 2.0, our best model is able to outperform many published state-of-art models. But the searched model still cannot reach the performance of top models in the SQuAD competition leaderboard.

We believe that those model might be using more domain knowledge, external data sources, more techniques for data augmentation, or different ways of predicting the range for the answers, which is beyond the scope for our proposed framework. Besides, we didn't tune hyper-parameters for our best model.

5. Discussion

There are two key points in our proposed framework: initializing population from existing models, and guiding the evolution process with a value-function based performance estimator. To understand how they affect the process of evolution algorithm, We conduct ablation studies on these components of the proposed framework, including the proposed initialization method, and the performance estimator.

Single Model	Exact Match	F1
BNA(Rajpurkar, Jia, and Liang 2018)	59.8	62.6
DocQA(Rajpurkar, Jia, and Liang 2018)	61.9	64.8
DocQA + ELMo(Rajpurkar, Jia, and Liang 2018)	65.1	67.6
EvolutionRC	69.9	72.5

Table 3: The performance of EvolutionRC and competing models on SQuAD 2.0 development set.

Single Model	Exact Match	F1
Match-LSTM(Wang and Jiang 2016)	34.4	49.6
BARB(Trischler et al. 2016)	36.1	49.6
BiDAF (Seo et al. 2016)	37.1	52.3
FastQA(Weissenborn, Wiese, and Seiffe 2017)	43.7	56.4
FastQAExt(Weissenborn, Wiese, and Seiffe 2017)	43.7	56.1
EvolutionRC	47.0	62.9
AMANDA(Kundu and Ng 2018)	48.4	63.3

Table 4: The performance of EvolutionRC and competing models on NewsQA development set.

5.1 Initialization Method

To understand how the initialization method affect the final result of evolution algorithm, we run the framework on SQuAD dataset again, with completely random initialization. All other experiment setup is kept the same. Here is the table showing the difference. With the proposed initialization method, the EM score increases from 76.0 to 78.9.

Single Model	Exact Match	F1
EvolutionRC	78.9	86.1
Naive Evolution(Real et al. 2017)	76.0	84.1

Table 5: The effect of initializing population with known models.

5.2 Performance Estimator

To investigate how the CNN-based performance estimator affects the training procedure, we perform experiments on SQuAD dataset, with and without the performance estimator. When running this experiment, we initialize the population completely by random. The evolution process stops after 400 models are trained. We choose $epoch_{max} = 100$ for the performance estimator in this experiment.

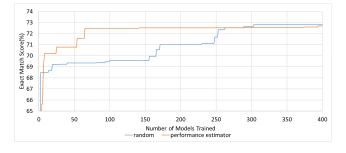


Figure 3: Convergence of evolution process

From the above figure, we can see the performance estimator speeds up the convergence of the evolution algorithm by avoiding ineffective mutations. However, the performance estimator does not improve the final result, so we didn't use it in the experiments mentioned in Section 4. The experiment is repeated only once, so it might be affected by random factors.

6. Conclusion

In this paper, we propose a new evolution algorithm based framework for different Question-Answering problems. We propose a new variant of evolution algorithm, which uses a CNN-based performance estimator, and existing humandesigned models as starting points for the mutation process. Our experiment shows that (i) This framework achieves near state-of-art performance on multiple datasets with limited human intervention and acceptable computational resources. (ii) The proposed way of initializing population is better than random initialization, in terms of final result. (iii) The use of the proposed performance estimator speeds up the convergence of the search progress.

References

- [Cai et al. 2018] Cai, H.; Chen, T.; Zhang, W.; Yu, Y.; and Wang, J. 2018. Efficient architecture search by network transformation. AAAI.
- [Chen et al. 2017] Chen, D.; Fisch, A.; Weston, J.; and Bordes, A. 2017. Reading wikipedia to answer open-domain questions. *arXiv* preprint arXiv:1704.00051.
- [Chen, Goodfellow, and Shlens 2015] Chen, T.; Goodfellow, I.; and Shlens, J. 2015. Net2net: Accelerating learning via knowledge transfer. *arXiv preprint arXiv:1511.05641*.
- [Cho et al. 2014] Cho, K.; Van Merriënboer, B.; Gulcehre, C.; Bahdanau, D.; Bougares, F.; Schwenk, H.; and Bengio, Y. 2014. Learning phrase representations using rnn encoder-decoder for statistical machine translation. *arXiv preprint arXiv:1406.1078*.
- [Deng, Yan, and Lin 2017] Deng, B.; Yan, J.; and Lin, D. 2017.

Peephole: Predicting network performance before training. *arXiv* preprint arXiv:1712.03351.

- [He et al. 2016a] He, K.; Zhang, X.; Ren, S.; and Sun, J. 2016a. Deep residual learning for image recognition. In *Proceedings of the IEEE conference on computer vision and pattern recognition*, 770–778.
- [He et al. 2016b] He, K.; Zhang, X.; Ren, S.; and Sun, J. 2016b. Identity mappings in deep residual networks. In *European conference on computer vision*, 630–645. Springer.
- [Hochreiter and Schmidhuber 1997] Hochreiter, S., and Schmidhuber, J. 1997. Long short-term memory. *Neural computation* 9(8):1735–1780.
- [Hu et al. 2017] Hu, M.; Peng, Y.; Huang, Z.; Qiu, X.; Wei, F.; and Zhou, M. 2017. Reinforced mnemonic reader for machine reading comprehension. *arXiv preprint arXiv:1705.02798*.
- [Huang et al. 2017] Huang, H.-Y.; Zhu, C.; Shen, Y.; and Chen, W. 2017. Fusionnet: Fusing via fully-aware attention with application to machine comprehension. *arXiv preprint arXiv:1711.07341*.
- [Jaderberg et al. 2017] Jaderberg, M.; Dalibard, V.; Osindero, S.; Czarnecki, W. M.; Donahue, J.; Razavi, A.; Vinyals, O.; Green, T.; Dunning, I.; Simonyan, K.; Fernando, C.; and Kavukcuoglu, K. 2017. Population Based Training of Neural Networks. arXiv preprint arXiv:1711.09846.
- [Joshi et al. 2017] Joshi, M.; Choi, E.; Weld, D. S.; and Zettlemoyer, L. 2017. Triviaqa: A large scale distantly supervised challenge dataset for reading comprehension. *arXiv preprint arXiv:1705.03551*.
- [Kingma and Ba 2014] Kingma, D. P., and Ba, J. 2014. Adam: A method for stochastic optimization. *arXiv preprint arXiv:1412.6980*.
- [Kundu and Ng 2018] Kundu, S., and Ng, H. T. 2018. A questionfocused multi-factor attention network for question answering. *arXiv preprint arXiv:1801.08290.*
- [Liu et al. 2017a] Liu, R.; Hu, J.; Wei, W.; Yang, Z.; and Nyberg, E. 2017a. Structural embedding of syntactic trees for machine comprehension. arXiv preprint arXiv:1703.00572.
- [Liu et al. 2017b] Liu, X.; Shen, Y.; Duh, K.; and Gao, J. 2017b. Stochastic answer networks for machine reading comprehension. *arXiv preprint arXiv:1712.03556*.
- [Liu, Simonyan, and Yang 2018] Liu, H.; Simonyan, K.; and Yang, Y. 2018. DARTS: Differentiable Architecture Search. arXiv preprint arXiv:1806.09055.
- [Manning et al. 2014] Manning, C.; Surdeanu, M.; Bauer, J.; Finkel, J.; Bethard, S.; and McClosky, D. 2014. The stanford corenlp natural language processing toolkit. In *Proceedings of* 52nd annual meeting of the association for computational linguistics: system demonstrations, 55–60.
- [McCann et al. 2017] McCann, B.; Bradbury, J.; Xiong, C.; and Socher, R. 2017. Learned in translation: Contextualized word vectors. In *Advances in Neural Information Processing Systems*, 6294–6305.
- [Microsoft Research Asia 2018] Microsoft Research Asia. 2018. Nni. https://github.com/Microsoft/nni.
- [Mnih et al. 2015] Mnih, V.; Kavukcuoglu, K.; Silver, D.; Rusu, A. A.; Veness, J.; Bellemare, M. G.; Graves, A.; Riedmiller, M.; Fidjeland, A. K.; Ostrovski, G.; et al. 2015. Human-level control through deep reinforcement learning. *Nature* 518(7540):529.
- [Nguyen et al. 2016] Nguyen, T.; Rosenberg, M.; Song, X.; Gao, J.; Tiwary, S.; Majumder, R.; and Deng, L. 2016. Ms marco: A human generated machine reading comprehension dataset. *arXiv preprint arXiv:1611.09268*.

- [Pennington, Socher, and Manning 2014] Pennington, J.; Socher, R.; and Manning, C. 2014. Glove: Global vectors for word representation. In *Proceedings of the 2014 conference on empirical methods in natural language processing (EMNLP)*, 1532–1543.
- [Peters et al. 2018] Peters, M. E.; Neumann, M.; Iyyer, M.; Gardner, M.; Clark, C.; Lee, K.; and Zettlemoyer, L. 2018. Deep contextualized word representations. arXiv preprint arXiv:1802.05365.
- [Pham et al. 2018] Pham, H.; Guan, M. Y.; Zoph, B.; Le, Q. V.; and Dean, J. 2018. Efficient neural architecture search via parameter sharing. *arXiv preprint arXiv:1802.03268*.
- [Rajpurkar et al. 2016] Rajpurkar, P.; Zhang, J.; Lopyrev, K.; and Liang, P. 2016. Squad: 100,000+ questions for machine comprehension of text. arXiv preprint arXiv:1606.05250.
- [Rajpurkar, Jia, and Liang 2018] Rajpurkar, P.; Jia, R.; and Liang, P. 2018. Know what you don't know: Unanswerable questions for squad. arXiv preprint arXiv:1806.03822.
- [Ramachandran, Zoph, and Le 2017] Ramachandran, P.; Zoph, B.; and Le, Q. V. 2017. Swish: a self-gated activation function. *arXiv* preprint arXiv:1710.05941.
- [Real et al. 2017] Real, E.; Moore, S.; Selle, A.; Saxena, S.; Suematsu, Y. L.; Tan, J.; Le, Q.; and Kurakin, A. 2017. Large-Scale Evolution of Image Classifiers. *arXiv preprint arXiv:1703.01041*.
- [Real et al. 2018] Real, E.; Aggarwal, A.; Huang, Y.; and Le, Q. V. 2018. Regularized evolution for image classifier architecture search. *arXiv preprint arXiv:1802.01548*.
- [Seo et al. 2016] Seo, M.; Kembhavi, A.; Farhadi, A.; and Hajishirzi, H. 2016. Bidirectional attention flow for machine comprehension. *arXiv preprint arXiv:1611.01603*.
- [Shen et al. 2017] Shen, Y.; Huang, P.-S.; Gao, J.; and Chen, W. 2017. Reasonet: Learning to stop reading in machine comprehension. In *Proceedings of the 23rd ACM SIGKDD International Conference on Knowledge Discovery and Data Mining*, 1047–1055. ACM.
- [Srivastava et al. 2014] Srivastava, N.; Hinton, G.; Krizhevsky, A.; Sutskever, I.; and Salakhutdinov, R. 2014. Dropout: a simple way to prevent neural networks from overfitting. *The Journal of Machine Learning Research* 15(1):1929–1958.
- [Tan et al. 2018] Tan, M.; Chen, B.; Pang, R.; Vasudevan, V.; and Le, Q. V. 2018. Mnasnet: Platform-aware neural architecture search for mobile. *arXiv preprint arXiv:1807.11626*.
- [Trischler et al. 2016] Trischler, A.; Wang, T.; Yuan, X.; Harris, J.; Sordoni, A.; Bachman, P.; and Suleman, K. 2016. Newsqa: A machine comprehension dataset. arXiv preprint arXiv:1611.09830.
- [Wang and Jiang 2016] Wang, S., and Jiang, J. 2016. Machine comprehension using match-lstm and answer pointer. *arXiv preprint arXiv:1608.07905*.
- [Wang et al. 2017] Wang, W.; Yang, N.; Wei, F.; Chang, B.; and Zhou, M. 2017. Gated self-matching networks for reading comprehension and question answering. 189–198.
- [Wang, Yan, and Wu 2018] Wang, W.; Yan, M.; and Wu, C. 2018. Multi-granularity hierarchical attention fusion networks for reading comprehension and question answering. In *Proceedings of the* 56th Annual Meeting of the Association for Computational Linguistics (Volume 1: Long Papers), volume 1, 1705–1714.
- [Weissenborn, Wiese, and Seiffe 2017] Weissenborn, D.; Wiese, G.; and Seiffe, L. 2017. Making neural qa as simple as possible but not simpler. *arXiv preprint arXiv:1703.04816*.
- [Xiong, Zhong, and Socher 2016] Xiong, C.; Zhong, V.; and Socher, R. 2016. Dynamic coattention networks for question answering. *arXiv preprint arXiv:1611.01604*.

- [Yu et al. 2018] Yu, A. W.; Dohan, D.; Luong, M.-T.; Zhao, R.; Chen, K.; Norouzi, M.; and Le, Q. V. 2018. Qanet: Combining local convolution with global self-attention for reading comprehension. *arXiv preprint arXiv:1804.09541*.
- [Zoph and Le 2016] Zoph, B., and Le, Q. V. 2016. Neural architecture search with reinforcement learning. *arXiv preprint arXiv:1611.01578*.
- [Zoph et al. 2017] Zoph, B.; Vasudevan, V.; Shlens, J.; and Le, Q. V. 2017. Learning transferable architectures for scalable image recognition. *CoRR* abs/1707.07012.