Cosmological effects of Peccei-Quinn symmetry breaking on QCD axion dark matter

Kwang Sik Jeong,[♦] Kohei Matsukawa,[♠] Shota Nakagawa,[♠] and Fuminobu Takahashi[♠]

 $^{\diamondsuit}$ Department of Physics, Pusan National University, Busan 46241, Korea

Department of Physics, Tohoku University, Sendai, Miyagi 980-8578, Japan

E-mail: ksjeong@pusan.ac.kr, matsukawa@tuhep.phys.tohoku.ac.jp, shota.nakagawa.r7@dc.tohoku.ac.jp, fumi@tohoku.ac.jp

Abstract. We study cosmological effects of explicit Peccei-Quinn breaking on the QCD axion dark matter. We find that the axion abundance decreases or increases significantly depending on the initial position, even for a tiny Peccei-Quinn breaking that satisfies the experimental bound of the neutron electric dipole measurements. If the axion first starts to oscillate around a wrong vacuum and if it gets trapped there until the false vacuum disappears due to non-perturbative QCD effects, its abundance increases significantly and is independent of the decay constant f_a , as first pointed out in Ref. [1]. Thus, the axion produced by the trapping mechanism can explain dark matter even when the decay constant is close to the lower limit due to stellar cooling arguments. On the other hand, if the axion starts to oscillate about a potential minimum close to the low-energy vacuum, its abundance is significantly reduced because of the adiabatic suppression mechanism. This relaxes the upper limit of the axion window to large values of f_a . We also discuss how the axionic isocurvature perturbation is affected by the Peccei-Quinn breaking term, and show that it can be suppressed in both regimes. In particular, the isocurvature bound on the inflation scale is relaxed by many orders of magnitudes for $f_a \lesssim 10^{11}$ GeV compared to the conventional scenario.

Contents

1	Introduction	1
2	Experimental limits on the PQ symmetry breaking	3
3	Axion abundance	6
	3.1 Dynamics of axion and analytical estimates of its abundance	6
	3.2 Numerical calculations of the abundance	10
4	Axionic isocurvature perturbations	14
	4.1 Analytical evaluation	15
	4.2 Numerical results	17
5	Discussion and conclusions	20
\mathbf{A}	Useful equations for numerical calculations	22

1 Introduction

The strong CP problem is one of the important unsolved problems in the Standard Model (SM), and its leading solution, the Peccei-Quinn (PQ) mechanism [2, 3], predicts the QCD axion as a very light pseudo Nambu-Goldstone boson associated with spontaneous breaking of the global $U(1)_{PQ}$ symmetry [4, 5]. The QCD axion is one of the candidates for cold dark matter (CDM) and has attracted considerable attention in recent years in terms of its cosmological evolution and direct detection experiments. See Refs. [6–12] for reviews.

The misalignment mechanism is a simple and natural way to produce axion DM [13– 15]. When the U(1)_{PQ} symmetry is spontaneously broken before inflation, the axion field is uniformly distributed in space and its initial value is generally deviated from the low-energy vacuum where the strong CP phase, $\bar{\theta}$, almost vanishes. Also, since the axion acquires mass due to non-perturbative effects of QCD, it is usually assumed to be nearly massless in the early universe when the temperature is above the QCD scale, $\Lambda_{\rm QCD}$, and it does not move much from its initial value until the temperature becomes comparable to $\Lambda_{\rm QCD}$. Then, the axion produced by the misalignment mechanism can explain the observed DM abundance, $\Omega_{\rm DM}h^2 \simeq 0.12$ [16], for the decay constant f_a of about 10¹² GeV and the initial misalignment angle $\theta_{\rm ini}$ of O(1). This sets the upper limit of the so-called axion window,

$$10^8 \,\mathrm{GeV} \lesssim f_a \lesssim 10^{12} \,\mathrm{GeV}.\tag{1.1}$$

Therefore, in the usual scenario, when f_a is greater than 10^{12} GeV, θ_{ini} needs to be finetuned to be smaller than unity to avoid the overproduction of the axion. One point to be noted, however, is that this implicitly assumes an inflation scale above the QCD scale. If one considers stochastic dynamics of axion during inflation below the QCD scale, one can naturally account for the small initial value of the axion field [17, 18] (see Refs. [19–21] for the case of string axions).

The lower bound on the axion window, on the other hand, is given by the limits derived from the cooling of the neutron star [22-25] and the duration of the neutrino burst from

SN 1987A [26–30]. It is possible to increase the abundance of axion DM by the anharmonic effect, if the initial angle is close to π . However, at the same time, axionic isocurvature fluctuation and its non-Gaussianity are also enhanced [31, 32], so that the upper limit on the inflation scale becomes extremely strict.¹ While a number of direct searches for axion DM have been planned or currently ongoing in the wide range of axion masses from neV to meV, the usual misalignment mechanism does not work well to explain the right abundance of DM for f_a close to the cooling bound. This is also the case when considering the decay of topological defects such as strings and domain walls.

The success of the PQ mechanism relies on high quality of the global PQ symmetry. This means that any term that breaks the PQ symmetry must be extremely suppressed. On the other hand, in quantum gravity theory, it is strongly believed that any global symmetry is explicitly broken [36–40]. It is therefore important to investigate the effects of such explicit breaking of the PQ symmetry and its implications for the axion-dark matter scenario.

In this paper, we introduce a small PQ-symmetry breaking term in the axion potential and investigate its effect on the axion DM. At present, such explicit breaking of PQ symmetry is very strongly limited by neutron electric dipole moment (nEDM) measurements, but even tiny breaking can have an important impact on the axion dynamics because non-perturbative effects of QCD are suppressed in the early universe at high temperatures. We classify the possible effects on the axion dynamics and evaluate both numerically and analytically the abundance of the axion in each case, varying the relative size and phase of the breaking term with respect to the potential coming from the QCD effects. Interestingly, we find that the axion abundance increases or decreases significantly compared to the normal scenario, depending on around which minimum of the PQ breaking term the axion first starts to oscillate. In particular, the axion abundance decreases when it starts oscillating around the minimum close to the low-energy minimum where the strong CP phase vanishes, and increases when it starts oscillating around another minimum and is trapped there for a while. Furthermore, the axion abundance when trapped is almost independent of f_a , indicating that the axion can explain DM even for arbitrary small f_a . In this case, we will see that some mild fine-tuning is needed with respect to the position of the vacuum in the PQ breaking term. We also investigate how the axionic isocurvature fluctuation is modified in each scenario, and show that it can be suppressed in the trapping regime. Finally, we briefly comment that the high quality of the PQ symmetry becomes closely related to the anthropic argument on the axion DM abundance, once we take account of the effect of the PQ breaking on the axion dynamics.

Before proceeding, let us comment on related works in the past. In Ref. [1], Higaki, Kitajima, and two of the current authors (KSJ and FT) studied the effect of the explicit PQ breaking on the QCD axion dynamics and discussed its implications for the high quality of the PQ symmetry. They also showed that the axion abundance gets enhanced when the axion is trapped in a wrong vacuum until it starts to oscillate about the true vacuum due to the non-perturbative QCD effect, and that the final axion abundance is independent of f_a . This finding is very important, and it will also be confirmed later in this paper.² While the results of Ref. [1] are valid in a more general set-up, it was motivated by the clockwork/aligned QCD axion model proposed in Ref. [41], where the PQ breaking scale is much lower than the decay constant f_a , thereby suppressing the expected size of such explicit PQ breaking.³

¹See Ref. [33–35] for mechanisms to set the initial position of the axion near the top of the potential.

²In addition, we find a mild dependence on f_a when the trapping effect is not significant.

³The pre-inflationary PQ breaking scenario is assumed in Ref. [1]. In a post-inflationary scenario, a

In the present paper we do not limit ourselves to the clockwork/alignment set-up, but study the axion dynamics in the presence of the explicit PQ breaking in a more general context, for a broad range of the size and phase of the breaking terms and various values of f_a . We will also study how the axionic isocurvature perturbation is affected. Various scenarios of temporarily trapping the QCD axion in a different vacuum have also been investigated in Refs. [45-50], where the explicit PQ breaking is induced either by the Witten effect [51] of hidden monopoles [51, 52] or N mirror worlds with a Z_N symmetry [53]. In both cases the size of the extra PQ breaking is effectively time-dependent so that it is relevant for the axion dynamics especially at high temperatures. In Refs. [45, 48] it was noted that, when the PQ breaking term is sufficiently large in the early Universe, the final axion abundance is reduced due to the adiabatic suppression mechanism [54, 55] and the early oscillations. On the other hand, as mentioned above, the axion abundance can be enhanced due to the trapping. It was pointed out in Ref. [50] that the axion abundance gets enhanced if the axion is trapped in a wrong vacuum based on the Z_N axion model, where the Z_N axion mass is much lighter than the standard axion mass, and the trapping is induced by temperature-dependent effects of the mirror QCD sectors. Their trapped misalignment mechanism is analogous to the trapping phenomenon studied in Ref. [1]. In the present paper we consider the explicit PQ breaking which is constant with time, as in Ref. [1], and will see that the axion abundance is either reduced due to the adiabatic suppression mechanism or enhanced due to the trapping. depending on around which vacuum the axion first starts to oscillate. Also, since the axion potential in the present universe is mainly produced by non-perturbative QCD effects, the present axion mass is practically the same as the conventional one in our scenario.

The rest of this paper is organized as follows. In Sec. 2 we review the current experimental limits on the PQ symmetry breaking and identify the allowed region for the breaking parameters. In Sec. 3 we investigate cosmological impacts of the PQ breaking on the axion dynamics, and estimate the abundance both analytically and numerically. In Sec. 4 we similarly study how the axionic isocurvature perturbation is modified. The last section is devoted for discussion and conclusions.

2 Experimental limits on the PQ symmetry breaking

The strong CP phase $\bar{\theta}$ is bounded by the nEDM experiments [56],

$$|\bar{\theta}| \lesssim 10^{-10},\tag{2.1}$$

where the strong CP phase is defined as the measurable quantity including the quark mass phases. The QCD axion is stabilized at the (nearly) CP conserving vacuum if the PQ symmetry is explicitly broken primarily by the non-perturbative effects of QCD. Thus, any other PQ breaking terms must be extremely suppressed for the success of the PQ mechanism, unless one of the minima of the breaking terms almost coincides with $|\bar{\theta}| = 0$. In this section, we recast the above limit from the nEDM on $\bar{\theta}$ to that on the explicit PQ breaking term.

There is a strong argument that there is no exact continuous global symmetry in quantum gravity theory [36–40], and additional PQ breaking operators, if any, could easily spoil the PQ mechanism as a solution to the strong CP problem. This places a non-trivial constraint on the UV theory, and it is hard to explain from low-energy perspective why the

complicated string-wall network appears when one considers the clockwork/aligned axion models, as first pointed out in Ref. [42]. See also Refs. [43, 44] for subsequent developments.

breaking of PQ symmetry other than QCD should be so small. This is known as the high quality problem of PQ symmetry.

Throughout this paper we assume the pre-inflationary scenario in which the PQ symmetry is spontaneously broken during inflation, and focus on the axion DM produced by the misalignment mechanism. We will briefly discuss the case of post-inflationary scenario in the last section. The axion acquires a potential from non-perturbative QCD effects,

$$V_{\text{QCD}}(a) = m_a^2(T) f_a^2 \left(1 - \cos \frac{a}{f_a} \right), \qquad (2.2)$$

which stabilizes the axion at $\bar{\theta} = \langle a/f_a \rangle = 0$. Here note that the definition of the axion decay constant f_a includes the domain wall number. In our analysis, we use the lattice results [57]⁴ for the temperature-dependent axion mass, $m_a(T)$, which is shown in Fig. 1 in the case of $f_a = 10^{12}$ GeV. The lattice result is not available at temperatures higher than 3 GeV, but the result from 1 GeV to 3 GeV is consistent with the dilute instanton gas approximation $(m_a(T) \propto T^{-b}, b = 4.08)$ which is considered to be valid at higher temperatures. In fact, the temperature-dependent axion mass is well fitted by

$$m_a(T) \simeq m_{a,0} \left(\frac{T}{\Lambda_{\rm QCD}}\right)^{-\tilde{b}},$$
 (2.3)

for $T \gtrsim \Lambda_{\rm QCD}$, where we have defined $\Lambda_{\rm QCD} = 0.15$ GeV and $\tilde{b} = 3.92$. Here $m_{a,0}$ is defined as the zero temperature mass which is used at $T \lesssim \Lambda_{\rm QCD}$ in our analysis. From the chiral perturbation theory [59, 60], we have

$$m_{a,0} = \frac{\sqrt{z}}{1+z} \frac{f_{\pi}m_{\pi}}{f_{a}}$$

\$\sim 5.7\mu eV \left(\frac{f_{a}}{10^{12} \text{ GeV}}\right)^{-1}, \text{(2.4)}

which is consistent with the lattice result. Here $f_{\pi} = 92.21$ MeV is the pion decay constant, $m_{\pi} = 135$ MeV is the pion mass, and $z \equiv m_u/m_d$ is defined as the ratio of the up- and down-quark mass. The mass ratio is given by $z \simeq 0.48$ from the average of the lattice results [61–63]. The numerical fit (2.3) is shown by the black dashed line in Fig. 1, and we will use this temperature-dependent mass to estimate the axion abundance in the next section.

Now we introduce an extra PQ breaking potential,

$$V_{PQ}(a) = \Lambda_H^4 \left[1 - \cos\left(N \left(\frac{a}{f_a} - \theta_H \right) \right) \right], \qquad (2.5)$$

where Λ_H denotes the potential height, N is a rational number, and θ_H is a phase. We take N > 1 so that the axion dynamics can be considerably modified by the existence of multiple minima of this potential. The size and relative phase of the PQ breaking term depend on the UV theory, and the quality problem of the PQ symmetry has been studied in many works [36, 64–70]. Since we do not know which parameter region is plausible, we treat the potential height and the relative phase as free parameters. As we will see in the next section, the axion abundance mainly depends on Λ_H and the initial condition.

⁴We use the effective degrees of freedom for energy density (for entropy density) g_* (g_{*s}) given in Ref. [58] based on this lattice result.

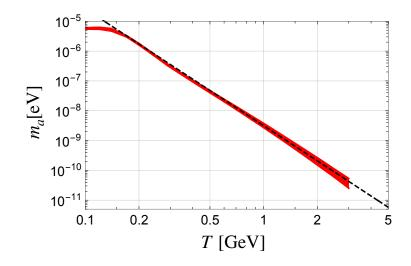


Figure 1. The temperature dependence of $m_a(T)$ obtained by the lattice result (red line) [57] for $f_a = 10^{12}$ GeV. The width of the red line represents the statistical and systematic errors. The black dashed line is the numerical fit obtained from the lattice result between T = 1 GeV and 3 GeV assuming the power-law function (2.3).

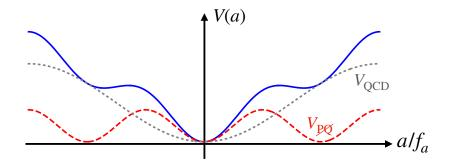


Figure 2. The schematic picture of the total potential V(a) (solid blue line) with N = 3 and a negligibly small θ_H . We also show $V_{\text{QCD}}(a)$ (gray dotted), and $V_{\text{PQ}}(a)$ (red dashed). The size of V_{PQ} is exaggerated for illustration purpose.

Now the total axion potential is given by [1]

$$V(a) = V_{\text{QCD}}(a) + V_{\text{PQ}}(a)$$

= $m_a^2(T) f_a^2 \left(1 - \cos \frac{a}{f_a} \right) + \Lambda_H^4 \left[1 - \cos \left(N \left(\frac{a}{f_a} - \theta_H \right) \right) \right].$ (2.6)

The schematic picture of this potential is shown in Fig. 2 in the case of N = 3 and $|\theta_H| \ll 1$. In the following we assume $\theta_H \ge 0$ without loss of generality.

Before proceeding, we comment on the potential shape of $V_{\rm QCD}$. While the dilute instanton gas approximation at $T \gg \Lambda_{\rm QCD}$ gives the cosine-type potential, the potential estimated in the chiral perturbation theory [59] at $T \ll \Lambda_{\rm QCD}$ is given by

$$V_{\rm ChPT}(a) = -m_{\pi}^2 f_{\pi}^2 \sqrt{1 - \frac{4m_u m_d}{(m_u + m_d)^2} \sin\left(\frac{a}{2f_a}\right)}.$$
 (2.7)

For the parameter region of our interest, the axion starts to oscillate at a temperature higher than $\Lambda_{\rm QCD}$, and the potential shape around the minimum is almost the same with the cosine potential. Thus this simplification does not affect the evaluation of the axion abundance. In fact, we have checked that this difference changes the bound from the nEDM constraint (2.1) only by 1% or so. Therefore, we adopt the cosine-type potential with the temperature-dependent mass (2.3) in the following calculations.

Lastly, let us recast the nEDM bound on θ to the limits on Λ_H and θ_H which parametrize the size and phase of the extra PQ breaking. One can evaluate the effective strong CP phase $\bar{\theta}$ in the presence of the extra PQ breaking term by solving V'(a) = 0 where the prime denotes a derivative with respect to the axion field a. For convenience, let us define r as the relative size of V_{PQ} with respect to V_{QCD} , and express the limit as

$$r \equiv \frac{\Lambda_H}{\sqrt{m_{a,0} f_a}} \lesssim \left| \frac{10^{-10}}{N \sin(N(10^{-10} - \theta_H))} \right|^{1/4}.$$
 (2.8)

The excluded values of (r, θ_H) are shown by the gray shaded region in Fig. 3 for the case of N = 3. While the bound is absent at $|\theta_H| < 10^{-10} \pmod{2\pi/N}$, the upper bound is relaxed at particular values of $\theta_H = (2k - 1)\pi/N$ with an integer k where the minimum of V_{PQ} is aligned with that of V_{QCD} .⁵ If $Nr^4 \gtrsim 1$ (shown by the black dashed line), there are multiple false vacua in the low energy, and the axion would be trapped at such a wrong vacuum if $|\theta_{\text{ini}} - \theta_H| \gtrsim \pi/N$, where $\theta_{\text{ini}} \equiv a_{\text{ini}}/f_a$ is the initial angle of the axion. Then, it would give a too large contribution to $\overline{\theta}$.⁶

In the following sections, we will estimate the axion abundance and its isocurvature perturbation in the allowed region of (r, θ_H) , and show that they can be significantly affected by even a tiny PQ breaking that satisfies the nEDM bound.

3 Axion abundance

The explicit breaking of the PQ symmetry can affect the dynamics of the axion, and hence its abundance. We will see that the effect is very pronounced if r is large, which requires a (mild) tuning of θ_H . In such a case, the abundance of axions and the isocurvature fluctuations will change significantly even when we impose the nEDM bound (2.8).

3.1 Dynamics of axion and analytical estimates of its abundance

First let us study the dynamics of the QCD axion. The axion begins to move when the Hubble parameter becomes comparable to the mass or curvature of the potential. We are interested in the case in which the axion first starts to oscillate due to the PQ breaking term well before the QCD phase transition, $T \gtrsim \Lambda_{\rm QCD}$. Otherwise the results would not differ from the conventional case, because the axion potential at the onset of oscillations would be almost identical to the conventional one.

In the conventional scenario without any extra PQ breaking, the temperature at the onset of oscillations is given by

$$T_{\rm osc}^{\rm (conv)} \simeq 1.1 \,\,{\rm GeV} \left(\frac{g_*}{80}\right)^{-0.084} \left(\frac{f_a}{10^{12} \,\,{\rm GeV}}\right)^{-0.17},$$
(3.1)

⁵In the current setup, we may limit the range of θ_H as $0 \le \theta_H < \pi/N$, although this is not possible in the presence of another PQ breaking, in general.

⁶If N is extremely large, there appear multiple vacua within the nEDM bound [1].

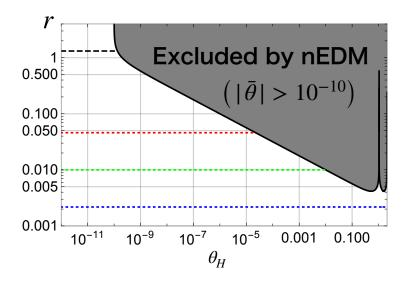


Figure 3. The nEDM constraint (2.8) for N = 3. The gray shaded region is excluded. The axion can fall into another minimum in the region above the black dashed line $Nr^4 = 1$, in which case the contribution to $\bar{\theta}$ would be too large. The red, green, and blue dotted lines show the condition $T_{\rm osc} \gtrsim T_{\rm osc}^{(\rm conv)}$ for $f_a = 10^{14}, 10^{12}$, and 10^{10} GeV, respectively (see Sec. 3). In the region above each dotted line, the axion first starts to oscillate due to the extra PQ breaking.

where we have used $m_a(T_{\rm osc}^{(\rm conv)}) = 1.67 H(T_{\rm osc}^{(\rm conv)})$. Throughout this paper, we assume the radiation-dominated universe until the matter-radiation equality, and the Hubble parameter is given by

$$H^{2} \simeq \frac{\pi^{2} g_{*}(T)}{90} \frac{T^{4}}{M_{\rm Pl}^{2}},$$
(3.2)

where $M_{\rm Pl} \equiv 1/\sqrt{8\pi G}$ is the reduced Planck mass and $g_*(T)$ is the effective relativistic degrees of freedom for energy density.

We are interested in the case in which the axion starts to oscillate earlier than the conventional scenario. In this case, the potential at the onset of oscillations is dominated by V_{PQ} , and the effective mass around the minimum is approximately given by $Nr^2m_{a,0}$. Then the temperature at the onset of oscillations in this case is

$$T_{\rm osc} \simeq 0.91 \,\,{\rm GeV} \left(\frac{g_*}{80}\right)^{-1/4} \left(\frac{Nr^2}{3 \times 10^{-4}}\right)^{1/2} \left(\frac{f_a}{10^{12} \,\,{\rm GeV}}\right)^{-1/2},$$
(3.3)

where we have used $Nr^2m_{a,0} = 1.67H(T_{\rm osc})$. In the following, the subscript 'osc' implies that the variable is evaluated at $T = T_{\rm osc}$. We focus on the case of $T_{\rm osc} \gtrsim T_{\rm osc}^{\rm (conv)}$, or equivalently,

$$Nr^2 \gtrsim 3.0 \times 10^{-4} \left(\frac{g_*}{80}\right)^{0.33} \left(\frac{f_a}{10^{12} \text{ GeV}}\right)^{0.66}.$$
 (3.4)

The lower side of the axion window (1.1) is set by the stellar cooling arguments [22–30], and thus, r is also bounded from below as $Nr^2 \gtrsim 6.7 \times 10^{-7}$. Note that for $f_a \gtrsim 10^{11}$ GeV, some tuning of θ_H is necessary to have a sizable effect of the PQ breaking effect, while the effect can be important for smaller f_a without tuning of θ_H . The lower bound on r for different f_a is shown as dotted lines in Fig. 3.

The axion dynamics can be categorized into two types according to the initial position of the axion as

- Smooth shift regime : $|\theta_{\rm ini} \theta_H| < \pi/N$
- Trapping regime : $|\theta_{ini} \theta_H| > \pi/N$.

For integer N, the defining range of θ_{ini} is $-\pi < \theta_{\text{ini}} \leq \pi$. In the smooth shift regime, the minimum of the PQ breaking term where the axion first starts to oscillate is continuously connected to the origin where $\bar{\theta}$ vanishes. Thus, the minimum smoothly shifts to the origin as V_{QCD} becomes dominant. In this case, the final abundance of the axion is adiabatically suppressed. In the case of the trapping regime, the axion first starts to oscillate in a wrong vacuum, and gets trapped there for a while until the false vacuum disappears when V_{QCD} becomes dominant. In this case the axion abundance is enhanced. Let us estimate the axion abundance in each regime in the following.

In the smooth shift regime with $|\theta_{\text{ini}} - \theta_H| < \pi/N$, the axion first starts to oscillate around the minimum which is closest to $\theta = 0$. When V_{QCD} becomes relevant, the minimum continuously shifts to the origin. Thus the oscillating axion adiabatically follows the temporal minimum and no extra particle production is induced during the shift of the minimum as long as the axion mass due to the PQ breaking term is much larger than the Hubble parameter. Thus, the axion abundance is significantly suppressed in this case. This is known as the adiabatic suppression mechanism [54, 55] originally studied in a context of the Polonyi/moduli problem, which was recently applied to the axion dynamics in Refs. [45, 47, 48]. Then, the axion abundance is determined when the axion first starts to oscillate due to the PQ breaking term, and the initial amplitude is $|\theta_{\text{ini}} - \theta_H|$. The ratio of the axion number density to the entropy density is given by

$$\frac{n_a}{s}\Big|_0 = \frac{n_a}{s}\Big|_{\rm osc} \simeq \frac{(Nr^2 m_{a,0})f_a^2(\theta_{\rm ini} - \theta_H)^2/2}{s(T_{\rm osc})},\tag{3.5}$$

where '0' represents the present value. Thus we obtain the axion abundance in the smooth shift regime as

$$\Omega_{a}^{(\text{smth})}h^{2} = m_{a,0} \frac{n_{a}}{s} \Big|_{\text{osc}} \frac{s_{0}}{\rho_{\text{crit}}h^{-2}} \\ \simeq 5.0 \times 10^{-3} F_{1}(\theta_{\text{ini}}) \left(\frac{g_{*}(T_{\text{osc}})}{80}\right)^{-\frac{1}{4}} (\theta_{\text{ini}} - \theta_{H})^{2} \left(\frac{Nr^{2}}{3 \times 10^{-2}}\right)^{-\frac{1}{2}} \left(\frac{f_{a}}{10^{12} \text{ GeV}}\right)^{\frac{3}{2}},$$
(3.6)

where $\rho_{\rm crit} \simeq (0.003 \text{ eV})^4 h^2$ is the critical density, and we assume $g_*(T_{\rm osc}) \simeq g_{*s}(T_{\rm osc})$ with g_{*s} defined as the effective relativistic degrees of freedom for entropy density. Here the coefficient $F_1(\theta_{\rm ini})$ represents the contribution of the anharmonic effect for the PQ breaking term,

$$F_1(\theta_{\rm ini}) = \left[\ln \left(\frac{e}{1 - (\theta_{\rm ini} - \theta_H)^2 / (\pi/N)^2} \right) \right]^{3/2}, \tag{3.7}$$

which is obtained following the way suggested by Refs. [71, 72] under the assumption that the PQ breaking term has no temperature dependence. For larger r, the abundance is more suppressed, because the axion starts to oscillate earlier.

For comparison, we give the axion abundance in the conventional scenario without the extra PQ breaking term $[73]^{-7}$,

$$\Omega_a h^2 \simeq 0.14 F_2(\theta_{\rm ini}) \theta_{\rm ini}^2 \left(\frac{f_a}{10^{12} \text{ GeV}}\right)^{1.17},$$
(3.8)

where the coefficient $F_2(\theta_{ini})$ is defined as [71, 72, 74],

$$F_2(\theta_{\rm ini}) = \left[\ln\left(\frac{e}{1 - \theta_{\rm ini}^2/\pi^2}\right) \right]^{1.17},\tag{3.9}$$

representing the contribution of the anharmonic effect for the potential from the QCD nonperturbative effect. Here and in what follows we assume $f_a \leq 10^{17}$ GeV because the effect of the PQ breaking is negligible for very large f_a . We note that (3.6) is expected to become consistent with (3.8) in the conventional case as r decreases and the condition (3.4) is violated, or $T_{\rm osc} \leq T_{\rm osc}^{\rm (conv)}$.

Next, let us consider the trapping regime with $|\theta_{\rm ini} - \theta_H| \gtrsim \pi/N$, where the axion is first trapped in a wrong minimum at $\theta = 2\pi k/N + \theta_H \pmod{2\pi}$ with k = 1, 2, ..., N - 1. As long as the PQ breaking term is subdominant compared to $V_{\rm QCD}$ at low temperatures, i.e. $Nr^4 \lesssim 1$, all the N-1 local minima will disappear at a certain point, and the axion will start to oscillate about the true minimum at $\theta = 0$. In this case, the axion abundance can be roughly divided into two parts: the first oscillations around the wrong vacuum, and the second oscillations around the wrong vacuum. It should be noted, however, that in practice such division involves ambiguities, and the final abundance depends on the details of the axion dynamics at the end of the trapping. Nevertheless, the contribution of the first oscillations is generically subdominant, since the axion abundance gets diluted by the subsequent cosmic expansion, and also the initial oscillation amplitude tends to be smaller due to the different periodicity of the two potential terms.⁸ Thus the final axion abundance is determined mainly by the difference between the disappearing local minimum and the true minimum, and it is not sensitive to the initial position θ_{ini} . Such a temporal trapping of the axion in a wrong vacuum was studied in Refs. [1, 49, 50], and the final axion abundance can be enhanced with respect to the conventional case.

Here we approximate the final axion abundance by the second oscillations about the true minimum. The axion starts to move toward the true minimum at $\theta = 0$ when the wrong vacuum disappears, i.e., V'(a) = 0 and V''(a) = 0. The temperature and the oscillation amplitude satisfy the following equations,

$$N \tan \theta_{\rm osc2} = \tan[N(\theta_{\rm osc2} - \theta_H)], \tag{3.10}$$

$$\frac{T_{\rm osc2}}{\Lambda_{\rm QCD}} \simeq (Nr^4)^{-0.13} \left[1 + \left(\frac{1}{N^2} - 1\right) \cos^2 \theta_{\rm osc2} \right]^{0.064}.$$
 (3.11)

The subscript 'osc2' implies that the variable is estimated at this timing. Note that the first equation has N solutions. One solution is the minimum closest to $\theta = 0$ which corresponds to the smooth shift regime. The other solutions correspond to the wrong vacua. If the

 $^{^{7}}$ The lattice result of Ref. [57] was used in Ref. [73] to obtain the axion abundance under the harmonic approximation.

⁸We will see, however, that the first oscillations actually give the dominant contribution to the isocurvature perturbations.

axion is trapped in the k-th wrong vacuum, the oscillation amplitude will be about $\theta_{osc2} \sim (2k-1)\pi/N$. Note that θ_{osc2} is mainly determined only by N and θ_H but is independent of f_a or r. Barring cancellation in the parenthesis in (3.11), the temperature T_{osc2} is approximated by

$$T_{\rm osc2} \sim 0.4 \,\,{\rm GeV} \left(\frac{Nr^4}{3 \times 10^{-4}}\right)^{-0.13}.$$
 (3.12)

Since the axion mass at T_{osc2} is approximately given by $m_a(T_{\text{osc2}})$, we can compute the axion abundance as

$$\Omega_a^{(\text{trap})} h^2 = m_{a,0} \left. \frac{n_a}{s} \right|_{\text{osc2}} \frac{s_0}{\rho_{\text{crit}} h^{-2}} \\ \simeq 0.25 \theta_{\text{osc2}}^2 \left(\frac{g_*(T_{\text{osc2}})}{60} \right)^{-1} \left(\frac{Nr^4}{10^{-6}} \right)^{0.88}.$$
(3.13)

Interestingly, the axion abundance does not depend on the decay constant because it is determined only by the potential height at $T_{\rm osc2}$. This interesting observation was first made in Ref. [1], and we have confirmed it here. We note that this relation is valid when the trapping effect by the PQ breaking term is strong enough, or equivalently, $T_{\rm osc} \gg T_{\rm osc}^{\rm (conv)}$, because we have neglected the contribution from the first oscillations. We will see in the next subsection that the abundance exhibits a mild dependence on f_a as the trapping effect becomes smaller.

3.2 Numerical calculations of the abundance

Here we present results of our numerical calculations on the axion dynamics in the presence of the extra PQ breaking. The equation of motion for the spatially homogeneous axion field is given by,

$$\ddot{a} + 3H\dot{a} + V'(a) = 0, \tag{3.14}$$

where the dot represents the derivative with respect to time t. By numerically solving this equation, we can estimate the axion abundance. More details of the numerical calculations are given in Appendix A.

First we show in Fig. 4 how the axion abundance changes with the initial angle θ_{ini} for various values of the decay constant f_a . Here we take N = 3, $\theta_H = 10^{-7}$, and r = 0.1(0.015)in the upper (lower) panel. Note that although we have adopted a non-zero θ_H , the result is not sensitive to θ_H unless it is of the order of unity, which is allowed only for $f_a \leq 10^{11}$ GeV. The red (•), orange (o), green (Δ), dark green (\Box), blue (\diamond), and purple (*) points denote the case of $f_a = 10^{15}, 10^{14}, 10^{13}, 10^{12}, 10^{11}$, and 10^{10} GeV, respectively, and each colored dashed line and the black dashed line are the analytic solutions (3.6) and (3.13). The gray shaded region above the black dotted line represents the overproduction of the DM axion, $\Omega_a > \Omega_{\text{DM}}$. The vertical gray dot-dashed lines denote the position of the local maxima of the PQ breaking term, $\theta_{\text{ini}} = \pm \pi/3$, which separates the two regimes.

In the smooth shift regime, the axion abundance increases with $|\theta_{\text{ini}} - \theta_H|^2$ in good agreement with the analytical estimate (3.6). By comparing both panels, one can also see that the axion abundance is more suppressed for larger r. Note that the abundance near the top of the PQ breaking term denoted by the gray dot-dashed lines is enhanced by anharmonic effect. In the trapping regime, the axion is initially trapped at a wrong vacuum, and then starts

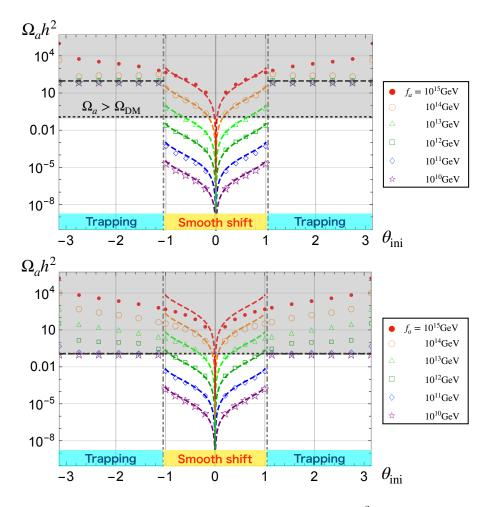


Figure 4. The numerical results of the axion abundance $\Omega_a h^2$ as a function of θ_{ini} for $f_a = 10^{15} \text{ GeV} (\text{red } \bullet)$, $10^{14} \text{ GeV} (\text{orange } \circ)$, $10^{13} \text{ GeV} (\text{green } \bigtriangleup)$, $10^{12} \text{ GeV} (\text{dark green } \Box)$, $10^{11} \text{ GeV} (\text{blue } \diamondsuit)$, and $10^{10} \text{ GeV} (\text{purple } \star)$. In the upper panel, we take N = 3, r = 0.1, and $\theta_H = 10^{-7}$, and in the lower panel, we take N = 3, r = 0.015, and $\theta_H = 10^{-7}$. The colored dashed lines represent the analytical solutions (3.6) and the black one denotes (3.13). The gray shaded region above the black dotted line indicates the overproduction of the DM axion $\Omega_a > \Omega_{\text{DM}}$. The vertical gray dot-dashed lines denote the local maxima of the PQ breaking term $|\theta_{\text{ini}} - \theta_H| = \pm \pi/3$.

to oscillate around the CP conserving minimum when the local minimum disappears. As a result, the abundance becomes independent of the initial position, and it can be explained well by Eq. (3.13). For $r \leq 0.02$, it becomes possible to explain DM in the trapping regime (see the lower panel). Note also that the results for $f_a \gtrsim 10^{15}$ GeV in the upper panel or for $f_a \gtrsim 10^{13}$ GeV in the lower panel deviate from the analytical expectations. This is because the PQ breaking term becomes relatively ineffective or $T_{\rm osc} < T_{\rm osc}^{\rm (conv)}$, which should reproduce the results for the conventional QCD axion.

Next we discuss how the axion abundance depends on r. In Figs. 5 and 6, we show the contour plot of the axion abundance on the (θ_H, r) plane in the smooth shift regime, and the trapping regime, respectively. In both cases we take N = 3. In Fig. 5 for the smooth shift regime, we set $\theta_{\text{ini}} = 1$ ($< \pi/3$), and $f_a = 10^{12}$ GeV (left) and 10^{13} GeV (right). The gray shaded region denotes the nEDM bound. One can see that the abundance decreases

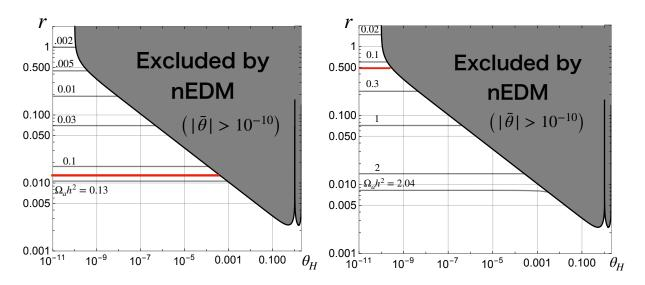


Figure 5. Contours of the axion abundance $\Omega_a h^2$ in the smooth shift regime as a function of (θ_H, r) for N = 3, and $\theta_{\text{ini}} = 1$. We set $f_a = 10^{12}$ GeV (left) and $f_a = 10^{13}$ GeV (right). The red horizontal line represents $\Omega_a h^2 = \Omega_{\text{DM}} h^2 = 0.12$. The axion abundance is almost constant when r is sufficiently small, but gradually decreases with respect to r, because of the early oscillations and the adiabatic suppression.

with r in the region where $T_{\text{osc}}^{(\text{conv})} \leq T_{\text{osc}}$ or Eq. (3.4) is satisfied. On the other hand, the abundance is almost constant for small r, because the axion starts to oscillate around $\theta = 0$ due to V_{QCD} , and the effect of the PQ breaking term is not important.

In Fig. 6 for the trapping regime, we set $\theta_{\text{ini}} = 3/2$ (> $\pi/3$), and $f_a = 10^{11}$ GeV (left) and 10^{10} GeV (right). The horizontal part of the gray region represents the condition, $Nr^4 \gtrsim 1$, where the axion remains trapped a wrong vacuum, giving a too large contribution to the strong CP phase. The axion abundance increases with r because the axion is trapped for a longer time, and the potential height at T_{osc2} becomes higher. Such r-dependence should be contrasted to the smooth shift regime.

Finally it is worth commenting on the dependence of Ω_a on f_a in the trapping regime since the strength of the PQ breaking effect differs for different decay constants. In other words, the trapping starts later for larger f_a , and the effect of the PQ breaking should become relevant at larger values of r for larger f_a . In Fig. 7 we show the numerical results of $\Omega_a h^2$ as a function of $N^{1/4}r$, where we set N = 3, $\theta_H = 10^{-7}$, and $\theta_{\rm ini} = 3/2$ ($> \pi/3$). The red (•), green (•), and blue (\Box) denote the abundance for $f_a = 10^{12}$ GeV, 10^{11} GeV, and 10^{10} GeV, from top to bottom. The purple star on each line represents a point that satisfies $T_{\rm osc} = T_{\rm osc}^{(\rm conv)}$, and to the right of it, $T_{\rm osc} > T_{\rm osc}^{(\rm conv)}$. The black dashed line denotes the analytic estimate (3.13). The horizontal black dotted line represents the observed DM abundance, $\Omega_{\rm DM}h^2 \simeq 0.12$. The gray shaded region represents the nEDM bound. On the right of each star, it is consistent with the analytic solution (3.13), because the axion oscillation begins before the barrier at $\theta \sim \pi/N + \theta_H$ disappears. On the other hand, on the left of it, the dynamics of axion and its abundance are similar to the usual scenario. Note that there is a small deviation among the results for different f_a even in the deep trapping regime. In particular, the abundance is slightly larger for larger f_a . This is because, when the false vacuum disappears, it takes a bit longer for the axion to start oscillating for larger f_a due to smaller hierarchy between the

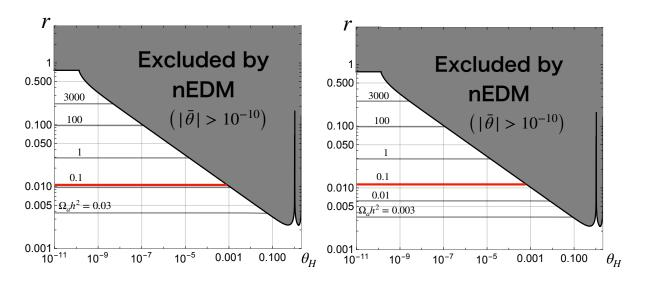


Figure 6. Contours of the axion abundance $\Omega_a h^2$ in the trapping regime as a function of (θ_H, r) for N = 3, and $\theta_{\text{ini}} = 3/2$. We set $f_a = 10^{11}$ GeV (left) and $f_a = 10^{10}$ GeV (right). The red horizontal line represents $\Omega_a h^2 = \Omega_{\text{DM}} h^2 = 0.12$. The horizontal part of the gray region at small θ_H denotes the condition that the axion remains trapped in the CP violating minimum, i.e., $Nr^4 \gtrsim 1$. The abundance increases with respect to r, and becomes independent of f_a

, because of the trapping effect.

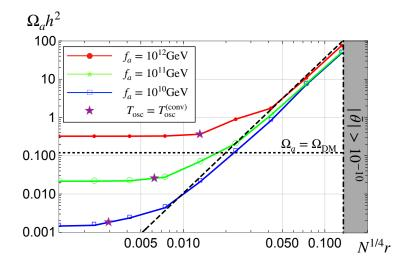


Figure 7. The axion abundance in the trapping regime as a function of $N^{1/4}r$ for $f_a = 10^{12} \text{ GeV} (\text{red } \bullet)$, $10^{11} \text{ GeV} (\text{green } \circ)$ and $10^{10} \text{ GeV} (\text{blue } \Box)$. The purple stars denote the points satisfying $T_{\text{osc}} = T_{\text{osc}}^{(\text{conv})}$. We take N = 3, $\theta_H = 10^{-7}$, and $\theta_{\text{ini}} = 3/2$. The black dashed line denotes the analytical estimate (3.13), which is consistent with the numerical ones at $T_{\text{osc}} \gtrsim T_{\text{osc}}^{(\text{conv})}$, i.e., (3.4). The black dotted line denotes the observed DM abundance. The gray shaded region represents the nEDM bound. The right DM abundance can be explained at $N^{1/4}r \sim 0.02$ for any $f_a \lesssim 10^{11}$ GeV.

curvature of the potential and the Hubble parameter. This delay of the onset of the second oscillations results in a slight enhancement of the axion abundance.

Let us briefly summarize the parameter region where it is possible to explain DM by

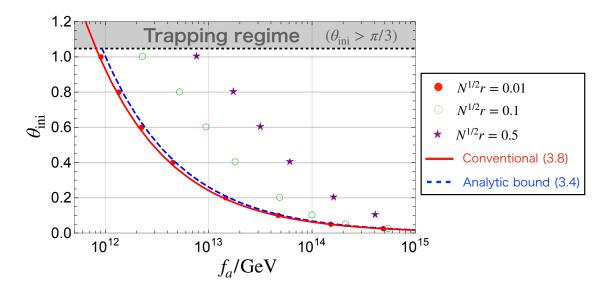


Figure 8. The allowed parameter region for explaining the DM density ($\Omega_a = \Omega_{\rm DM}$) as a function of $(f_a, \theta_{\rm ini})$ in the smooth shift regime where we take N = 3 and $\theta_H = 0$. The red bullets, green circles, and purple stars denote the numerical results for $N^{1/2}r = 0.01$, 0.1, and 0.5, respectively. The red solid and blue dashed lines represent the conventional QCD axion case (3.8) and the lower bound for our interest which is analytically estimated by using (3.4) and (3.6). The gray shaded region indicates the trapping regime.

axion in the presence of the explicit PQ breaking. First, in the smooth shift regime, we can explain DM completely even for $f_a \gtrsim 10^{12}$ GeV due to the adiabatic suppression mechanism if r is relatively large. However, such a large value of r is severely constrained by nEDM, so we need some tuning of θ_H , e.g. $\theta_H \lesssim 10^{-6}$ for $r \simeq 0.1$. In addition, even if the tuning of θ_H is allowed, we also need a tuning of $\theta_{\rm ini}$ for $f_a \gtrsim 10^{14}$ GeV. We show the allowed parameter region satisfying $\Omega_a = \Omega_{\rm DM}$ as a function of (f_a, θ_H) in Fig. 8, where we take N = 3 and $\theta_H = 0$. The red bullets, green circles, and purple stars denote the numerical results for $N^{1/2}r = 0.01, 0.1, and 0.5$, respectively. The red solid line represents the case of the conventional QCD axion (3.8). The blue dashed line is the bound obtained by using (3.4)and (3.6), above which the PQ breaking term is important. The gray shaded region indicates the trapping regime. From this figure, one can explicitly see that DM can be explained for $f_a \gtrsim 10^{12}$ GeV without tuning of $\theta_{\rm ini}$. At larger f_a , some tuning of $\theta_{\rm ini}$ is required, but it is still milder compared with the conventional case. Secondly, one can explain DM for arbitrary small f_a in the trapping regime, which is very interesting. As one can see in Fig. 7, if $N^{1/4}r \simeq 0.015$, the DM abundance can be totally explained for any $f_a \lesssim 10^{11}$ GeV, almost independent of f_a . This size of the PQ breaking requires a tuning of $|\theta_H| \lesssim 10^{-3}$. See Fig. 3.

So far, we have focused on the misalignment mechanism. It may be equally interesting to consider production from decays of the topological defects in the presence of the PQ breaking in the post-inflationary scenario. We will briefly discuss this case later in Sec. 5.

4 Axionic isocurvature perturbations

The light axion field acquires quantum fluctuations during inflation. If the PQ symmetry is spontaneously broken before or during inflation and is not restored afterwards, then the axionic fluctuation leaves the footprint on the cosmic microwave background (CMB) radiation. This is the so-called isocurvature perturbation, which is tightly constrained by the CMB observations. Since the size of the axion fluctuation is determined by the Hubble parameter during inflation, H_{inf} , the isocurvature bound is usually expressed in terms of H_{inf} as a function of f_a . In this section, we briefly review the isocurvature perturbation based on $\delta \mathcal{N}$ formalism [32, 75–78], and analytically and numerically estimate the axionic isocurvature perturbations in the presence of the extra PQ breaking, and compare the results with the conventional scenario.

4.1 Analytical evaluation

The CDM isocurvature perturbation is defined by

$$S(\vec{x}) \equiv 3(\zeta_{\text{CDM}} - \zeta_{\text{radiation}}), \tag{4.1}$$

where ζ_i (i = CDM or radiation) denotes the curvature perturbation on the slicing where the energy density ρ_i is uniform. Let us write the metric as $ds^2 = -N_\ell dt^2 + R^2(t)e^{2\psi}\tilde{\gamma}_{ij}(dx^i + \beta^i)(dx^j + \beta^j)$ using the ADM decomposition [79], where N_ℓ is the lapse function, R(t) a global scale factor, $\tilde{\gamma}_{ij}$ the spatial metric, β^i the shift vector, and ψ is the perturbation of the expansion rate, or equivalently, the curvature perturbation. According to the $\delta \mathcal{N}$ formalism, the difference of ψ between two different time slicings is given by the difference in the e-folding number. We define the curvature perturbation on the slicing of uniform ρ_i as $\zeta_i \equiv -\psi - \delta \rho_i / \bar{\rho}'_i$, where the energy density ρ_i is decomposed into the homogeneous part and the perturbation as $\rho_i = \bar{\rho}_i + \delta \rho_i$ on the (total) uniform-density slicing. Here the prime is the derivative with respect to the e-folding number, $\mathcal{N} \equiv \int H dt$. For instance, we have approximately $\delta \rho_{\rm rad} = 0$ in the deep radiation dominated era.

Each ζ_i is a conserved quantity on the superhorizon scale, as long as there is no exchange of energy between different energy components [78]. In fact, the QCD axion mass depends on temperature, and so, the axion DM and radiation do exchange the energy. Nevertheless, as noted in Ref. [32], one can evaluate ζ_{CDM} using the δN formalism after the interactions are turned off.⁹ Assuming that the other cold dark matter components acquire only adiabatic fluctuations uncorrelated with the axionic fluctuation, we obtain

$$\zeta_{\rm CDM} + \psi = -\frac{\delta\rho_a + \delta\rho_m}{\bar{\rho}'_a + \bar{\rho}'_m} \simeq -R_a \frac{\delta\rho_a}{\bar{\rho}'_a},\tag{4.2}$$

with $R_a \equiv \Omega_a / \Omega_{\text{DM}}$. Here $\bar{\rho}_{a(m)}$ and $\delta \rho_{a(m)}$ denote the homogeneous part and the fluctuation of the axion (the other CDM) energy density, respectively. Note that we have used $\delta \rho_m = 0$ in the second equality. This is because we have approximately $\delta \rho_{\text{rad}} = \delta \rho_m = 0$ in the deep radiation dominated era.

We can evaluate $S(\vec{x})$ after the final axion abundance is fixed. We obtain the CDM isocurvature perturbation using the fluctuation of the e-folding number $\delta \mathcal{N}$ [80–82],

$$S(\vec{x}) \simeq -3R_a \frac{\delta \rho_a}{\bar{\rho}'_a} \simeq 3R_a \delta \mathcal{N}.$$
 (4.3)

Note that $\delta \mathcal{N}$ is defined as the fluctuation of the number of e-folds from the initial flat slicing at the horizon exit of the CMB scales to the uniform- ρ_a slicing after the axion abundance

⁹In numerical calculations, it is sufficient to follow the axion dynamics until the number-to-entropy ratio is fixed, since we can then compute the axion abundance when the mass becomes constant.

gets fixed. We expand $\delta \mathcal{N}$ in terms of the axion fluctuation as ¹⁰

$$\delta \mathcal{N} \simeq \frac{\partial \mathcal{N}}{\partial a_*} \delta a_* + \frac{1}{2} \frac{\partial^2 \mathcal{N}}{\partial a_*^2} (\delta a_*^2 - \langle \partial a_*^2 \rangle) + \cdots, \qquad (4.4)$$

where $\delta a_* = H_{\text{inf}}/2\pi$ represents the initial fluctuation of the axion field at the horizon exit, and a_* is identified with the initial position a_{ini} in the previous section. The isocurvature power spectrum is defined as

$$\langle \mathcal{S}(\vec{k}_1)\mathcal{S}(\vec{k}_2)\rangle \equiv (2\pi)^3 \mathcal{P}_S(\vec{k}_1)\delta^{(3)}(\vec{k}_1 + \vec{k}_2),$$
(4.5)

where $S(\vec{k})$ denotes the Fourier component of the isocurvature perturbation $S(\vec{x})$. Taking account of the leading term of (4.4) and using the power spectrum of δa_* , $\mathcal{P}_{\delta a_*}(\vec{k}) = H_{\text{inf}}^2/2k^3$, we obtain the dimensionless power spectrum,

$$\Delta_S^2 \equiv \frac{k^3}{2\pi^2} \mathcal{P}_S(\vec{k}) \simeq \left(3R_a \frac{\partial \mathcal{N}}{\partial \theta_{\rm ini}} \frac{H_{\rm inf}}{2\pi f_a}\right)^2 \equiv (R_a \Delta_a)^2. \tag{4.6}$$

where we have defined Δ_a for later use. This formula is a useful form to estimate the isocurvature perturbation numerically. Noting that the e-folding number is measured from the initial flat slicing to the final slicing of $\delta \rho_a = 0$, we can obtain its derivative by taking the difference of the e-folding numbers for slightly different initial positions. Numerically, it is sufficient to follow each e-folding number until the axion number density becomes equal to a fixed value after n_a/s becomes constant with time. Specifically, we have the relation $n_{\rm I}(T_E) = n_{\rm II}(T_E + \Delta T)$, where T_E is an arbitrary temperature (lower than $T_{\rm osc}$ or $T_{\rm osc2}$) on the final slicing, $n_{\rm I}$ is the number density for the initial position $\theta_{\rm ini}$, and $n_{\rm II}$ is the number density for $\theta_{\rm ini} + \Delta \theta$. After the (final) coherent oscillation started, n/s becomes constant with time, and so we get

$$\frac{s(T_E + \Delta T_E)}{s(T_E)} = \frac{n_{\rm I}/s}{n_{\rm II}/s}.$$
(4.7)

Thus the difference of the e-folding number is written by

$$\Delta \mathcal{N} = -\frac{1}{3} \ln \left[\frac{s(T_E + \Delta T)}{s(T_E)} \right] = -\frac{1}{3} \ln \left[\frac{n_{\rm I}/s}{n_{\rm II}/s} \right],\tag{4.8}$$

which is independent of the temperature T_E but depends only on $\Delta\theta$ as we expected. Thus we can evaluate the isocurvature perturbation by calculating the ratio of n/s for slightly different initial conditions.

Using (4.6), it is also possible to obtain the analytical formula [32],

$$\Delta_S^2 \simeq \left(R_a \frac{\partial \ln \Omega_a}{\partial \theta_{\rm ini}} \frac{H_{\rm inf}}{2\pi f_a} \right)^2. \tag{4.9}$$

Although it is straightforward to estimate the isocurvature perturbation from this formula in the smooth shift regime, we need somewhat careful estimate in the trapping regime because

¹⁰We note that this expansion is not always justified. In particular, if the e-folding number is extremely sensitive to the initial position, such an expansion could break down. This might be the case of the deep trapping regime because even a tiny difference in the initial condition could result in a large difference in the oscillation phase after many oscillations. We have confirmed the validity of this expansion in the parameter region studied in this paper.

the axion abundance is determined mainly by the amplitude θ_{osc2} at T_{osc2} and thus is not apparently dependent on θ_{ini} . Noting that the axion fluctuation δa is diluted in proportion to $R^{-3/2}$ when the axion oscillates around the quadratic potential, we obtain the fluctuation at T_{osc2} as, $\delta a_{osc2} \simeq (T_{osc2}/T_{osc})^{3/2} \delta a_*$. Thus, in the trapping regime, the isocurvature perturbation is given by

$$\Delta_S^2 \simeq \left(R_a \frac{\partial \ln \Omega_a}{\partial \theta_{\rm osc2}} \left(\frac{T_{\rm osc2}}{T_{\rm osc}} \right)^{\frac{3}{2}} \frac{H_{\rm inf}}{2\pi f_a} \right)^2. \tag{4.10}$$

The suppression factor can be written as

$$\left(\frac{T_{\rm osc2}}{T_{\rm osc}}\right)^{\frac{3}{2}} = \left(\frac{(1.67)^2 \pi^2 g_*(T_{\rm osc}) \Lambda_{\rm QCD}^4}{90NM_{\rm Pl}^2 m_{a,0}^2}\right)^{\frac{3}{8}} \cdot (N^{\frac{1}{4}}r)^{-\frac{2}{b}-1}$$
$$\simeq 1.5 \times 10^{-2} N^{-\frac{3}{8}} \left(\frac{Nr^4}{3 \times 10^{-4}}\right)^{-0.57} \left(\frac{f_a}{10^{12} \,\,{\rm GeV}}\right)^{\frac{3}{4}}.$$
 (4.11)

The suppression becomes stronger for larger r and smaller f_a . Note that the above estimate does not take account of the anharmonic effect of the oscillations around the false vacuum, nor the axion dynamics when the false vacuum disappears and the trapping ends. In fact it is not possible to completely separate the trapping regime from the subsequent oscillations, and the above analytical estimate should be considered as a rough order evaluation. Further refinements require taking account of the effects of the velocity of the axion field and the evolution of the axion fluctuation in a time-dependent potential that deviates significantly from the quadratic one toward the end of the trapping, which is beyond the scope of this paper. As we shall see shortly, however, the above analytical estimate gives an overall good fit to the numerical results, and the dependence on θ_{ini} is relatively mild.

The recent Planck data constrains the scale-invariant and uncorrelated isocurvature perturbation as [83]:

$$\beta_{\rm iso}(k_0) < 0.038 \ (95\% {\rm CL}),$$
(4.12)

where $k_0 = 0.05 \text{ Mpc}^{-1}$ and β_{iso} is defined as the ratio between the power spectrum of the adiabatic perturbation and the isocurvature one, $\beta_{\text{iso}} \equiv \mathcal{P}_S/\mathcal{P}_{\zeta}$. Thus the current upper bound on the isocurvature power spectrum reads

$$\Delta_S^2 < 8.3 \times 10^{-11},\tag{4.13}$$

which severely constrains the inflation scale H_{inf} .

4.2 Numerical results

Here we present our numerical results of the axionic isocurvature power spectrum. In Fig. 9 we show the results of the isocurvature power spectrum (left) and the axion abundance in the trapping regime (right) as a function of θ_{ini} . We set N = 3, r = 0.1, $\theta_H = 10^{-7}$, $f_a = 10^{12}$ GeV, and $H_{\text{inf}} = 5 \times 10^7$ GeV. We note again that the result is not sensitive to θ_H unless it is of the order of unity. The red and blue bullets denote the numerical values of Δ_a^2 and $\Omega_a h^2$. The black dashed lines are the analytical results, (4.9) and (4.10). In the smooth shift regime, the numerical results are consistent with the analytical one, and

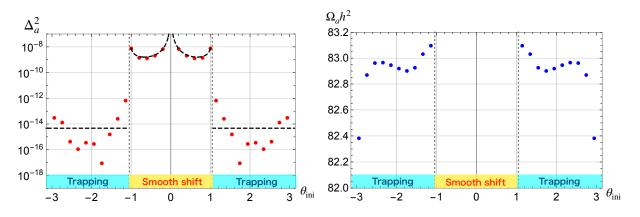


Figure 9. The isocurvature power spectrum (left) and the axion abundance (right) as a function of the initial position. We set N = 3, r = 0.1, $\theta_H = 10^{-7}$, $f_a = 10^{12}$ GeV, and $H_{inf} = 5 \times 10^7$ GeV. The red (blue) bullets denote the numerical results of the isocurvature power spectrum (abundance), and the black dashed line is the analytical formula (4.9) and (4.10). The gray dotted lines represent the maxima of the PQ breaking term.

the anharmonic effect starts to be effective and enhances the isocurvature perturbation at $\theta_{\rm ini} \gtrsim \pi/6$. In the trapping regime, the isocurvature perturbation is significantly suppressed because the axion fluctuation is damped due to the cosmic expansion from the onset of the first oscillations until the secondary oscillations. Note that the time derivative of the axion field at $T \sim T_{\rm osc2}$ makes the $\theta_{\rm ini}$ -dependence complicated in the trapping regime. When the potential barrier disappears at $T \sim T_{\rm osc2}$, the axion generically has a small velocity which depends on the evolution during many oscillations in the false vacuum as well as the anharmonicity of the PQ breaking term. If the axion has a velocity in the opposite direction with the shift of the potential minimum, then its abundance is slightly enhanced because the onset of oscillations is delayed. In the opposite case, the abundance is suppressed for similar reason. As a result, one can see complicated wiggles in the behavior of the axion abundance as well as the isocurvature power spectrum. Such complicated dependence is not taken into account in our analytic estimate. Turning to the dependence of the axion abundance on $\theta_{\rm ini}$, we find that it has a local minimum and maximum at $|\theta_{\rm ini}| \approx 1.7$ and 2.4. At these points, $\partial \Omega_a / \partial \theta_*$ vanishes, which means that the isocurvature fluctuations disappear in the linear approximation. Indeed, it can be seen that the isocurvature fluctuations are very small around the corresponding initial values.

In the trapping regime, the isocurvature fluctuations are indeed suppressed as expected by our analytical solution, but the dependence on the initial value and the decay constant cannot be reproduced accurately. Next, let us check the dependence of on r. In Fig. 10 we show the r-dependence of Δ_a^2 for the trapping regime, where we take N = 3, $\theta_H = 0$, $\theta_{\text{ini}} = 3/2$, $f_a = 10^{12}$ GeV, and $H_{\text{inf}} = 5 \times 10^7$ GeV. The adopted parameters are same as in Fig. 9, from which one can see that the analytical and numerical results agree with each other at $\theta_{\text{ini}} = 3/2$. This value of θ_{ini} was chosen in order to check numerically the r-dependence of the analytical solution of the isocurvature fluctuation. The red bullets denote the numerical results, and the blue dotted line denotes the analytic solution (4.10) with the quadratic approximation. At $r \gtrsim 0.01$ where (3.4) is satisfied, one can see that the isocurvature perturbation is more suppressed for higher r. This is because the axion is trapped at a wrong vacuum for a longer time for higher r, i.e. $T_{\text{osc}} \gg T_{\text{osc}2}$, and the

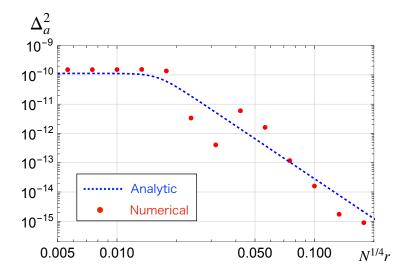


Figure 10. The isocurvature power spectrum as a function of r for $f_a = 10^{12}$ GeV, N = 3, $\theta_H = 0$, $\theta_{\text{ini}} = 3/2$, and $H_{\text{inf}} = 5 \times 10^7$ GeV. The red bullets denote the numerical results. The blue dotted line denotes the analytic formula (4.10) with the quadratic approximation.

axionic fluctuations are suppressed due to the cosmic expansion. Thus, the dependence of the isocurvature perturbation on r is well explained by the analytical estimate. But we note that the overall agreement is partly due to our choice of θ_{ini} , as described above.

Lastly let us derive the isocurvature bound on the axion DM in our scenario. Using the observational bound (4.13), we obtain Fig. 11, which shows the upper bound on the Hubble parameter H_{inf} during inflation as a function of f_a in the case of the smooth shift regime. We set N = 3, $\theta_H = 0$, and $\Omega_a = \Omega_{\rm DM}$. The last condition fixes $\theta_{\rm ini}$. The red bullet (•), green circle (\circ), and blue diamond (\diamond) denote the numerical results for $N^{1/2}r =$ 0.01, 0.1, and 0.5, respectively. In each case, numerical results correspond to the result for $\theta_{ini} = 1, 0.8, 0.6, 0.4, 0.2, 0.1, 0.05, 0.025$ in the order from the left point. The green dashed and blue solid line denote the analytical results for $N^{1/2}r = 0.1$ and 0.5, respectively. The purple dotted line represents the analytical result for the conventional QCD axion. Here we have taken into account the anharmonic effect. One can see that the isocurvature bound on $H_{\rm inf}$ is relaxed compared to the conventional case, and we have $H_{\rm inf} \leq 10^8 - 10^9 \,\,{\rm GeV}$ for $f_a \gtrsim 10^{13}$ GeV. This is because the axion abundance is suppressed due to the adiabatic suppression mechanism and the early oscillations, and θ_{ini} increases in order for the axion abundance to explain DM. Note that $\Delta_S^2 \propto 1/\theta_{\rm ini}^2$ in the harmonic approximation. For $f_a \lesssim 10^{12}$ GeV, the isocurvature bound becomes tighter than the usual case because of the anharmonic effect, because we need to put the initial position of the axion near top of the PQ breaking term to explain DM.

We show in Fig. 12 the isocurvature bound on H_{inf} for the trapping regime. We take N = 3, $\theta_H = 0$, and $\Omega_a = \Omega_{\text{DM}}$ which sets $N^{1/4}r \sim 0.02$. The red bullet (•), green diamond (\diamondsuit) , and blue circle (\circ) denote the numerical results for $\theta_{\text{ini}} = 5/4, 3/2$, and 7/4, respectively. The blue solid line represents the analytical result (4.10). The purple star (\star) and the purple dotted line denote the numerical and analytical results for the conventional case, respectively. Interestingly, the isocurvature bound is much more relaxed than the conventional result especially for small $f_a \leq \mathcal{O}(10^{10})$ GeV. This is because of the suppression of the axionic fluctuation by the cosmic expansion. As expected, the analytical results agree reasonably

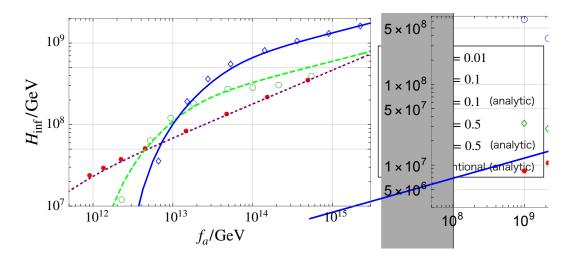


Figure 11. The upper bound on the Hubble parameter H_{inf} during inflation as a function of f_a for the smooth shift regime. We take N = 3, $\theta_H = 0$, and $\Omega_a = \Omega_{\text{DM}}$. The red bullet, green circle, and blue diamond denote the numerical results for $N^{1/2}r = 0.01, 0.1$, and 0.5. The green dashed and blue solid line denote the analytical results for $N^{1/2}r = 0.1$ and 0.5, respectively. The purple dotted line represents the analytical result for the conventional QCD axion.

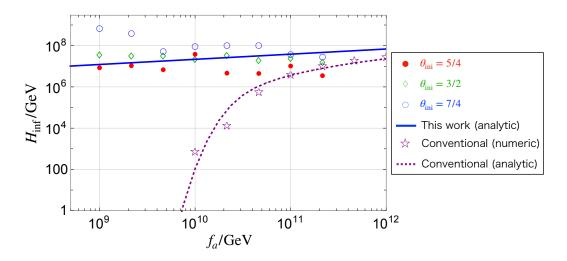


Figure 12. The upper bound on the Hubble parameter H_{inf} during inflation as a function of f_a for the trapping regime. We take N = 3, $\theta_H = 0$, and $\Omega_a = \Omega_{\text{DM}}$. The red bullet (•), green diamond (\diamond), and blue circle (•) denote the numerical results for $\theta_{\text{ini}} = 5/4, 3/2$, and 7/4, respectively. The blue solid line represents the analytical result (4.10). The purple star (*) and the purple dotted line denote the numerical and analytical results for the conventional case, respectively. The gray shaded region is the lower bound on f_a from astrophysical facts.

well with the numerical ones, but do not fully explain the dependence on f_a and θ_{ini} .

5 Discussion and conclusions

We have thus far focused on the case of N = 3 in our numerical calculations. In the case of N = 2, when the axion is trapped at a wrong vacuum $\theta = \pi$, the final abundance can be strongly enhanced due to the anharmonic effect in addition to the trapping effect, because

the minimum turns into a potential maximum at $T \leq T_{\text{osc2}}$. In the case of even integer N, the situation is similar, and one of the vacua is located near $\theta = \pi$, if $|\theta_H| \ll 1$. A similar situation was studied in Ref. [49] using the Witten effect, where the enhanced abundance of the axion produces primordial black holes. On the other hand, the usual enhancement of the isocurvature perturbations due to the anharmonic effect is expected to be milder because of the early oscillations. These issues will be studied elsewhere.

Let us briefly comment on the high quality problem of the PQ symmetry. Our work has opened up a new parameter region allowed for the axion DM. In particular, the axion abundance can be significantly enhanced in the trapping regime due to the extra PQ breaking, and its abundance is independent of f_a . As a result, if we assume the anthropic bound on the axion DM is close to the observed DM abundance, the size of the PQ breaking should satisfy $r \leq 0.02$. Thus, the quality problem is equivalent to fine-tuning the relative phase as $|\theta_{\rm H}| \leq 10^{-3}$ (see Fig. 6). One of the important implications we have obtained is that the quality problem of the PQ symmetry becomes closely related to the anthropic argument on the axion DM abundance when there is extra breaking of the PQ symmetry.

Throughout this paper we have focused on the pre-inflationary scenario where the PQ symmetry is already spontaneously broken during inflation. One can also consider the post-inflationary scenario where the PQ symmetry is spontaneously broken after inflation. In this case there appear the axionic strings as topological defects at the phase transition. In contrast to the ordinary scenario, domain walls separating the different vacua of V_{PQ} appear when the axion starts to oscillate, if $T_{\rm osc} > T_{\rm osc}^{(\rm conv)}$. Then the domain walls experience the energy bias and some of them disappear when $V_{\rm QCD}$ becomes important. If the domain wall number is equal to unity, the entire string-wall network decay into axions. The decay process of the string-wall network is analogous to that considered in Ref. [84], where the domain walls appear due to the extra PQ breaking term induced by hidden monopoles via the Witten effect [51]. The evolution of the string-wall network is thus significantly affected by the PQ breaking term, and it is worth studying its effect on the abundance of axions produced from those topological defects.

The parameter region for DM axion is extended by the explicit PQ breaking effect. In the trapping regime, the DM abundance can be explained independently of f_a if $r \sim 0.02$. In particular, it is very attractive that the axion with $f_a \leq 10^{11}$ GeV is allowed. Such a relatively heavy axion coupled to photon can be searched for by DM axion search experiments, such as ADMX [85], MADMAX [86], ORGAN [87], and TOORAD [88]. Moreover, a new way to detect DM axion with $f_a \sim 10^{10} - 10^{11}$ GeV using a correlation with "condensed matter axion" has been proposed recently [89]. We have also shown that, in the smooth shift regime, the axion abundance is suppressed, and so one can relax the fine-tuning of θ_{ini} to have the right DM abundance by axions for $f_a \gtrsim 10^{13}$ GeV. Such relatively light axions can be searched for by ABRACADABRA [90] or DMRadio [91, 92], and KLASH [93].

In this paper we have studied cosmological effects of explicit PQ breaking on the QCD axion DM. We have opened up a new parameter region. In the smooth shift regime, $|\theta_{\rm ini} - \theta_H| \lesssim \pi/N$, the axion with $f_a \gtrsim 10^{12}$ GeV can explain dark matter with a milder tuning of $\theta_{\rm ini}$ than the conventional case, thanks to the adiabatic suppression. In the trapping regime, $|\theta_{\rm ini} - \theta_H| \gtrsim \pi/N$, if $r \simeq 0.02$ and $f_a \lesssim 10^{11}$ GeV, the axion explains all DM, almost independent of f_a . Both cases have important implications for the current or projected axion search experiments. We have also estimated the isocurvature power spectrum analytically and numerically. In both regimes, the isocurvature perturbation can be suppressed compared to the conventional QCD axion without PQ breaking potentials. The upper bound on $H_{\rm inf}$ is given by ~ $10^8 - 10^9$ GeV in the smooth shift regime and ~ $10^7 - 10^8$ GeV in the trapping regime. We emphasize that in the trapping regime, since the isocurvature perturbation is suppressed without the enhancement due to the anharmonic effect, the isocurvature bound can be relaxed by many orders of magnitude with respect to the normal scenario. Together with the fact that the final axion abundance is independent of f_a , we have opened up a scenario that allows the axion with $f_a \leq 10^{11}$ GeV to explain all DM without running afoul of the isocurvature bounds. The price we have to pay is to introduce an extra PQ breaking term with $N^{1/4}r \approx 0.02$ and $|\theta_H| \leq 10^{-3}$. This requires a mild tuning of the relative phase of the PQ breaking. Conversely, if θ_H is near the upper limit, it could be observed through nEDM in the near future.

Acknowledgments

The present work is supported by the Graduate Program on Physics for the Universe of Tohoku University (S.N.), JST SPRING, Grant Number JPMJSP2114 (S.N.), Leading Young Researcher Overseas Visit Program at Tohoku University (F.T.), JSPS KAKENHI Grant Numbers 17H02878 (F.T.), 20H01894 (F.T.) and 20H05851 (F.T.), and also by the National Research Foundation (NRF) of Korea grant funded by the Korea government: Grants No. 2018R1C1B6006061 (K.S.J.) and No. 2021R1A4A5031460 (K.S.J.).

A Useful equations for numerical calculations

Here we derive a useful equation of motion for numerical calculations. First let us rewrite the equation of motion (3.14) using the dimensionless time $\tau \equiv T_n/T$, where T_n is an arbitrary normalization factor of mass-dimension one [48]. Taking account of the temperaturedependence of g_* and g_{*s} , we obtain the time derivative of the temperature

$$\frac{dT}{dt} = -\frac{\pi}{M_{\rm Pl}} \sqrt{\frac{g_*(T)}{10}} \frac{s(T)}{s'(T)} T^2$$

$$= -HT \left(\frac{3\tau K(\tau)}{\sqrt{g_*(\tau)}}\right),$$
(A.1)

where $K(\tau)$ is defined as

$$K(\tau) \equiv \frac{\sqrt{g_*(\tau)}}{3\tau} \frac{g_{*s}(\tau)}{g_{*s}(\tau) - \tau g_{*s}'(\tau)/3}.$$
 (A.2)

We refer to Ref. [58] for the detailed temperature dependence of g_* and g_{*s} . Assuming g_{*s} does not depend on the temperature, one can see that this relation is consistent with the usual one, dT/dt = -HT or H = 1/2t. In other words, $K(\tau)$ represents the time-dependence of g_{*s} . Using this relation, we can obtain the derivative of the time t

$$\frac{d}{dt} = \sqrt{\frac{\pi^2 T_n^4}{10M_{\rm Pl}^2}} K(\tau) \frac{d}{d\tau}.$$
 (A.3)

Thus the equation of motion (3.14) becomes

$$K^{2}(\tau)\frac{d^{2}\theta}{d\tau^{2}} + K(\tau)\left[\frac{dK}{d\tau} + \sqrt{g_{*}}\tau^{-2}\right]\frac{d\theta}{d\tau} + \frac{10M_{\rm Pl}^{2}}{\pi^{2}T_{n}^{4}f_{a}}V'(a) = 0,$$
(A.4)

where $\theta \equiv a/f_a$. This equation is applicable to a homogeneous scalar field with any differentiable potential. Note that in the above derivation we use only the fact $sR^3(T) = \text{const.}$ with R(T) a scale factor, so (A.4) generally holds. We substitute the potential (2.6) for (A.4) and obtain the equation

$$K^{2}(\tau)\frac{d^{2}\theta}{d\tau^{2}} + K(\tau)\left[\frac{dK}{d\tau} + \sqrt{g_{*}(\tau)}\tau^{-2}\right]\frac{d\theta}{d\tau} + \frac{10M_{\rm Pl}^{2}}{\pi^{2}T_{n}^{4}}\left[m_{a}^{2}(\tau)\sin\theta + Nr^{4}m_{a,0}^{2}\sin\left(N\left(\theta - \theta_{H}\right)\right)\right] = 0.$$
(A.5)

References

- T. Higaki, K. S. Jeong, N. Kitajima and F. Takahashi, Quality of the Peccei-Quinn symmetry in the Aligned QCD Axion and Cosmological Implications, JHEP 06 (2016) 150 [1603.02090].
- [2] R. D. Peccei and H. R. Quinn, CP Conservation in the Presence of Instantons, Phys. Rev. Lett. 38 (1977) 1440.
- [3] R. D. Peccei and H. R. Quinn, Constraints Imposed by CP Conservation in the Presence of Instantons, Phys. Rev. D 16 (1977) 1791.
- [4] S. Weinberg, A New Light Boson?, Phys. Rev. Lett. 40 (1978) 223.
- [5] F. Wilczek, Problem of Strong P and T Invariance in the Presence of Instantons, Phys. Rev. Lett. 40 (1978) 279.
- [6] J. Jaeckel and A. Ringwald, The Low-Energy Frontier of Particle Physics, Ann. Rev. Nucl. Part. Sci. 60 (2010) 405 [1002.0329].
- [7] A. Ringwald, Exploring the Role of Axions and Other WISPs in the Dark Universe, Phys. Dark Univ. 1 (2012) 116 [1210.5081].
- [8] P. Arias, D. Cadamuro, M. Goodsell, J. Jaeckel, J. Redondo and A. Ringwald, WISPy Cold Dark Matter, JCAP 06 (2012) 013 [1201.5902].
- [9] P. W. Graham, I. G. Irastorza, S. K. Lamoreaux, A. Lindner and K. A. van Bibber, Experimental Searches for the Axion and Axion-Like Particles, Ann. Rev. Nucl. Part. Sci. 65 (2015) 485 [1602.00039].
- [10] D. J. E. Marsh, Axion Cosmology, Phys. Rept. 643 (2016) 1 [1510.07633].
- [11] I. G. Irastorza and J. Redondo, New experimental approaches in the search for axion-like particles, Prog. Part. Nucl. Phys. 102 (2018) 89 [1801.08127].
- [12] L. Di Luzio, M. Giannotti, E. Nardi and L. Visinelli, The landscape of QCD axion models, Phys. Rept. 870 (2020) 1 [2003.01100].
- [13] J. Preskill, M. B. Wise and F. Wilczek, Cosmology of the Invisible Axion, Phys. Lett. B 120 (1983) 127.
- [14] L. F. Abbott and P. Sikivie, A Cosmological Bound on the Invisible Axion, Phys. Lett. B 120 (1983) 133.
- [15] M. Dine and W. Fischler, The Not So Harmless Axion, Phys. Lett. B 120 (1983) 137.
- [16] PLANCK collaboration, N. Aghanim et al., Planck 2018 results. VI. Cosmological parameters, Astron. Astrophys. 641 (2020) A6 [1807.06209].
- [17] P. W. Graham and A. Scherlis, Stochastic axion scenario, Phys. Rev. D 98 (2018) 035017
 [1805.07362].

- [18] F. Takahashi, W. Yin and A. H. Guth, QCD axion window and low-scale inflation, Phys. Rev. D 98 (2018) 015042 [1805.08763].
- [19] S.-Y. Ho, F. Takahashi and W. Yin, Relaxing the Cosmological Moduli Problem by Low-scale Inflation, JHEP 04 (2019) 149 [1901.01240].
- [20] S. Nakagawa, F. Takahashi and W. Yin, Stochastic Axion Dark Matter in Axion Landscape, JCAP 05 (2020) 004 [2002.12195].
- [21] M. Reig, The Stochastic Axiverse, JHEP 09 (2021) 207 [2104.09923].
- [22] L. B. Leinson, Axion mass limit from observations of the neutron star in Cassiopeia A, JCAP 08 (2014) 031 [1405.6873].
- [23] K. Hamaguchi, N. Nagata, K. Yanagi and J. Zheng, Limit on the Axion Decay Constant from the Cooling Neutron Star in Cassiopeia A, Phys. Rev. D 98 (2018) 103015 [1806.07151].
- [24] L. B. Leinson, Constraints on axions from neutron star in HESS J1731-347, JCAP 11 (2019) 031 [1909.03941].
- [25] M. Buschmann, C. Dessert, J. W. Foster, A. J. Long and B. R. Safdi, Upper Limit on the QCD Axion Mass from Isolated Neutron Star Cooling, 2111.09892.
- [26] R. Mayle, J. R. Wilson, J. R. Ellis, K. A. Olive, D. N. Schramm and G. Steigman, Constraints on Axions from SN 1987a, Phys. Lett. B 203 (1988) 188.
- [27] G. Raffelt and D. Seckel, Bounds on Exotic Particle Interactions from SN 1987a, Phys. Rev. Lett. 60 (1988) 1793.
- [28] M. S. Turner, Axions from SN 1987a, Phys. Rev. Lett. 60 (1988) 1797.
- [29] J. H. Chang, R. Essig and S. D. McDermott, Supernova 1987A Constraints on Sub-GeV Dark Sectors, Millicharged Particles, the QCD Axion, and an Axion-like Particle, JHEP 09 (2018) 051 [1803.00993].
- [30] P. Carenza, T. Fischer, M. Giannotti, G. Guo, G. Martínez-Pinedo and A. Mirizzi, Improved axion emissivity from a supernova via nucleon-nucleon bremsstrahlung, JCAP 10 (2019) 016 [1906.11844].
- [31] D. H. Lyth, A Limit on the Inflationary Energy Density From Axion Isocurvature Fluctuations, Phys. Lett. B 236 (1990) 408.
- [32] T. Kobayashi, R. Kurematsu and F. Takahashi, Isocurvature Constraints and Anharmonic Effects on QCD Axion Dark Matter, JCAP 09 (2013) 032 [1304.0922].
- [33] R. T. Co, E. Gonzalez and K. Harigaya, Axion Misalignment Driven to the Hilltop, JHEP 05 (2019) 163 [1812.11192].
- [34] F. Takahashi and W. Yin, QCD axion on hilltop by a phase shift of π , JHEP 10 (2019) 120 [1908.06071].
- [35] J. Huang, A. Madden, D. Racco and M. Reig, Maximal axion misalignment from a minimal model, JHEP 10 (2020) 143 [2006.07379].
- [36] R. Kallosh, A. D. Linde, D. A. Linde and L. Susskind, Gravity and global symmetries, Phys. Rev. D 52 (1995) 912 [hep-th/9502069].
- [37] T. Banks and N. Seiberg, Symmetries and Strings in Field Theory and Gravity, Phys. Rev. D 83 (2011) 084019 [1011.5120].
- [38] E. Witten, Symmetry and Emergence, Nature Phys. 14 (2018) 116 [1710.01791].
- [39] D. Harlow and H. Ooguri, Constraints on Symmetries from Holography, Phys. Rev. Lett. 122 (2019) 191601 [1810.05337].

- [40] D. Harlow and H. Ooguri, Symmetries in quantum field theory and quantum gravity, Commun. Math. Phys. 383 (2021) 1669 [1810.05338].
- [41] T. Higaki, K. S. Jeong, N. Kitajima and F. Takahashi, The QCD Axion from Aligned Axions and Diphoton Excess, Phys. Lett. B 755 (2016) 13 [1512.05295].
- [42] T. Higaki, K. S. Jeong, N. Kitajima, T. Sekiguchi and F. Takahashi, Topological Defects and nano-Hz Gravitational Waves in Aligned Axion Models, JHEP 08 (2016) 044 [1606.05552].
- [43] A. J. Long, Cosmological Aspects of the Clockwork Axion, JHEP 07 (2018) 066 [1803.07086].
- [44] C.-W. Chiang and B.-Q. Lu, Testing clockwork axion with gravitational waves, JCAP 05 (2021) 049 [2012.14071].
- [45] M. Kawasaki, F. Takahashi and M. Yamada, Suppressing the QCD Axion Abundance by Hidden Monopoles, Phys. Lett. B 753 (2016) 677 [1511.05030].
- [46] Y. Nomura, S. Rajendran and F. Sanches, Axion Isocurvature and Magnetic Monopoles, Phys. Rev. Lett. 116 (2016) 141803 [1511.06347].
- [47] M. Kawasaki, F. Takahashi and M. Yamada, Adiabatic suppression of the axion abundance and isocurvature due to coupling to hidden monopoles, JHEP 01 (2018) 053 [1708.06047].
- [48] S. Nakagawa, F. Takahashi and M. Yamada, Trapping Effect for QCD Axion Dark Matter, JCAP 05 (2021) 062 [2012.13592].
- [49] N. Kitajima and F. Takahashi, Primordial Black Holes from QCD Axion Bubbles, JCAP 11 (2020) 060 [2006.13137].
- [50] L. Di Luzio, B. Gavela, P. Quilez and A. Ringwald, *Dark matter from an even lighter QCD axion: trapped misalignment*, *JCAP* **10** (2021) 001 [2102.01082].
- [51] E. Witten, Dyons of Charge e theta/2 pi, Phys. Lett. B 86 (1979) 283.
- [52] W. Fischler and J. Preskill, DYON AXION DYNAMICS, Phys. Lett. B 125 (1983) 165.
- [53] A. Hook, Solving the Hierarchy Problem Discretely, Phys. Rev. Lett. 120 (2018) 261802 [1802.10093].
- [54] A. D. Linde, Relaxing the cosmological moduli problem, Phys. Rev. D 53 (1996) R4129 [hep-th/9601083].
- [55] K. Nakayama, F. Takahashi and T. T. Yanagida, On the Adiabatic Solution to the Polonyi/Moduli Problem, Phys. Rev. D 84 (2011) 123523 [1109.2073].
- [56] NEDM collaboration, C. Abel et al., Measurement of the permanent electric dipole moment of the neutron, Phys. Rev. Lett. 124 (2020) 081803 [2001.11966].
- [57] S. Borsanyi et al., Calculation of the axion mass based on high-temperature lattice quantum chromodynamics, Nature 539 (2016) 69 [1606.07494].
- [58] K. Saikawa and S. Shirai, Primordial gravitational waves, precisely: The role of thermodynamics in the Standard Model, JCAP 05 (2018) 035 [1803.01038].
- [59] G. Grilli di Cortona, E. Hardy, J. Pardo Vega and G. Villadoro, The QCD axion, precisely, JHEP 01 (2016) 034 [1511.02867].
- [60] M. Gorghetto and G. Villadoro, Topological Susceptibility and QCD Axion Mass: QED and NNLO corrections, JHEP 03 (2019) 033 [1812.01008].
- [61] RM123 collaboration, G. M. de Divitiis, R. Frezzotti, V. Lubicz, G. Martinelli, R. Petronzio, G. C. Rossi et al., *Leading isospin breaking effects on the lattice*, *Phys. Rev. D* 87 (2013) 114505 [1303.4896].
- [62] MILC collaboration, S. Basak et al., Electromagnetic effects on the light hadron spectrum, J. Phys. Conf. Ser. 640 (2015) 012052 [1510.04997].

- [63] R. Horsley et al., Isospin splittings of meson and baryon masses from three-flavor lattice QCD + QED, J. Phys. G 43 (2016) 10LT02 [1508.06401].
- [64] M. Dine and N. Seiberg, String Theory and the Strong CP Problem, Nucl. Phys. B 273 (1986) 109.
- [65] S. M. Barr and D. Seckel, Planck scale corrections to axion models, Phys. Rev. D 46 (1992) 539.
- [66] M. Kamionkowski and J. March-Russell, Planck scale physics and the Peccei-Quinn mechanism, Phys. Lett. B 282 (1992) 137 [hep-th/9202003].
- [67] M. Kamionkowski and J. March-Russell, Are textures natural?, Phys. Rev. Lett. 69 (1992) 1485 [hep-th/9201063].
- [68] R. Holman, S. D. H. Hsu, T. W. Kephart, E. W. Kolb, R. Watkins and L. M. Widrow, Solutions to the strong CP problem in a world with gravity, Phys. Lett. B 282 (1992) 132 [hep-ph/9203206].
- [69] L. M. Carpenter, M. Dine and G. Festuccia, Dynamics of the Peccei Quinn Scale, Phys. Rev. D 80 (2009) 125017 [0906.1273].
- [70] L. M. Carpenter, M. Dine, G. Festuccia and L. Ubaldi, Axions in Gauge Mediation, Phys. Rev. D 80 (2009) 125023 [0906.5015].
- [71] D. H. Lyth, Axions and inflation: Sitting in the vacuum, Phys. Rev. D 45 (1992) 3394.
- [72] L. Visinelli and P. Gondolo, Dark Matter Axions Revisited, Phys. Rev. D 80 (2009) 035024
 [0903.4377].
- [73] G. Ballesteros, J. Redondo, A. Ringwald and C. Tamarit, Standard Model—axion—seesaw—Higgs portal inflation. Five problems of particle physics and cosmology solved in one stroke, JCAP 08 (2017) 001 [1610.01639].
- [74] K. J. Bae, J.-H. Huh and J. E. Kim, Update of axion CDM energy, JCAP 09 (2008) 005 [0806.0497].
- [75] A. A. Starobinsky, Multicomponent de Sitter (Inflationary) Stages and the Generation of Perturbations, JETP Lett. 42 (1985) 152.
- [76] M. Sasaki and E. D. Stewart, A General analytic formula for the spectral index of the density perturbations produced during inflation, Prog. Theor. Phys. 95 (1996) 71 [astro-ph/9507001].
- [77] D. Wands, K. A. Malik, D. H. Lyth and A. R. Liddle, A New approach to the evolution of cosmological perturbations on large scales, Phys. Rev. D 62 (2000) 043527 [astro-ph/0003278].
- [78] D. H. Lyth, K. A. Malik and M. Sasaki, A General proof of the conservation of the curvature perturbation, JCAP 05 (2005) 004 [astro-ph/0411220].
- [79] R. L. Arnowitt, S. Deser and C. W. Misner, The Dynamics of general relativity, Gen. Rel. Grav. 40 (2008) 1997 [gr-qc/0405109].
- [80] M. Kawasaki, K. Nakayama, T. Sekiguchi, T. Suyama and F. Takahashi, Non-Gaussianity from isocurvature perturbations, JCAP 11 (2008) 019 [0808.0009].
- [81] D. Langlois, F. Vernizzi and D. Wands, Non-linear isocurvature perturbations and non-Gaussianities, JCAP 12 (2008) 004 [0809.4646].
- [82] M. Kawasaki, K. Nakayama, T. Sekiguchi, T. Suyama and F. Takahashi, A General Analysis of Non-Gaussianity from Isocurvature Perturbations, JCAP 01 (2009) 042 [0810.0208].
- [83] PLANCK collaboration, Y. Akrami et al., Planck 2018 results. X. Constraints on inflation, Astron. Astrophys. 641 (2020) A10 [1807.06211].
- [84] R. Sato, F. Takahashi and M. Yamada, Unified Origin of Axion and Monopole Dark Matter, and Solution to the Domain-wall Problem, Phys. Rev. D 98 (2018) 043535 [1805.10533].

- [85] I. Stern, ADMX Status, PoS ICHEP2016 (2016) 198 [1612.08296].
- [86] MADMAX WORKING GROUP collaboration, A. Caldwell, G. Dvali, B. Majorovits, A. Millar, G. Raffelt, J. Redondo et al., *Dielectric Haloscopes: A New Way to Detect Axion Dark Matter*, *Phys. Rev. Lett.* **118** (2017) 091801 [1611.05865].
- [87] B. T. McAllister, G. Flower, E. N. Ivanov, M. Goryachev, J. Bourhill and M. E. Tobar, The ORGAN Experiment: An axion haloscope above 15 GHz, Phys. Dark Univ. 18 (2017) 67 [1706.00209].
- [88] D. J. E. Marsh, K.-C. Fong, E. W. Lentz, L. Smejkal and M. N. Ali, Proposal to Detect Dark Matter using Axionic Topological Antiferromagnets, Phys. Rev. Lett. 123 (2019) 121601 [1807.08810].
- [89] S. Chigusa, T. Moroi and K. Nakayama, Axion/Hidden-Photon Dark Matter Conversion into Condensed Matter Axion, 2102.06179.
- [90] ABRACADABRA collaboration, R. Henning et al., ABRACADABRA, A Search for Low-Mass Axion Dark Matter, in 13th Patras Workshop on Axions, WIMPs and WISPs, pp. 28–31, 2018, DOI.
- [91] https://irwinlab.sites.stanford.edu/dark-matter-radio-dmradio.
- [92] https://indico.mit.edu/event/151/contributions/295/attachments/96/172/Dark% 20Matter%20Radio_CambridgeAxions2021.pdf.
- [93] D. Alesini, D. Babusci, D. Di Gioacchino, C. Gatti, G. Lamanna and C. Ligi, *The KLASH Proposal*, 1707.06010.