# FamilySeer: Towards Optimized Tensor Codes by Exploiting Computation Subgraph Similarity

Shanjun Zhang, Mingzhen Li, Hailong Yang, Yi Liu, Zhongzhi Luan and Depei Qian School of Computer Science and Engineering Beihang University, Beijing, China, 100191 {lu\_cheung,lmzhhh,hailong.yang,yi.liu,07680,depeiq}@buaa.edu.cn

#### **ABSTRACT**

Deploying various deep learning (DL) models efficiently has boosted the research on DL compilers. The difficulty of generating optimized tensor codes drives DL compiler to ask for the auto-tuning approaches, and the increasing demands require increasing auto-tuning efficiency and quality. Currently, the DL compilers partition the input DL models into several subgraphs and leverage the auto-tuning to find the optimal tensor codes of these subgraphs. However, existing auto-tuning approaches usually regard subgraphs as individual ones and overlook the similarities across them, and thus fail to exploit better tensor codes under limited time budgets.

We propose FamilySeer, an auto-tuning framework for DL compilers that can generate better tensor codes even with limited time budgets. FamilySeer exploits the similarities and differences among subgraphs can organize them into subgraph families, where the tuning of one subgraph can also improve other subgraphs within the same family. The cost model of each family gets more purified training samples generated by the family and becomes more accurate so that the costly measurements on real hardware can be replaced with the lightweight estimation through cost model. Our experiments show that FamilySeer can generate model codes with the same code performance more efficiently than state-of-the-art auto-tuning frameworks.

#### **KEYWORDS**

Neural Networks, Deep Learning Compiler, Auto-tuning

#### 1 INTRODUCTION

The performance of deep learning (DL) models is critical to address the ever-increasing demands in the fields of computer vision [32], natural language processing [28], auto-driving [18] and etc. However, manually optimizing the deep learning models is both errorprone and hardly-portable due to the model diversity and hardware complexity. Therefore, deep learning compilers play an important role to enable high-performant code generation for various models on different hardware automatically. Currently, several deep learning compilers have been proposed such as XLA [2], nGraph [8], Tensor Comprehension [30], TVM [6] and etc. A compiler takes the DL models from DL frameworks (e.g., Tensorflow [1], Mxnet [5], Pytorch [22]) as input. It converts the model into multiple level of intermediate representations (IRs), and then automatically applies various performance optimizations regarding the model characteristics and underlying hardware in order to generate high-performant model codes [19]. Although different design philosophies have been adopted in different compilers, the fundamental procedures to generate efficient model codes are similar. These procedures can be

commonly divided into two phases including: 1) integrating a collection of code transformations (optimization techniques), and 2) determining the optimal sequence to apply the code transformations (searching techniques).

During compilation, the deep learning model is first transformed into a computation graph, where each node represents an operator (e.g., convolution and ReLU) and each edge represents the data flow. The computation graph is further divided into subgraphs, where each subgraph may contain several operators that can be fused together (e.g., convolution, ReLU and pooling). The code generation procedures are then applied to each subgraph to determine the optimal sequence of code transformations for high-performant codes. The optimization techniques have commonly been adopted including loop tiling, loop fusion, parallelization, vectorization and etc. Whereas the searching techniques have commonly been adopted including AutoTVM [7], Ansor [33], MetaTune [26] and etc. The fundamental idea of searching techniques can be commonly divided into three step: 1) explore massive code transformations and generate huge amount of code candidates, which forms a large search space, 2) apply searching algorithms to identify the candidates with high performance potential, and 3) evaluate these candidates on real hardware and fine-tune the searching algorithms to identify better code candidates. The above three steps are applied iteratively until the time budget is expired. To maintain the search overhead within acceptable time budget, the searching techniques usually allocate the limited time slots proportionally to the subgraphs based on their dominance in the model execution time.

With the optimization techniques well studied in existing deep learning compilers, the searching techniques become critical in generating high-performant model codes. A good searching technique needs to generate large enough search space (affecting search quality) and explore the search space efficiently (affecting search speed). For example, the recently proposed searching scheme Ansor [33] adopts code sketch and parameter sampling to ensure good search quality through a large search space. In addition, it adopts a cost model to quickly filter out code transformation sequence with high performance potential, and thus accelerates the search process. Since the accuracy of cost model can directly affect the search efficiency, several works [3, 17, 29] have been proposed to improve the accuracy of cost model through either careful feature engineering or relying on machine learning methods. However, the above works universally adopt a single cost model for all subgraphs, that fails to achieve accurate performance estimation for subgraphs with diverse characteristics, and further constrains the search quality to generate better codes. In addition, existing searching techniques attempt to allocate more search time to the bottleneck subgraphs,

and thus the cost models are trained with bias towards these subgraphs. Such search policy neglects the optimization potential of other subgraphs and slows down the convergence to optimal results for all subgraphs of the entire model.

To address the above limitations, we propose *FamilySeer*, a new search method to determine the optimal sequence of code transformations during compilation. The fundamental idea of FamilySeer is to exploit the similarity of subgraphs, and organize the similar subgraphs into a collection of subgraph families. With the subgraph families identified, FamilySeer constructs cost models at subgraph family basis, which can effectively address the diverse characteristics across different subgraph families and thus improve the cost model accuracy. In addition, the subgraphs within a family can share the search result during each tuning iteration without applying the costly measurements on real hardware, which can speedup the search process to converge to optimal results within limited time budget. We implement FamilySeer within the deep learning compiler TVM to enable model code generation across different hardware platforms. Moreover, we implement auxiliary optimizations such as parallelization of cost model training and code measurement on GPUs, which can further speedup the search process.

Specifically, this paper makes the following contributions:

- We propose FamilySeer, a new auto-tuning framework that
  can be applied during model compilation to generate more
  efficient model codes. FamilySeer exploits the subgraph similarity to form a collection of subgraph families, and construct
  cost models at subgraph family basis to improve cost model
  accuracy.
- We re-design the search process to better utilize the advantage of subgraph families. Particularly, we enable the subgraphs within each family to share the search results within each tuning iteration, avoiding costly code measurements on real hardware and thus accelerating the search process to converge to optimal results.
- We evaluate the effectiveness of FamilySeer with representative models on both CPU and GPU platforms. The experimental results demonstrate that, compared to the state-of-the-art search scheme Ansor, FamilySeer can generate model codes more efficient with 2.49× and 3.04× performance speedup on average within the same code performance.

The rest of the paper is organized as follows. Section 2 describes the background of search-based auto-tuning framework in deep learning compiler. Section 3 presents the drawback of auto-tuning ignored by the deep learning compiler. Section 4 and Section 5 present the design overview and our detailed implementation of our *FamilySeer*. Section 6 presents the evaluation results and compares the search quality and efficiency with the state-of-the-art search scheme. Section 8 concludes this paper.

#### 2 BACKGROUND

The searching techniques of DL compilers are critical to generating high-performance model codes. TVM is the state-of-the-art deep learning compiler that applies many search-based optimization techniques. Ansor is the second generation searching technique

Table 1: The number of the subgraphs partitioned by TVM of state-of-the-art DL models.

DL Models	Number of Subgraph
ResNetv1	25~28
ResNetv2	30~32
Mobilenet	22~25
Mobilenetv2	34~38
BERT	11~13
RoBERTa	9~11
GPT2	10
Vision Transformer	13

of TVM. This work is built on top of the Ansor. To better understand the searching procedure, we take Ansor as an example for illustration.

**Generating Subgraphs** - Ansor is implemented within the deep learning compiler TVM. TVM compiles a DL Model into a computation graph, where a node represents an operator, and the edges represent the data flow. TVM then fuses these operators according to the pre-defined optimization rules. Ansor takes these fused operators and regards them as a subgraph. As an operator can take tensors with various shapes as the input (e.g., in ResNet50\_v1, the input shape of a convolution operator varies from  $7 \times 7 \times 512$  to  $56 \times 56 \times 64$ ), many subgraphs may have the same operator sequence but with different input shapes. We have summarized the number of subgraphs the state-of-the-art DL models in Table 1.

Scheduling Subgraphs - Ansor adopts the gradient descent algorithm to schedule the evaluation process of subgraphs, which allocates the limited time slots to the subgraphs, in order to improve the search efficiency and the search quality. For example, GPT2 is divided into 10 subgraphs. But only three subgraphs contribute to 80% of the overall execution time. Thus Ansor allocates more time to these subgraphs than others. Specifically, Ansor passes each subgraph's performance information (execution time, GFlops, etc.) into the gradient descent algorithm and allocates the next time slot to the subgraph with lowest negative gradient. This algorithm behaves well in the first few iterations since the bottleneck subgraphs have more possibility to acquire the time slots. But as the bottleneck subgraph reaches its performance ceiling, their potential of further performance improvement is minor. However, they are still allocated with more time slots according to this algorithm, which hinders the evaluation process of other subgraphs with more potential.

Building the Cost Model - To reduce the overhead of evaluating the massive transformed codes for each subgraph on real hardware, cost models have been adopted to estimate the performance of the transformed codes. Ansor adopts an XGBoost cost model to score each subgraph, which has been designed with heavy feature engineering to correctly predict the performance of transformed codes. The subgraphs with top K scores are selected to evaluate on real hardware. These subgraph measurements are accumulated and then used to train a new cost model. However, at the beginning of code search, when there is no enough training data, the cost model is hardly accurate to identify high-performant code candidates. In addition, compounded with the subgraph scheduling strategy that

favors bottleneck subgraphs, the cost model is gradually trained with biased data, which eventually constrains the model accuracy.

**Evaluating Code Candidates** - The potential code candidates (transformed codes) of each subgraph selected by the cost model are then evaluated on real hardware. The real measurements are used to train the cost model as well as adjust the subgraph scheduling decisions. One limitation of current Ansor implementation is that it evaluates the code candidates sequentially, and fails to exploit the independence among the code candidates for parallel evaluation. Since the multi-GPU platforms become ubiquitous in deep learning applications, evaluating the independent code candidates simultaneously on multiple GPUs can significantly boost the search process.

#### 3 MOTIVATION

In this section, we present the observations of inefficiencies from the existing auto-tuning frameworks for DL models, and we analyze the drawbacks of these frameworks to motivate the design of FamilySeer.

# 3.1 Overlooking Similarities and Differences Across Subgraphs

The auto-tuning frameworks usually adopt the cost model to estimate the performance of the transformed programs. Specifically, they build a monolithic cost model to estimate all transformed programs of all subgraphs during the auto-tuning [33, 34]. However, due to the variety of subgraphs, the cost model may fail to preform accurate estimations across all programs and introduce great bias between estimated performance and real performance, which can reduce the efficiency of the auto-tuning procedure. Figure 1 shows the experiment of BERT-Large about the cost model accuracy. The BERT-Large can be partitioned into 11 subgraphs, and we select 256 samples (candidates) for each subgraph to build the monolithic cost model (256  $\times$  11 samples in total). It is obvious that the prediction accuracy (black bars) on subgraph\_4 and subgraph\_10 is much lower than that of other nine subgraphs.

Since the cost model is trained from scratch, its accuracy is depending on the quality of the training samples significantly. We suspect that the training samples from different subgraphs can not only cooperate with each other, which leads to improved accuracy on some subgraphs but also interfere with each other, which leads to decreased accuracy. To better understand this phenomenon, we further equip each subgraph with a individual cost model, and train the model with the subgraph's samples. That is, each individual model is trained with purified samples (i.e.,  $\frac{1}{11}$  of the original samples). As shown in Figure 1 (gray bars), the accuracy on subgraph\_4 and subgraph\_10 returns to normal, which is similar with other subgraphs. This is because the cost models are trained with purified samples without any biased sample. However, the accuracy on subgraph 8 decreases because its cost model cannot leverage the samples from similar subgraphs and thus suffers from decreased samples.

Moreover, we conduct an experiment to explore the relationship across training samples from different subgraphs. As shown in Figure 2, the cell in row X and column Y represents the accuracy when

using the individual cost model of subgraph\_X to predict the validation samples of subgraph\_Y. It is obvious that the relationship across the subgraphs is complicated enough. For example, the cost model of subgraph\_4 can predict the samples of subgraph\_2/4/5/6/7/8/11 with an accuracy greater than 74.5%. However, only the cost model of subgraph\_6 can predict the samples subgraph\_2 with an accuracy greater than 99.8%. Besides, the samples of subgraph\_2/8 can be accurately predicted by cost models of other subgraphs (expect subgraph\_11). Therefore, the similarities and differences between subgraphs are complex enough, and the currently adopted monolithic cost models overlook these features, missing the possibility of extra performance improvement.

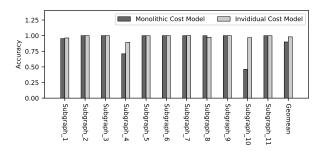


Figure 1: Accuracy difference between using monolithic cost model and individual cost models.

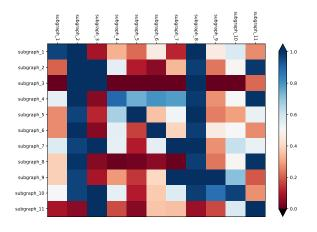


Figure 2: Accuracy heatmap among difference subgraphs, where the cell in row *X* and column *Y* represents the accuracy when using the individual cost model of subgraph\_X to predict the validation samples of subgraph\_Y.

# 3.2 Wasting Time on Subgraphs Without Potential

The auto-tuning frameworks allocate a predefined time budget for the tuning procedure. They consume the time budget to tune the subgraphs in an iterative manner, till using up the time budget. In each iteration, they tune single subgraph. They generate multiple program candidates for each subgraph, and then sort them

in ascending order, according to their latency estimated by the cost model. They select the top-k program candidates (e.g., top-64 in Ansor), and measure their latency in real hardware (e.g., V100 GPU), which is called *measurements*. Notably, each measurement consumes a time budget. The results of the *measurements* are used to train the cost models, at the same time, the results are normalized to represent the real latency of the subgraph. These frameworks adopt the greedy algorithm to allocate time budgets to the subgraphs with higher latency (i.e., bottleneck subgraphs). However, if a bottleneck subgraph has trivial headroom of latency improvement, the greedy algorithm still prioritizes this subgraph, which wastes the budget and leaves other subgraphs far from the optimal.

We tune the BERT-Large model with Ansor on a V100 GPU, where the time budget is set to 9900 measurements as Ansor recommended. As shown in Figure 3, subgraph\_7 gets the most time budget, 4288 measurements, and subgraph 4/5/6 gets 1024, 2048, 2304 measurements, respectively. While other subgraphs get much fewer measurements. As shown in Figure 4, we further allocate extra time budgets for these subgraphs, so that all subgraphs have the same budget (i.e., 4288 measurements) as the subgraph 7. The dashed lines indicate the latency improvement with the extra budgets. Notably, subgraph\_2/8 have limited number of program candidates (320 and 320, respectively) in total and all the candidates have already been measured. We have several observations: 1) Subgraph 7 has no improvement during the 2944-4288 measurements. 2) Subgraph 5 has the highest improvement for 0.192 ms. 3) If we just reallocate the wasted budgets to other subgraphs evenly, the overall latency of the subgraphs can improve 0.049 ms.

To summarize, we believe that the existing auto-tuning frameworks fail to utilize both the training samples and the time budgets and leads to the unsatisfying tuning efficiency, which motivates us to design an efficient auto-tuning framework.

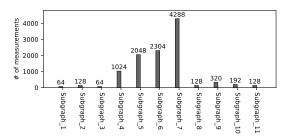


Figure 3: Time budget allocation among different subgraphs.

#### 4 DESIGN OVERVIEW

As stated above, the training samples and the time budgets are underutilized by existing auto-tuning frameworks of deep learning compilers. We believe that the auto-tuning frameworks can achieve better efficiency (*i.e.*, less searching time) and better quality (*i.e.*, more inference throughput) even with the same amount of samples and budgets. Therefore, we propose a new auto-tuning framework, FamilySeer, which reschedules the training samples and time budgets for superior performance to other frameworks. FamilySeer takes the deep learning model as the input and obtains a series of subgraphs according to the graph partition rules

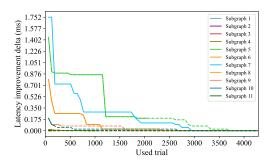


Figure 4: The latency improvement of each subgraph when allocating sufficient time budgets.

(e.g., rules provided by TVM). It clusters the subgraphs into several families, where the subgraphs in a family can share the training samples and time budgets. Then it tunes the subgraph families by generating program candidates and select the candidates with less latency, in an iterative manner. Notably, FamilySeer focuses on the improvement of subgraph family rather than that of individual subgraphs. Specifically, the design of FamilySeer primarily contains two parts: the subgraph family and the family performance tuner (i.e., foresee tuning), as shown in Figure 5.

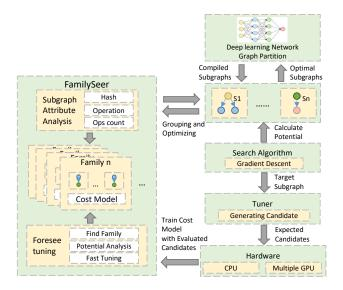


Figure 5: The overall design of FamilySeer, including the subgraph family and the foresee tuning.

The subgraph family is the foundation for the improvement of FamilySeer's tuning efficiency. Forming the subgraph families needs to cluster the subgraphs into the subgraph families, and construct of the cost model to estimate the latency of generated programs candidates within the family. In order to avoid introducing extra overhead to the auto-tuning process we analyze the similarity of subgraphs according to their attributes and form the families accordingly. During the auto-tuning, the search algorithm finds the

subgraph family to which the current tuning subgraph belongs, and then filter the various program candidates to find the candidates with more improving potential with the help of the family's cost model.

The family performance tuner optimizes the tuning process of the subgraph family. After the tuner figures out the bottleneck subgraphs with higher latency, it generates program candidates of the subgraphs based on the time budget. The tuner uses cost model from each family to estimate the latency of each candidate, and selects the candidates with higher improving potential. The selected candidates are then sent to real hardware (e.g., GPUs) for latency evaluation, and the results are returned to the subgraph family. The evaluation results are forwarded to the cost model inside the family, behaving as the training samples to help improve the accuracy of the cost model. Since subgraphs within a family share similar characteristics, we can use the cost model to foresee other subgraphs, which replaces the costly code measurements on real hardware and saves the time budgets, and thus improves the search efficiency. This procedure is executed iteratively, till the time budgets are used up.

#### 5 METHODOLOGY

In this section, we describe the methods to explore the similarity of subgraphs and construct subgraph families. Then we present the algorithms of FamilySeer to apply subgraph families to optimize the allocation of time budget so as to improve the tuning efficiency and quality.

#### 5.1 Identifying Similar Subgraphs

We find out that there are similarities between different subgraphs (described in Section 3). To generate an accurate cost model for the similar subgraphs, we need to cluster the subgraphs and reorder into subgraph families. The similarity between subgraphs lies on the accuracy across the individual cost models of individual subgraphs. Our goal is to find several subgraph families so that the subgraphs can benefit from the family cost models with higher estimation accuracy. An intuitive approach is to apply the individual cost model of each subgraph to estimate program candidates of other subgraphs, and classify the subgraphs with impressive accuracy into a family, during tuning. This approach ensures that each subgraph can be placed on the most suitable subgraph family. However, it requires continuous estimations on real hardware and redundant training of cost models of all subgraphs, which introduces nontrivial overhead. Moreover, due to the limited number of training samples at the beginning, the cost models lack the training data and usually fails to perform reliable estimations. This may result in two dissimilar subgraphs being assigned together, which affects the quality of the search. Therefore, FamilySeer adopts the approach of static analyzing, which classifies the subgraphs based on their attributes (e.g., operation sequence, input shape, etc.). There is no overhead in the tuning process because the classification can be done ahead of tuning.

We try to analyze the attributes of these subgraphs and find out these subgraph families. A subgraph contains a variety of different operators with different input shapes, which form different subgraphs based on a certain sequence. Most of the deep learning

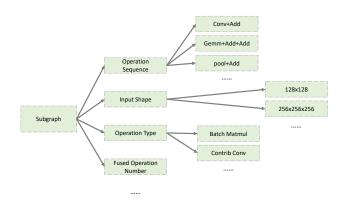


Figure 6: Attributes of the subgraphs.

compiler generate many subgraph attributes to help to distinguish different subgraphs. As shown in Figure 6, the operator sequence of the subgraph is a description to the data flow of the subgraph, which is unrelated to the size and shape of the subgraph. The compilers tend to convert these sequences into strings using serialization algorithms (e.g., hash) and using these serialized strings to distinguish different subgraphs. The compilers also record the core operators when performing operator fusion. Therefore, there are three algorithms of static analyzing based on the subgraph attributes: 1) by the number of operators, 2) by core operator, and 3) by the operator sequence. We use these three algorithms to generate subgraph families and analyze the accuracy of each subgraph using its cost model inside the subgraph family. As shown in Table 2, using the algorithm by the core operation to generate subgraph families achieves the highest accuracy (99.4%). Therefore we construct subgraph families by the core operation of all subgraphs. Notably, Family still reserves an interface for static analyzing. If better algorithms are explored in the future, we can quickly replace the current algorithm (by the core operation) with them.

Table 2: Cost model accuracy under different algorithms of static analyzing.

Algorithm	Accuracy
By operation number	97.4%
By core operation	99.4%
By operation sequence	99.1%

#### 5.2 Foresee tuning

As shown in Figure 5, subgraphs inside the same subgraph family share the same cost model. We can use this cost model to **foresee** better candidates for each subgraph and generate optimal program candidates. The algorithm of foresee tuning is shown in Algorithm 1. When tuning a deep learning model N, users usually provide time budget B (i.e., number of measurements on real hardware) or an expected latency of model inference. The foresee proportion p determines the tuning opportunity that can be shared between bottleneck subgraphs and less-improved subgraphs inside the same

subgraph family, which is described in detail later. The foresee tuning algorithm takes N, B, and p as the inputs.

The operators of model N is fused according the pre-defined fusion rules of TVM, and each fused operators are considered as a subgraph (line 2). Then the subgraph families are constructed by identifying the similar subgraphs (line 3), as described in Section 5.1, and an individual cost model is initialized for each subgraph family (line 5). The number of generated candidates of each bottleneck subgraph during the tuning iteration is defined in line 6, which is similar with the mini-batch size. This number is restricted to 64 at most, in order to increase the tuning iterations and avoid the over-fitting.

When the used budget *b* (initialized to 0, line 1) is less than the time budget B, FamilySeer conducts two tuning steps, one for the bottleneck subgraph of all subgraphs and one for the bottleneck graph of the subgraph family. This procedure is conducted in an iterative manner until  $b \ge B$ . Firstly, FamilySeer focuses on the all subgraphs, and calculates the improving potential of all subgraphs (line 10). Specifically, the subgraphs with higher latency have higher improving potential. Then the subgraphs are sorted by their potential in descending order (line 11), so that the top subgraph (denoted as  $s_{cur}$ ) is the bottleneck subgraph with the highest latency (line 12). Then the subgraph family (line 13) of the bottleneck subgraph and the corresponding cost model (line 14) are figured out. FamilySeer tunes this subgraph with the help of the family cost model (line 16). The tuner inside tune function generates program candidates for subgraph  $s_{cur}$  and then use the family cost model  $c_{cur}$  to estimate the latency of the candidates. The candidates with lower latency will be evaluated on the real hardware, and the number of candidates is restricted to q. The evaluated candidates are used to update the family cost model and help to improve accuracy of the cost model for the next tuning iteration (line 17).

Then, FamilySeer focuses on the current subgraph family (f) and begins the foresee tuning. Subgraphs inside the same family share similar code structures and therefore their program candidates tend to be estimated accurately with the shared family cost model. If the family contains only one subgraph  $(i.e., s_{cur})$ , which mean the current subgraph has no similar subgraph, the foresee tuning is skipped. Otherwise, FamilySeer restricts the scope to the subgraph family f and repeats the core tuning steps from line 9 to line 17. Notably, the number of generated program candidates is set to  $g \times p$  (line 16). The adjustable foresee proportion p determines the proportion of tuning round shared between the bottleneck subgraph and less-bottleneck subgraph inside the same subgraph family, and FamilySeer appends  $g \times p$  program candidates to the subgraph family in the foresee tuning.

The value of p should be greater than 0 but less than 1. A larger f increases the time budget of tuning less-bottleneck subgraph, but may cause spending too much time and thus trivializing the bottleneck subgraphs. A smaller p has less effect on the entire tuning process, but it requires a highly accurate cost model to estimate the program candidates. Therefore we recommended to set a larger p if users allows sufficient tuning time, and vice versa. By default, FamilySeer sets p to 0.25, which we think has acceptable overhead on the tuning time while is enough to adapt to the family cost model.

#### Algorithm 1 Foresee tuning

```
Input: DL model N, time budgets B
Input: p \leftarrow adjustable foresee proportion
                                                     ▶ # of used budgets
 2: subgraphs = construct subgraphs(N)
 3: families = construct_family(subgraphs)
 4: for f in families do
         C[f] = initialize\_cost\_model(f)
 6: q = \min(64, B/\# \text{ of subgraphs}) \triangleright \text{ generated candidates in each}
    tuning iteration
 7: while b < B do
 8:
         scope = subgraphs
                                               ▶ consider all subgraphs
         for s in scope do
                                                   ▶ core tuning steps
 9:
             P[s] = calculate\_potential(s)
10:
         sorted(scope, key=<potential>, order=desc)
11:
         s_{cur} = scope.pop()
12
         f = \text{find\_family}(s_{cur})
                                                 ▶ get the family of scur
13:
14:
        c_{cur} = C[f]
                                           > get the cost model of s<sub>cur</sub>
15:
         g = g if scope = all subgraphs, g \times p if scope = family
16:
         result += tune(s_{cur}, c_{cur}, candidates=g)
17:
         c_{cur} = \text{train\_cost\_model}(result, c_{cur})
                                                       > core steps end
        b += g
18:
                                                               ▶ update b
         if len(f) > 1 then
                                                    begin foreseeing
19:
             scope = f
                                   ▶ consider current subgraph family
20:
             repeat line 9 \rightarrow \text{line } 17
                                                    ▶ foresee the family
21:
             b += q \times p
                                                               ▶ update b
```

#### 5.3 Multi-GPU Acceleration

Modern servers are equipped with multiple GPUs, allowing multiple tasks to be deployed simultaneously. During the tuning process, the tuner generates several program candidates and evaluates them on real hardware. Even if we optimize the tuner with foresee tuning, evaluating the candidate still consumes most of the tuning time. The candidates are transformed programs of the subgraphs and can be considered as independent tasks, therefore we can evaluate them on GPUs in parallel. We use remote procedure call (RPC) service to utilize multiple GPUs in a single server. Each GPU with the server is registered as a RPC device. As the tuning begins, the tuner generates several candidates and let the compiler transform these candidates into transformation codes (e.g., CUDA codes). The RPC service allocates each code to the registered GPU and collect the its real latency. The RPC service manages the allocation frequency to avoid evaluating multiple tasks on a single GPU at the same time, which helps to avoid the latency interference across the tasks.

We also optimize the training efficiency of the cost model. The tuner relies on the cost model to estimate candidates during each tuning iteration, and the training data for the cost model comes from the evaluating result of each candidate. We keep training the cost model during the tuning procedure in order to gain better accuracy on the subgraphs. Training the machine learning cost model (e.g., XGBoost) on CPU only takes less than a second even under thousands of evaluated candidates [21]. However, most of the deep learning models has more than ten subgraphs, which generate more than ten thousands of the evaluated candidates.

Table 3: The DL models used for evaluation.

Model	Model	Task
CNN	ResNet50_v1 [12] ResNet152_v2 [13] Mobilenet [14] Mobilenetv2 [27]	Image Classfication
Transformer	ViT-Huge [10] BERT-Large [9] RoBERTa-Large [20] GPT2-Small [23]	Language Translation

As the tuning continues, each cost model are trained with more evaluated candidates, which consumes dozens of seconds.

To minimize the training time of cost models, we move the cost model from CPU to GPU. This method will not affect the process of evaluating candidates since the cost model is trained after the candidates have been evaluated.

#### **6 EVALUATION**

In this section, we are trying to answer the following question: 1) How does FamilySeer compare to Ansor improve search efficiency? 2) What is the actual performance curve during the tuning process? 3) Can FamilySeer further improve the search quality?

#### 6.1 Experimental Setup

We choose several Deep learning models and benchmark them in CPU and GPU platforms (shown in Table 4). The CPU platform is a dual-socket CPU node, each socket is a 10-core Intel Xeon Sliver 4210 with hyper-threading enabled. Each CPU applies 256 GB of RAM in four memory channels. The GPU platform is a dual-socket GPU cluster with two NVIDIA V100 32G, each socket is a 14-core Intel Xeon E5 2680 V4 with hyper-threading disabled. We compare the search quality and search efficiency against the state-of-the-art auto-tuning framework: Ansor (Commit: 64c1b79). The chosen models are shown in Table 3. ResNet and Mobilenet represent traditional image classification. BERT, RoBERTa ,and GPT2 represents language translation. Vision Transformer (ViT) represents image classification based on transformer. The batch size is set to 1 since most inferences use one batch.

We let Ansor run the searching on its recommended time budgets. Ansor suggests 900 for each subgraph on GPU while 800 on CPU. For example, the ResNet50\_v1 has 28 subgraphs. The recommended time budgets is set to 25200. We set the beginning of the tuning where each subgraph has been tuned once so the cost model can be built.

#### 6.2 Search Efficiency Improvement

The search efficiency can be described as the tuning time to an optimal end-to-end inference time. The higher the search efficiency is, the lower end-to-end inference time is reached. To demonstrate the convergence of end-to-end performance, we choose three end-to-end inference times from Ansor when getting 80%, 90%, and 100% of the inference time as our baseline. The results are shown in Figure 7.

Table 4: The hardware platforms used for evaluation.

CPU Platform	GPU Platform	
Intel Sliver 4210	Intel E5 2680 V4	
N/A	NVIDIA V100 32G	
DDR4 2666 512G	DDR4 2400 384G	
Ubuntu20.04		
9.3		
N/A	11.2	
N/A	460.80	
	Intel Sliver 4210 N/A DDR4 2666 512G Ubun N/A	

Figure 7(a) demonstrates the tuning time speedup on CPU. The search efficiency of Ansor (black bars) is normalized to 1. FamilySeer (gray bars) reduces search time by up to 12.1× while still reaching the same search quality. Overall, FamilySeer has an average of 1.53×, 1.66×, 2.49× speedup on 80%, 90% and 100% of performance, respectively. Model likes Mobilenety2 is partitioned into several Conv2D subgraphs with relatively close execution time, Softmax subgraph, and Pooling subgraph. FamilySeer forms these subgraphs into several subgraph families to provide pure training data for the cost model inside the families. The highly accurate cost model helps improve search efficiency. We can also find that the search efficiency of models (Mobilenet, Bert-Large, RoBERTa-Large, and GPT2-Small) has better improvement as the search process continue. This is because these models tend to have many similar subgraphs and can easily benefit from FamilySeer. Model likes ResNet50 v1 has varied kinds of Conv2D such as Contrib Conv2D. The diversity of the subgraphs requires more candidate evaluation before the cost model in the family can search for better candidates, which results to a slight performance lag (0.85× at 90%) before converging. As the search process continues, the training data enrich and performance regain. ViT-Huge also has a slight performance lag (0.82× at 90%) before converging. This is because evaluating subgraphs of ViT-Huge on CPU requires more time than other models. When the cost model has low accuracy with limited evaluated candidates, many non-improving candidates are measured, resulting in a longer time to reach the same end-to-end performance.

Figure 7(b) shows the tuning time speedup on GPU. Because the GPU platform has 2 GPUs, we can measure the candidates parallelly and speed up the training of the cost model. The dark blue bar chart represents FamilySeer accumulated with the speedup of training cost model on GPU. The blue bar chart uses all the techniques. It shows that FamilySeer can reduce up to 7.9× search time and has an average of 1.89×, 2.36×, 3.04× speedup on 80%, 90% and 100% of performance, respectively. FamilySeer has demonstrated a stable improvement compared to Ansor in most models except ResNet50\_v1. We find that Both methods have similar peak performance, but FamilySeer reaches the peak performance of the Resnet50\_v1 much earlier than Ansor. Therefore, FamilySeer enlarges the gap between Ansor at the beginning. But as the tuning continues, the gap shrinks until Ansor runs out of its time budget.

When moving the cost model from CPU to GPU, we can also find extra performance improvement from  $1.01\times$  to  $1.09\times$  because training cost model on GPU is much faster than on CPU when the training data is extensive. The improvement becomes more significant as long as the model has more subgraphs. For example,

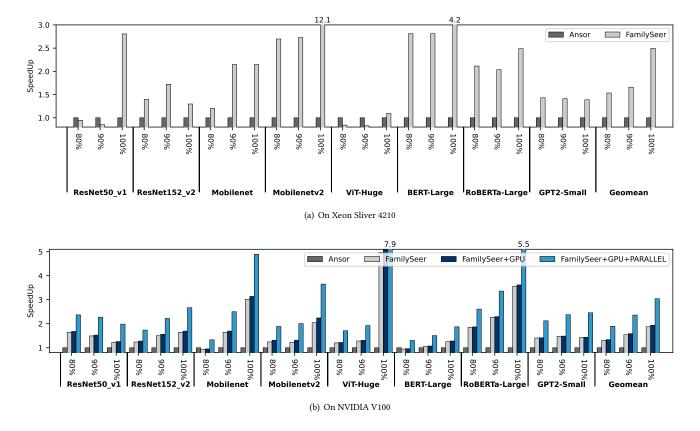


Figure 7: Speedup comparison between Ansor and FamilySeer. We compare the used time of FamilySeer and Ansor when reaching Ansor's 80%, 90% and 100% performance of the inference time.

model likes MobileNetv2 has more than 30 subgraphs. Thus it has more than 30000 candidates as training data, resulting in a speedup of  $1.09\times$  and thousands of seconds being saved. Model likes RoBERTa-Large have less than ten subgraphs. The speedup is  $1.01\times$  and hundreds of seconds have been saved. Training cost model on GPU can also benefit from a longer time budget, meaning more candidates are measured and treated as training data.

The speedup of using parallel GPU is from 1.56× to 1.79× compared to measuring candidates sequentially. Paralleling measurement on GPU can benefit those subgraphs which have longer execution time. For example, most of the execution time of the subgraphs in GPT2-Small are more than dozens of milliseconds and therefore has a speedup of 1.72×. Having more subgraphs and evaluating candidates also benefit from parallel measurement such as MobileNetv2 (1.79×). The speedup of RoBERTa-Large is 1.56×, which is the lowest among all the other models. This is because RoBERTa-Large has less than ten subgraphs and the execution time of each subgraph is less than a millisecond.

### 6.3 Search Quality Improvement

Although both Ansor and FamilySeer search on the same search space, we explore the search space differently. We give both Ansor

and FamilySeer sufficient time budget and compare end-to-end performance.

Table 5 and 6 show end-to-end performance on CPU and GPU respectively. Models like Mobilenetv2 on GPU has shown an improvement of 8%. Other models have also shown an improvement of 1-2%. The result on CPU shows better performance by up to 1.17× on Mobilenet. Note that as the searching continues, the peak performance of the subgraphs is explored, and it makes even 1% of the improvement difficult. Although we still search these candidates on the same search space, the difference between Ansor and FamilySeer is the time converges to the same performance. Ansor may still reach the same performance as long as it has been given more searching budget or explore the entire search space.

## 6.4 Turing Performance Curve

We analyze the tuning curve of Ansor and FamilySeer. We evaluate and report the end-to-end latency change each time better candidates have been generated to show the actual end-to-end inference time during the tuning process. Figure 8 shows the tuning curve of GPT2-Small on GPU. When the search begins, FamilySeer is almost the same compared to Ansor. As the tuning continues, each subgraph family gains sufficient training data and therefore, better prediction accuracy. We can see many nearly vertical curves on

Table 5: End-to-end performance comparison on CPU.

	Ansor	FamilySeer	Speedup
ResNet50_v1	12.99 ms	12.84 ms	1.012x
ResNet152_v2	36.17 ms	36.08 ms	1.002x
Mobilenet	1.132 ms	0.989 ms	1.145x
Mobilenetv2	1.79 ms	1.53 ms	1.170x
ViT-Huge	432.451 ms	422.504 ms	1.024x
BERT-Large	149.1 ms	146 ms	1.021x
RoBERTa-Large	146.4 ms	141.4 ms	1.035x
GPT2-Small	5049 ms	4945 ms	1.021x

Table 6: End-to-end performance comparison on GPU.

	Ansor	FamilySeer	Speedup
ResNet50_v1	1.8 ms	1.78 ms	1.011x
ResNet152_v2	5.42 ms	5.24 ms	1.034x
Mobilenet	0.244 ms	0.241 ms	1.011x
Mobilenetv2	0.37 ms	0.34 ms	1.087x
ViT-Huge	50.76 ms	50.56 ms	1.004x
BERT-Large	17.99 ms	17.85 ms	1.008x
RoBERTa-Large	17.67 ms	16.98 ms	1.041x
GPT2-Small	324.7 ms	320.7 ms	1.013x

FamilySeer. This is because FamilySeer utilizes foresee tuning and subgraphs inside the same families can get better candidates under a smaller time budget. Eventually, both Ansor and FamilySeer reach the bottleneck of our tuning performance, and we can have better performance compared to Ansor.

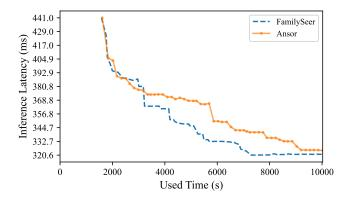


Figure 8: End-to-end latency curve of Ansor and FamilySeer when tuning GPT2-Small on NVIDIA V100.

#### 7 RELATED WORK

Deep learning compilers take deep learning Model as input and optimize the execution of deep learning model. The compilers describe computation and scheduling using their own intermediate representation. There are many Well known deep learning compilers such as XLA [2], nGraph [8], TVM [6], TACO, Tensor Comprehensions [30], Halide [24], Tiramisu [4] and Glow [25].

Many techniques have been introduced to optimize deep learning model on Deep learning compiler. AutoTVM [7] is a templated-guided search framework using handwritten template to optimize computation definition. The template defines the structure of the tensor expression and provide several tunable parameters. The compiler search and match these expressions with the template and tuning for optimal parameter. The size of the search space is defined by the template itself.

Ansor [33] is a search-based framework using cost model to guide and optimize deep learning model. The compiler partition model into multiple subgraphs and framework generate many transformation codes according to the optimization rules. These transformation codes are estimated by the cost model to find the possible better code.

The large search space defined by the optimization rules mean the accuracy of the cost model will affect the efficiency of the search-based framework directly. Thus, many works focus on providing highly accurate cost model like Tenset [34] use pretrained cost model. Some works optimize the cost model itself [3, 17, 29]. Some research focus on subgraph optimization such as fusing operation and *etc.* [11, 15, 16, 31].

#### 8 CONCLUSION

We propose FamilySeer, a new auto-tuning framework for deep learning compilers to exploit the similarity of subgraphs and generate optimal code transformations. We evaluate the possibility of forming a similar subgraph into a subgraph family to improve the search quality and efficiency for the state-of-art auto-tuning frameworks. Furthermore, we also utilize the advantage of the subgraph families to accelerate the converge to optimal code. FamilySeer outperforms the existing searching framework by up to 3.04× on the search efficiency and further explores the search quality by up to 1.17×. We hope that FamilySeer can help improve the search efficiency of the auto-tuning in deep learning compiler to become more efficient.

#### REFERENCES

- [1] Martín Abadi, Paul Barham, Jianmin Chen, Zhifeng Chen, Andy Davis, Jeffrey Dean, Matthieu Devin, Sanjay Ghemawat, Geoffrey Irving, Michael Isard, et al. 2016. Tensorflow: A system for large-scale machine learning. In 12th {USENIX} symposium on operating systems design and implementation ({OSDI} 16). 265–283.
- [2] Martin Abadi, Michael Isard, and Derek G Murray. 2017. A computational model for TensorFlow: an introduction. In Proceedings of the 1st ACM SIGPLAN International Workshop on Machine Learning and Programming Languages. 1–7.
- [3] Riyadh Baghdadi, Massinissa Merouani, Mohamed-Hicham Leghettas, Kamel Abdous, Taha Arbaoui, Karima Benatchba, et al. 2021. A Deep Learning Based Cost Model for Automatic Code Optimization. Proceedings of Machine Learning and Systems 3 (2021).
- [4] Riyadh Baghdadi, Jessica Ray, Malek Ben Romdhane, Emanuele Del Sozzo, Abdurrahman Akkas, Yunming Zhang, Patricia Suriana, Shoaib Kamil, and Saman Amarasinghe. 2019. Tiramisu: A polyhedral compiler for expressing fast and portable code. In 2019 IEEE/ACM International Symposium on Code Generation and Optimization (CGO). IEEE, 193–205.
- [5] Tianqi Chen, Mu Li, Yutian Li, Min Lin, Naiyan Wang, Minjie Wang, Tianjun Xiao, Bing Xu, Chiyuan Zhang, and Zheng Zhang. 2015. Mxnet: A flexible and efficient machine learning library for heterogeneous distributed systems. arXiv preprint arXiv:1512.01274 (2015).
- [6] Tianqi Chen, Thierry Moreau, Ziheng Jiang, Lianmin Zheng, Eddie Yan, Haichen Shen, Meghan Cowan, Leyuan Wang, Yuwei Hu, Luis Ceze, et al. 2018. {TVM}: An automated end-to-end optimizing compiler for deep learning. In 13th {USENIX} Symposium on Operating Systems Design and Implementation ({OSDI} 18). 578–594.
- [7] Tianqi Chen, Lianmin Zheng, Eddie Yan, Ziheng Jiang, Thierry Moreau, Luis Ceze, Carlos Guestrin, and Arvind Krishnamurthy. 2018. Learning to optimize

- tensor programs. arXiv preprint arXiv:1805.08166 (2018).
- [8] Scott Cyphers, Arjun K Bansal, Anahita Bhiwandiwalla, Jayaram Bobba, Matthew Brookhart, Avijit Chakraborty, Will Constable, Christian Convey, Leona Cook, Omar Kanawi, et al. 2018. Intel ngraph: An intermediate representation, compiler, and executor for deep learning. arXiv preprint arXiv:1801.08058 (2018).
- [9] Jacob Devlin, Ming-Wei Chang, Kenton Lee, and Kristina Toutanova. 2018. Bert: Pre-training of deep bidirectional transformers for language understanding. arXiv preprint arXiv:1810.04805 (2018).
- [10] Alexey Dosovitskiy, Lucas Beyer, Alexander Kolesnikov, Dirk Weissenborn, Xiaohua Zhai, Thomas Unterthiner, Mostafa Dehghani, Matthias Minderer, Georg Heigold, Sylvain Gelly, et al. 2020. An Image is Worth 16x16 Words: Transformers for Image Recognition at Scale. In International Conference on Learning Representations.
- [11] Jingzhi Fang, Yanyan Shen, Yue Wang, and Lei Chen. 2020. Optimizing DNN computation graph using graph substitutions. Proceedings of the VLDB Endowment 13, 12 (2020), 2734–2746.
- [12] Kaiming He, Xiangyu Zhang, Shaoqing Ren, and Jian Sun. 2016. Deep residual learning for image recognition. In Proceedings of the IEEE conference on computer vision and pattern recognition. 770–778.
- [13] Kaiming He, Xiangyu Zhang, Shaoqing Ren, and Jian Sun. 2016. Identity mappings in deep residual networks. In European conference on computer vision. Springer, 630–645
- [14] Andrew G Howard, Menglong Zhu, Bo Chen, Dmitry Kalenichenko, Weijun Wang, Tobias Weyand, Marco Andreetto, and Hartwig Adam. 2017. Mobilenets: Efficient convolutional neural networks for mobile vision applications. arXiv preprint arXiv:1704.04861 (2017).
- [15] Zhihao Jia, Oded Padon, James Thomas, Todd Warszawski, Matei Zaharia, and Alex Aiken. 2019. TASO: optimizing deep learning computation with automatic generation of graph substitutions. In Proceedings of the 27th ACM Symposium on Operating Systems Principles. 47–62.
- [16] Zhihao Jia, James Thomas, Tod Warszawski, Mingyu Gao, Matei Zaharia, and Alex Aiken. 2019. Optimizing dnn computation with relaxed graph substitutions. SysML 2019 (2019).
- [17] Sam Kaufman, Phitchaya Phothilimthana, Yanqi Zhou, Charith Mendis, Sudip Roy, Amit Sabne, and Mike Burrows. 2021. A Learned Performance Model for Tensor Processing Units. Proceedings of Machine Learning and Systems 3 (2021).
- [18] Pritam Kore and Suchitra Khoje. 2019. Obstacle Detection for Auto-Driving Using Convolutional Neural Network. In Proceedings of the 2nd International Conference on Data Engineering and Communication Technology. Springer, 269–278.
- [19] Mingzhen Li, Yi Liu, Xiaoyan Liu, Qingxiao Sun, Xin You, Hailong Yang, Zhongzhi Luan, Lin Gan, Guangwen Yang, and Depei Qian. 2021. The Deep Learning Compiler: A Comprehensive Survey. IEEE Transactions on Parallel and Distributed Systems 32, 3 (2021), 708–727. https://doi.org/10.1109/TPDS.2020.303048
- [20] Yinhan Liu, Myle Ott, Naman Goyal, Jingfei Du, Mandar Joshi, Danqi Chen, Omer Levy, Mike Lewis, Luke Zettlemoyer, and Veselin Stoyanov. 2019. Roberta: A robustly optimized bert pretraining approach. arXiv preprint arXiv:1907.11692 (2019).
- [21] Rory Mitchell, Andrey Adinets, Thejaswi Rao, and Eibe Frank. 2018. Xgboost: Scalable GPU accelerated learning. arXiv preprint arXiv:1806.11248 (2018).
- [22] Adam Paszke, Sam Gross, Francisco Massa, Adam Lerer, James Bradbury, Gregory Chanan, Trevor Killeen, Zeming Lin, Natalia Gimelshein, Luca Antiga, et al. 2019. Pytorch: An imperative style, high-performance deep learning library. Advances in neural information processing systems 32 (2019), 8026–8037.
- [23] Alec Radford, Jeffrey Wu, Rewon Child, David Luan, Dario Amodei, Ilya Sutskever, et al. 2019. Language models are unsupervised multitask learners. *OpenAI blog* 1, 8 (2019), 9.
- [24] Jonathan Ragan-Kelley, Connelly Barnes, Andrew Adams, Sylvain Paris, Frédo Durand, and Saman Amarasinghe. 2013. Halide: a language and compiler for optimizing parallelism, locality, and recomputation in image processing pipelines. Acm Sigplan Notices 48, 6 (2013), 519–530.
- [25] Nadav Rotem, Jordan Fix, Saleem Abdulrasool, Garret Catron, Summer Deng, Roman Dzhabarov, Nick Gibson, James Hegeman, Meghan Lele, Roman Levenstein, et al. 2018. Glow: Graph lowering compiler techniques for neural networks. arXiv preprint arXiv:1805.00907 (2018).
- [26] Jaehun Ryu and Hyojin Sung. 2021. MetaTune: Meta-Learning Based Cost Model for Fast and Efficient Auto-tuning Frameworks. arXiv preprint arXiv:2102.04199 (2021).
- [27] Mark Sandler, Andrew Howard, Menglong Zhu, Andrey Zhmoginov, and Liang-Chieh Chen. 2018. Mobilenetv2: Inverted residuals and linear bottlenecks. In Proceedings of the IEEE conference on computer vision and pattern recognition. 4510–4520.
- [28] Shashi Pal Singh, Ajai Kumar, Hemant Darbari, Lenali Singh, Anshika Rastogi, and Shikha Jain. 2017. Machine translation using deep learning: An overview. In 2017 international conference on computer, communications and electronics (comptelix). IEEE, 162–167.
- [29] Benoit Steiner, Chris Cummins, Horace He, and Hugh Leather. 2021. Value learning for throughput optimization of deep learning workloads. Proceedings of Machine Learning and Systems 3 (2021).

- [30] Nicolas Vasilache, Oleksandr Zinenko, Theodoros Theodoridis, Priya Goyal, Zachary DeVito, William S Moses, Sven Verdoolaege, Andrew Adams, and Albert Cohen. 2018. Tensor comprehensions: Framework-agnostic high-performance machine learning abstractions. arXiv preprint arXiv:1802.04730 (2018).
- [31] Haojie Wang, Jidong Zhai, Mingyu Gao, Zixuan Ma, Shizhi Tang, Liyan Zheng, Yuanzhi Li, Kaiyuan Rong, Yuanyong Chen, and Zhihao Jia. 2021. {PET}: Optimizing Tensor Programs with Partially Equivalent Transformations and Automated Corrections. In 15th {USENIX} Symposium on Operating Systems Design and Implementation ({OSDI} 21). 37–54.
- [32] Weihong Wang, Jie Yang, Jianwei Xiao, Sheng Li, and Dixin Zhou. 2014. Face recognition based on deep learning. In International Conference on Human Centered Computing. Springer, 812–820.
- [33] Lianmin Zheng, Chengfan Jia, Minmin Sun, Zhao Wu, Cody Hao Yu, Ameer Haj-Ali, Yida Wang, Jun Yang, Danyang Zhuo, Koushik Sen, et al. 2020. Ansor: Generating high-performance tensor programs for deep learning. In 14th {USENIX} Symposium on Operating Systems Design and Implementation ({OSDI} 20), 863–879.
- [34] Lianmin Zheng, Ruochen Liu, Junru Shao, Tianqi Chen, Joseph E Gonzalez, Ion Stoica, and Ameer Haj Ali. 2021. TenSet: A Large-scale Program Performance Dataset for Learned Tensor Compilers. In Thirty-fifth Conference on Neural Information Processing Systems Datasets and Benchmarks Track (Round 1).