# **AET-SGD**: Asynchronous Event-triggered Stochastic Gradient Descent

Nhuong Nguyen, Song Han

Department of Computer Science and Engineering, University of Connecticut {nhuong.nguyen, song.han}@uconn.edu

#### Abstract

Communication cost is the main bottleneck for the design of effective distributed learning algorithms. Recently, eventtriggered techniques have been proposed to reduce the exchanged information among compute nodes and thus alleviate the communication cost. However, most existing eventtriggered approaches only consider heuristic event-triggered thresholds. They also ignore the impact of computation and network delay, which play an important role on the training performance. In this paper, we propose an Asynchronous Event-triggered Stochastic Gradient Descent (SGD) framework, called AET-SGD, to i) reduce the communication cost among the compute nodes, and ii) mitigate the impact of the delay. Compared with baseline event-triggered methods, AET-SGD employs a linear increasing sample size eventtriggered threshold, and can significantly reduce the communication cost while keeping good convergence performance. We implement AET-SGD and evaluate its performance on multiple representative data sets, including MNIST, Fashion-MNIST, KMNIST and CIFAR10. The experimental results validate the correctness of the design and show a significant communication cost reduction from 44x to 120x, compared to the state of the art. Our results also show that AET-SGD can resist large delay from the straggler nodes while obtaining a decent performance and a desired speedup ratio.

# **1** Introduction

The optimization problem for training many machine learning (ML) models using a training set  $\{\xi_i\}_{i=1}^m$  of *m* samples can be formulated as a general finite-sum minimization problem as follows

$$\min_{w \in \mathbb{R}^d} \left\{ F(w) = \frac{1}{m} \sum_{i=1}^m f(w; \xi_i) \right\}.$$
 (1)

The objective is to minimize a loss function f with respect to model parameters  $w \in \mathbb{R}^d$ , where d represents the model dimension. This problem is known as empirical risk minimization and it covers a wide range of convex and non-convex problems in the ML domain, including but not limited to logistic regression, multi-kernel learning, conditional random fields and neural networks (Roux, Schmidt, and Bach 2012; Bottou, Curtis, and Nocedal 2018; Nguyen et al. 2018). In this paper, we aim to solve the following more general stochastic optimization problem with respect to some distribution  $\mathcal{D}$ , which is a conventional way to describe the general empirical and expected risk minimization problem:

$$\min_{w \in \mathbb{R}^d} \left\{ F(w) = \mathbb{E}_{\xi \sim \mathcal{D}}[f(w;\xi)] \right\},\tag{2}$$

where F has a Lipschitz continuous gradient and f is bounded from below for every  $\xi$ .

Different from most existing solutions which are based on a centralized setting (Stich 2019; Chen, Sun, and Jin 2019; Konečnỳ et al. 2016), we aim to solve (2) in a distributed fashion where compute nodes (or clients) have their own local data sets and the minimization problem is solved over the collection of all local data sets. A widely adopted approach to solve this problem is to repeatedly use the following SGD recursion (Robbins and Monro 1951)

$$w_{t+1} = w_t - \eta_t \nabla f(w_t; \xi), \tag{3}$$

where  $w_t$  represents the model after the *t*-th iteration and  $\eta_t$  is the step size at iteration *t*;  $w_t$  is used in computing the gradient of  $f(w_t; \xi)$ , where  $\xi$  is a data sample randomly selected from the data set  $\{\xi_i\}_{i=1}^m$  which comprises the union of all local data sets.

The iterative update (3) allows us to paralelize the computation by using the client-server architecture. Specifically, this approach allows each client to perform a certain number of local SGD recursions for  $\xi$  that belongs to the client's local data set. The sum of gradient updates  $\mathcal{U}^*$  as a result of the SGD recursion (3) is sent to a centralized server which aggregates all received updates  $\mathcal{U}$  from clients and maintains a global model. The server regularly broadcasts its most recent global model so that clients can use the new model in their local SGD computations. This allows each client to use what has been learnt from the local data sets at the other clients, leading to good accuracy of the final global model. Based on the way that the clients update their local SGD computations, we can classify the above client-server distributed learning approach into synchronous SGD (SSGD) (Chen et al. 2016; McMahan et al. 2016; Stich 2019; Bonawitz et al. 2019), where the compute nodes need synchronous points for every communication round and asynchronous

Copyright © 2022, Association for the Advancement of Artificial Intelligence (www.aaai.org). All rights reserved.

<sup>\*</sup>The sum of gradient  $\mathcal{U}$  represents the accumulative gradient that clients compute within a local SGD round.

SGD (ASGD) (Zinkevich, Langford, and Smola 2009; Lian et al. 2015; Zheng et al. 2017; Meng et al. 2017; Stich 2019; Shi et al. 2019), where compute nodes can asynchronously update their computed information without any synchronization. The line of work for distributed learning confirms that SSGD can obtain a good convergence rate while its training time is significantly affected by the synchronous points, i.e., each client needs to wait for the slowest client. On the other hand, ASGD can fully utilize the computational power of all devices, but it is hard to guarantee the convergence rate (Chen et al. 2016; Stich 2019; Nguyen et al. 2021; Zheng et al. 2017; Meng et al. 2017).

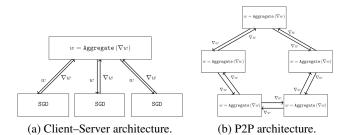


Figure 1: Comparison of (1a) client–server architecture and (1b) peer–to–peer (P2P) architecture. In the client-server architecture, compute nodes use local SGD method and exchange the gradient information with the central server; in the peer–to–peer architecture, the gradient information is only exchanged with the compute nodes' neighbors.

While SSGD and ASGD work mainly with the clientserver undirected network topology as shown in Figure 1a, in recent years, event-triggered SGD frameworks (Hsieh et al. 2017; Wang, Wang, and Li 2019; George and Gurram 2020) are proposed to adapt to any kind of network topology, and can work well under asynchronous settings. Eventtriggered SGD allows the clients to independently compute their local SGD recursions and broadcast their SGD computations to only their neighbors (e.g., as a ring network topology) when a predefined event-triggered threshold is satisfied, as shown in Figure 1b. However, the threshold definition is usually based on heuristic choice, so its performance can be deteriorated by a badly selected event threshold. Furthermore, the baseline event-triggered SGD does not analyze the network delay, which is an important factor affecting the training performance. This makes the existing eventtriggered SGD frameworks less practical when deployed in real-life scenarios. To address these weakness, in this paper, we propose a new asynchronous event-triggered SGD framework, called AET-SGD, which inherits the nice features of event-triggered SGD with local SGD, to not only be able to work under all kinds of network topology but reduce the communication cost among all clients. Besides, AET-SGD is carefully designed to tolerate unexpected network delays.

Our approach is based on the Hogwild! (Recht et al. 2011; Nguyen et al. 2021) recursion

$$w_{t+1} = w_t - \eta_t \nabla f(\hat{w}_t; \xi_t), \tag{4}$$

where  $\hat{w}_t$  represents the vector used in computing the gradient  $\nabla f(\hat{w}_t; \xi_t)$ ,  $\eta_t$  is the step size at iteration t, in which vector entries have been read (one by one) from an aggregate of a mix of previous updates that led to  $w_i, j \leq t$ .

Recursion (4) models asynchronous SGD, and defines the amount of asynchronous behavior as the following function  $\tau(t)$ :

**Definition 1.** (Nguyen et al. 2021) We say that the sequence  $\{w_t\}$  is consistent with a delay function  $\tau$  if, for all t, vector  $\hat{w}_t$  includes the aggregate of the updates up to and including those made during the  $(t - \tau(t))$ -th iteration<sup>†</sup>, i.e.,  $\hat{w}_t = w_0 - \sum_{j \in \mathcal{U}} \eta_j \nabla f(\hat{w}_j; \xi_j)$  for some  $\mathcal{U}$  with  $\{0, 1, \ldots, t - \tau(t) - 1\} \subseteq \mathcal{U}$ .

The asynchronous SGD framework based on Hogwild! can resist the network delay caused by the network communication infrastructure,  $\tau(t) \approx \sqrt{t/\ln t}$ , where t is the current SGD iteration (Nguyen et al. 2018). Hence, we can judiciously exploit this delay property. Specifically, we can *increase the number of SGD iterations performed locally at each compute node from round to round* and *adapt this setting to the specific network topology*. This design reduces the amount of network communication compared to the straightforward usage of recurrence (4) where each compute node performs a constant number of SGD iterations within each round.

To the best of our knowledge, there does not exist any distributed SGD framework in the literature for non-convex optimization problems that utilize the *linearly increasing sample sequences* and can work well under *peer-to-peer* network topology. This setting will help significantly save the resources used for communication. Moreover, our proposed framework is motivated by the theoretical analysis from Hogwild! framework (Nguyen et al. 2018, 2021), which guarantees that AET-SGD can converge to the stationary solutions for non-convex problems.

The key contributions of our work are summarized below:

- We propose a new asynchronous event-triggered SGD framework, called AET-SGD, which can significantly reduce the communication cost among clients by using *linearly increasing local SGD recursions* as the eventtriggered threshold, compared to other constant local SGD recursions or heuristic event-triggered threshold. Moreover, AET-SGD can work well under a fully distributed setting with a convergence guarantee (to the stationary solutions) for non-convex objective functions.
- 2. We introduce the definition and implementation of delay property  $\tau$ , the maximum asynchronous behaviours that the event-triggered SGD framework can tolerate without affecting the final convergence performance. From the theoretical perspective (Nguyen et al. 2018, 2019), each client can work well with the delay  $\tau(t) \approx \sqrt{t/\ln t}$ . Here, t is the current iteration and our clients use the diminishing step size scheme. To the best of our knowledge, we are the first to show the design and analysis of peerto-peer learning system from the perspective of Hogwild!

<sup>&</sup>lt;sup>†</sup>(4) defines the (t + 1)-th iteration, where  $\eta_t \nabla f(\hat{w}_t; \xi_t)$  represents the (t + 1)-th update.

algorithm, which not only conserves the convergence, but also mitigates the effect of delay.

- 3. We comprehensively evaluate the convergence performance of AET-SGD for non-convex problems, and confirm the robustness of our framework in terms of good test accuracy.
- 4. We also evaluate the performance of AET-SGD at different levels of asynchrony. The experimental results show that AET-SGD can alleviate the effect of stragglers, i.e., nodes that are significantly slower than average and have an unstable network condition.

# 2 Related work

From the perspective of synchronous points, the distributed learning framework (based on SGD) can be divided into two main lines of research: synchronous SGD (SSGD) and asynchronous SGD (ASGD).

SSGD. Local SGD (Stich 2019) and Federated Learning (FL) (Chen et al. 2016; McMahan et al. 2016; Bonawitz et al. 2019) are distributed machine learning approaches which enable training on a large corpus of decentralized data located on devices like mobile phones or IoT devices. While local SGD does not care about the data privacy, FL assumes that there is no data shared between any client to prevent data leakage. Original FL requires synchrony between the server and clients. It requires that each client sends a full model back to the server in each round and each client needs to wait for the next computation round. For large and complicated models, this becomes a main bottleneck due to the asymmetric property of network connections and the different computation power of devices (Chen, Sun, and Jin 2019; Konečný et al. 2016). Distributed mini-batch SGD (Chen et al. 2016; You et al. 2018) is a special case of SSGD framework, where each compute node exchanges its gradient or local model for every single (mini-batch) SGD recursion. However, the problem of generalization needs to be considered when using large mini-batch sizes (You, Gitman, and Ginsburg 2017; Lin et al. 2020; Yin et al. 2018).

ASGD. Asynchronous SGD (Zinkevich, Langford, and Smola 2009; Lian et al. 2015; Zheng et al. 2017; Meng et al. 2017; Stich 2019; Shi et al. 2019) can be used under the distributed learning setting. Hogwild!, one of the most famous ASGD algorithms, was introduced in (Recht et al. 2011) and various variants with a fixed or diminishing step size sequences were introduced in (Dean et al. 2012; Mania et al. 2015; De Sa et al. 2015; Leblond, Pedregosa, and Lacoste-Julien 2018; Nguyen et al. 2018). Typically, asynchronous training converges faster than synchronous training due to parallelism. This is because in a synchronized solution compute nodes have to wait for the slower ones to communicate their updates after a new global model can be downloaded by everyone. This causes high idle waiting times at individual compute nodes. By contrast, asynchronous training allows compute nodes to continue executing SGD recursions based on stale global models.

In (Xie, Koyejo, and Gupta 2019; Chen, Sun, and Jin 2019) asynchronous training combined with federated optimization is proposed. Specifically, the server and clients conduct updates asynchronously: the server immediately updates the global model whenever it receives a local model from clients. Therefore, the communication between the server and clients is non-blocking and more effective. (Xie, Koyejo, and Gupta 2019) also provides a convergence analysis under the asynchronous setting. The work from (Li et al. 2019) introduces FedProx which is a modification of FedAvg (i.e., original FL algorithm of (McMahan et al. 2016)). In FedProx, the clients solve a proximal minimization problem rather than traditional minimization as in FedAvg.

Another work (Nguyen et al. 2021) introduces asynchronous SGD with increasing sample sizes to reduce the communication cost. This work analyses and demonstrates the promise of linearly increasing sample sequence technique with the convergence rate guarantee for both iid and heterogeneous data sets. Another work (Haddadpour et al. 2019) also utilizes the benefit of increasing sample size over the communication rounds, but it only focuses on the synchronous setting.

Event-triggered SGD is a special case of ASGD, where each client independently computes and broadcasts the SGD computation to its neighbors. The event-triggered SGD framework can be combined with synchronization barrier to synchronize the SGD updates among all clients. Hence, we classify the event-triggered SGD framework into synchronous event-triggered SGD and asynchronous event-triggered SGD. In this paper, we focus on asynchronous event-triggered SGD framework. The eventtriggered threshold also plays an important role in this algorithm since it decides the amount of communication cost among clients and the convergence performance. While the work (George and Gurram 2020) measures the difference between the current local model and the previous one as a threshold to broadcast the current model, other studies (Hsieh et al. 2017; Wang, Wang, and Li 2019) use the relevant gradient metric from the clients to decide the period when the SGD computations can be sent to other neighbors. However, these approaches are proposed and analyzed without considering the network delay, which restricts their practicability in real-life applications.

In this paper, we extend the event-triggered framework by incorporating in the linearly increasing sample sequence and a corresponding delay measurement. In other words, our event-triggered threshold is the period when the compute nodes finish their local SGD iterations with respect to the current communication round, instead of the heuristic event-triggered threshold as usual. Compared to the existing solutions using the linearly increasing sample size technique (Haddadpour et al. 2019; Nguyen et al. 2021), AET-SGD focuses on the peer-to-peer network architecture with network delay constraint and is able to work well in *heterogeneous environment with straggler nodes*.

# **3** Preliminaries and Motivation

# 3.1 Event-triggered SGD

As described above, event-triggered SGD is a type of ASGD, which can run for any kinds of network topology. Specifically, when an event-triggered threshold is sat-

Name	Threshold	# of round	Test accuracy
threshold_1	$\leq \eta_t \cdot N_p$	214	0.8985
threshold_2	$\leq 0.8 \cdot \eta_t \cdot N_p$	345	0.9162
threshold_3	$\leq 0.6 \cdot \eta_t \cdot N_p$	428	0.9303
threshold_4	$\leq 0.4 \cdot \eta_t \cdot N_p$	687	0.9576
threshold_5	$\leq 0.2 \cdot \eta_t \cdot N_p$	1085	0.9673
threshold_6	Increasing	46	0.9702

Table 1: Communication cost and test accuracy of eventtriggered SGD with different thresholds.

isfied, the clients will broadcast the local SGD computations to their neighbors. The event-triggered threshold decides the convergence performance and the communication cost among the clients. The event-triggered threshold is usually measured by the norm of distance between the current model  $w_t$  and the previous model  $w_{t-1}$ , where t is the current SGD iteration, and the number of model parameters, denoted as  $N_p$  (George and Gurram 2020). To understand how the event-triggered threshold affects the convergence performance, we conduct an experiment on MNIST data set with 5 compute nodes, forming the ring network topology as shown in Figure 1b. Also, each compute node will run for a total of 10,000 iterations. The communication event or communication round is triggered when the norm distance exceeds the predefined threshold. Here,  $\eta_t$  is the current step size at SGD iteration t. As can be observed from Table 1, the test accuracy of event-triggered SGD increases along with the decrease of the threshold, which indicates that the event-triggered threshold is a key factor of the training performance and needs to be carefully selected to achieve good tradeoff between the test accuracy and the communication overhead. We also consider a simple linear increasing sample sequence  $s_i = 10 \cdot i$  (as threshold\_6), where i is the current communication round, which only takes 46 communication rounds in total while achieving a good test accuracy. Moreover, the event-triggered threshold selection in the literature is usually heuristic (Hsieh et al. 2017; Wang, Wang, and Li 2019; George and Gurram 2020), so it is hard to measure the communication cost and provide the theoretical analysis. To address this issue, in this work we exploit the linearly increasing sample sequences technique from round to round to reduce the communication cost and obtain a decent test accuracy.

#### **Hogwild!** Algorithm 3.2

Hogwild! algorithm (Recht et al. 2011; Nguyen et al. 2018) is a well-known asynchronous distributed learning method. Compared to the event-triggered SGD, Hogwild! mainly works with the client-server network topology as shown in Algorithm 1. Moreover, Hogwild! is provable to be able to tolerate the network delay  $\tau(t) \approx \sqrt{t/\ln t}$ , where t is the current SGD iteration (Nguyen et al. 2018). It means that Hogwild! can resist a larger network delay when the number of SGD iteration t increases. In other words, the gradient updates from each compute nodes can endure more delay, leading to the linearly increasing sample size from round to

# Algorithm 1: Hogwild! general recursion

- 1: Input:  $w_0 \in \mathbb{R}^d$
- 2: for t = 0, 1, 2, ... in parallel do
- 3: read each position of shared memory w denoted by  $\hat{w}_t$  (each position read is atomic)
- draw a random sample  $\xi_t$  and a random "filter"  $S_{u_t}^{\xi_t}$ 4:
- 5:
- for positions h where  $S_{u_t}^{\xi_t}$  has a 1 on its diagonal do compute  $g_h$  as the gradient  $\nabla f(\hat{w}_t; \xi_t)$  at posi-6: tion h
- 7: add  $\eta_t d_{\xi_t} g_h$  to the entry at position h of w in shared memory (each position update is atomic)
- 8: end for
- 9: end for

round without deteriorating the convergence performance<sup>‡</sup>.

In this work, we exploit the property of delay function  $\tau(t)$  and the linearly increasing sample size sequences with the convergence guarantee.

# 3.3 System model

**Network Setting** In this work, we employ the undirected network topology. We assume that messages/packets are never lost; if dropped, they will be resent but can arrive out of order, i.e. the messages are guaranteed to deliver with potential network delay. In practice, we can detect the list of compute node's neighbors based on their locations and locally form the communication group (Sheng et al. 2020). In the scope of this work, we assume that the communication group of each compute node, i.e, the list of neighbors for each compute node is available.

System delay In our setting, we simulate the compute node that might have both computation and communication delays. In other words, we randomly generate the delay in the compute node to simulate the asynchronous round. The detailed setting can be found in the experimental section.

## 4 Design and Analysis of AET-SGD

We now introduce AET-SGD, a new variant of asynchronous event-triggered SGD framework, which uses the linearly increasing sample sequences with diminishing step size.

## 4.1 Linearly increasing sample sequences

From the work (Nguyen et al. 2018, 2019, 2021), we can suitably choose a delay function  $\tau(t) \approx \sqrt{t/\ln t}$  (See Definition 1), so that we have the sample size sequence<sup>§</sup> as follows

$$s_i = \Theta\left(i/\ln i\right) \tag{5}$$

For a fixed number of gradient computations K, the number T of communication rounds satisfies  $K = \sum_{j=0}^{T} s_j$ . The ln *i* component in (5) is usually negligible, compared to the

<sup>&</sup>lt;sup>‡</sup>See Theorem 5 of (Nguyen et al. 2018) for details of mathematical explanation.

<sup>&</sup>lt;sup>§</sup>See Section 4.1 of (Nguyen et al. 2021) for obtaining an increasing sample size sequence given a delay function  $\tau$ .

value of *i*. This makes T proportional to  $\sqrt{K}$ , rather than proportional to K for a constant sample size sequence. From theory and simulation (Nguyen et al. 2021), in order to bootstrap convergence, it is best to start the training process with larger step sizes and start with rounds of small size (measured in the number of local SGD recursions). After that, these rounds should start increasing in size and should start using smaller and smaller step sizes for best performance (in terms of minimizing communication cost). In practice, for non-convex problems, we can choose the sample size sequence  $s_i = \mathcal{O}(i)$ , where *i* is the current index of the communication round and the corresponding diminishing step size sequence follows  $\eta_i \sim \mathcal{O}(1/\sqrt{t})$ , where t is the number of iterations until communication round *i*. Note that we can keep a constant step size  $\eta_i$  within the local sample size sequence  $s_{i,c} = \frac{s_i}{n}$ , where *n* is the number of compute nodes joining the training process.

#### 4.2 Asynchronous Event-triggered SGD

Algorithm 2: Initial Setup of AET-SGD (Nguyen et al. 2021)

1: procedure SETUP(n) 2: **Initialize** global model  $\hat{w}_0 = \hat{w}_{c,0,0}$  for all compute nodes  $c \in$  $\{1, \ldots, n\}$ , diminishing round step size sequence  $\{\bar{\eta}_i\}_{i>0}$ , and increasing sample size sequence  $\{s_i\}_{i>0}$ 3: for  $i \ge 0$  do 4: for  $t \in \{0, \ldots, s_i - 1\}$  do 5: Assign a(i, t) = c with probability  $p_c$ 6: end for 7: for  $c \in \{1, ..., n\}$  do 8:  $s_{i,c} = |\{t : a(i,t) = c\}|$ Q٠ end for 10: end for  $\triangleright \{s_{i,c}\}_{i \geq 0}$  represents the sample size sequence for compute node c; 11: notice that  $\mathbb{E}[s_{i,c}] = p_c s_i$ 12: **Initialize** permissible delay function  $\tau(\cdot)$  with  $t - \tau(t)$  increasing in t 13: end procedure

The proposed AET-SGD framework is summarized in Algorithm 2 and Algorithm 3. Algorithm 2 presents the set up phase, where we initialize the sample size sequence and the corresponding step size. Algorithm 3 provides the detailed algorithm which runs on the compute nodes. The algorithms have the following main procedures.

SETUP procedure. We remark that the sample sequence  $\{s_{i,c}\}$  is initialized by a coin flipping procedure in Algorithm 2. Since the sequence  $\{s_i\}$  is increasing, we may approximate  $s_{i,c} \approx \mathbb{E}[s_{i,c}] = p_c s_i$  (because of the law of large numbers). Here,  $s_i$  is the global number of SGD iterations among all compute nodes at round i and  $s_{i,c}$  is the local number of SGD iterations at node c with probability  $p_c$ . Our setting allows the training process to work under heterogeneous setting, where the compute nodes might have unequal computation capacity and unequal number of local SGD recursions. For simplicity, we can uniformly set the probability  $p_c = \frac{1}{n}$ , where n is the number of compute nodes. It indicates that each compute node has the same number of local SGD recursions.

MAINCOMPUTENODE procedure. This function works as

#### Algorithm 3: AET-SGD Framework

```
1: procedure RECEIVE(message)
                              ▷ Parallel with MAINCOMPUTENODE
```

```
2:
if message(v, U, k) comes from other's neighbors then
```

3: Update  $w_c = w_c - \bar{\eta}_k \cdot \mathcal{U}$ 4:

Update  $\mathcal{H}_v = \mathcal{H}_v + 1$  $\triangleright$  update the remote round of neighbor v

```
5:
 end if
```

6: end procedure

7:

8: procedure Synchronize( $\mathcal{H}, d, i$ )

9:  $d_c = 0$ 10:

for  $e \in \mathcal{H}$  do 11:  $d_c = \max\left\{d_c, (i - \mathcal{H}_e)\right\}$ 

12: end for

13: if  $d_c > d$  then

14: Return TRUE

15: end if

```
16:
```

Return FALSE

17: end procedure 18:

19: procedure MainComputeNode( $\mathcal{D}_c, d$ )

- 20: Initialize model  $w_c = \hat{w}_{c,0,0}$ ▷ Initial model from SETUP
- 21: Initialize the map  $\mathcal{H}$  and set  $\mathcal{H}_{j\neq c} = 0$  if c, j are neighbors.
- 22: Initialize  $\mathcal{U}_i = 0$  and the number of SGD sequence  $s_{0,c}$
- 23: for round i = 0 to T do

24:  $h = 0, \mathcal{U}_i = 0$ 

25: while  $h < s_{i,c}$  do

- 26: while SYNCHRONIZE( $\mathcal{H}, d, i$ ) == TRUE do  $\triangleright$  The delay checkpoint 27: Only keep tracking the value of  $\mathcal{H}$
- 28: end while
- 29: Sample uniformly at random  $\xi$  from  $\mathcal{D}_c$
- 30:  $g = \nabla f(w_c, \xi)$
- 31:  $w_c = w_c - \bar{\eta}_i \cdot g$
- 32.  $\mathcal{U}_i = \mathcal{U}_i + g$

33: h = h + 134: end while

35:

Detect neighbors of c36:

- Send a tuple  $(c, U_i, i)$  to the other c's neighbors 37: Update a new local SGD sequence  $s_{i,c}$
- 38: end for
- 39: end procedure

the core function with 3 purposes, including running local SGD recursions, checking delay and exchanging gradient information in Algorithm 3. The compute nodes will run the internal local SGD recursions from round to round. Moreover, the RECEIVE procedure will run parallel with the main MAINCOMPUTENODE procedure. We also introduce the SYNCHRONIZE procedure, which simply checks the current communication round among compute nodes based on the communication history  $\mathcal{H}$  and keeps the training process consistent to the delay function  $\tau$ .

Specifically, each compute node will run the local SGD recursions for a batch of local data. These recursions together represent a local round and at the end of the local round, the sum of local model update  $\mathcal{U}$  is transmitted to its neighbors. The neighbors in turn add the received sum of local update to its current model w and update the communication history. As long as the delay checkpoint is satisfied, the compute node will continue its computation without any waiting time. Otherwise, the waiting loop will be activated until the delay checkpoint SYNCHRONIZE is satisfied.

**RECEIVE procedure.** As soon as the compute nodes receive the sum of gradient from their neighbors, this sum of gradient will be updated into their local model w with the step size of the current round. The current communication round k of the neighbors will also be recorded to the history as show in line 4 of Algorithm 3.

**SYNCHRONIZE procedure.** We measure the distance between the current round *i* of compute node *c* and the current round of its neighbors in the history, denoted as  $d_c$ . If the value of  $d_c$  exceeds the predefined delay threshold *d*, the training process will be postponed. Moreover, we can get out of the while loop of the SYNCHRONIZE procedure at line 26 because at some moments the compute node will broadcast to or receive a new sum of gradient from its neighbors. This will update the communication history  $\mathcal{H}$  and eventually the delay checkpoint is satisfied. As soon as the wait loop is exited, we know that all local gradient computations occur when SYNCHRONIZE( $\mathcal{H}, d, i$ ) is false which reflects that these gradient computations correspond to delays that are permissible.

In conclusion, the proposed AET-SGD framework inherits the Hogwild! algorithm. Specifically, our framework works as *two Hogwild! update* phases: *the inner Hogwild! update* is the actual local SGD recursions on each compute node while *the outer Hogwild! update* is when the compute node updates the exchanged sum of gradient  $U_{i,c}$  from its neighbors to its current local model w. Besides, by tracking the communication rounds, we intentionally keep the framework consistent with the delay function  $\tau$  by introducing the delay checkpoint. The detailed mapping (of AET-SGD to Hogwild!) can be found in the next subsection.

In practice, it is hard to exactly measure and keep the network delay strictly following the delay  $\tau$  (in iteration unit), but we do know there exists a threshold *d* (in round unit), which satisfies the delay property. Hence, we can use a grid search method to figure out the 'best' value of threshold *d*.

## 4.3 From Hogwild! to AET-SGD

In this subsection, we introduce a (virtual) timeline mapping  $\rho$  to explain why AET-SGD can work well with linearly increasing sample sequence and be consistent with the network delay  $\tau$ . Our mapping consists of two parts. First, we show that AET-SGD satisfies the setting of Hogwild! (Recht et al. 2011; Nguyen et al. 2019). We then adapt the delay property  $\tau$  into our algorithm.

**Proposition 1.** AET-SGD satisfies the setting of model aggregation of Hogwild! algorithm.

**Proof.** The clients in the distributed computation apply recursion (4). We label each recursion with an iteration count t; this can then be used to compute with which delay function the labeled sequence  $\{w_t\}$  is consistent to. In order to find an ordering based on t we first define a mapping  $\rho$  from the annotated labels (c, i, h) in MAINCOMPUTENODE to t (Nguyen et al. 2021):

$$\rho(c, i, h) = \left(\sum_{l < i} s_l\right) + \min\{t' : h = |\{t \le t' : a(i, t) = c\}|\}$$

where the sample size sequence  $\{s_i\}$  and labelling function  $a(\cdot, \cdot)$  are defined in the SETUP procedure. Note that given t, we can compute *i* as the largest index for which  $\sum_{l < i} s_l \leq t$ , compute  $t' = t - \sum_{l < i} s_l$  and c = a(i, t'), and compute  $h = |\{t \leq t' : a(i,t) = c\}|$ . This procedure inverts  $\rho$ since  $\rho(c, i, h) = t$ , and hence,  $\rho$  is bijective. From the RE-CEIVE procedure, we infer that the model  $w_{k,c}$  (i.e., local model from client c at round k) includes all the aggregate updates  $U_{i,c}$  for i < k and  $c \in \{1, \ldots n\}$ . In other words, there exists one point t, where each compute node sends or receives the gradient update U to or from other compute nodes directly and indirectly, and then aggregates this update into its model. For example, we have the simple undirected network topology as Node<sub>1</sub>-Node<sub>2</sub>-Node<sub>3</sub>, where Node<sub>1</sub> and Node<sub>3</sub> have no direct link, but Node<sub>1</sub> can receive the gradient update of Node<sub>3</sub> implicitly through the gradient update of Node2 and vice versa. In other words, the gradient update from Node<sub>2</sub> implicitly includes all the aggregated updates of Node1 and Node3. П

### **Proposition 2.** AET-SGD is consistent to the delay $\tau$ .

**Proof.** Let  $\rho(c, i, h) = t$ . Notice that

$$t = \rho(c, i, h) \le s_0 + \ldots + s_i - (s_{i,c} - h) - 1 = t_{glob}$$

In the MAINCOMPUTENODE procedure, we wait as long as  $\tau(t_{glob}) = t_{delay}$  (in iteration unit) and this constraint is translated into  $d_c > d$  (in round), where  $d_c$  is the maximum distance between the current local round of the compute node and its neighbors, and the chosen network delay d. This means that the local SGD iteration counter hwill not further increase (when the Algorithm 3 enters the while loop at line 26) until the delay checkpoint is satisfied. We conclude that the local model  $w_{k,c}$  can include all gradient updates that correspond to gradient computations up to iteration count  $t_{glob} - t_{delay}$ . This includes gradient computations up to iteration count  $t - \tau(t)$ . Therefore, the computed sequence  $\{w_t\}$  is consistent with delay function  $\tau$ . The realization of the delay  $\tau$  is translated to procedure SYNCHRONIZE( $\mathcal{H}, d, i$ ) which enables or disables the SGD computations at the compute nodes.

Finally, from the mapping procedure above, we can confirm that AET-SGD follows the definition of Hogwild! algorithm (Recht et al. 2011; Nguyen et al. 2021) and this setting is consistent to the delay function  $\tau$ .

**Remark 1.** Our AET-SGD framework is motivated by the setting of Hogwild! algorithm, which has the same convergence rate of SGD and is consistent to the network delay  $\tau$ . It means that AET-SGD will converge as the traditional SGD or the Howild! algorithm.

# **5** Experiments

We now present our experimental studies to verify the performance improvement of AET-SGD, compared with stateof-the-art methods. The experiments are conducted on *the ring network topology*, using representative data sets for image classification applications. Please refer to the Appendix for simulation details and complete parameter settings  $\P$ .

<sup>&</sup>lt;sup>¶</sup>The simulation source code can be found at https://github. com/mlconference/AET-SGD.git

**Objective function**. We conduct the experiments for nonconvex problems, especially for image classification applications. We use a linearly increasing sample sequence  $s_i = a \cdot i^p + b$ , where p = 1 and  $a, b \ge 0$ . For simplicity, we choose a diminishing step size scheme  $\frac{\eta_0}{1+\beta\sqrt{t}}$ , where  $\eta_0$  is an initial step size, t is the current iteration so far and a constant  $\beta \ge 0$ . Also, the asynchronous SGD simulation is mainly conducted with d = 1.

**System delay**. In order to simulate the heterogeneous environment among the compute nodes, we randomly generate the computation delay from 0.1 to 1ms for each SGD iteration and the network delay from 0.1 to 1.5ms for transmitting the sum of gradients.

**Convergence of AET-SGD**. Figure 2 illustrates the convergence rate of AET-SGD for MNIST and CIFAR10 data sets with *linearly increasing sample sequence*. Here, all the compute nodes joining the training process converge to nearly the same solution at the end. This confirms that AET-SGD can converge to a decent accuracy for all compute nodes. Experimental results for other data sets can be found in the Appendix. For the following experiments, we choose the test accuracy from one compute node to represent others, to compare with other baseline methods.

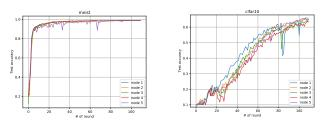


Figure 2: Test accuracy of multiple compute nodes using our proposed AET-SGD framework.

**AET-SGD vs. Baseline Event-triggered SGD**. The goal of this experiment is to show that AET-SGD can significantly reduce the communication cost (e.g., the number of required communication rounds), compared with the baseline event-triggered SGD. For a fair comparison, two methods use the same number of iteration K and start from the same initial step size  $\eta_0 = 0.01$  (see the Appendix for details). As can be seen from Table 2, our AET-SGD framework can obtain the same level of test accuracy, compared to the baseline event-triggered SGD while reducing the number of communication rounds. For example, the ratio of communication reduction can reach to 120x for the FashionMNIST data set.

Scalability of AET-SGD. Table 3 shows the final test accuracy and the training time of AET-SGD with various number of compute nodes. Here, when the number of compute node n increases, the training time starts to decrease. However, when n = 15, the training duration nearly keep unchanged (i.e., there is a speedup saturation in the distributed learning framework). This can be explained by the effect of delay checkpoint with d = 1, which forces the compute nodes to wait for others and eventually increase the training time. We can clearly observer the impact of the asynchronous round d in Table 4, where we can achieve the training training the starts to the training the starts the training training the training the training the training the training the training training training training the training training training the training training training the training t

Data set	Event-triggered SGD	AET-SGD	Reduction
MNIST	4980 <sup>†</sup> / 0.9899	110/0.9892	$\approx 44$
FashionMNIST	13180 / 0.8876	110/0.8868	$\approx 120$
KMNIST	7008 / 0.9377	110/0.9346	$\approx 64$
CIFAR10	8112 / 0.6590	110/0.6538	$\approx 74$

 $\dagger$  This pair of values represents the total number of communication rounds needed to finish K iteration in each compute node, and the final test accuracy.

Table 2: Comparison of communication round and test accuracy between the baseline Event-triggered SGD and AET-SGD

ing speedup ratio about 3.14x (compared to d = 0) for the CIFAR10 data set when the asynchronous round d = 7 without test accuracy degradation. Note that d = 7 indicates a large asynchronous level among the compute nodes, caused by the straggler nodes. This confirms that our framework can scale to a large number of compute nodes (i.e., enlarge the level of speedup saturation) if we choose the appropriate asynchronous round (e.g.,  $d \le 7, n \ge 10$ ). More results with other data sets can be found in the Appendix.

Data set	# of node	Accuracy	Duration	Speedup
	1	0.9883	182	1.0
	2	0.9906	132	1.38
MNIST	5	0.9881	121	1.50
	10	0.9850	110	1.65
	15	0.9837	109	1.67
	1	0.6657	3061	1.0
	2	0.6634	2414	1.27
CIFAR10	5	0.6446	2172	1.41
	10	0.6433	2053	1.50
	15	0.6256	1859	1.65

Table 3: Test accuracy of AET-SGD with different number of compute nodes n and the total number of iteration  $K_{total} = 60,000$  for all compute nodes, i.e.,  $K = [K_{total/n}]$  iterations for each compute node, d = 1

Data set	Async. round $d$	Accuracy	Duration
	0	0.9886	179
	1	0.9881	121
MNIST	2	0.9888	112
	5	0.9812	78
	7	0.9768	62
	10	0.9612	60
	0	0.6486	2792
	1	0.6446	2172
CIFAR10	2	0.6432	1786
	5	0.6398	1265
	7	0.6331	890
	10	0.6019	868

Table 4: Test accuracy of AET-SGD with different values of asynchronous round d and n = 5

### 6 Conclusion and Future Work

In this paper, we introduce an asynchronous event-triggered SGD framework with linearly increasing sample sequence, called AET-SGD. AET-SGD is designed to be consistent with the computation and network delay in heterogeneous

environment and to provide significant communication cost reduction, comparing to the baseline event-triggered SGD and other constant local SGD settings. We performed extensive experiments on different levels of asynchrony and our results confirm that AET-SGD can tolerate a high number of asynchronous rounds while keeping a good performance, e.g., the test accuracy. The empirical evidences also confirm the communication efficiency of AET-SGD which can achieve a significant communication cost reduction from 48x to 120x, compared to the state of the art, using representative data sets. As the future work, we plan to apply model quantization or model compression methods to reduce the required bandwidth for exchanging gradient information among the compute nodes, especially for wireless devices with limited bandwidth and computation capacity.

## References

Bonawitz, K.; Eichner, H.; Grieskamp, W.; Huba, D.; Ingerman, A.; Ivanov, V.; Kiddon, C.; Konecny, J.; Mazzocchi, S.; McMahan, H. B.; et al. 2019. Towards federated learning at scale: System design. *Proceedings of the 2nd SysML Conference*.

Bottou, L.; Curtis, F. E.; and Nocedal, J. 2018. Optimization methods for large-scale machine learning. *Siam Review*, 60(2): 223–311.

Chen, J.; Monga, R.; Bengio, S.; and Jozefowicz, R. 2016. Revisiting distributed synchronous SGD. *ICLR Workshop Track.* 

Chen, Y.; Sun, X.; and Jin, Y. 2019. Communicationefficient federated deep learning with layerwise asynchronous model update and temporally weighted aggregation. *IEEE transactions on neural networks and learning systems*, 31(10): 4229–4238.

Clanuwat, T.; Bober-Irizar, M.; Kitamoto, A.; Lamb, A.; Yamamoto, K.; and Ha, D. 2018. Deep Learning for Classical Japanese Literature.

De Sa, C. M.; Zhang, C.; Olukotun, K.; and Ré, C. 2015. Taming the wild: A unified analysis of hogwild-style algorithms. In *NIPS*, 2674–2682.

Dean, J.; Corrado, G. S.; Monga, R.; Chen, K.; Devin, M.; Le, Q. V.; Mao, M. Z.; Ranzato, M.; Senior, A.; Tucker, P.; Yang, K.; and Ng, A. Y. 2012. Large Scale Distributed Deep Networks. In *NIPS*.

George, J.; and Gurram, P. 2020. Distributed Deep Learning with Event-Triggered Communication. In *The Thirty-Fourth* AAAI Conference on Artificial Intelligence, 7169–7178.

Haddadpour, F.; Kamani, M. M.; Mahdavi, M.; and Cadambe, V. 2019. Local SGD with Periodic Averaging: Tighter Analysis and Adaptive Synchronization. *Advances in Neural Information Processing Systems*, 32: 11082–11094.

Hsieh, K.; Harlap, A.; Vijaykumar, N.; Konomis, D.; Ganger, G. R.; Gibbons, P. B.; and Mutlu, O. 2017. Gaia: Geo-distributed machine learning approaching {LAN} speeds. In *14th* {*USENIX*} *Symposium on Networked Systems Design and Implementation* ({*NSDI*} *17*), 629–647. Konečný, J.; McMahan, H. B.; Ramage, D.; and Richtárik, P. 2016. Federated optimization: Distributed machine learning for on-device intelligence. *arXiv preprint arXiv:1610.02527*.

Krizhevsky, A.; Hinton, G.; et al. 2009. Learning multiple layers of features from tiny images.

Krizhevsky, A.; Sutskever, I.; and Hinton, G. E. 2012. Imagenet classification with deep convolutional neural networks. *Advances in neural information processing systems*, 25: 1097–1105.

Leblond, R.; Pedregosa, F.; and Lacoste-Julien, S. 2018. Improved asynchronous parallel optimization analysis for stochastic incremental methods. *JMLR*, 19(1): 3140–3207.

LeCun, Y.; Bottou, L.; Bengio, Y.; and Haffner, P. 1998. Gradient-based learning applied to document recognition. *Proceedings of the IEEE*, 86(11): 2278–2324.

LeCun, Y.; and Cortes, C. 2010. MNIST handwritten digit database.

Li, T.; Sahu, A. K.; Zaheer, M.; Sanjabi, M.; Talwalkar, A.; and Smith, V. 2019. Federated Optimization for Heterogeneous Networks. *arXiv preprint*.

Lian, X.; Huang, Y.; Li, Y.; and Liu, J. 2015. Asynchronous parallel stochastic gradient for nonconvex optimization. In *Advances in Neural Information Processing Systems*, 2737–2745.

Lin, T.; Stich, S. U.; Patel, K. K.; and Jaggi, M. 2020. Don't Use Large Mini-Batches, Use Local SGD. *International Conference on Learning Representations (ICLR)*.

Mania, H.; Pan, X.; Papailiopoulos, D.; Recht, B.; Ramchandran, K.; and Jordan, M. I. 2015. Perturbed Iterate Analysis for Asynchronous Stochastic Optimization. *SIAM Journal on Optimization*, 2202–2229.

McMahan, H. B.; Moore, E.; Ramage, D.; and y Arcas, B. A. 2016. Federated Learning of Deep Networks using Model Averaging. *ICLR Workshop Track*.

Meng, Q.; Chen, W.; Yu, J.; Wang, T.; Ma, Z.-M.; and Liu, T.-Y. 2017. Asynchronous stochastic proximal optimization algorithms with variance reduction. In *Thirty-First AAAI Conference on Artificial Intelligence*.

Nguyen, L. M.; Nguyen, P. H.; Richtárik, P.; Scheinberg, K.; Takáč, M.; and van Dijk, M. 2019. New Convergence Aspects of Stochastic Gradient Algorithms. *Journal of Machine Learning Research*, 20(176): 1–49.

Nguyen, L. M.; Nguyen, P. H.; van Dijk, M.; Richtárik, P.; Scheinberg, K.; and Takác, M. 2018. SGD and Hogwild! Convergence Without the Bounded Gradients Assumption. In *Proceedings of the 35th International Conference on Machine Learning, ICML 2018*, 3747–3755.

Nguyen, N.; Nguyen, T.; Nguyen, P. H.; Tran-Dinh, Q.; Nguyen, L.; and Dijk, M. 2021. Hogwild! over Distributed Local Data Sets with Linearly Increasing Mini-Batch Sizes. In *International Conference on Artificial Intelligence and Statistics*, 1207–1215. PMLR.

Recht, B.; Re, C.; Wright, S.; and Niu, F. 2011. Hogwild: A lock-free approach to parallelizing stochastic gradient descent. In *Advances in neural information processing systems*, 693–701.

Robbins, H.; and Monro, S. 1951. A stochastic approximation method. *The annals of mathematical statistics*, 400– 407.

Roux, N.; Schmidt, M.; and Bach, F. 2012. A Stochastic Gradient Method with an Exponential Convergence Rate for Finite Training Sets. In Pereira, F.; Burges, C. J. C.; Bottou, L.; and Weinberger, K. Q., eds., *Advances in Neural Information Processing Systems*, volume 25. Curran Associates, Inc.

Sheng, J.; Wang, X.; Jin, B.; Yan, J.; Li, W.; Chang, T.-H.; Wang, J.; and Zha, H. 2020. Learning Structured Communication for Multi-agent Reinforcement Learning. *arXiv* preprint arXiv:2002.04235.

Shi, S.; Wang, Q.; Zhao, K.; Tang, Z.; Wang, Y.; Huang, X.; and Chu, X. 2019. A distributed synchronous SGD algorithm with global top-k sparsification for low bandwidth networks. In 2019 IEEE 39th International Conference on Distributed Computing Systems (ICDCS), 2238–2247. IEEE.

Stich, S. U. 2019. Local SGD converges fast and communicates little. *International Conference on Learning Representations (ICLR)*.

Wang, L.; Wang, W.; and Li, B. 2019. CMFL: Mitigating Communication Overhead for Federated Learning. *IEEE International Conference on Distributed Computing Systems*.

Xiao, H.; Rasul, K.; and Vollgraf, R. 2017. Fashion-mnist: a novel image dataset for benchmarking machine learning algorithms. *arXiv preprint arXiv:1708.07747*.

Xie, C.; Koyejo, S.; and Gupta, I. 2019. Asynchronous Federated Optimization. *arXiv preprint*.

Yin, D.; Pananjady, A.; Lam, M.; Papailiopoulos, D.; Ramchandran, K.; and Bartlett, P. 2018. Gradient diversity: a key ingredient for scalable distributed learning. In *International Conference on Artificial Intelligence and Statistics*, 1998– 2007. PMLR.

You, Y.; Gitman, I.; and Ginsburg, B. 2017. Scaling sgd batch size to 32k for imagenet training. *arXiv preprint arXiv:1708.03888*, 6: 12.

You, Y.; Zhang, Z.; Hsieh, C.-J.; Demmel, J.; and Keutzer, K. 2018. Imagenet training in minutes. In *Proceedings of the 47th International Conference on Parallel Processing*, 1–10.

Zheng, S.; Meng, Q.; Wang, T.; Chen, W.; Yu, N.; Ma, Z.-M.; and Liu, T.-Y. 2017. Asynchronous stochastic gradient descent with delay compensation. In *Proceedings of the 34th International Conference on Machine Learning-Volume 70*, 4120–4129. JMLR. org.

Zinkevich, M.; Langford, J.; and Smola, A. J. 2009. Slow learners are fast. In *Advances in neural information processing systems*, 2331–2339.

# 7 Appendix: Details of the Experimental Setting and Results

In this Appendix, we present our results from comprehensive experimental studies to verify the performance improvement of the proposed AET-SGD framework compared with state-of-the-art methods. The experiments are conducted on the ring network topology, using representative data sets for image classification applications.

# 7.1 Experiment settings

**Simulation environment.** For simulating the AET-SGD and other baseline frameworks, we use multiple threads where each thread represents one client joining the training process. The experiments are conducted on Linux-64bit OS, 32Gb RAM and 2 NVIDIA GPUs. We mainly choose the ring network topology with 5 compute nodes as shown in Figure 1b. Moreover, we randomly add the delay on both computation and communication process to simulate the effect of straggler nodes.

**Objective function.** Our experiments mainly focus on nonconvex problems (deep neural networks). For simplicity, we choose the neural network–LeNet (LeCun et al. 1998) and AlexNet (Krizhevsky, Sutskever, and Hinton 2012) for image classification applications.

**Data sets.** We choose representative data sets, such as MNIST (LeCun and Cortes 2010), FashionMNIST (Xiao, Rasul, and Vollgraf 2017), KMNIST (Clanuwat et al. 2018) and CIFAR10 (Krizhevsky, Hinton et al. 2009) for our experiments. We use Pytorch library to implement our proposed framework.

**Baselines.** The baseline algorithm is the distributed eventtriggered SGD (George and Gurram 2020). For fair comparison, we use the same number of compute nodes, diminishing step size scheme, and number of total iterations to conduct the experiments. We also compare AET-SGD with the constant local SGD framework (Stich 2019).

Hyper-parameters selection. We use the same initial step size  $\eta_0 = 0.01$  for both the baseline event-triggered SGD (George and Gurram 2020) and AET-SGD. Here, the baseline algorithm uses the step size  $\alpha_t = \frac{\eta_0}{\epsilon \cdot t+1}$  and  $\beta_t =$  $\frac{2.252\cdot\eta_0}{(\epsilon\cdot t+1)^{1/10}}$ , where  $\epsilon = 10^{-5}$  and the event-triggered threshold is  $\eta_t \cdot v_0$ , where  $v_0 = 0.2 \cdot N_p$ ,  $N_p$  is the total number of parameters in each neural network and  $\eta_t$  is the current step size. In our proposed algorithm, we use the diminishing step size scheme  $\frac{\eta_0}{1+\beta \sqrt{t}}$ . Parameter  $\eta_0$  is the initial step size and  $\beta = 0.01$ , which we compute by performing a systematic grid search for  $\beta$  (i.e., we select the  $\beta$  giving 'best' convergence). Moreover, the general linear increasing sample sequence is chosen as  $s_i \sim \mathcal{O}(i)$ , where *i* is the current communication round. In practice, there are various linear increasing sample sequences that can work and achieve a good performance. In this work, we pick a simple one to demonstrate our proposed algorithm.

To make the analysis simple, we mostly consider the asynchronous behaviour with d = 1 (i.e., each compute node is allowed to run faster than its neighbors for at most 1 communication round) and unbiased data sets. Moreover, the probability  $p_c$  is set to be the same for all compute nodes, i.e., each compute node has the uniform distribution of the whole data set. The basic parameter setting is summarized in Table 5.

For performance evaluation, we define the test accuracy as the the fraction of samples from a test data set that get

Parameter	Value
Initial stepsize $\bar{\eta}_0$	0.01
Stepsize scheme	$\eta_i = \frac{\eta_0}{1 + \beta \cdot \sqrt{t}}, \beta = 0.01$
# of data points $N_c$	50,000 or 60,000
# of iterations K	60,000
Linear sample size $s_i$	$s_i = a \cdot i^p + b \ (a = 10, p = 1, b = 0)$
Constant sample size <i>s</i>	$\{10, 50, 100, 200, 500, 700, 1, 000\}$
Data set	MNIST, FashionMNIST
	KMNIST, CIFAR10
# of nodes n	5
Asynchronous round d	1
Network topology	ring topology

Table 5: Summary of the default parameter setting

accurately labeled by the classifier (as a result of training on a training data set by minimizing a corresponding objective function).

In addition, we randomly generate the computation delay from 0.1 to 1ms for each SGD iteration and the network delay from 0.1 to 1.5ms for transmitting the sum of gradients.

# 7.2 Convergence of AET-SGD

The goal of this set of experiments is to verify the convergence of AET-SGD. Our expectation is that all compute nodes joining the training process will achieve the same (final) test accuracy. To conduct the experiment, we set the total number of iteration to be K = 60,000 for each compute node. The network topology is set to be the ring network with 5 clients with undirected connections. Also, a chosen linearly increasing sample size sequence of  $a \cdot i^p + b$ , where p = 1 and  $a, b \ge 0$  (Nguyen et al. 2021). In this experiment, we simply choose the parameters as a = 10 and b = 0, and then the sample size sequence will be  $s_{i,c} = 10 \cdot i$ , where i is the current communication round. The detailed description of hyper parameters such as  $\eta_0$ ,  $\beta$  and the asynchronous rounds are summarized in Table 5.

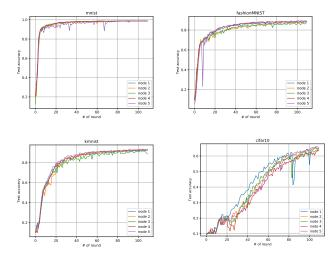


Figure 3: Test accuracy of compute nodes using our proposed AET-SGD framework.

From Figure 3, we can see that while the test accuracy among compute nodes might fluctuate during the training process, the final test accuracy of the compute nodes converge to nearly the same values for all the data sets. This indicates the local models using AET-SGD eventually converge to nearly same final solution. For simplicity, we pick up the test accuracy from one specific compute node (e.g., the best one), to compare with other baseline settings in the following experiments. Note that the difference of the test accuracy among the compute nodes is negligible, so there is a very small gap (of the test accuracy) between the best compute node and the worst compute node, which does not affect the comparison of AET-SGD and other methods in the following experiments.

### 7.3 AET-SGD vs. baseline event-triggered SGD

In this set of experiments, we compare the performance of AET-SGD with the baseline event-triggered SGD algorithm. We set the number of iteration K = 60,000 for each compute node. The network topology is set to be the ring network with 5 clients as shown in Figure 1b. Also, we choose the sample size sequence as  $s_{i,c} = 10 \cdot i$ , where *i* is the current communication round of the compute node *c*. Other parameter setting is the same as summarized in Table 5.

Data set	Event-triggered SGD	AET-SGD	Reduction
MNIST	4980 <sup>†</sup> / 0.9899	110/0.9892	$\approx 44$
FashionMNIST	13180 / 0.8876	110/0.8868	$\approx 120$
KMNIST	7008 / 0.9377	110/0.9346	$\approx 64$
CIFAR10	8112 / 0.6590	110/0.6538	$\approx 74$

 $\dagger$  This pair of values represents the total number of communication rounds needed to finish K iteration in each compute node, and the final test accuracy.

Table 6: Summary of communication round and test accuracy of the baseline Event-triggered SGD and AET-SGD

As can be observed from Table 6, there is no significant difference in terms of the (final) test accuracy between the baseline algorithm and AET-SGD algorithm. This indicates that our algorithm can achieve the same level of good performance, in terms of test accuracy. When it comes to the number of communication rounds, AET-SGD shows a significant reduction, compared to the baseline algorithm. Specifically, AET-SGD can significantly reduce the communication cost about 44x for the MNIST data set, 120x for the FashionM-NIST data set, 64x for the KMNIST data set and about 74x for the CIFAR10 data set. Note that we can make the baseline event-triggered threshold larger to reduce the communication rounds; however, this setting seems unfair to make the comparison, because larger threshold performs poorly in terms of the test accuracy as shown in Table 1.

# 7.4 AET-SGD vs. constant local SGD

In this set of experiments, we investigate the effect of constant sample size on the test accuracy of our proposed framework. For simplicity, we conduct the experiment with 5 compute nodes with the asynchronous behaviour d = 1. Moreover, we fix the number of iterations on each compute node K = 60,000 and the diminishing step size  $\eta_t = \frac{\eta_0}{1+\beta\cdot\sqrt{t}}$ .

Other hyper parameters such as  $\eta_0$ ,  $\beta$  and the network topology are the same as in Table 5.

As can be observed from Table 7, for MNIST data set AET-SGD can achieve the same level of accuracy, compared to other constant sample size settings. However, AET-SGD has significant advantages in reducing communication cost. Note that when we increase the constant sample size from s = 500 to 1,000 SGD recursions, the final accuracy has gradually gone down, compared to other settings. The experiments are then extended to the FashionMNIST KMNIST and CIFAR10 data sets. This confirms that AET-SGD with linearly increasing local SGD can achieve a good communication cost-accuracy tradeoff, compared to other local SGD settings.

Data set	Sample size	# of round	Accuracy
	10	6,000	0.9905
	50	1,200	0.9897
	100	600	0.9894
MNIST	200	300	0.9883
IVIINIS I	500	120	0.9742
	700	86	0.9740
	1,000	60	0.9682
	Increasing†	110	0.9892
	10	6,000	0.8866
	50	1,200	0.8765
	100	600	0.8761
FashionMNIST	200	300	0.8738
	500	120	0.8627
	700	86	0.8523
	1,000	60	0.8438
	Increasing	110	0.8868
	10	6,000	0.9357
	50	1,200	0.9288
	100	600	0.9285
KMNIST	200	300	0.9242
KIVIIVI JI	500	120	0.9146
	700	86	0.9035
	1,000	60	0.8931
	Increasing	110	0.9346
	10	6,000	0.6520
	50	1,200	0.6454
	100	600	0.6168
CIFAR10	200	300	0.6145
CIFARIO	500	120	0.6047
	700	86	0.6023
	1,000	60	0.5963
	Increasing	110	0.6585

† Increasing means the linearly increasing sample sequences.

Table 7: Test accuracy of AET-SGD with constant and linearly increasing sample sizes

# 7.5 AET-SGD with different number of iterations

We now want to understand how varying the number of iterations K of each compute node while fixing other parameters, such as the number n of compute nodes and diminishing step size sequence, affects the accuracy. The goal of this experiment is to show that from some point onward it

does not help to increase the number of iterations. The hyper parameters such as  $\eta_0$ ,  $\beta$  and the network topology are the same as shown in Table 5. Note that we use *the iid data sets* for each compute node in this experiment.

Data set	# of iteration	Accuracy
	1,000	0.9391
	2,000	0.9581
	5,000	0.9727
MNIST	10,000	0.9807
	20,000	0.9838
	50,000	0.9887
	75,000	0.9896
	100,000	0.9899
	1,000	0.7280
	2,000	0.7589
	5,000	0.8013
FashionMNIST	10,000	0.8394
1 asinomenens i	20,000	0.8661
	50,000	0.8813
	75,000	0.8863
	100,000	0.8819
	1,000	0.6702
	2,000	0.7619
	5,000	0.8579
KMNIST	10,000	0.8869
KIVIINIS I	20,000	0.9153
	50,000	0.9320
	75,000	0.9344
	100,000	0.9359
	1,000	0.1952
	2,000	0.2223
	5,000	0.2828
CIFAR10	10,000	0.3558
CIFARIU	20,000	0.5035
	50,000	0.6483
	75,000	0.6635
	100,000	0.6595

Table 8: Test accuracy of AET-SGD with different number of iterations K and 5 compute nodes

Our observation from Table 8 is that when the number of iterations is about from 50,000 to 75,000, we gain the highest accuracy. In addition, if we continue to increase the number of iterations to K = 100,000 for example, the accuracy keeps nearly unchanged, i.e, a larger number of iterations does not improve accuracy any further. This is because the test accuracy is measured with respect to a certain (test) data set of samples from distribution  $\mathcal{D}$  for which the fraction of correct output labels is computed. Such a fixed test data set introduces an approximation error with respect to the training data set; the training accuracy which is minimized by minimizing the objective function is different from the test accuracy. Therefore, it does not help to attempt to converge closer to the global minimum than the size of the approximation error. Hence, going beyond a certain number of iterations will not reduce the estimated objective function (by using the test data set) any further.

## **7.6 AET-SGD** with different # of compute nodes

We want to understand how varying the number n of compute nodes while fixing other parameters, such as the total number of iterations  $K_{total} = 60,000$  for all compute nodes (i.e, each compute node will have around  $K = \left\lceil \frac{K_{total}}{n} \right\rceil$  SGD iterations) and diminishing step size sequence  $\eta_t$ , affects the test accuracy. The goal of this experiment is to show that the number of clients n can not be arbitrary large due to the restriction from the delay function  $\tau$ .

To make the analysis simple, we consider asynchronous SGD with d = 1 (i.e., each compute node is allowed to run faster than its neighbors for at most 1 communication round) and unbiased data sets. Moreover, we choose a linearly increasing sample size sequence  $s_{i,c} = a \cdot i^p + b$ , where p = 1 and a = 10, b = 0 for non-convex problems. The experiment uses an initial step size  $\eta_0 = 0.01$  with diminishing round step size sequence corresponding to  $\eta_t = \frac{\eta_0}{1+\beta \cdot \sqrt{t}}$  for non-convex problems. Note that we use the iid data sets for each compute node in this experiment.

Data set	# of node	Accuracy	Duration	Speedup
	1†	0.9883	$182^{\ddagger}$	1.0*
	2	0.9906	132	1.38
MNIST	5	0.9881	121	1.50
	10	0.9850	110	1.65
	15	0.9837	109	1.67
	1	0.8947	182	1.0
	2	0.8932	129	1.41
FashionMNIST	5	0.8795	122	1.49
	10	0.8737	114	1.60
	15	0.8794	113	1.61
	1	0.9432	184	1.0
	2	0.9435	130	1.42
KMNIST	5	0.9352	126	1.46
	10	0.9350	112	1.64
	15	0.9336	115	1.60
	1	0.6657	3061	1.0
	2	0.6634	2414	1.27
CIFAR10	5	0.6446	2172	1.41
	10	0.6433	2053	1.50
	15	0.6256	1859	1.65

<sup>†</sup> When the number of compute node n = 1, AET-SGD works as the traditional SGD method.

<sup>‡</sup> Duration means the whole training time in second unit when the compute nodes start their computation process until they finish their work, including the data processing time in each compute node.

\* Speedup means the ratio between the duration of n compute nodes and the duration of a single compute node.

Table 9: Test accuracy of AET-SGD with different number of compute nodes n and the total number of iteration  $K_{total} = 60,000$  for all compute nodes, i.e.,  $K = \left\lceil \frac{K_{total}}{n} \right\rceil$  iterations for each compute node, asynchronous round d = 1

As can be seen from Table 9, when we increase the number of compute nodes n, the training duration decreases gradually. Specifically, when n = 1 (AET-SGD yields SGD with single compute node) we mostly achieve the best accuracy, compared to other settings. When n = 2 or n = 5, we get nearly same accuracy, compared to a single SGD setting while reducing the training time significantly. However, if we continue to increase n to a large number, for example n = 15, then the accuracy has the trend to decrease and training duration starts to reach a limit. In other words, the training duration seems not to decrease with respect to the number of compute nodes. Next, we note that we are more likely to have a slow compute node among n nodes if n is large. The slowest compute node out of n nodes is expected to be slower for increasing n because it needs to transmit/receive more gradient updates to/from others. This means that other compute nodes will need to start waiting for this slowest compute node (see the while SYNCHRONIZE(H, d, i) = TRUE loop in Algorithm 3, which waits for the compute nodes to transmit or receive a broadcast message to or from the the slower neighbors). So, a reduction in execution time due to parallelism among a larger number n of compute nodes will have less of an effect. For increasing n, the execution time (duration) will reach a lower limit (i.e., there is a speedup saturation in the distributed learning framework). Another observation is that the speedup ratio is about 1.6x, compared to the single compute node. This can explained by a strict asynchronous round d = 1, which forces the compute nodes to wait for each other and eventually increase the training time in total. To answer this question clearly, we conduct another experiment with different values of d in the next experiment.

# 7.7 AET-SGD with different number of asynchronous communication rounds

The purpose of this set of experiments is try to investigate the effectiveness of the asynchronous round d to the final test accuracy. We will vary the values of d from 1 to 10 while keeping the number of iteration K = 60,000 for each compute node. To make the analysis simple, we choose a linearly increasing sample size sequence  $s_{i,c} = a \cdot i^p + b$ , where p = 1 and a = 10, b = 0 for non-convex problems. The experiment uses an initial step size  $\eta_0 = 0.01$ with diminishing round step size sequence corresponding to  $\eta_t = \frac{\eta_0}{1+\beta\cdot\sqrt{t}}$ . Other hyper parameters such as  $\eta_0, \beta, n$  and the network topology are the same as in Table 5.

As can be seen from Table 10, when we increase the number of asynchronous round d, the training duration (in second) will decrease dramatically. For example, when the value of asynchronous d = 7, we get about 2.74x and 3.14xspeedup (comparing with the baseline d = 0 when all the compute nodes need to wait for each other) for MNIST and CIFAR10 dataset respectively. We extend the experiments for FashionMNIST and KMNIST data sets and observe the same pattern. Note that the test accuracy goes down when we increase the number of asynchronous d. Specifically, when d = 1 to d = 7, the loss of test accuracy is negligible, compared to the test accuracy when d = 10. This answers the question how can we speed up the training process or enlarge the level of speedup saturation in the decentralized learning architecture. We need to carefully select the number of compute node n and the number of asynchronous round d in practice in order to obtain a desired speedup ratio.

Data set	Async. round $d$	Accuracy	Duration
	0	0.9886	179
	1	0.9881	121
MNIST	2	0.9888	112
	5	0.9812	78
	7	0.9768	62
	10	0.9612	60
	0	0.8886	189
	1	0.8868	122
FashionMNIST	2	0.8823	105
	5	0.8814	82
	7	0.8768	65
	10	0.8212	64
	0	0.9412	180
	1	0.9352	126
KMNIST	2	0.9323	115
	5	0.9244	78
	7	0.9216	70
	10	0.9221	67
	0	0.6486	2792
	1	0.6446	2172
CIFAR10	2	0.6432	1786
	5	0.6398	1265
	7	0.6331	890
	10	0.6019	868

Table 10: Test accuracy of  $\mathtt{AET-SGD}$  with different values of asynchronous round d

Our experimental results suggest that we could choose the asynchronous round d upto 7 communication rounds and deploy the training system with about 10 compute nodes or more for securing a good test accuracy and desired level of speedup.