## LaTr: Layout-Aware Transformer for Scene-Text VQA

Ali Furkan Biten<sup>1\*</sup> Ron Litman<sup>2\*</sup> Yusheng Xie<sup>2</sup>

<sup>1</sup>Computer Vision Center, UAB, Spain,

abiten@cvc.uab.es

Srikar Appalaraju<sup>2</sup> R. Manmatha<sup>2</sup> <sup>2</sup>Amazon Web Services

{litmanr, yushx, srikara, manmatha}@amazon.com

## Abstract

We propose a novel multimodal architecture for Scene Text Visual Question Answering (STVQA), named Layout-Aware Transformer (LaTr). The task of STVQA requires models to reason over different modalities. Thus, we first investigate the impact of each modality, and reveal the importance of the language module, especially when enriched with layout information. Accounting for this, we propose a single objective pre-training scheme that requires only text and spatial cues. We show that applying this pre-training scheme on scanned documents has certain advantages over using natural images, despite the domain gap. Scanned documents are easy to procure, text-dense and have a variety of layouts, helping the model learn various spatial cues (e.g. left-of, below etc.) by tying together language and layout information. Compared to existing approaches, our method performs vocabulary-free decoding and, as shown, generalizes well beyond the training vocabulary. We further demonstrate that LaTr improves robustness towards OCR errors, a common reason for failure cases in STVQA. In addition, by leveraging a vision transformer, we eliminate the need for an external object detector. LaTr outperforms state-of-the-art STVOA methods on multiple datasets. In particular, +7.6% on TextVQA, +10.8% on ST-VQA and +4.0% on OCR-VQA (all absolute accuracy numbers).

# 1. Introduction

Scene-Text VQA (STVQA) aims to answer questions by utilizing the scene text in the image. It requires reasoning over rich semantic information conveyed by various modalities – vision, language and scene text. Fig. 1 (a) depicts representative samples in STVQA, showcasing a model's desired abilities, including; (1) a-priori information and world knowledge such as knowing what a website looks like (left image); and (2) the capability to use language, layout, and visual information (middle and right images).

In this work, we introduce Layout-Aware Transformer (LaTr), a multimodal encoder-decoder transformer based




Figure 1. The Role of Language and Lavout in STVOA. (a) Representative samples from TextVQA. (b) We visualize the information extracted by the OCR system, showing that some questions only require text features, some require both text and layout information and only some need beyond that. Accounting for this, we propose a layout-aware pre-training and architecture.

model for STVQA. We begin by exploring how far language and layout information can take us in STVQA. In Fig. 1 (b) we visualize the information extracted by the optical character recognition (OCR) system [1, 6, 13, 36], exhibiting three question categories: the first type can be answered with just the text tokens; the second type can be answered with text and layout information (right vs left); the third can only be answered by utilizing text, spatial and visual features all together. We quantitatively show that in the current datasets, most questions fall under the first two categories. To methodologically show this, we first evaluate a zero-shot language model on STVQA benchmarks, and then show that LaTr can already correctly answer over 50% of the questions with only text tokens. Next, we show the performance gain achieved by enriching the language modality with layout information via our propose layoutaware pre-training and architecture.

Recently, Yang et al. [70] demonstrated the advantages in pre-training STVQA models on natural images, proposing text-aware pre-training (TAP) scheme, which is designed to foster multi-modal collaboration. Acquiring large quantities of natural images with text is challenging and hard to scale, as most natural images do not contain scene text. Even when they do, the amount of text is often sparse (pre-

<sup>\*</sup>Authors contribute equally.

vious statistics suggest a median of only 6 words per image [64, 70]). In addition, and more importantly, TAP did not account for the importance of aligning the layout information with the semantic representations when designing the pre-training objectives.

To counter these drawbacks, we propose layout-aware pre-training based on a single objective using only text and spatial cues as input. Our pre-training forces the model to learn a joint representation which accounts for the interactions between text and layout information, benefiting the down-stream task of STVQA. Despite the domain gap, we find that pre-training on documents has certain advantages over natural images. Scanned documents contain more text compared to natural images, therefore it is easier to scale the experiment and expose the model to more data. Words in documents are usually complete sentences, helping the model better learn semantics beyond a simple bag of words. Moreover, scanned documents provide varied layouts, leading to effective alignment between language and spatial features. Lastly, performing pre-training without visual features reduces computational complexity substantially.

Our model utilizes a vision transformer [12] for extracting visual features, thus replacing the extensive need for an external object detector [20, 23, 70]. Moreover, in practice, current STVQA models exploit a dataset-specific vocabulary with a pointer mechanism for decoding [16, 20, 23, 70], creating an over-reliance on the fixed vocabulary and leaving no room for fixing OCR errors. Our model performs vocabulary-free decoding, does well even on answers outof-vocabulary, and even overcomes OCR errors in some cases. LaTr outperforms the state-of-the-art STVQA methods by large margins on multiple public benchmarks. To summarize, the key contributions of our work are:

- 1. We recognize the key role language and layout play in STVQA and propose a *layout-aware* pre-training and architecture to account for that.
- We pinpoint a new symbiosis between documents and STVQA via pre-training. We show empirically that documents are beneficial for tying together language and layout information despite the huge domain gap.
- We show that existing methods perform poorly on outof-vocabulary answers. LaTr does not require a vocabulary, does well even on answers that are not in the training vocabulary, and can even overcome OCR errors.
- 4. We provide extensive experimentation and show the effectiveness of our method by advancing the state-of-theart by +7.6% on TextVQA and +10.8% on ST-VQA and +4.0% in OCR-VQA dataset.

## 2. Related Work

**Pre-training and Language Models.** The low cost of obtaining language text combined with the success of pretraining, language models [11, 38, 50, 51] has shown remarkable success in machine translation, natural language understanding, question answering and more. Recently, numerous studies [2,9,21,26,32–35,40,41,58,59,71] showed the benefits of pre-training multi-modal architectures for vision and language tasks. Yang et al. [70] demonstrated, for the first time, the effectiveness of pre-training in scene text VQA by using masked language modeling and imagetext matching as pretext tasks. In this paper, we show that tying together language and layout information via a simple *layout-aware* pre-training scheme is beneficial for scene text VQA. Moreover, we perform pre-training over scanned documents and discover that, despite the domain gap, documents can be leveraged for task of STVQA.

Vision-language tasks incorporating scene text. Recently, integrating reading into the vision and language tasks has become imperative, especially in VQA and captioning where the models were known to be illiterate [7, 56]. Since the usage of text can be quite distinct in terms of the environment, several papers introduce new datasets for various contexts in which text appears; ST-VQA [8], TextVQA [56] in natural images; OCR-VQA [47] in book and movie covers; DocVQA [45] in scanned documents; InfoVQA [44] in info-graphics. Moreover, STE-VQA [67] is proposed for multi-lingual VQA and TextCaps [55] for captioning on natural images. There are several papers published on scene text VQA. LoRRa [56] extended Pythia [22] with a pointer network [65] to select either from a fixed vocabulary or from OCR tokens. M4C [20] also used pointer networks but instead used multi-modal transformers [63] to encode all modalities together. SA-M4C [23] build on top of M4C by providing supervision on self-attention weights. MM-GNN [15] builds separate graphs for different modalities by utilizing graph neural networks [27]. Instead of having separate graphs for each modality, SMA [14] introduces a single graph that encodes all modalities. [72] proposes to use an attention mechanism to fuse pairwise modalities.

LaTr enriches the language modality with layout information via pre-training to achieve state-of-the-art performance across multiple benchmarks. Our model is generative in nature and as such alleviates the problem of vocabulary reliance current methods suffer from. In addition, we will show that LaTr is more robust to OCR errors, one of the most common reasons for failure cases in STVQA [20, 70].

#### 3. Method

In this section, we describe in detail our model architecture and our pre-training strategy, as seen in Fig. 2. LaTr consists of three main building blocks. First, a language model pre-trained on only text. Second, use of spatial embedding for OCR tokens bounding box in conjunction with further *layout-aware* pre-training on documents, as depicted in Fig. 2 (a). Finally, a ViT architecture [12] for obtaining visual features. We first explain each of the modules and

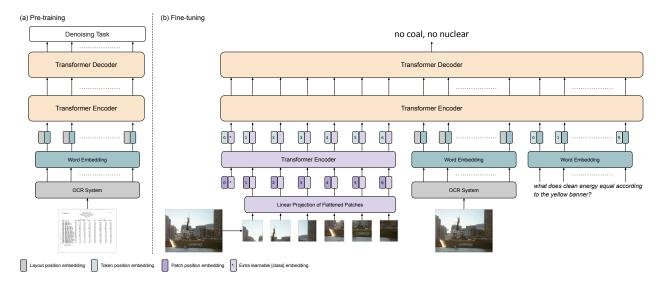


Figure 2. An overview of LaTr. (a) In pre-training, we only train the language modality with text and spatial cues to jointly model interactions between text and layout information. Pre-training is done on large amounts of documents. Documents are a text rich environment with a variety of layouts. (b) In fine-tuning, we add visual features from a ViT, thus eliminating the need for an external object detector.

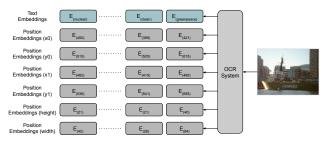


Figure 3. Layout Position Embedding. 2-D position embeddings representing the text layout in the image are leveraged to enrich the semantic representations.

then describe how all the modules come together as a whole.

**The Language Model** We base our LaTr architecture on the encoder-decoder transformer architecture of *Text-to-Text Transfer Transformer* (T5 [51]). Apart from minor modifications, T5's architecture is roughly equivalent to the original transformer proposed by [63], which makes it easy to extend in various ways. In addition, the vast amount of pre-training data used in the T5 pretraining makes it attractive for STVQA as model initialization. In particular, [51] used Common Crawl publicly-available web archive to obtain a subset of 750 GB cleaned English text data, which they term Colossal Clean Crawled Corpus (C4). Pre-training on C4 is done with a de-noising task, which is a variant of masked-language modeling (MLM [11]). We follow the implementation and use the weights from HuggingFace [60]<sup>1</sup>.

**2-D Spatial Embedding** Recent document understanding literature [5, 68, 69] prove the value of layout information

when working with Transformers. The key idea is to associate and couple the 2-D positional information of the text with the language representation, *i.e.* creating better alignment between the layout information and the semantic representation. Unlike words in a document, scene text in natural images may appear in arbitrary shapes and angles (e.g., as on a watch face). Therefore, we include the height and width of the text to indicate the reading order.

Formally, as seen in Fig. 3, given an OCR token  $O_i$ , the associated word bounding box may be defined by  $(x_0^i, y_0^i, x_1^i, y_1^i, h^i, w^i)$ , where  $(x_0^i, y_0^i)$  corresponds to the position of the upper left corner of the bounding box,  $(x_1^i, y_1^i)$  represents the position of the lower right corner, and  $(h^i, w^i)$  represents the height and width with respect to the reading order. To embed bounding box information, we use a lookup table commonly used for continuous encoding one-hot representations (e.g. nn.Embedding in PyTorch). Before we feed the word representation into the transformer encoder, we sum up all the representations together:

$$\mathcal{E}_{i} = E_{O}(O_{i}) + E_{x}(x_{0}^{i}) + E_{y}(y_{0}^{i}) + E_{x}(x_{1}^{i}) + E_{y}(y_{1}^{i}) + E_{w}(w^{i}) + E_{h}(h^{i})$$
(1)

where  $\mathcal{E}_i$  is the encoded representation for an OCR token  $O_i$ and  $E_O, E_x, E_y, E_w, E_h$  are the learnable look-up tables.

**Layout-Aware Pre-Training** As T5 was trained on just text data, we perform further pre-training to effectively align the layout information (in form of the 2-D spatial embedding) and the semantic representations. To the best of our knowledge, we are the first to propose pre-training on documents instead of natural images for the task of scene text VQA. The motivation for selecting documents is that

https://huggingface.co/transformers/model\_doc/ t5.html

they are a source of rich text environment in a variety of complex layouts. Inspired by [51], we perform a *layout-aware* de-noising pre-training task, which includes the 2-D spatial embedding, as seen in Fig. 2 (a). This enables the use of weak data with no answer annotations in the pre-training stage. Like the normal de-noising task, our *layout-aware* de-noising task masks a span of tokens and forces the model to predict the masked spans. Unlike the normal de-noising task, we also give the model access to the rough location of the masked tokens, which encourages the model to fully utilize the layout information when completing this task.

More formally, let  $\mathcal{O} = \{O_1, O_2, ..., O_n\}$  be the set of all OCR tokens (strings) and  $\mathcal{B} = \{B_1, B_2..., B_n\}$  be the corresponding bounding box information, where  $B_j =$  $(x_0^j, y_0^j, x_1^j, y_1^j, w^j, h^j)$ . Now, let  $\mathcal{M}_l = \{j, j+1, ..., j+k\}$ be the  $l^{th}$  mask span where j is the starting index to mask such that  $\max(M_l) < \min(M_{l+1})$ . Then,  $\{O_j, ..., O_{j+k}\}$ and  $\{B_j, ..., B_{j+k}\}$  are replaced by  $\tilde{O}_i$  (a special indexed mask token) and  $\tilde{B}_i$  (the span's minimal containing bounding box) in the following manner:

$$O_{i} = \langle \text{extra.id}_{l} \rangle, \text{ where } l \in \{0, ..., k - 1\}$$
  

$$\tilde{B}_{i} = (\min(\{x_{0}^{i}\}), \min(\{y_{0}^{i}\}), \max(\{x_{1}^{i}\}), \max(\{y_{1}^{i}\}))$$
  

$$\max(\{x_{1}^{i}\}), \max(\{y_{1}^{i}\}))$$
  
where  $j \leq i \leq j + k$   
(2)

where the height and width of the masked tokens' bounding box are calculate with the coordinates of  $\tilde{B}_i$ .

Essentially, we have replaced a span of words tokens  $\{O_i, ..., O_{i+k}\}$  and their corresponding bounding boxes  $\{B_i, ..., B_{i+k}\}$  with a special token  $\tilde{O}_i$  and a corresponding "loose" bounding box. In other words, when we mask the span of words, we select the minimum of the top-left coordinates and the maximum of the bottom-right ones. The reasons are twofold. First, we do not want our model to know precise token boxes because that would reveal how many tokens are masked. Second, we choose not to mask the bounding boxes completely because then the model does not know where the text should appear in the document and cannot use the correct spatial context effectively. So, we prevent the model from taking shortcuts, but at the same time give it enough information to learn. The masked token  $O_i$  and its bounding box  $B_i$  are then embedded using Eq. (1) like any other regular token. We use cross-entropy loss to predict all the masked tokens' original text.

**Visual Features** Most previous methods utilized an external pre-trained object detector [20, 70] for extracting objects labels, visual object features and visual OCR features. In this work, we diverge from the literature and leverage a Vision Transformer (ViT) [12]. The ViT is an image classification network which is pre-trained and fine-tuned on ImageNet [10]. We utilize ViT in our architecture only in the fine-tuning stage, and we freeze all the layers except the last fully connected projection layer we add. Formally, an image I having the dimension of  $H \times W \times C$  is reshaped into 2D patches of size  $N \times (p^2 \cdot C)$ , where (H, W) is the height and width, C is the number of channels, (P, P) is the resolution of each image patch, and  $N = HW/P^2$  is the final number of patches. As depicted in Fig. 2 (b), we utilize a linear projection layer to map the flattened patches to D dimensional space and feed them to the ViT. We pass the full ViT output (containing [class] token) sequence to a trainable linear projection layer and then feed it to the transformer encoder. Position embeddings are added to the patch embeddings to retain positional information. We denote the final visual output as  $\mathcal{V} = \{V_0, ..., V_N\}$ .

LaTr So far, we explained the building blocks of our method, now we describe how we put it all together, as depicted in Fig. 2 (b). After pre-training the language modality of the model with layout information, we input all three modalities, namely; image, OCR information and question to the transformer encoder. Let  $\mathcal{V} = \{V_0, ..., V_N\}$  be a set of visual patch features such that  $V_0$  is the [class] embedding,  $\mathcal{Q} = \{W_1, ..., W_m\}$  be the question tokenized into  $W_i$  and  $\mathcal{O} = \{O_1, O_2, ..., O_n\}$  be the OCR tokens. We embed the OCR tokens and questions using Eq. (1) to obtain encoded OCR tokens  $\mathcal{E}$  and encoded question features  $\mathcal{E}^q$ . For the 2-D spatial embedding of each  $W_i$ , we use fixed values  $(x_0 = y_0 = 0; x_1 = y_1 = 1000)$ . Finally, we concatenate all the inputs  $[\mathcal{V}; \mathcal{E}; \mathcal{E}^q]$  to feed to the multimodal transformer encoder-decoder architecture. Cross entropy loss is used to fine-tune our model.

# 4. Experiments

In this section, we experimentally examine our method, comparing its performance with state-of-the-art methods. We consider the standard benchmarks of TextVQA [56], ST-VQA<sup>2</sup> [8] and OCR-VQA [47]. For pre-training we consider the same datasets used in [70] with the addition of the Industrial Document Library (IDL)<sup>3</sup>. The IDL is a collection of industry documents hosted by UCSF. It hosts millions of documents publicly disclosed from various industries like tobacco, drug, food etc. The data from the website is crawled, which produced about 13M documents, translating to about 64M pages of various document images. IDL has various documents (like forms, tables, letters) with varied layouts. We further extracted OCR for each document using Textract OCR<sup>4</sup>. Implementation details and further information on all datasets can be found in Appendix A and B, respectively. We note that throughout the rest of the paper, ‡

<sup>&</sup>lt;sup>2</sup>We use ST-VQA for denoting the dataset proposed in [8], and STVQA for denoting the general task of scene text VQA.)

<sup>&</sup>lt;sup>3</sup>https://www.industrydocuments.ucsf.edu/ <sup>4</sup>https://aws.amazon.com/textract/

Method	OCR System	Pre-Training Data	Extra Finetune	Val Acc.	Test Acc.
M4C [20]	Rosetta-en	X	X	39.40	39.01
SMA [14]	Rosetta-en	×	X	40.05	40.66
CRN [37]	Rosetta-en	×	X	40.39	40.96
LaAP-Net [19]	Rosetta-en	×	X	40.68	40.54
TAP [70]	Rosetta-en	TextVQA	X	44.06	-
LaTr -Base	Rosetta-en	×	X	44.06	-
LaTr -Base	Rosetta-en	IDL	×	48.38	-
SA-M4C [23]	Google-OCR	×	ST-VQA	45.4	44.6
SMA [14]	SBD-Trans OCR	×	ST-VQA	-	45.51
M4C [20,70]	Microsoft-OCR	×	ST-VQA	45.22	-
TAP [70]	Microsoft-OCR	TextVQA	X	49.91	49.71
TAP [70]	Microsoft-OCR	TextVQA, ST-VQA	ST-VQA	50.57	50.71
LOGOS [42]	Microsoft-OCR	×	ST-VQA	51.53	51.08
TAP [70]	Microsoft-OCR	TextVQA, ST-VQA, TextCaps, OCR-CC	ST-VQA	54.71	53.97
M4C [20]	Amazon-OCR	×	X	47.84	-
LaTr-Base	Amazon-OCR	×	X	52.29	-
LaTr-Base	Amazon-OCR	IDL	X	58.03	58.86
LaTr <sup>‡</sup> -Base	Amazon-OCR	IDL	ST-VQA	59.53	59.55
LaTr-Large	Amazon-OCR	IDL	×	59.76	59.24
LaTr <sup>‡</sup> -Large	Amazon-OCR	IDL	ST-VQA	61.05	61.60

Table 1. **Results on the TextVQA dataset [56]**. As commonly done, the top part of the table presents results in the constrained setting that only uses TextVQA for training and Rosetta for OCR detection, while the bottom part is the unconstrained settings. LaTr advances the state-of-the-art performance, specifically by +6.43% and +7.63% on validation and test, respectively.

refers to the models fine-tuned with both TextVQA and ST-VQA, at the same time. "-Base" and "-Large" model sizes refer to architectures that have 12+12 and 24+24 layers of transformers in encoder and decoder, respectively.

**TextVQA Results** Similar to previous work [70], we define two evaluation settings. The former is the constrained setting that only uses TextVQA for training and Rosetta for OCR detection. The latter is the unconstrained setting, in which we present our best performance with the state-of-the-art. The first part of Tab. 1 reports the accuracy on TextVQA under the constrained setting. As can be appreciated, LaTr achieves the same performance as TAP [70] without any pre-training, demonstrating the effectiveness of our model. Furthermore, when LaTr is pre-trained on IDL, performance increase from 44.06% to 48.38% (+4.32%) using the Rosetta OCR. This clearly shows the effectiveness of *layout-aware* pre-training on scanned documents to the task of scene text VQA, even in the constrained setting.

In the bottom part of Tab. 1 we modify the OCR system to a more recent one than Rosetta and gradually add additional training datasets (unconstrained settings). In this work, we experiment with Amazon Text-in-Image (Amazon-OCR)<sup>5</sup> [62]. As seen, when using Amazon-OCR our method outperforms the M4C baseline, improving performance from 47.84% to 52.29% (+4.45%). Furthermore, when enabling pre-training, LaTr outperforms the previous art [70] by large margins from 54.71% to 58.03% (+3.32%)

Method	Val Acc.	Val ANLS	Test ANLS
M4C [20]	38.05	0.472	0.462
SA-M4C [23]	42.23	0.512	0.504
SMA [14]	-	-	0.466
CRN [37]	-	-	0.483
LaAP-Net [19]	39.74	0.497	0.485
LOGOS [42]	48.63	0.581	0.579
TAP [70]	50.83	0.598	0.597
LaTr-Base	58.41	0.675	0.668
LaTr <sup>‡</sup> -Base	59.09	0.683	0.684
LaTr <sup>‡</sup> -Large	61.64	0.702	0.696

Table 2. **Results on the ST-VQA Dataset** [8]. Our model advances the state-of-the-art performance by +10.81%.

on validation and from 53.97% to 58.86% (+4.89%) on the test. We note that for [70] there is a -0.74% decrease between validation and test while for LaTr we observe an increase of +0.83%, demonstrating better generalization. Another critical point is that LaTr can benefit more when ST-VQA dataset is added as an extra fine-tune data. We believe this point to be critical since we do not have to train separate models for TextVQA and ST-VQA but rather one model that can get the best performance on both dataset. Finally, increasing our model capacity to LaTr-Large further boosts performance to 61.6% (+7.6% from [70]).

**ST-VQA Results** Tab. 2 presents the accuracy on ST-VQA [8] in the unconstrained setting. LaTr uses the

<sup>&</sup>lt;sup>5</sup>https://docs.aws.amazon.com/rekognition/index.html

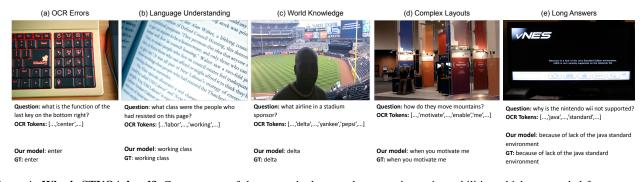


Figure 4. Why is STVQA hard? Current state-of-the-art methods struggle to acquire various abilities which are needed for scene text VQA. We depict five representative abilities; fixing OCR errors, language understating, world knowledge, understating complex layouts and the ability to produces long answers. Our model is able to correctly answer each one of the these examples. We refer the reader to more qualitative results and comparisons to previous art in Appendix E.

Amazon-OCR and is pre-trained on IDL and fine-tuned on the training set of ST-VQA. LaTr<sup>‡</sup> is also fine-tuned with TextVQA. The behaviour observed in TextVQA is consistent with ST-VQA dataset, LaTr<sup>‡</sup>-Base and LaTr<sup>‡</sup>-Large outperforming the previous art [70] by **+8.26**% and **+10.81**%, respectively. Moreover, we show a similar trend on OCR-VQA [47] dataset where the discussion and the numbers can be found in Appendix D.

**Qualitative Analysis** In Fig. 4 we depict five different question categories which are representative of the capabilities STVQA models need. We start with the ability to correct OCR errors (Fig. 4 (a)). Most state-of-the-art OCR systems for scene text [6,13,36,48] operate on a word-level, and thus are unable to utilize image-level context. Current STVQA methods depend on a pointer network for decoding, which means they are bounded by the performance of the OCR system at hand. Contrary to that, LaTr leverages image-level context and jointly with its generative nature, is able to correct OCR errors. Next, scene text VQA models are required to have the ability to understand language together with world knowledge (Fig. 4 (b)(c)). Both requirements are met in LaTr thanks to its extensive pre-training.

As seen in Fig. 4 (d), answering questions often requires reasoning over the relative spatial positions of the text in the image. Over the years several methods aimed at developing spatially aware models were proposed [23, 42]. However, most of those methods are complex, not easy to implement and eventually led to minimal performance improvements. LaTr is pre-trained on documents with layout information, which leads to a spatially aware model without any complex architectural changes. The last category we analyze is long answers (Fig. 4 (e)). In practice, the existing pointer network decoding mechanism is also limited in ability to produce long answers. Furthermore, when pre-training is done on natural images as in [70], the model hardly encounters long sentences. LaTr does not rely on a pointer network and is pre-trained on documents, in which text appears in a

Model	OCR	Acc.	
T5-Base	Rosetta-en	16.05	
T5-Base	Amazon-OCR	21.93	
T5-Base	GT text	25.45	

Table 3. Zero Shot Performance of T5 Language Model on TextVQA. In this setting, T5-Base is pre-trained on C4 and fine-tuned on SQuAD [52], a reading comprehension dataset. Showing that a "blind" pre-trained language model can get up to 25.45%.

variety of lengths.

We provide further qualitative analysis and comparisons to previous work [20] in Appendix E. In addition, we display failure cases of our method on the TextVQA dataset. The failure cases are mostly composed of OCR errors, compositionality of spatial reasoning and visual attributes.

## 5. Ablation Studies

In this section, we provide insightful experiments which we deem crucial for the STVQA task and its future development. We start off by showing the significance of language understanding in STVQA. Then, we show the effectiveness of language and layout information and discuss the biases existing in STVQA benchmarks. Next, we study the effect of pre-training as a function of dataset size and type. Finally, we showcase our model's robustness towards vocabulary and OCR errors. All the numbers are obtained by using the TextVQA validation set.

**Zero-shot Language Models on TextVQA** To quantify the importance of language understanding in STVQA, we devise a novel zero-shot setting where we use the T5 language model pre-trained on C4 and only fine-tuned on SQuAD [52], a reading comprehension dataset. Tab. 3 presents the performance of this setting while varying the OCR system. Interestingly, even without any visual features or fine-tuning, T5 reaches a performance of 16.05%

Model	2-D	Pre-training	OCR	Visual	Acc.
	×	×	×	×	11.18
	X	×	×	V	11.74
	X	×	random	×	41.77
LaTr	×	× ×		- <u>×</u>	50.37
Lan	$\checkmark$	×	$\checkmark$	×	51.22
	$\checkmark$	×	$\checkmark$	V	52.29
	$\overline{\mathbf{v}}$	·		×	57.38
	$\checkmark$	$\checkmark$	$\checkmark$	F	58.11
	$\checkmark$	$\checkmark$	$\checkmark$	V	58.03
	$\checkmark$	$\checkmark$	$\checkmark$	×	58.92
LaTr <sup>‡</sup>	$\checkmark$	$\checkmark$	$\checkmark$	F	58.45
	$\checkmark$	$\checkmark$	$\checkmark$	V	59.53

Table 4. LaTr Ablation Studies on TextVQA. We ablate LaTr -Base by varying the building blocks of our method, including pretraining, input types and fine-tuning data. V refers to ViT and Frefers to FRCNN as visual backbone, *random* means OCR tokens are provided but presented in a random reading order.

and 21.93% with Rosetta and Amazon-OCR, respectively. More importantly, a zero-shot "blind" model with the perfect OCR (ground truth OCR annotation) can get to as high as 25%, experimentally demonstrating the need for language understanding in STVQA. However, one needs to be careful attributing the entirety of the performance to language understanding since deep models are known to exploit dataset biases [61]. Thus, we investigate if there are any biases in the data and if it is possible to categorize them.

**Dataset Bias or Task Definition?** To get a better sense of the biases in TextVQA, we start by training a model where only questions are given as input. As can be seen in Tab. 4, our model is able to achieve 11.18% in a task that requires reading and reasoning about the text without *the text*. Next, we study the effect of the OCR system by dividing the information provided by it into text token transcription, reading order and 2-D positional information. Reading order is the order where OCR tokens are extracted from left to right and top to bottom with respect to line boxes or text blocks. Reading order is so intertwined with OCR systems that it is not thought of as a detached feature.

As shown in Tab. 4, adding OCR tokens without any reading order gives us 41.77% and a fixed reading order already gets us to 50.37%, showing the importance of reading order for given OCR tokens. The gain becomes marginal when adding the 2-D positional and visual information without pre-training, +0.85% and +1.09%, respectively. However, when performing *layout-aware* pretraining on documents, obtaining alignment between the layout information and the semantic representations, LaTr's performance increases significantly by +7.01% to 57.38%. In other words, we can already achieve SOTA on a *Vi*-

Model	Pre-training Data		
	×	50.37	
	TextVQA	51.81	
LaTa Daga	TextVQA,ST-VQA,TextCaps,OCR-CC	54.22	
LaTr-Base	IDL - 1M	55.12	
	IDL - 11M	56.28	
	IDL - 64M	58.03	
	IDL-64M,TextVQA,ST-VQA,TextCaps,OCR-CC	58.51	
LaTr <sup>‡</sup> -Base	IDL - 64M	59.53	
Lan -Dase	IDL-64M,TextVQA,ST-VQA,TextCaps,OCR-CC	59.06	

Table 5. **The Effect of Pre-training.** Ablation studies on pretraining as a function of different datasets type and size.

*sual* Question Answering task without any visual features (other than using the images for OCR extraction). Finally, adding visual features still *marginally* increases performance by around +0.7%. Recently, [66] showed a similar phenomenon using the M4C [20] architecture, where visual information only slightly contributed to the performance, validating that this is not specific to our technique.

Regarding the comparison of the different visual backbones, we train our model with visual features extracted either from FRCNN [4] or ViT [12]. We note that the performance difference is very marginal when only TextVQA is used in fine-tuning. However, when TextVQA and ST-VQA are used together, the model with FRCNN features perform worse than the model without any visual features while ViT increases performance by +0.61%, demonstrating that ViT features can scale better with more data.

At this point, we would like to take a step back and discuss STVQA as a task. As we see it, our analysis can be interpreted from two viewpoints. The first viewpoint is how STVQA is defined as a task. In particular, is the STVQA task defined such that all (or a majority of) questions should require reasoning over all modalities (including visual features)? Regardless of the answer, we present a second viewpoint, a dataset bias. To better explore the bias perspective, in Appendix F we visualize question-image pairs sorted by the information required to answer them. Clearly, generating questions from the final category (*i.e.* questions which require reasoning over all modalities) is not an easy task. Furthermore, we quantitatively showed that at-least 60% of the questions do not fall under the final category, allowing the model to extensively exploit language priors and make educative guesses. Both viewpoints lead us to wonder are visual features even needed for STVQA? Or better yet, is vision an artifact in STVQA task? We believe that visual features are of importance for the task of STVQA, however current benchmarks do not reflect it, making it harder to evaluate how much V matters in STVQA.

Model	<b>All</b> 5000	<b>InVoc.</b> 3731	<b>OutVoc.</b> 1269	Gap
M4C [20]	47.84	51.07	38.37	<b>12.7</b>
LaTr-Base	59.53	59.93	58.35	1.58

Table 6. Vocabulary Reliance. Accuracy gap between answers with words in and out of vocabulary used by [20, 23, 70]. InVoc. and OutVoc. stand for in and outside the vocabulary, respectively.

The Effect of Large-Scale Pre-Training Tab. 5 demonstrates the benefits of pre-training while varying the datasets type and scale. First, we explore the effect of pre-training on natural images with visual features (as done in [70]) using our architecture. In particular, we add the image-text matching objective and leverage the same datasets (which we term TAP-datasets) as in [70]. Pre-training only on TextVQA (Tab. 5), provides only +1.5% improvement for us compared to [70] reporting +5%. The same behaviour of diminished gain is also observed with TAP-datasets.

Next, we compare IDL and TAP-datasets in pre-training. Even pre-training on 1M documents, LaTr's performance increases by almost +5%, which is more than the combination of all TAP-datasets. This is inspiring for two reasons, one of which is 1M documents are less than two thirds the size of TAP-datasets [70]. Secondly, our model is pretrained with a simple de-noising objective and no visual features, making the pre-training significantly faster (around 23 times) compared to TAP [70] which is pre-trained with visual features, scene text features and multiple losses. We also argue that IDL is a better bed for layout-aware pretraining since it provides varied layouts to better align with language. Finally, we discuss the effect of increasing the size of IDL. Adding an order of magnitude more data only result in +1% or +2% increase. We emphasize that 64M documents hardly seems the saturation point for LaTr, i.e. more pre-training data can still improve the performance, especially when also increasing the model capacity.

Vocabulary Reliance and Robustness Towards OCR Er-

**rors** Current state-of-the-art methods predict the answer through an amalgamation of a pointer mechanism and a dataset-specific 5K most frequent vocabulary. The usage of a vocabulary is limiting in a real-world scenario and may result in high performance on in-vocabulary answers but lead to poor performance on out-of-vocabulary ones, in other words, lack of generalization. This is clearly observed in Tab. 6 where M4C [20] exhibits a heavy reliance on the fixed vocabulary as the gap between categories is **-12.7%**. Contrary to that, LaTr is not limited to any hand-crafted dataset-specific vocabulary. Its gap between in and out of the training vocabulary is only **-1.58%**.

Finally, we experimentally display that our model is more robust to OCR errors compared to M4C architecture.

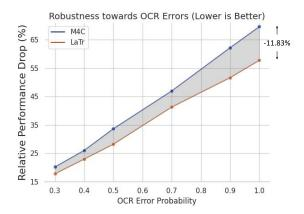


Figure 5. **Robustness towards OCR Errors.** OCR Error Probability refers to the percentage of OCR tokens that we replace a single character by a random one, simulating OCR engine errors. LaTr's relative robustness is higher compared to [20] and increases with the probability of OCR errors.

To validate our claim we introduce a new setting where we replace a single character for certain amount of OCR tokens. Whether to replace a character in each word is decided according to the threshold from a Bernoulli distribution, called OCR Error Probability in Fig. 5. To simulate real-world OCR errors, we utilized the publicly available nlp-augmenter from [43]. LaTr is more robust than [20] and in fact the lead increases as more OCR errors are added.

#### 6. Conclusion

We convey a couple of important take-home messages for the STVQA community. Firstly, language and layout are essential. Language indirectly is utilized for questions that need world/prior knowledge or simply for language understanding. Layout information allows the model to reason over spatial relations. In our work, we methodologically demonstrated their importance to STVQA. Secondly, we propose a layout-aware pre-training and show a new symbiosis between scanned documents and scene text, where the layout information of scanned documents promotes a better understanding of scene text information. This is exciting news since scanned documents are more abundantly available than natural images that contains scene text. Text in documents appears in a variety of complex layouts, making our model spatially aware without any complex architectural changes. Last but not least, we replace the extensive need of FRCNN for feature extraction. We exhibit that using a ViT as a feature extractor can scale better than FRCNN, i.e. leading to better performance. However, perhaps more crucially, we diagnose a condition in which STVQA models (ours included) make use of the visual features marginally. This begs the question whether this is because of the dataset bias, and we as a community need to make V matter again in VQA.

## References

- Aviad Aberdam, Ron Litman, Shahar Tsiper, Oron Anschel, Ron Slossberg, Shai Mazor, R Manmatha, and Pietro Perona. Sequence-to-sequence contrastive learning for text recognition. In *Proceedings of the IEEE/CVF Conference on Computer Vision and Pattern Recognition*, pages 15302–15312, 2021. 1, 12
- [2] Chris Alberti, Jeffrey Ling, Michael Collins, and David Reitter. Fusion of detected objects in text for visual question answering. In *EMNLP*, pages 2131–2140, 2019. 2
- [3] Peter Anderson, Basura Fernando, Mark Johnson, and Stephen Gould. Spice: Semantic propositional image caption evaluation. In *ECCV*, pages 382–398. Springer, 2016.
   12
- [4] Peter Anderson, Xiaodong He, Chris Buehler, Damien Teney, Mark Johnson, Stephen Gould, and Lei Zhang. Bottom-up and top-down attention for image captioning and visual question answering. In *CVPR*, pages 6077–6086, 2018. 7
- [5] Srikar Appalaraju, Bhavan Jasani, Bhargava Urala Kota, Yusheng Xie, and R Manmatha. Docformer: End-to-end transformer for document understanding. *IEEE/CVF International Conference on Computer Vision, ICCV*, 2021. 3
- [6] Jeonghun Baek, Geewook Kim, Junyeop Lee, Sungrae Park, Dongyoon Han, Sangdoo Yun, Seong Joon Oh, and Hwalsuk Lee. What is wrong with scene text recognition model comparisons? dataset and model analysis. In *Proceedings* of the IEEE/CVF International Conference on Computer Vision, pages 4715–4723, 2019. 1, 6
- [7] Ali Furkan Biten, Ruben Tito, Andres Mafla, Lluis Gomez, Marçal Rusinol, Minesh Mathew, CV Jawahar, Ernest Valveny, and Dimosthenis Karatzas. Icdar 2019 competition on scene text visual question answering. In 2019 International Conference on Document Analysis and Recognition (ICDAR), pages 1563–1570. IEEE, 2019. 2
- [8] Ali Furkan Biten, Ruben Tito, Andres Mafla, Lluis Gomez, Marçal Rusinol, Ernest Valveny, CV Jawahar, and Dimosthenis Karatzas. Scene text visual question answering. In *ICCV*, pages 4291–4301, 2019. 2, 4, 5, 12
- [9] Yen-Chun Chen, Linjie Li, Licheng Yu, Ahmed El Kholy, Faisal Ahmed, Zhe Gan, Yu Cheng, and Jingjing Liu. Uniter: Learning universal image-text representations. arXiv preprint arXiv:1909.11740, 2019. 2
- [10] Jia Deng, Wei Dong, Richard Socher, Li-Jia Li, Kai Li, and Li Fei-Fei. Imagenet: A large-scale hierarchical image database. In *CVPR*, pages 248–255. Ieee, 2009. 4, 12
- [11] Jacob Devlin, Ming-Wei Chang, Kenton Lee, and Kristina Toutanova. Bert: Pre-training of deep bidirectional transformers for language understanding. *arXiv preprint arXiv:1810.04805*, 2018. 2, 3
- [12] Alexey Dosovitskiy, Lucas Beyer, Alexander Kolesnikov, Dirk Weissenborn, Xiaohua Zhai, Thomas Unterthiner, Mostafa Dehghani, Matthias Minderer, Georg Heigold, Sylvain Gelly, et al. An image is worth 16x16 words: Transformers for image recognition at scale. arXiv preprint arXiv:2010.11929, 2020. 2, 4, 7, 12

- [13] Shancheng Fang, Hongtao Xie, Yuxin Wang, Zhendong Mao, and Yongdong Zhang. Read like humans: Autonomous, bidirectional and iterative language modeling for scene text recognition. In *Proceedings of the IEEE/CVF Conference on Computer Vision and Pattern Recognition*, pages 7098–7107, 2021. 1, 6
- [14] Chenyu Gao, Qi Zhu, Peng Wang, Hui Li, Yuliang Liu, Anton van den Hengel, and Qi Wu. Structured multimodal attentions for textvqa. *arXiv preprint arXiv:2006.00753*, 2020.
   2, 5
- [15] Difei Gao, Ke Li, Ruiping Wang, Shiguang Shan, and Xilin Chen. Multi-modal graph neural network for joint reasoning on vision and scene text. In *CVPR*, pages 12746–12756, 2020. 2
- [16] Lluís Gómez, Ali Furkan Biten, Rubèn Tito, Andrés Mafla, Marçal Rusiñol, Ernest Valveny, and Dimosthenis Karatzas. Multimodal grid features and cell pointers for scene text visual question answering. *Pattern Recognition Letters*, 150:242–249, 2021. 2
- [17] Yash Goyal, Tejas Khot, Douglas Summers-Stay, Dhruv Batra, and Devi Parikh. Making the v in vqa matter: Elevating the role of image understanding in visual question answering. In *Proceedings of the IEEE Conference on Computer Vision and Pattern Recognition*, pages 6904–6913, 2017. 12
- [18] Danna Gurari, Qing Li, Abigale J Stangl, Anhong Guo, Chi Lin, Kristen Grauman, Jiebo Luo, and Jeffrey P Bigham. Vizwiz grand challenge: Answering visual questions from blind people. In *CVPR*, pages 3608–3617, 2018. 12
- [19] Wei Han, Hantao Huang, and Tao Han. Finding the evidence: Localization-aware answer prediction for text visual question answering. arXiv preprint arXiv:2010.02582, 2020. 5
- [20] Ronghang Hu, Amanpreet Singh, Trevor Darrell, and Marcus Rohrbach. Iterative answer prediction with pointeraugmented multimodal transformers for textvqa. In *Proceedings of the IEEE/CVF Conference on Computer Vision and Pattern Recognition*, pages 9992–10002, 2020. 2, 4, 5, 6, 7, 8, 12, 13, 15
- [21] Zhicheng Huang, Zhaoyang Zeng, Bei Liu, Dongmei Fu, and Jianlong Fu. Pixel-bert: Aligning image pixels with text by deep multi-modal transformers. arXiv preprint arXiv:2004.00849, 2020. 2
- [22] Yu Jiang, Vivek Natarajan, Xinlei Chen, Marcus Rohrbach, Dhruv Batra, and Devi Parikh. Pythia v0. 1: the winning entry to the vqa challenge 2018. arXiv preprint arXiv:1807.09956, 2018. 2
- [23] Yash Kant, Dhruv Batra, Peter Anderson, Alex Schwing, Devi Parikh, Jiasen Lu, and Harsh Agrawal. Spatially aware multimodal transformers for textvqa. In ECCV, 2020. 2, 5, 6, 8
- [24] Dimosthenis Karatzas, Lluis Gomez-Bigorda, Anguelos Nicolaou, Suman Ghosh, Andrew Bagdanov, Masakazu Iwamura, Jiri Matas, Lukas Neumann, Vijay Ramaseshan Chandrasekhar, Shijian Lu, et al. Icdar 2015 competition on robust reading. In 2015 13th International Conference on Document Analysis and Recognition (ICDAR), pages 1156–1160. IEEE, 2015. 12
- [25] Dimosthenis Karatzas, Faisal Shafait, Seiichi Uchida, Masakazu Iwamura, Lluis Gomez i Bigorda, Sergi Robles

Mestre, Joan Mas, David Fernandez Mota, Jon Almazan Almazan, and Lluis Pere De Las Heras. Icdar 2013 robust reading competition. In 2013 12th International Conference on Document Analysis and Recognition, pages 1484–1493. IEEE, 2013. 12

- [26] Wonjae Kim, Bokyung Son, and Ildoo Kim. Vilt: Visionand-language transformer without convolution or region supervision. arXiv preprint arXiv:2102.03334, 2021. 2
- [27] Thomas N Kipf and Max Welling. Semi-supervised classification with graph convolutional networks. arXiv preprint arXiv:1609.02907, 2016. 2
- [28] Ranjay Krishna, Yuke Zhu, Oliver Groth, Justin Johnson, Kenji Hata, Joshua Kravitz, Stephanie Chen, Yannis Kalantidis, Li-Jia Li, David A Shamma, et al. Visual genome: Connecting language and vision using crowdsourced dense image annotations. *International journal of computer vision*, 123(1):32–73, 2017. 12
- [29] Taku Kudo. Subword regularization: Improving neural network translation models with multiple subword candidates. arXiv preprint arXiv:1804.10959, 2018. 12
- [30] Taku Kudo and John Richardson. Sentencepiece: A simple and language independent subword tokenizer and detokenizer for neural text processing. *arXiv preprint arXiv:1808.06226*, 2018. 12
- [31] Alina Kuznetsova, Hassan Rom, Neil Alldrin, Jasper Uijlings, Ivan Krasin, Jordi Pont-Tuset, Shahab Kamali, Stefan Popov, Matteo Malloci, Alexander Kolesnikov, et al. The open images dataset v4. *International Journal of Computer Vision*, 128(7):1956–1981, 2020. 12
- [32] Gen Li, Nan Duan, Yuejian Fang, Ming Gong, Daxin Jiang, and Ming Zhou. Unicoder-vl: A universal encoder for vision and language by cross-modal pre-training. In AAAI, pages 11336–11344, 2020. 2
- [33] Junnan Li, Ramprasaath R Selvaraju, Akhilesh Deepak Gotmare, Shafiq Joty, Caiming Xiong, and Steven Hoi. Align before fuse: Vision and language representation learning with momentum distillation. arXiv preprint arXiv:2107.07651, 2021. 2
- [34] Liunian Harold Li, Mark Yatskar, Da Yin, Cho-Jui Hsieh, and Kai-Wei Chang. Visualbert: A simple and performant baseline for vision and language. arXiv preprint arXiv:1908.03557, 2019. 2
- [35] Xiujun Li, Xi Yin, Chunyuan Li, Xiaowei Hu, Pengchuan Zhang, Lei Zhang, Lijuan Wang, Houdong Hu, Li Dong, Furu Wei, et al. Oscar: Object-semantics aligned pre-training for vision-language tasks. In ECCV, 2020. 2
- [36] Ron Litman, Oron Anschel, Shahar Tsiper, Roee Litman, Shai Mazor, and R Manmatha. Scatter: selective context attentional scene text recognizer. In *Proceedings of* the IEEE/CVF Conference on Computer Vision and Pattern Recognition, pages 11962–11972, 2020. 1, 6, 12
- [37] Fen Liu, Guanghui Xu, Qi Wu, Qing Du, Wei Jia, and Mingkui Tan. Cascade reasoning network for text-based visual question answering. In *Proceedings of the 28th ACM International Conference on Multimedia*, pages 4060–4069, 2020. 5

- [38] Yinhan Liu, Myle Ott, Naman Goyal, Jingfei Du, Mandar Joshi, Danqi Chen, Omer Levy, Mike Lewis, Luke Zettlemoyer, and Veselin Stoyanov. Roberta: A robustly optimized bert pretraining approach. arXiv preprint arXiv:1907.11692, 2019. 2
- [39] Ilya Loshchilov and Frank Hutter. Decoupled weight decay regularization. arXiv preprint arXiv:1711.05101, 2017. 12
- [40] Jiasen Lu, Dhruv Batra, Devi Parikh, and Stefan Lee. Vilbert: Pretraining task-agnostic visiolinguistic representations for vision-and-language tasks. In Advances in Neural Information Processing Systems, pages 13–23, 2019. 2
- [41] Jiasen Lu, Vedanuj Goswami, Marcus Rohrbach, Devi Parikh, and Stefan Lee. 12-in-1: Multi-task vision and language representation learning. In *CVPR*, pages 10437– 10446, 2020. 2
- [42] Xiaopeng Lu, Zhen Fan, Yansen Wang, Jean Oh, and Carolyn P Rose. Localize, group, and select: Boosting text-vqa by scene text modeling. In *Proceedings of the IEEE/CVF International Conference on Computer Vision*, pages 2631– 2639, 2021. 5, 6
- [43] Edward Ma. Nlp augmentation. https://github.com/makcedward/nlpaug, 2019. 8
- [44] Minesh Mathew, Viraj Bagal, Rubèn Pérez Tito, Dimosthenis Karatzas, Ernest Valveny, and CV Jawahar. Infographicvqa. arXiv preprint arXiv:2104.12756, 2021. 2
- [45] Minesh Mathew, Dimosthenis Karatzas, and CV Jawahar. Docvqa: A dataset for vqa on document images. In Proceedings of the IEEE/CVF Winter Conference on Applications of Computer Vision, pages 2200–2209, 2021. 2
- [46] A. Mishra, K. Alahari, and C. V. Jawahar. Image retrieval using textual cues. In *ICCV*, 2013. 12
- [47] Anand Mishra, Shashank Shekhar, Ajeet Kumar Singh, and Anirban Chakraborty. Ocr-vqa: Visual question answering by reading text in images. In 2019 International Conference on Document Analysis and Recognition (ICDAR), pages 947–952. IEEE, 2019. 2, 4, 6, 13
- [48] Oren Nuriel, Sharon Fogel, and Ron Litman. Textadain: Fine-grained adain for robust text recognition. arXiv preprint arXiv:2105.03906, 2021. 6, 12
- [49] Adam Paszke, Sam Gross, Soumith Chintala, Gregory Chanan, Edward Yang, Zachary DeVito, Zeming Lin, Alban Desmaison, Luca Antiga, and Adam Lerer. Automatic differentiation in pytorch. 2017. 12
- [50] Alec Radford, Karthik Narasimhan, Tim Salimans, and Ilya Sutskever. Improving language understanding by generative pre-training. 2018. 2
- [51] Colin Raffel, Noam Shazeer, Adam Roberts, Katherine Lee, Sharan Narang, Michael Matena, Yanqi Zhou, Wei Li, and Peter J Liu. Exploring the limits of transfer learning with a unified text-to-text transformer. *arXiv preprint arXiv:1910.10683*, 2019. 2, 3, 4
- [52] Pranav Rajpurkar, Jian Zhang, Konstantin Lopyrev, and Percy Liang. Squad: 100,000+ questions for machine comprehension of text. *arXiv preprint arXiv:1606.05250*, 2016.
  6
- [53] Rico Sennrich, Barry Haddow, and Alexandra Birch. Neural machine translation of rare words with subword units. arXiv preprint arXiv:1508.07909, 2015. 12

- [54] Piyush Sharma, Nan Ding, Sebastian Goodman, and Radu Soricut. Conceptual captions: A cleaned, hypernymed, image alt-text dataset for automatic image captioning. In ACL, pages 2556–2565, 2018. 13
- [55] Oleksii Sidorov, Ronghang Hu, Marcus Rohrbach, and Amanpreet Singh. Textcaps: a dataset for image captioning with reading comprehension. arXiv preprint arXiv:2003.12462, 2020. 2, 12
- [56] Amanpreet Singh, Vivek Natarajan, Meet Shah, Yu Jiang, Xinlei Chen, Dhruv Batra, Devi Parikh, and Marcus Rohrbach. Towards vqa models that can read. In *CVPR*, pages 8317–8326, 2019. 2, 4, 5, 12, 14, 15
- [57] Ajeet Kumar Singh, Anand Mishra, Shashank Shekhar, and Anirban Chakraborty. From strings to things: Knowledgeenabled vqa model that can read and reason. In *CVPR*, pages 4602–4612, 2019. 12
- [58] Weijie Su, Xizhou Zhu, Yue Cao, Bin Li, Lewei Lu, Furu Wei, and Jifeng Dai. Vl-bert: Pre-training of generic visuallinguistic representations. In *International Conference on Learning Representations*, 2019. 2
- [59] Hao Tan and Mohit Bansal. Lxmert: Learning crossmodality encoder representations from transformers. In *EMNLP-IJCNLP*, pages 5103–5114, 2019. 2
- [60] Wolf Thomas, Debut Lysandre, Sanh Victor, Chaumond Julien, Delangue Clement, Moi Anthony, Cistac Pierric, Rault Tim, Louf Rémi, Morgan Funtowicz, et al. Huggingface's transformers: State-of-the-art natural language processing. arXiv preprint arXiv:1910.03771, 2019. 3, 12
- [61] Antonio Torralba and Alexei A Efros. Unbiased look at dataset bias. In *CVPR 2011*, pages 1521–1528. IEEE, 2011.
  7
- [62] William Ughetta. The old bailey, us reports, and ocr: Benchmarking aws, azure, and gcp on 360,000 page images. 2021.5, 13
- [63] Ashish Vaswani, Noam Shazeer, Niki Parmar, Jakob Uszkoreit, Llion Jones, Aidan N Gomez, Łukasz Kaiser, and Illia Polosukhin. Attention is all you need. In *Advances in neural information processing systems*, pages 5998–6008, 2017. 2, 3
- [64] Andreas Veit, Tomas Matera, Lukas Neumann, Jiri Matas, and Serge Belongie. Coco-text: Dataset and benchmark for text detection and recognition in natural images. arXiv preprint arXiv:1601.07140, 2016. 2, 12
- [65] Oriol Vinyals, Meire Fortunato, and Navdeep Jaitly. Pointer networks. arXiv preprint arXiv:1506.03134, 2015. 2
- [66] Qingqing Wang, Liqiang Xiao, Yue Lu, Yaohui Jin, and Hao He. Towards reasoning ability in scene text visual question answering. In *Proceedings of the 29th ACM International Conference on Multimedia*, pages 2281–2289, 2021. 7
- [67] Xinyu Wang, Yuliang Liu, Chunhua Shen, Chun Chet Ng, Canjie Luo, Lianwen Jin, Chee Seng Chan, Anton van den Hengel, and Liangwei Wang. On the general value of evidence, and bilingual scene-text visual question answering. In *CVPR*, pages 10126–10135, 2020. 2
- [68] Yiheng Xu, Minghao Li, Lei Cui, Shaohan Huang, Furu Wei, and Ming Zhou. Layoutlm: Pre-training of text and layout for document image understanding. In *Proceedings of the*

26th ACM SIGKDD International Conference on Knowledge Discovery & Data Mining, pages 1192–1200, 2020. 3

- [69] Yang Xu, Yiheng Xu, Tengchao Lv, Lei Cui, Furu Wei, Guoxin Wang, Yijuan Lu, Dinei Florencio, Cha Zhang, Wanxiang Che, et al. Layoutlmv2: Multi-modal pre-training for visually-rich document understanding. arXiv preprint arXiv:2012.14740, 2020. 3
- [70] Zhengyuan Yang, Yijuan Lu, Jianfeng Wang, Xi Yin, Dinei Florencio, Lijuan Wang, Cha Zhang, Lei Zhang, and Jiebo Luo. Tap: Text-aware pre-training for text-vqa and textcaption. In Proceedings of the IEEE/CVF Conference on Computer Vision and Pattern Recognition, pages 8751– 8761, 2021. 1, 2, 4, 5, 6, 8, 12, 13
- [71] Luowei Zhou, Hamid Palangi, Lei Zhang, Houdong Hu, Jason J Corso, and Jianfeng Gao. Unified vision-language pre-training for image captioning and vqa. In AAAI, pages 13041–13049, 2020. 2
- [72] Qi Zhu, Chenyu Gao, Peng Wang, and Qi Wu. Simple is not easy: A simple strong baseline for textvqa and textcaps. arXiv preprint arXiv:2012.05153, 2020. 2

## **A. Implementation Details**

In this section we detail the implementation specifics of our paper divided into three parts; (1) pre-training; (2) finetuning; (3) ablation studies. In our work all models are pretrained on 8 A100 GPUs and are implemented using Py-Torch [49]. T5 uses SentencePiece [30] to encode the text as WordPiece tokens [29,53], we use a vocabulary of 32,000 wordpieces for all experiments.

**Pre-training.** For the base-size model, we utilize a batch size of 25 for each GPU with the maximum OCR token length set to 512 and pre-training is done for 2.2M steps. For the large-size model, we use a batch size of 28 for each GPU with the maximum OCR token length set to 384 and pre-training is done for 0.9M steps. In both models, the learning rate is increased linearly over the warm-up period of 100K steps to 1e-4 learning rate and then linearly decayed to 0 at the end of the training, and we enable gradient accumulation. For our *layout-aware* de-noising task, we corrupt 15% of the original text sequence, with a span length which vary as a function of the amount of text in each sample.

**Fine-tuning.** We train all of our models for 100K steps and use AdamW [39] optimizer with 1e-4 max learning rate. Warm-up period is set to 1,000 steps and again is linearly decayed to zero. The same batch sizes that were used for pre-training are also used in this stage. We use a ViT [12] to extract visual features. The ViT is pre-trained and fine-tuned on ImageNet [10] for classification. We follow the implementation and use the weights from Hugging-Face [60]<sup>6</sup>.

Ablation studies. For ablating the visual backbone, we follow the common practice [20, 56, 57, 70] of detecting objects with a Faster R-CNN detector [3] which is pre-trained on the Visual Genome dataset [28]. We keep the 100 topscoring objects per image and, similarly to previous work, only fine-tune the last layer. We now detail the specifics of our pre-training ablation studies. When exploring the effect of pre-training with visual features, we combine the de-noising pre-training task with an image-text (contrastive) matching (ITM) task. For the ITM taks, we follow the same implementation as in [70], the text input is polluted 50% of the time by replacing the whole text sequence with a randomly-selected one from another batch. The polluted text words are thus not paired with the visual patch features from the ViT. The ITM task takes the sequence feature as the input and aims to predict if the sequence has been polluted or not. One important point to mention is that for the

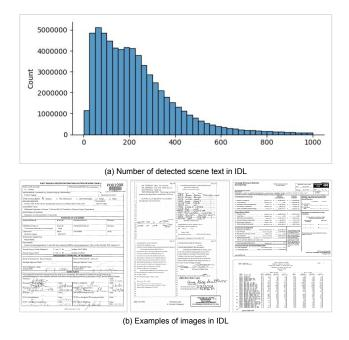


Figure 6. **IDL dataset.** (a) We show the distribution of the detected OCR number by Textract OCR [1,36,48] on the IDL dataset. (b) We visualize representative examples from the dataset.

de-noising task, we compute the gradients for both encoder and decoder. Yet, for the ITM task, we merely compute the gradients for our encoder.

For the vocabulary reliance experiment, we collect the top 5000 frequent words from the answers in the training set as our answer vocabulary as done by [20, 70].

## **B.** Datasets

**TextVQA** [56] contains 28k images from the Open Images [31] dataset. The questions and answers are collected through Amazon Mechanical Turk (AMT) where the workers are instructed to come up with questions that require reasoning about the scene text in the image. Following VQAv2 [17], 10 answers were collected for each question. In total, there are 45k questions divided into 34,602, 5,000, and 5,734 for train, validation and test set, respectively.

**ST-VQA** [8] is an amalgamation of well-known computer vision datasets, namely: ICDAR 2013 [25], IC-DAR2015 [24], ImageNet [10], VizWiz [18], IIIT Scene Text Retrieval [46], Visual Genome [28] and COCO-Text [64]. ST-VQA is also collected through AMT, asking workers to come up with questions so that the answer is always the scene text in the image. In total, there are 31k questions, separated into 26k questions for training and 5k questions for testing.

**TextCaps [55]** is composed of 28,408 images, when there are 5 captions per image, amounting to a total of 142,040 captions. The images are taken from TextVQA [56] dataset.

<sup>&</sup>lt;sup>6</sup>https://huggingface.co/transformers/model\_doc/ vit.html

The dataset is annotated with AMT. The AMT annotators are asked to provide captions that are based on the text in the image. In other words, the captions can not be generated without having OCR tokens, however, the provided captions do not necessarily contain the OCR tokens.

**OCR-VQA** [47] is composed of 207,572 images of book covers and contains more than 1 million question-answer pairs about these images. The questions are template-based, asking about information on the book such as title, author, year. The questions are all can be answered by inferring the book cover images.

**OCR-CC** [70] is a subset of Conceptual Captions (CC) [54] dataset proposed by [70]. This subset is compromised of 1.367 million scene text-related image-caption pairs. To obtain OCR-CC, [70] used the Microsoft Azure OCR system to extract the text in the image, then any image that does not contain any text or any image that only has watermarks is discard. As this subset is not publicly released, we follow the same process to create it. However, we use Amazon-OCR<sup>7</sup> as our main OCR system. As was presented in [70], the distribution of the detected scene text in the original CC datasets is that only 45.16% of the images contain text. Out of the images that do contain text, the data has a mean and median of 11.4 and 6 scene text detected per image.

#### C. The Industrial Document Library dataset

In this subsection, we present more details on the Industrial Document Library (IDL)<sup>8</sup> dataset. As mentioned in the main paper, the IDL is a digital archive of documents created by industries which influence public health. The IDL is hosted by the University of California, San Francisco Library. It hosts millions of documents publicly disclosed from various industries like drug, chemical, food and fossil fuel. The data from the website is crawled, leading to about 13M documents, which translate to about 70M pages (64M usable) of various document images. IDL has various documents (like forms, tables, letters) with varied layouts as seen in Fig. 6 (b). We extracted OCR for each document using Textract OCR<sup>9</sup> [62].

The crawled and OCR'ed IDL data was pre-processed before consuming for pre-training. We removed all documents which had less than 10 words or the image was unreadable. In addition, to weed out documents having a majority of erroneous OCR text and documents with non-English content, we considered a fixed English dictionary with a 350K-sized vocabulary and check if each OCR word is part of that dictionary with either exact-match or editdistance of 1. We do not apply this filter if the word is either a number, float, currency or date (as those are unlikely to be present in the fixed English dictionary and would inflate the

Method	Val Acc.	Test Acc.
CNN [47]	-	14.3
BLOCK [47]	-	42.0
BLOCK+CNN [47]	-	41.5
BLOCK+CNN+W2V [47]	-	48.3
M4C [20]	63.5	63.9
LaTr-Base	67.5	67.9

Table 7. **Results on the OCR-VQA Dataset** [47]. We use our base model pretrained on IDL and utilize Rosetta OCR system so that it is comparable across all the models. LaTr improves the state-of-the-art by +4.0%.

error count if considered). If the number of erroneous words are  $\geq 50\%$  for that document, we ignore it. After all this filtering we are left with about 64M documents (roughly 6M are discarded) which are used for pre-training. The subsets used in Tab. 5 are uniform random samples of this larger 64M data.

We show in Fig. 6 (a) the detected OCR word distribution across all the 64M documents. The plot roughly looks like a right-skewed normal distribution, with the majority of documents lying in the hump (having 20 to 400 words per doc). Unlike OCR-CC, documents by definition contain words, and thus we are able to use over 91% of the original IDL dataset (compared to 45.16% for OCR-CC). In addition, as clearly seen, there are much more words an average in IDL than OCR-CC which is extremely beneficial for pre-training in scene text VQA tasks. In Fig. 6 (b) we depict representative examples from the IDL dataset.

## **D. OCR-VQA Results**

As commonly done by previous work [20], we only evaluate our model using the constrained setting. In this setting, we do not change the OCR system, *i.e.* we use Rosetta OCR system. Similarly to TextVQA and ST-VQA datasets, LaTr-Base outperforms the previous state of the art [20] by a large margin, specifically, from 63.5% to 67.5% (+4.0%).

# **E.** Qualitative Examples

In this section, we present additional qualitative examples of our method compared with M4C [20]. In the first four columns of Fig. 7, we display examples in which our model is successful while M4C fails. Compared to M4C, our model clearly has better natural language understanding (top left image). In addition, our model has the ability to reason over layout information significantly better than M4C (third image in row 3). This is both attributed to the extensive pre-training and the fact that we leveraged documents for performing *layout-aware* pre-training with 2-D spatial position embedding.

Out of the cases displayed, we wish to further discuss

<sup>7</sup>https://docs.aws.amazon.com/rekognition/index.html

<sup>8</sup> https://www.industrydocuments.ucsf.edu/

<sup>9</sup>ttps://aws.amazon.com/textract/

two types of observed biases in the data. The first is for the question asking "what is the handwritten message?". Our model successfully answers this question, both with and without visual features. This indicates that, at-least for the model without the visual features, the model is just guessing based on some heuristic. In this case, it could be that the largest OCR bounding box is the most probable answer. As all the datasets were created by AMT it is possible that the annotators created most of the questions base on the largest or the clearest text in the image. The second type of observed bias is the fact that most images contain only a few pieces of text. Thus, the model can make a lot of educated guesses. For example, the question asking "What is the number on the rear of the white car?". There are only two numbers in the image, thus giving the model atleast 50% chance of guessing correctly. Similarly, more than 85% "Yes/No" questions are with answers "Yes" in TextVOA dataset, given the model a strong (and incorrect) prior knowledge, allowing easy guesses.

An additional interesting observation is with regard to questions about reading the time from an analog watch. We observed that both our model and the M4C model, in most cases, predict the time of 10:10 regardless of the actual time in the image. This is a bias the models developed from a common marketing trick. Watch sellers displays watches aimed to 10:10 as business marketing research showed it increases sales, and therefore, our model can't actually read the time but just guesses the most likely time based on the pre-training prior knowledge.

In the final column of Fig. 7, we display our model's failure cases. The failure cases are mostly composed of OCR errors, compositionality of spatial reasoning and visual attributes. We wish to further discuss the last example (bottom right) as we believe this is an example of a question which requires a higher level of "intelligence" than the other examples. To answer this question, the model has to not only reason over both the image and the text, but also to understand that the soda wish to be like the regular cocacola as it is "imagining" its reflection in the mirror.

## F. Dataset Bias or Task Definition?

In the main paper, we showed that STVQA models (ours included) make use of the visual features marginally. This begs the question whether this is because of a dataset bias, or is it simply the task nature. To explore this, we attempt to categorize the type of questions current benchmarks consist of. We divide the questions in TextVQA [56] into four different categories. The questions categories are defined by the information type required to answer them. The first category consist of all questions that can be answered with just an order-less bag of words. In Fig. 8 (1) we depict examples from this category, *i.e.* question that do not require anything beyond the order-less bag-of-words and some world knowl-

edge. Base on the analysis presented in the main paper, this category amounts to over 40% of the test data and include the questions that can be answered with just the questions ( $\approx$ 11%). The second category consists of questions which require an ordered bag-of-words. Currently, most papers treat the OCR system as a black-box and reading order is so intertwined with OCR systems that it is not thought of as a detached feature. We make the distinction between the information types extracted from the OCR system and demonstrate that an additional 10% of the questions can be answered by just adding the reading order. Examples from this category are depicted in Fig. 8 (2).

The next category requires to reason over both word tokens and their 2-D spatial layout. In the main paper, we showed that via layout-aware pre-training, we are able to leverage the additional layout information to boost performance by over 7%. Base on a qualitative analysis, we believe that 7% is the lower bound of this category size and more questions can be answered by just reasoning over the text and its layout. Examples from this category can be found in Fig. 8 (3). The last category consists of question which require reasoning over all modalities, specifically the text, the layout information and the image itself. Generating such questions is not an easy task, and therefore in current benchmarks most question do not fall under this category. We believe that in order to advance the field of STVQA this issue needs to be addressed. We propose a simple mechanism for determining whether an image falls under the last category. In this mechanism the question is given to the annotator with just the words and layout visualization (third column of Fig. 8), if the question can still be answered it should be dropped. Examples from this category are depicted in Fig. 8 (4).



Who is the author of this

robert galbraith

robert galbraith

M4C: J.k rowling

What kind of cognac is

What is the number near

the rear of the white car?

M4C: 1506

the menu?

Ours:

GT:

M4C: tortas

mexican

mexican

What is the theater's

M4C: the lion king

Ours: el capitan GT: el capitan

name?

262

Ours:

GT: 262

book?

Ours:

GT:

this?

Ours: abk6

GT: abk6

M4C: corona



M4C: jon

Ours: us GT: us

What is the number on

What date is the game?

M4C: january 22 08

M4C: vfo72

Kick-Off

Ours: 72 GT: 72

the tail of the helicopter?



Who is out of vietnam? What drink is written on

> M4C: coca cola coffee Ours: coffee GT:



What does it say in the

dana cord digital

bottom left corner?

What is the title of the this whiteboard? book?

M4C: judasoog Ours: het judasoog GT: het judasoog



Who does he play for?

M4C: storm chasers Ours: peoria peoria GT:



What is the name of the brewery on the cup?

M4C: chillin! red cup Ours: red cup GT: red cup



What is the handwritten message?

GT:

M4C: you don't talk to ... Ours: , karl fogel karl fogel



What is the name of this boat?

M4C: farewell Ours: filipina princess filipina princess GT:



What does the sign at the crosswalk say?

M4C: i can't tell... Ours: new adidas GT: 10 av



What time does the watch read?

M4C: 10:10 Ours: 10:10 7:26 GT:



What team does this player play for?

M4C: padres Ours: ubs GT: cubs



What are the titles of these dvds?

M4C: the complete... Ours: the complete .. GT: south park



What soda does the diet coke want to be?

M4C: sugar free Ours: sugar free GT: Coca cola

Figure 7. Qualitative Examples. The first four columns displays failure cases of M4C [20] in which our model is successful. As can be seen, LaTr is able to outperform M4C on a variety of different question types, including, layout, world knowledge, natural language understand and more. In the last column, we present fail cases of our model, demonstrating representative failure cases of LaTr. We note that we present the questions as they are originally appear in the TextVQA dataset [56]

#### 22/03/08 Ours: GT: 22/03/08



Ours: adams

What is the

white board? M4C: agnini dental home

GT:

advertisement in the

Ours: southern homes GT: southern homes

adams

GT:



What is the beer brand on the top shelf right side of the image? M4C: choceto

648-HOME

0

called? Ours: GT:



What is this beverage



What kind of memorial is it?

GT:

M4C: gravehill cemetery Ours: dignity memorial dignity memorial

15

15 rebel dia

M4C:

Ours: live

GT:

DISATEMO852-19 EUROPEAN PEACE ACTION

live

What team has 16 points?

M4C: gtb Ours: kde GT: kde

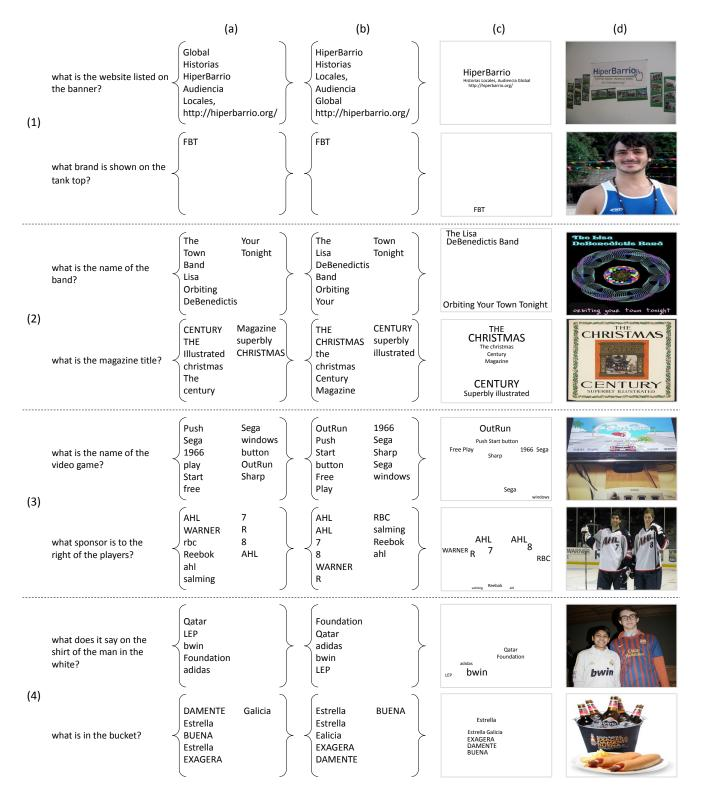


Figure 8. **Dataset Bias or Task Definition?.** We depict four different questions types based on the information needed to answer them. Questions which require; (a) order-less bag-of-words; (b) ordered bag-of-words; (c) words and their 2-D spatial layout; (d) words, their 2-D spatial layout and the image.