Self-Distillation Mixup Training for Non-autoregressive Neural Machine Translation

Jiaxin Guo¹, Minghan Wang¹, Daimeng Wei¹, Hengchao Shang¹, Yuxia Wang²,

Zongyao Li¹, Zhengzhe Yu¹, Zhanglin Wu¹, Yimeng Chen¹, Chang Su¹, Min Zhang¹, Lizhi Lei¹, Shimin Tao¹, Hao Yang¹

¹Huawei Translation Services Center, Beijing, China

²The University of Melbourne, Melbourne, Australia

{guojiaxin1,wangminghan,weidaimeng,shanghengchao,

lizongyao, yuzhengzhe, wuzhanglin2, chenyimeng, suchang8,

zhangmin186,leilizhi,taoshimin,yanghao30}@huawei.com

yuxiaw@student.unimelb.edu.au

Abstract

Recently, non-autoregressive (NAT) models predict outputs in parallel, achieving substantial improvements in generation speed compared to autoregressive (AT) models. While performing worse on raw data, most NAT models are trained as student models on distilled data generated by AT teacher models, which is known as sequence-level Knowledge Distillation. An effective training strategy to improve the performance of AT models is Self-Distillation Mixup (SDM) Training, which pre-trains a model on raw data, generates distilled data by the pre-trained model itself and finally re-trains a model on the combination of raw data and distilled data. In this work, we aim to view SDM for NAT models, but find directly adopting SDM to NAT models gains no improvements in terms of translation quality. Through careful analysis, we observe the invalidation is correlated to Modeling Diversity and Confirmation Bias between the AT teacher model and the NAT student models. Based on these findings, we propose an enhanced strategy named SDMRT by adding two stages to classic SDM: one is Pre-Rerank on selfdistilled data, the other is Fine-Tune on Filtered teacher-distilled data. Our results outperform baselines by 0.6~1.2 BLEU on multiple NAT models. As another bonus, for Iterative Refinement NAT models, our methods can outperform baselines within half iteration number, which means $2 \times$ acceleration.

1 Introduction

Autoregressive (AT) neural machine translation (Bahdanau et al., 2015) models decode tokens oneby-one, which ensure the robustness of the intrinsic language model but make the inference slow (§2.1). Recently, non-autoregressive (NAT) models generate all outputs in parallel. It speeds up the inference, but at the cost of breaking the dependency between adjacent tokens, leading to worse performance than standard AT models (§2.2).

Knowledge distillation (Hinton et al., 2015) is a method that trains a student model to perform better by learning from a stronger teacher model. This method has been proved to be necessary for NAT models training in (Zhou et al., 2020), and most NAT models are trained on distilled data generated by an AT teacher model to achieve competitive performance. This method of distilled data generation is called sequence-level knowledge distillation (Kim and Rush, 2016) (§2.3).

When the teacher model is the same as the student model, we call it Self-Distillation. Using the combination of the original data and the self distilled data to re-train the model itself is Self-Distillation Mixup (SDM) Training. (Freitag et al., 2017) has proved that SDM can improve the performance of AT models (§2.4).

In this work, we study a general training strategy to improve the NAT performance. A promising attempt to address this issue is to improve the AT teacher model by using some strategies such as SDM Training. The problem is that, higher quality distilled data generated by a better AT teacher model may not improve the performance of NAT student models generally (§3.1). Another approach is to adopt SDM Training to NAT models directly. But the second problem occurs that, classic SDM Training has no effect when NAT models are trained on AT-distilled data (§3.2).

We propose an enhanced training progress named *Self-Distillation Mixup Training with Pre-Rerank and Fine-Tune* (SDMRT). In the stage of distilled data generation, we use Rerank Algorithm (Lee et al., 2021) to reduce the *Modeling Diversity* between AT and NAT models. In the stage of model training, we Fine-Tune the NAT models on the filtered data to reduce the *Confirmation Bias* (§4). Our contributions are as follows:

- We first apply SDM to NAT training and introduce an enhanced training strategy named SDMRT to significantly improve translation quality of multiple NAT models (§4.1; §5.2).
- We analyse why classic SDM fails on NAT models trained on AT-distilled data. Specifically, we theoretically demonstrate *Modeling Diversity* and *Confirmation Bias* between the AT teacher model and the NAT student models (§4.2; §5.3; §5.3).
- We carefully study the effect of different Rerank strategies on self-distilled data and Data-filtering methods on teacher-distilled data. Furthermore, we find our SDMRT can be regarded as an acceleration method to reduce iterations for Iterative Refinement NAT models (§5.3; §5.3; §5.3).

2 Background

2.1 Autoregressive NMT Models

Let x denote the input sequence and y denote the output sequence. Let \mathcal{D} denote the original parallel data: $\mathcal{D} = \{\mathcal{X}; \mathcal{Y}\}$. In order to model the joint probability of the output sequence, autoregressive (AT) models usually generate each output token y_t conditioned on the previously generated ones(Bahdanau et al., 2015). The formulation is as following:

$$p(y|x) = \prod_{t=1}^{T} p(y_t|\mathbf{y}_{< t}, x)$$
(1)

2.2 Non-autoregressive NMT Model

Non-autoregressive (NAT) models (Du et al., 2021; Gu and Kong, 2021; Saharia et al., 2020) generate all outputs in parallel and break the dependency between the output tokens. The basic formulation of a NAT model independently factors the conditional distribution:

$$p(y|x) = \prod_{t=1}^{T} p(y_t|x)$$
(2)

According to the decoding strategy, NAT can be classified into two types, fully non-autoregressive models and iterative refinement models:

Fully Non-autoregressive models

- Vanilla NAT (Gu et al., 2018) Vanilla NAT (V-NAT) is the first NAT model. We use the simplified version where the decoder's inputs are directly copied from the encoder without considering latent variables.
- NAT-CRF (Sun et al., 2019) NAT-CRF designs an efficient approximation for Conditional Random Fields (CRF) for decoder's outputs.

Iterative Refinement (IR) NAT models

- **iNAT** (Lee et al., 2018) iNAT extends the vanilla NAT by iteratively refining the translation. At each refinement step, the outputs of the previous step would be taken as inputs.
- CMLM (Ghazvininejad et al., 2019) CMLM adopts a masked language model to progressively generate the sequence from entirely masked inputs. At each refinement step, the outputs of the previous step would be partially re-masked and taken as inputs.

2.3 Knowledge Distillation

Knowledge distillation (Hinton et al., 2015) was originally proposed for training a weaker student classifier on the targets predicted from a stronger teacher model. A typical approach is using the label probabilities produced by the teacher as "soft targets" $q_i = \exp(z_i/\tau) / \sum_j \exp(z_j/\tau)$ for training the student model, where q_i and z_i are the probability and the logit of class *i* respectively and τ is the temperature. Prior work has shown the effectiveness of adopting knowledge distillation in adversarial defense, neural network compression, and fast inference for speech synthesis.

Seq-Level KD In the context of sequence generation, Kim and Rush (2016) extend knowledge distillation to the sentence level using "hard targets" from a pretrained large teacher model to train a small sequence generation model. More precisely, the teacher distribution q(t|x) is approximated by its mode: $q(t|x) \approx \mathbb{1}\{t = \arg \max q(t|x)\}$ with the following objectives:

$$\mathcal{L}_{seq-KD} = -\mathbb{E}_{x \sim \mathcal{D}} \sum_{t \in \mathbf{T}} q(t|x) \log p(t|x)$$

= $-\mathbb{E}_{x \sim \mathcal{D}, \hat{y} = \underset{t \in \mathbf{T}}{\arg \max q(t|x)}} [\log p(t = \hat{y}|x)]$ (3)

where $t \in \mathcal{T}$ is the space of possible target sequences. This can also be seen as a special case of standard distillation over the sentence space when the temperature τ approaches 0, which is equivalent to taking the arg max over all feasible translations. While the "hard target" \hat{y} is the most likely translation predicted by the teacher, in practice we use beam search as an approximation. As mentioned earlier, almost all the existing literature trains NAT models using sequence-level knowledge distillation from a pre-trained AT model to achieve competitive performance.

2.4 Self-Distillation Mixup Training

We clarify Self-Distillation Training and Self-Distillation Mixup Training in this section. The overview of these training strategies is shown in Figure 1.

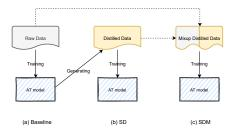


Figure 1: An overview of (a) Baseline Training, (b) Self-Distillation (SD) Training and (c) Self-Distillation Mixup (SDM) Training for an AT model.

Self-Distillation As shown in Figure 1 (b), we define Self-Distillation (SD) as training a student model on the distilled data generated by the teacher model which is as same as the student model.

Self-Distillation Mixup The strategy of Mixup Training is transferred from Self-training (Arazo et al., 2020). Self-training is an algorithm to train a model to fit pseudo-labels predicted by another previously-learned model. It has been very successful for learning with unlabeled data while mixup training on the combinations of labeled data and pseudo-labeled data.

In NMT task, distilled data can be considered as pseudo-labels. As shown in Figure 1 (c), we define Self-Distillation Mixup (SDM) as training the student model on the combinations of original data and distilled data.

Prior research Freitag et al. (2017) has proved that SDM Training can improve the translation quality. We re-implement the results of AT per-

Setup	Paralled Data	BLEU	Δ BLEU
Baseline	Raw Data (160K)	28.34	-
SD	Distilled Data (160K)	28.29	-0.05
SDM	Raw Data +	29.51	+1.17* ↑
	Distilled Data (320K)		

Table 1: Results of AT performance under SD and SDM training strategies on IWSLT14 EN \rightarrow DE task.

Teacher Mod	lel	Student	Model
		NAT-CRF	CMLM
AT-Baseline	28.34	22.41	26.78
AT-SDM	29.51	21.83↓	26.83 ↑

Table 2: Results of several NAT models' performance under AT-baseline teacher model and AT-SDM teacher model on IWSLT14 EN \rightarrow DE task.

formance on IWSLT14 EN \rightarrow DE task, shown in Table 1.

3 Problem Formulation

3.1 Motivations

NAT models relay more on the distilled data generated by AT models than the raw data. But prior research (Zhou et al., 2020) has proved that, higher quality distilled data does not necessarily improve the performance of NAT models. V-NAT (Gu et al., 2018) achieves better performance on distilled data generated by Transformer-small than Transformerbase/big. CMLM (Ghazvininejad et al., 2019) only achieves a little bit improvement of 0.22 BLEU when trained on distilled data by Transformer-big comparing with Transformer-base.

As mentioned in §2.4, a better AT model can be got by using SDM Training. We study several NAT models' performance under AT-baseline teacher model and AT-SDM teacher model. We do this preliminary experiments on IWSLT14 EN \rightarrow DE task.

As shown in Table 2, we reach a conclusion consistent with prior research (Zhou et al., 2020) that, higher quality distilled data does not necessarily improve the performance of NAT models. The little bit difference between our experiments and theirs is that we generate distilled data by the same size AT teacher models with the different training strategies, while they use the different size teacher models with the same training strategies.

Problem 1: SDM can improve the performance of the AT teacher models and lead to

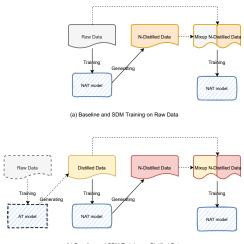
Arch	Raw	data	AT-distilled data		
	baseline	SDM	baseline	SDM	
AT	28.34	29.51 ↑	-	-	
NAT-CRF	18.41	19.61 ↑	22.41	21.93↓	
CMLM	25.04	$25.97\uparrow$	26.78	26.67↓	

Table 3: Results of several NAT models' performance under classic SDM training on IWSLT14 $EN \rightarrow DE$ task.

higher quality distilled data, but it cannot further improve the performance of NAT student models generally. We make some theoretical analysis in §4.2.

3.2 Straightforward but Failed Formulation

A straightforward way is to directly adopt SDM Training on NAT models. The overview of the training strategies is shown in Figure 2. We do experiments of all strategies on IWSLT14 EN \rightarrow DE task.



(b) Baseline and SDM Training on Distilled Data

Figure 2: An overview of Baseline Training and SDM Training on (a) Raw Data and (b) Distilled Data for a NAT model.

In Table 3, it is clear that SDM Training can significantly improve the translation quality of NAT models trained on raw data, which has the similar conclusion with AT. But SDM Training gains no improvement when NAT models is trained on distilled data. Such inconsistent results confuse us.

The only difference is the different *Train Set*. One is original, and the other is distilled. But the *Test Set* is the same one. So we build a *Distilled Test Set* (*D-Test Set*), which keeps the source side of the test set and replace the target side with the prediction by the AT teacher model. Furthermore,

Arch	Test	Set	D-Test Set		
	baseline	SDM	baseline	SDM	
NAT-CRF	22.41	21.93↓	36.45	36.96↑	
CMLM	26.78	26.67↓	43.78	44.11 ↑	

Table 4: Results of several NAT models' performance on Test Set and D-Test Set on IWSLT14 EN \rightarrow DE task.

we re-evaluate the performance of the NAT models on D-Test Set and the results in Table 4 show SDM training worked on D-Test Set. So the key is the diversity between the distilled data and the original data. It is explicable but not expected to the original goal. Given these facts, we conclude that the straightforward formulation is not effective.

Problem 2: How to successfully use SDM Training for NAT models on distilled data, while the distilled data brings bias comparing with the original data?

4 Approach

4.1 Self-Distillation Mixup with Pre-Rerank and Fine-Tune Training

We add two stages to the classic SDM Training process. One is Pre-Rerank on self-distilled data, the other is Fine-Tune on filtered teacher-distilled data. **The overall training process is seen in Figure 3**. We define our enhanced training strategy as Self-Distillation Mixup with Pre-Rerank and Fine-Tune (SDMRT) Training.

Let \mathcal{D} denote the original parallel data: $\mathcal{D} = \{\mathcal{X}; \mathcal{Y}\}$, where \mathcal{X} is the original source-side corpus and \mathcal{Y} is the original target-side corpus. Let $\hat{\mathcal{D}}$ denotes the distilled parallel data: $\hat{\mathcal{D}} = \{\mathcal{X}; \hat{\mathcal{Y}}\}$, where $\hat{\mathcal{Y}}$ is the distilled target-side corpus. For a clearer presentation, we summarise the SDMRT training process concretely in Appendix.

When translation model M generates kcandidates $\mathbb{Y} = \{y'_0, ..., y'_{k-1}\}$ on the input sentence x, we can use another model M_r to re-score the candidates instead of scoring them by the model M itself, which is known as Rerank. Reranking is an effective method to change the data distribution. We define the stage of re-score the selfdistilled data in our SDMRT as Pre-Rerank. We demonstrate two rerank strategies. One is using Language Model trained on the original target-side corpus $M_r = LM(\mathcal{Y})$ to evaluate the Perplexity of the conditional candidates. The other is using Alignment Model such as an AT teacher model

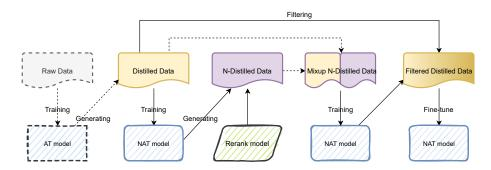


Figure 3: An overview of Self-Distillation Mixup Training with Pre-Rerank and Fine-Tune (SDMRT) Training on distilled data for a NAT model.

 $M_r = AT(\mathcal{X}, \mathcal{Y})$ to score the Conditional Entropy between the source input and the prediction output.

Fine-Tune on filtered teacher-distilled data is an effective method to reduce the bias gap mentioned earlier. The key of the Fine-Tune stage in our SDMRT is to filter incorrect train set out. We calculate the score $\text{TER}(\hat{y}, y)$ of the target-side of the teacher-distilled data \hat{D} , where $(x, \hat{y}) \in \hat{D}$; $(x, y) \in D$, and only keep the sentence pairs (x, \hat{y}) with TER score lower than τ .

4.2 Theoretical Analysis

(Zhou et al., 2020) has used Bayesian Decision Theory to analyse distilled data with access to the true distribution. Furthermore, we use Bayesian Decision Theory to explain the reasons for the effectiveness and invalidity of SDM in §3.1 and §3.2. We also give the reasons why our SDMRT is effective.

Background: Bayesian Decision Theory In the problem of translations, let x denote the input sequence and y denote the output label sequence, where $x \in \mathcal{X}$ and $y \in \mathcal{Y}$. Let \mathcal{H} denote all the possible hypothesis functions from the input to the output space: $\mathcal{H} = \{h : \mathcal{X} \to \mathcal{Y}\}$. Let r(y|x) denote the conditional risk on the input x, which is the expected loss of predicting y based on the posterior probabilities:

$$r(y|x) = \mathbb{E}_{P(y'|x)}[L(y, y')],$$
 (4)

where L(y, y') is the loss function that penalizes predicting the true target y' as y. The classification task aims to find a hypothesis function h that minimizes the overall risk R given by

$$R(h) = \mathbb{E}_{P(x)}[r(h(x)|x)] \tag{5}$$

This is known as the Bayes risk. To minimize the overall risk, obviously we need to minimize the conditional risk for each input x. The Bayesian decision rule states that the global minimum of R(h)is achieved when the classifier makes predictions that minimize each conditional risk given x and this gives the Bayes optimal classifier:

$$h^*(x) = \operatorname*{arg\,min}_{y \in \mathcal{Y}} r(y|x) \tag{6}$$

We define h^* as the best function in theory. So the parallel data can be considered as $\mathcal{D} = \{\mathcal{X}; h^*(\mathcal{X})\}$. So:

- For baseline training, we train models on $\{\mathcal{X}; h^*(\mathcal{X})\}$ and get h_1 close to h^* .
- For SD training, we train models on $\{\mathcal{X}; h_1(\mathcal{X})\}$ and get another h_1 .
- For SDM training, we train models on {X; h*(X)} ∪ {X; h₁(X)} and get a new h₂ between h* and h₁, which means h₂ is closer to h*.

Modeling Diversity Let \mathcal{M} denote a trainable network model and Θ denote the parameters of the model \mathcal{M} . Then the \mathcal{D} can be defined as:

$$\mathcal{D} = \{\mathcal{X}; h(\mathcal{X}, M^*, \Theta^*)\}$$
(7)

, where the theoretically best function h^* can be replaced by the theoretically best model M^* and the theoretically best parameters Θ^* .

Let M_s and Θ_s denote the student model and parameters. Let M_t and Θ_t denote the teacher model and parameters. Then SDM Training can be considered to find the best (M_s, Θ_s) for:

$$\{\mathcal{X}; h(\mathcal{X}, M^*, \Theta^*)\} \cup \{\mathcal{X}; h(\mathcal{X}, M_t^*, \Theta_t^*)\}$$
(8)

Metrics	Original	Model Predictions		
		AT	NAT-CRF	CMLM
Perplexity	23.59	28.78	127.59	37.22

Table 5: Average PPL of original Test Set and multiple model predictions on IWSLT14 EN \rightarrow DE.

, where $(M_s, \Theta_s) \subseteq (M^*, \Theta^*)$ and $(M_t, \Theta_t) \subseteq (M^*, \Theta^*)$. If the model is the same one, the training objective is simplified to only find the best Θ_s . So SDM Training is effective when AT or NAT models trained on original data. But when training NAT models on distilled data using SDM, M_t and M_s is different which makes the goal complex.

Modeling Diversity between different models can also be regarded as Domain Specificity (Sennrich et al., 2016a) between the predictions of these models. We can use Language Model (LM) to evaluate the Perplexity (PPL) of the predictions. We use original target-side of train set to train the LM and evaluate the average Perplexity of test set on IWSLT14 EN \rightarrow DE task.

As shown in Table 5, it is clear that different models occur diversity. Rerank is an effective method to change the domain distribution of the distilled data generated by M_s to M_t . We further analyse the effect of Rerank in §5.3.

Confirmation Bias Network predictions are, of course, sometimes incorrect. In self-training, this situation is reinforced when incorrect predictions are used as labels for unlabeled samples, as it is the case in pseudo-labeling. Overfitting to incorrect pseudo-labels predicted by the network is known as confirmation bias (Arazo et al., 2020).

Multi-modality is typically characterized by token repetitions. NAT models may consider many possible translations at the same time and have more likely to generate inconsistent outputs than AT models. We use the frequency of repeated tokens as a proxy for measuring NAT multi-modality (Ghazvininejad et al., 2020). We evaluate the token repetitions of test set under classic SDM training on IWSLT14 EN \rightarrow DE task. Multi-modality can be regard as confirmation bias in NMT.

As shown in Table 6, predictions of NAT models have more repeated tokens than those of AT models, which proves the confirmation bias occurring between the self-distilled data and the teacherdistilled data. **To reduce the confirmation bias, Fine-Tune the model on the correct data is necessary.** We further analyse the effect of Fine-Tune

Metrics	ons		
	AT	NAT-CRF	CMLM
Frequency of	0.072%	0.937%	0.461%
repeated tokens	-	$13.01 \times$	$6.42 \times$

Table 6: The percentage of repeated tokens of different data on IWSLT14 EN \rightarrow DE task.

in §5.3.

5 Experiments & Results

We evaluate our SDMRT Training strategy on five standard NMT benchmarks including WMT14 $En \leftrightarrow De$ and WMT16 $En \leftrightarrow Ro$ in both directions, and IWSLT14 $En \rightarrow De$ in single direction.

5.1 Experiments Setting

Datasets The sizes of the datasets are (train=4.5M / valid=3k / test=3k / dict=42k), (train=610k / valid=2k / test=2k / dict=40k) and (train=160k / valid=7k / test=6k / dict=10k) for WMT14 En \leftrightarrow De, WMT14 En \leftrightarrow Ro and IWSLT14 En \rightarrow De respectively. We use Transformer-base (Vaswani et al., 2017) as teacher model to create the AT-distilled data, and initialize NAT model with the same model size. We use BPE (Sennrich et al., 2016b) to tokenize the sentences and create the vocabulary.

Model Configurations For WMT tasks, we use the following hyperparameters: $n_{layers} = 12$, $n_{heads} = 8, d_{hidden} = 512, d_{FFN} = 2048, lr = 5e-4,$ $n_{warmsup} = 10$ k, bz = 8192, $n_{qpu} = 8$. For IWSLT tasks, smaller hyperparameters are set: n_{layers} = 12, $n_{heads} = 4$, $d_{hidden} = 512$, $d_{FFN} = 1024$, lr =5e-4, $n_{warmsup} = 6k$, bz = 10240, $n_{apu} = 1$. Our models are trained on Tesla V100 GPUs. Adam (Kingma and Ba, 2015) is used as the optimizer and the inversed-sqrt scheduler is used for lr decaying. All models are trained for 300k steps, and last 4 checkpoints are averaged. For the Pre-Rerank stage, we use AT teacher model to re-score the predictions instead of a language model. For the Fine-Tune stage, we filter the distilled data with TER score less than 0.8, and pre-train models for 240k steps and further-train for 60k steps. We implement models in the experiment with fairseq (Ott et al., 2019).

5.2 Main Results

Table 7 shows the translation performance of our SDMRT method. For all tasks, SDMRT forms

Model	Iter	WM	IT14	WM	IT16	IWSLT14
		$En \to De$	$\text{De} \to \text{En}$	$En \to Ro$	$\text{Ro} \rightarrow \text{En}$	$En \to De$
AT models						
Transformer-base(Vaswani et al., 2017)	-	27.3	-	-	-	-
Transformer-base(Our Implementation)	-	27.67	31.17	34.37	33.98	28.34
Transformer-big(Our Implementation)	-	28.83	-	-	-	-
NAT models						
V-NAT(Gu et al., 2018)	-	19.17	23.20	29.79	31.44	-
NAT-CRF(Sun et al., 2019)	-	23.32	25.75	-	-	26.39
iNAT(Lee et al., 2018)	10	21.61	25.48	29.32	30.19	-
CMLM*(Ghazvininejad et al., 2019)	10	27.03	30.53	33.08	33.31	-
Our Implementation						
V-NAT	-	16.32	20.01	24.83	25.57	15.79
NAT-CRF	-	23.76	25.56	29.31	29.17	22.41
iNAT	10	21.19	25.37	29.17	30.09	22.75
CMLM	10	26.03	29.61	32.94	33.07	26.78
CMLM*	10	27.06	30.94	33.07	33.36	-
SDMRT						
V-NAT	-	17.31 (+0.99)	21.07 (+1.06)	25.87 (+1.04)	26.64 (+1.07)	16.9 (+1.11)
NAT-CRF	-	24.68 (+0.92)	26.47 (+0.91)	30.35 (+1.04)	30.26 (+1.09)	23.51 (+1.10)
iNAT	10	21.97 (+0.78)	25.94 (+0.57)	29.94 (+0.77)	30.9 (+0.81)	23.64 (+0.89)
CMLM	10	26.77 (+0.74)	30.45 (+0.84)	33.57 (+0.63)	33.69 (+0.62)	27.49 (+0.71)
CMLM*	10	27.72 (+0.66)	31.65 (+0.71)	33.72 (+0.65)	33.94 (+0.58)	-

Table 7: Performance of BLEU (Papineni et al., 2002) score of multiple NAT models on WMT14 En \leftrightarrow De, WMT16 En \leftrightarrow Ro and IWSLT14 En \rightarrow De. Note that we train CMLM baseline using Transformer-base as teacher model, but their (Ghazvininejad et al., 2019) teacher model is Transformer-big. The results of CMLM* are under Transformer-big teacher model.

Model	WMT14 EN→DE	IWSLT14 EN→DE
Baseline		
NAT-CRF	23.76	22.41
CMLM	26.03	26.78
SDM		
NAT-CRF	23.15(-0.61)	22.95(+0.54)
CMLM	26.23(+0.20)	26.67(-0.11)
SDMRT		
NAT-CRF	24.68(+0.92)	23.51(+1.10)
CMLM	26.77(+0.74)	27.49(+0.71)

Table 8: SDM v.s. SDMRT on IWSLT14 EN \rightarrow DE task and WMT14 EN \rightarrow DE task.

the baselines by a large margin ($0.6 \sim 1.2$ BLEU) on distilled data.

5.3 Study

SDM v.s. SDMRT on different NAT models As shown in Table 8, the performance of our SDMRT outperforms that of classic SDM. Surprisingly, NAT-CRF with SDM can achieve positive results on smaller datasets, while CMLM achieves positive results on larger datasets.

SDM v.s. SDMRT on different steps of IR NAT models It is clear in Figure 4, SDM only has positive influence at the first several steps, but our SDMRT can improve translation quality at any

STEP	Baseline	SDMRT	Δ BLEU
1	19.54	21.58	2.04
5	25.57	26.24*	0.67
10	26.03	26.77*	0.74

Table 9: BLEU scores of every step with maxiter=10 for CMLM model on WMT14 EN \rightarrow DE task. SDMRT can overstep baseline earlier in step of 5.

Metrics	Rerank	Original	NAT-CRF	CMLM
Perplexity	w/o	23.59	127.59	37.22
	w/	-	76.55↓	30.47↓

Table 10: Re-visit average PPL of multiple models predictions on IWSLT14 EN \rightarrow DE.

step.

Acceleration for Iterative Refinement NAT For Iterative Refinement (IR) NAT such as CMLM, it usually requires more than 4 steps to make the refinement converge, which causes negative influence on the speedup. Table 9 shows, on AT-distilled data, our SDMRT training strategy can overstep baseline within 5 steps which means $2 \times$ acceleration compared to baseline.

Re-visit Modeling Specificity Following the preliminary experiments before, we re-visit the average Perplexity of test set on IWSLT14 $EN \rightarrow DE$.

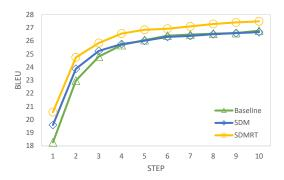


Figure 4: Results of different training strategies for CMLM model on IWSLT14 EN \rightarrow DE task.

Model	SE	M	SDMI	RT
AT	0.072%	-	-	-
NAT-CRF	0.937%	13.01×	0.533%↓	$7.40 \times$
CMLM	0.461%	$6.42 \times$	0.195%↓	$2.71 \times$

Table 11: Re-visit the percentage of repeated tokens of different data on IWSLT14 EN \rightarrow DE task.

The results in Table 10 prove that the distribution of NAT models' predictions under Rerank is more closer to that of original data.

Re-visit Confirmation Bias As mentioned earlier, confirmation bias in NMT is Multi-modality, and Multi-modality is typically characterized by token repetitions. We re-measure the frequency of repeated tokens. As shown in Table 11, the percentage of repeated tokens of with rerank stage sharply decreases, which proves that our SDMRT is an effective method.

AT-Rerank v.s. LM-Rerank We compare the effect of different rerank strategies. As shown in Table 12, AT-Rerank performs overall better than LM-Rerank. Specially, LM-Rerank can achieve similar performance as AT-Rerank for NAT-CRF model.

Effect of Data-Filtering on Fine-Tune Stage To measure the effect of filtered teacher-distilled data, we change our SDMRT training process and fine-tune the models on teacher-distilled data. The results in Table 13 prove that Data-Filtering is important in our SDMRT training process.

6 Conclusion

In this work, we empirically find directly adopting the classic Self-Distillation Mixup (SDM) Training strategy to NAT models is not as effective as

Model	SDMRT				
	w/ LM-Rerank	w/ AT-Rerank			
NAT-CRF	24.72	24.68			
CMLM	26.33	26.77			

Table 12: Different Rerank strategies on WMT14 $EN \rightarrow DE$ task.

Model	SDMRT	
	Data-Filtering	No Data-Filtering
NAT-CRF	24.68	23.83 (-0.85)
CMLM	26.77	26.13 (-0.64)

Table 13: Different Data-Filtering strategies on WMT14 EN \rightarrow DE task.

in AT models. Through careful analysis, we observe *Modeling Diversity* and *Confirmation Bias* between the AT teacher model and the NAT student models, causing SDM theoretically invalid for NAT models when trained on AT-distilled data. Furthermore, we propose an enhanced training strategy named SDMRT and achieve new SOTA performance for multiple NAT models compared to the baselines. In addition, it's demonstrated to be an effective method to reduce the iteration number for Iterative Refinement NAT.

References

- Eric Arazo, Diego Ortego, Paul Albert, Noel E. O'Connor, and Kevin McGuinness. 2020. Pseudolabeling and confirmation bias in deep semisupervised learning. In 2020 International Joint Conference on Neural Networks, IJCNN 2020, Glasgow, United Kingdom, July 19-24, 2020, pages 1–8. IEEE.
- Dzmitry Bahdanau, Kyunghyun Cho, and Yoshua Bengio. 2015. Neural machine translation by jointly learning to align and translate. In 3rd International Conference on Learning Representations, ICLR 2015, San Diego, CA, USA, May 7-9, 2015, Conference Track Proceedings.
- Cunxiao Du, Zhaopeng Tu, and Jing Jiang. 2021. Order-agnostic cross entropy for non-autoregressive machine translation. In *Proceedings of the 38th International Conference on Machine Learning, ICML* 2021, 18-24 July 2021, Virtual Event, volume 139 of *Proceedings of Machine Learning Research*, pages 2849–2859. PMLR.
- Markus Freitag, Yaser Al-Onaizan, and Baskaran Sankaran. 2017. Ensemble distillation for neural machine translation. *CoRR*, abs/1702.01802.
- Marjan Ghazvininejad, Vladimir Karpukhin, Luke Zettlemoyer, and Omer Levy. 2020. Aligned cross

entropy for non-autoregressive machine translation. In Proceedings of the 37th International Conference on Machine Learning, ICML 2020, 13-18 July 2020, Virtual Event, volume 119 of Proceedings of Machine Learning Research, pages 3515–3523. PMLR.

- Marjan Ghazvininejad, Omer Levy, Yinhan Liu, and Luke Zettlemoyer. 2019. Mask-predict: Parallel decoding of conditional masked language models. In Proceedings of the 2019 Conference on Empirical Methods in Natural Language Processing and the 9th International Joint Conference on Natural Language Processing, EMNLP-IJCNLP 2019, Hong Kong, China, November 3-7, 2019, pages 6111– 6120. Association for Computational Linguistics.
- Jiatao Gu, James Bradbury, Caiming Xiong, Victor O. K. Li, and Richard Socher. 2018. Nonautoregressive neural machine translation. In 6th International Conference on Learning Representations, ICLR 2018, Vancouver, BC, Canada, April 30 - May 3, 2018, Conference Track Proceedings. Open-Review.net.
- Jiatao Gu and Xiang Kong. 2021. Fully nonautoregressive neural machine translation: Tricks of the trade. In Findings of the Association for Computational Linguistics: ACL/IJCNLP 2021, Online Event, August 1-6, 2021, volume ACL/IJCNLP 2021 of Findings of ACL, pages 120–133. Association for Computational Linguistics.
- Geoffrey E. Hinton, Oriol Vinyals, and Jeffrey Dean. 2015. Distilling the knowledge in a neural network. *CoRR*, abs/1503.02531.
- Yoon Kim and Alexander M. Rush. 2016. Sequencelevel knowledge distillation. In Proceedings of the 2016 Conference on Empirical Methods in Natural Language Processing, EMNLP 2016, Austin, Texas, USA, November 1-4, 2016, pages 1317–1327. The Association for Computational Linguistics.
- Diederik P. Kingma and Jimmy Ba. 2015. Adam: A method for stochastic optimization. In 3rd International Conference on Learning Representations, ICLR 2015, San Diego, CA, USA, May 7-9, 2015, Conference Track Proceedings.
- Ann Lee, Michael Auli, and Marc'Aurelio Ranzato. 2021. Discriminative reranking for neural machine translation. In Proceedings of the 59th Annual Meeting of the Association for Computational Linguistics and the 11th International Joint Conference on Natural Language Processing, ACL/IJCNLP 2021, (Volume 1: Long Papers), Virtual Event, August 1-6, 2021, pages 7250–7264. Association for Computational Linguistics.
- Jason Lee, Elman Mansimov, and Kyunghyun Cho. 2018. Deterministic non-autoregressive neural sequence modeling by iterative refinement. In Proceedings of the 2018 Conference on Empirical Methods in Natural Language Processing, Brussels, Belgium, October 31 - November 4, 2018, pages 1173– 1182. Association for Computational Linguistics.

- Myle Ott, Sergey Edunov, Alexei Baevski, Angela Fan, Sam Gross, Nathan Ng, David Grangier, and Michael Auli. 2019. fairseq: A fast, extensible toolkit for sequence modeling. In *Proceedings of NAACL-HLT 2019: Demonstrations*.
- Kishore Papineni, Salim Roukos, Todd Ward, and Wei-Jing Zhu. 2002. Bleu: a method for automatic evaluation of machine translation. In Proceedings of the 40th Annual Meeting of the Association for Computational Linguistics, July 6-12, 2002, Philadelphia, PA, USA, pages 311–318. ACL.
- Chitwan Saharia, William Chan, Saurabh Saxena, and Mohammad Norouzi. 2020. Non-autoregressive machine translation with latent alignments. In Proceedings of the 2020 Conference on Empirical Methods in Natural Language Processing, EMNLP 2020, Online, November 16-20, 2020, pages 1098–1108. Association for Computational Linguistics.
- Rico Sennrich, Barry Haddow, and Alexandra Birch. 2016a. Controlling politeness in neural machine translation via side constraints. In NAACL HLT 2016, The 2016 Conference of the North American Chapter of the Association for Computational Linguistics: Human Language Technologies, San Diego California, USA, June 12-17, 2016, pages 35–40. The Association for Computational Linguistics.
- Rico Sennrich, Barry Haddow, and Alexandra Birch. 2016b. Neural machine translation of rare words with subword units. In *Proceedings of the 54th Annual Meeting of the Association for Computational Linguistics, ACL 2016, August 7-12, 2016, Berlin, Germany, Volume 1: Long Papers.* The Association for Computer Linguistics.
- Zhiqing Sun, Zhuohan Li, Haoqing Wang, Di He, Zi Lin, and Zhi-Hong Deng. 2019. Fast structured decoding for sequence models. In Advances in Neural Information Processing Systems 32: Annual Conference on Neural Information Processing Systems 2019, NeurIPS 2019, December 8-14, 2019, Vancouver, BC, Canada, pages 3011–3020.
- Ashish Vaswani, Noam Shazeer, Niki Parmar, Jakob Uszkoreit, Llion Jones, Aidan N. Gomez, Lukasz Kaiser, and Illia Polosukhin. 2017. Attention is all you need. In Advances in Neural Information Processing Systems 30: Annual Conference on Neural Information Processing Systems 2017, December 4-9, 2017, Long Beach, CA, USA, pages 5998–6008.
- Chunting Zhou, Jiatao Gu, and Graham Neubig. 2020. Understanding knowledge distillation in nonautoregressive machine translation. In 8th International Conference on Learning Representations, ICLR 2020, Addis Ababa, Ethiopia, April 26-30, 2020. OpenReview.net.

A Appendix

Algorithm 1 SDMRT Training

```
1: procedure TRAIN_RERANK(\mathcal{D} = \{\mathcal{X}; \mathcal{Y}\}):
2:
         If (M_r is Language Model)
3:
              Train randomly initialized M_r on \mathcal{Y}
4:
         Elseif (M_r is Alignment Model)
5:
              Train randomly initialized M_r on \mathcal{D}
6:
         Return M_r
7:
1: procedure FILTER(\mathcal{D} = \{\mathcal{X}; \mathcal{Y}\}, \hat{\mathcal{D}} = \{\mathcal{X}; \hat{\mathcal{Y}}\}):
         Filter \mathcal{D}^* = \{ (x, \hat{y}) \mid \text{TER}(\hat{y}, y) < \tau; (x, \hat{y}) \in \hat{D}; (x, y) \in D \}
2:
3:
         Return \mathcal{D}^*
4:
1: procedure TRAIN(\mathcal{D} = \{\mathcal{X}; \mathcal{Y}\}):
2:
         Train randomly initialized M on \mathcal{D}
3:
         Return M
4:
1: procedure RERANK_DIS(\mathcal{D} = \{\mathcal{X}; \mathcal{Y}\}, M, M_r):
2:
         For (x, y) in \mathcal{D}:
              Generate k-candidates \mathbb{Y} = \{y'_0, ..., y'_{k-1}\} by M(x)
3:
              If (M_r is Language Model)
4:
                   Select the best y' order by sorted \{M_r(y')|y' \in \mathbb{Y}\}
5:
              Elseif (M_r is Alignment Model)
6:
                   Select the best y^{'} order by sorted \{M_{r}(x,y^{'})|y^{'}\in\mathbb{Y}\}
7:
         Return \mathcal{D}' = \{(x, y')\}
8:
9:
1: procedure FINE_TUNE(M, \mathcal{D} = \{\mathcal{X}; \mathcal{Y}\}):
2:
         Further train M on \mathcal{D}
3:
         Return M
4:
1: procedure SDMRT(\mathcal{D} = \{\mathcal{X}; \mathcal{Y}\}, \hat{\mathcal{D}} = \{\mathcal{X}; \hat{\mathcal{Y}}\}):
         M_r \leftarrow \text{TRAIN}_\text{RERANK}(\mathcal{D})
2:
         \mathcal{D}^* \leftarrow \text{FILTER}(\mathcal{D}, \hat{\mathcal{D}})
3:
         M \leftarrow \text{TRAIN}(\hat{\mathcal{D}})
4:
         \hat{\mathcal{D}}_N \leftarrow \text{RERANK}_\text{DIS}(\mathcal{D}, M, M_r)
5:
         M \leftarrow \text{TRAIN}(\hat{\mathcal{D}} \cup \hat{\mathcal{D}}_N)
6:
         M \leftarrow \text{FINE}_\text{TUNE}(M, \hat{\mathcal{D}}^*)
7:
         Return M
8:
```