LegoDNN: Block-grained Scaling of Deep Neural Networks for Mobile Vision

Oinglong Zhang

Rui Han

hanrui@bit.edu.cn Beijing Institute of Technology Beijing, P.R. China

Guoren Wang wanggr@bit.edu.cn Beijing Institute of Technology Beijing, P.R. China 3120211050@bit.edu.cn Beijing Institute of Technology Beijing, P.R. China

Jian Tang tangjian22@midea.com Midea Group Shanghai, P.R. China Beijing, P.R. China

Lydia Y. Chen lydiaychen@ieee.org TU Delft Delft, Netherlands

Chi Harold Liu

chiliu@bit.edu.cn

Beijing Institute of Technology

ABSTRACT

Deep neural networks (DNNs) have become ubiquitous techniques in mobile and embedded systems for applications such as image/object recognition and classification. The trend of executing multiple DNNs simultaneously exacerbate the existing limitations of meeting stringent latency/accuracy requirements on resource constrained mobile devices. The prior art sheds light on exploring the accuracyresource tradeoff by scaling the model sizes in accordance to resource dynamics. However, such model scaling approaches face to imminent challenges: (i) large space exploration of model sizes, and (ii) prohibitively long training time for different model combinations. In this paper, we present LegoDNN, a lightweight, blockgrained scaling solution for running multi-DNN workloads in mobile vision systems. LegoDNN guarantees short model training times by only extracting and training a small number of common blocks (e.g. 5 in VGG and 8 in ResNet) in a DNN. At run-time, LegoDNN optimally combines the descendant models of these blocks to maximize accuracy under specific resources and latency constraints, while reducing switching overhead via smart blocklevel scaling of the DNN. We implement LegoDNN in TensorFlow Lite and extensively evaluate it against state-of-the-art techniques (FLOP scaling, knowledge distillation and model compression) using a set of 12 popular DNN models. Evaluation results show that LegoDNN provides 1,296x to 279,936x more options in model sizes without increasing training time, thus achieving as much as 31.74% improvement in inference accuracy and 71.07% reduction in scaling energy consumptions.

CCS CONCEPTS

• Human-centered computing → Ubiquitous and mobile computing; • Computing methodologies → Neural networks.

ACM MobiCom '21, January 31-February 4, 2022, New Orleans, LA, USA

© 2022 Association for Computing Machinery.

ACM ISBN 978-1-4503-8342-4/22/01...\$15.00

https://doi.org/10.1145/3447993.3483249

KEYWORDS

mobile vision, neural networks, block-grained scaling

ACM Reference Format:

Rui Han, Qinglong Zhang, Chi Harold Liu, Guoren Wang, Jian Tang, and Lydia Y. Chen. 2022. LegoDNN: Block-grained Scaling of Deep Neural Networks for Mobile Vision. In *The 27th Annual International Conference on Mobile Computing and Networking (ACM MobiCom '21), January 31-February 4, 2022, New Orleans, LA, USA.* ACM, New York, NY, USA, 13 pages. https: //doi.org/10.1145/3447993.3483249

1 INTRODUCTION

Deep neural networks (DNNs) have become ubiquitous in computer vision applications [15], spanning from image recognition [10, 48] to object detection [46, 59] to video analytics [20]. Today's mobile systems run multiple vision related applications which are based on DNN models [4, 9, 33]. For instance, mobile applications of object detection and image classification are actively executed on all the images taken. As a result, inference jobs of two-DNN concurrently run on mobile devices. Such an example can be extended further to more complex scenarios, where more DNN based applications are involved. Typically, DNNs consume large amounts of resources and require minimum processing latency and maximum inference accuracy. The stringent computation, memory, and power constraints of mobile devices (e.g. smart phones, tablets, and embedded devices) hinder the performance of such DNNs. The challenging of coping with resource limitation is further exacerbated when encountering events such as applications start and exist at runtime.

Limitations of model-grained scaling. The key to achieve the full promise of accurate DNNs is to effectively scale their sizes in correspondence to the dynamics of available resource. Existing layer removing techniques [12, 31, 43, 44, 63] such as filter pruning require re-training of a model to mitigate its severe accuracy loss once its size is changed. To provide online scaling, these techniques need to first transform a DNN model into several descendant models of smaller sizes offline, and then select one of them to upgrade or downgrade the model size at run-time. However, *these models only provide a coarse-grained differentiation of resources, often incurring large accuracy losses (Figure 1(a)) and leaving considerably proportions of resource unused (Figure 1(b))*. An ideal scaling that fully uses the available resources requires a dauntingly large number of descendant models, which gives rise to two major challenges in practice.

Permission to make digital or hard copies of all or part of this work for personal or classroom use is granted without fee provided that copies are not made or distributed for profit or commercial advantage and that copies bear this notice and the full citation on the first page. Copyrights for components of this work owned by others than ACM must be honored. Abstracting with credit is permitted. To copy otherwise, or republish, to post on servers or to redistribute to lists, requires prior specific permission and/or a fee. Request permissions from permissions@acm.org.

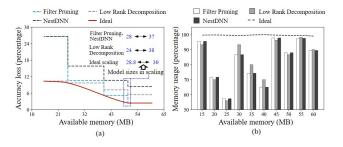


Figure 1: Accuracy losses and resource utilization of modelgrained scaling

Fast generation of descendant models. In structured pruning techniques such as filter pruning [30] and low rank decomposition [24], re-training of a descendant model takes most of its generation time. When handling large models and datasets, the re-training of one model takes hours to complete even using powerful GPU servers. The ideal scaling requires at least hundreds of models and the whole training process takes several months. The **first challenge**, therefore, is how to construct a large number (e.g. 1 million) of descendant models using a moderate amount of time such as a few hours.

Low overhead and high accuracy in model scaling. At run-time, massive descendant models also cause frequent model switches in scaling, and the page-in and page-out overheads of an entire model cause considerable energy consumptions. With large exploration space of model sizes, finding which model capable of maximizing inference accuracy under resource dynamics and latency constraint is not trivial. This is because two descendant models of the *same* size may have *different* inference accuracies. The **second challenge** now requires us to depart from the model-oriented view of scaling and investigate how to manage model scaling at a finer granularity.

In this paper, we present LegoDNN, a framework that is designed fundamentally based on the block structure (e.g. ResBlock in ResNet [13]) widely exists in DNNs of today's mobile vision systems. The key idea of LegoDNN is to introduce a **training environment** to represent the input and output channels of a block in a DNN. This environment enables the re-training of the block's descendant/compressed blocks independent of other parts of the DNN. At run-time, the environment supports the dynamic scaling of a DNN by just switching a part of descendant blocks in it and avoids re-training after model size changes. In doing so, LegoDNN addresses the limitations of existing model-grained techniques in both time-consuming model re-training and coarse-grained model scaling. In particular, the contributions of this paper are as follows:

- Fast generation of large scaling space via block re-training. LegoDNN proposes a novel block-level approach that extracts blocks from an entire DNN and re-trains their descendant blocks independent of the whole network. This allows the training to be completed fast by just generating a few blocks for a DNN, while the combination of these blocks brings massive options of descendant models.
- Fine-grained DNN scaling via block switching. LegoDNN employs a runtime scalar to select the optimal combination of blocks for maximum accuracy. Comparing to layer removing

techniques such as filter pruning, our approach only switches the blocks that do not exist in the new combination, thus providing online latency-accuracy trade-offs without re-training of the entire network and also reducing scaling overheads.

• Implementation and Evaluation. We design and develop TensorFlow applications, which visualize the inference process of LegoDNN and enhance the usability. We conduct exhausted evaluation against the state-of-the-art techniques, i.e. FLOP scaling, knowledge distillation and model compression, using 12 representative DNNs in both single and multi-DNN execution scenarios.

Summary of experimental results. (i) Extensible in terms of architecture. We fully implement LegoDNN on both smart phones (Huawei Mate20 X and Xiaomi 5S) and embedded devices (Raspberry Pi 4B and Jetson TX2). (ii) Efficient block training and scaling. We extensively compare LegoDNN to state-of-the-art techniques, and find that LegoDNN provides 1,296x to 279,936x more optional descendant models while using 24% of model generation time. Using these blocks, our approach achieves 31.74% increase in accuracy under the same resource budgets. LegoDNN also reduces runtime model switching energies by 71.07%. (iii) Multi-DNN scenario. We ensure that our system can trade-off and balance resources among multiple DNNs by testing LegoDNN under different loads and scheduling policies. (iv) Applicability to DNNs and model compression *techniques.* We demonstrate the applicability of our approach in seven categories of prevalent DNNs proposed in recent years [23]. We also integrate our approach with two data-independent model compression, three data-dependent techniques, and one quantized based solution.

2 MOTIVATION

In this section, we lay out several observations to understand the block structure in DNN scaling, and gain insights on the limitation of model-grained scaling.

Limitation 1: limited exploration of model choices. Traditional model-grained scaling techniques treat a DNN as a whole and transform it into several descendant models of different sparsities (model sizes), as shown in Figure 2's upper side. However, the large discrepancy among these models often results in insufficient usage of available resources at run-time.

Blocks in DNN. Thus, in order to achieve a better accuracylatency tradeoff in a finer granularity, a more detail DNN structure information, such as network block, must be transparent to the mobile vision system. Conceptually, a **block** *is one part of a network that represents its repeating pattern of layers*. In Figure 2's example, ResNet18 consists of 8 ResBlocks and the reductions of model sizes are much smaller in these descendant blocks. This means blockgrained scaling can make the selection space of model size two to *five orders of magnitude larger*. For instance, in three popular DNNs (VGG16 [36], YOLOv3 [45], and ResNet18 [13]), the block-grained scaling provides as much as 7,776 to 1,679,616 model sizes by just transforming the original blocks into 5 to 40 descendant blocks.

Research question 1: *How to enlarge the model exploration spaces through blocks?*

Limitation 2: Resource intensive and time consuming training. In existing model compression techniques [9, 24, 30], the retraining of a descendant model boosts its accuracy but takes most LegoDNN: Block-grained Scaling of Deep Neural Networks for Mobile Vision

ACM MobiCom '21, January 31-February 4, 2022, New Orleans, LA, USA

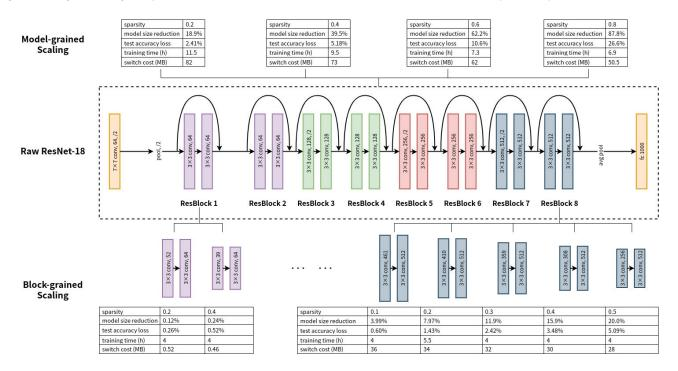


Figure 2: A motivation example to understand the block structure in DNN scaling

of its generation time. When handling large datasets such as ImageNet or COCO2017, the generation of a block takes several hours. Hence in terms of absolute number of descendant blocks, all these techniques provide limited choices.

Research question 2: *How to accelerate the training of blockgrain models?*

Limitation 3: Focus on off-line structure pruning. Given large search space of descendant models, an efficient scaling approach is required to quickly find the optimal combination of blocks under run-time resource dynamics. However, today's DNNs have various architectures and the blocks in a DNN consist of different layers, which have different *computational costs* and *memory footprints*. More interestingly, blocks at different layers of the network have *considerably different influences on accuracy*. Hence when downgrading/upgrading the model size, the scaling approach should first scale down/up a block that causes the smallest/largest accuracy losses per unit of model size reduction/increase.

Research question 3: how to optimally assemble descendant block on the fly?

3 DESIGN OF LEGODNN

To enable the block-grained DNN training and scaling, two basic research questions need to be answered in LegoDNN: 1) how to efficiently extract, train, and profile the descendant blocks of different DNNs (Section 3.2), and 2) in online scaling, how to find the optimal combination of these blocks and efficiently switch them (Section 3.3).

3.1 Overview

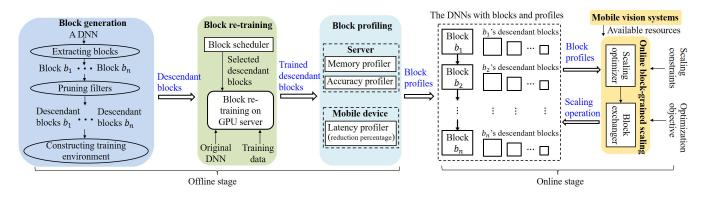
Figure 3 illustrates the architecture of LegoDNN, which is split into an offline stage and an online stage.

The offline stage consists of three phases: block generation, block re-training, and block profiling (Section 3.2). In the *block generation* phase, LegoDNN first exacts blocks from a DNN and applies pruning filter techniques to transform each block into a list of descendant blocks. It then constructs each block's *training environment*. In the following re-training, all its descendant blocks have the same training environment. That is, a descendant block's re-training is independent of other parts of the DNN and can be completed much faster than re-training a descendant model in existing approaches. This environment is important for the fast scaling of the DNN at run-time, because it allows LegoDNN to incorporate any of these descendant blocks into the network without extra operations.

In the *block re-training* phase, LegoDNN employs a *block scheduler* to manage the descendant blocks in the DNN with consideration of both the available memory and processing power in the GPU server. The scheduler aims to put as many blocks as possible in the memory and train them in parallel, while not delaying the training of these blocks due to the time-sharing of GPU cores. Each descendant block is re-trained using the standard SGD method, and learns from the original/uncompressed block (Section 3.2.1).

In the *block profiling* phase (Section 3.2.2), given a mobile vision system, a profile is generated for each block or descendant block including its inference accuracy, memory footprint, and inference latency. Note that in latency profiling, LegoDNN measures the *percentage* of reduced latency compared to that of the original block. This is because the latency of processing the same block also depends on the run-time system status, e.g. this latency increases

ACM MobiCom '21, January 31-February 4, 2022, New Orleans, LA, USA





when the system resource is saturated. The profile hence records the reduction percentage in order to be applicable to different system statuses.

The online stage consists of two modules: scaling optimizer and block exchanger (Section 3.3). The *scaling optimizer* continuously monitors the system status. Once any change of available resources is detected, the optimizer checks up all DNNs' profiles of descendant blocks, and finds the optimal combination of these DNNs that maximizes the inference accuracy under the processing latency constraints. Using the optimization results, the *block exchanger* identifies each DNN's part of descendant blocks that need to change and only exchange these blocks in DNN scaling.

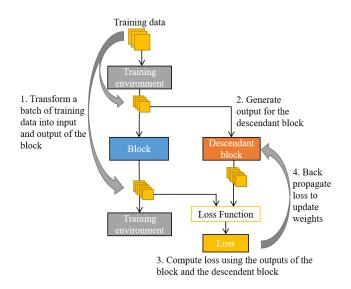


Figure 4: Process of re-training of a descendant block

3.2 Offline Block Generation and Profiling

3.2.1 Descendant Block Generation and Re-training.

Given a DNN, the blocks are identified such that these blocks take a majority of computations and memory footprints of the model. The identification process has two phases. The first phase iteratively gets the shallowest convolutional layer in the DNN, finds all the layers that depend on this layer, and selects these layers to form an *elementary* block. The second phase combines the *elementary* block to a pre-specified number of blocks. Typically, 5 to 10 blocks are sufficient to provide large scaling space (e.g. 1 million scaling options).

After block identification, the standard pruning filtering technique [30] is then applied to transform each block into a list of descendant blocks, each of them represents one sparsity (one compressed model size) of the original block. Hence in re-training, all descendant blocks have the same training environment and use the original block as the optimization target. Figure 4 illustrates the four re-training steps of a descendant block. At each iteration, step 1 transforms a mini-batch of training data into intermediate data (input and output) of the block. Step 2 uses the intermediate data to perform inference on the descendant block and generates its output. Step 3 computes the loss according to the outputs of the original block and the descendant block. Finally, step 4 back propagates the loss to update the parameters in the descendant block. The training can be completed quickly for two reasons. First, it only uses the block's intermediate data and avoids the unnecessary computations on other parts of the network. Second, the intermediate data at one iteration can be used to train multiple descendant blocks in parallel.

3.2.2 Block Profilers.

The *memory profiler* directly obtains a block's memory footprint according to its model size. In contrast, obtaining a descendant block's accuracy is not trivial since, in practice, the block may combine with other blocks of different sizes. In DNNs of different model sizes, this block may incur different accuracy losses compared to the original block. For such an issue, the *accuracy profiler* considers *k* representative model sparsities/sizes in the profiling of each descendant block and calculate the block $b_{i,j}$'s accuracy loss $\mathcal{A}_{i,j}$ as the average accuracy loss of these *k* profiles.

The *latency profiler* predicts the **percentage of latency reduction** for each descendant block. This prediction approach is inspired by one key intuition: *a block's processing latency is proportional to its block size, namely its number of parameters.* Empirical evaluation shows that under different performance interferences, each descendant block has very similar percentages of latency reductions (the difference is less than 5%). Let s_i and $s_{i,j}$ be the block sizes of block b_i and its descendant block $b_{i,j}$, the percentage of latency reduction $b_{i,j}$ is calculated as $\mathcal{T}_{i,j} = \frac{s_{i,j}}{s_i}$. Using $\mathcal{T}_{i,j}$, $b_{i,j}$'s latency can be computed at run-time using two steps. The first step obtains the latency of descendant block $b_{i,v}$ that is currently used by the DNN in the system. This latency represents the system status and the original block b_i 's latency can be estimated as $t_i = \frac{b_{i,v}}{1 - \mathcal{T}_{i,v}}$. The second step then calculates $b_{i,j}$'s latency as $t_{i,j} = t_i \cdot (1 - \mathcal{T}_{i,j})$. Note that the profiler can be streamlined (e.g. constructing a regression model) over time as we collect more relationship information between blocks' sizes and their percentages of latency reduction.

3.3 Online Block-grained Scaling

3.3.1 Scaling Optimizer.

Single-DNN Optimization At run-time, the scaling optimizer finds the optimal combination of (descendant) blocks for a DNN. The optimization objective is to maximize the DNN's inference accuracy (i.e. minimizing its accuracy loss) under four constraints. Equation 1 defines the optimization objective o_k for the *k*th scaling $(k \ge 1)$.

$$\begin{split} o_{k} &= \min_{\mathcal{B}} \sum_{i=1}^{n} \sum_{j=0}^{n_{i}} \mathcal{A}_{i,j} \cdot \mathcal{B}_{i,j}^{(k)} \\ s.t. \\ &\sum_{i=1}^{n} \sum_{j=0}^{n_{i}} t_{i,j} \cdot \mathcal{B}_{i,j}^{(k)} \leq t^{max} \\ s^{base} - \sum_{i=1}^{n} \sum_{j=0}^{n_{i}} \mathcal{S}_{i,j} \cdot \mathcal{B}_{i,j}^{(k)} \leq s^{max} \\ &\sum_{j=0}^{n_{i}} \mathcal{B}_{i,j}^{(k)} = 1, \mathcal{B}_{i,j}^{(k)} \in \{0,1\} \end{split}$$
(1)

- The decision variable $\mathcal{B}_{i,j}^{(k)}$ for a descendant block is either 0 (not selected) or 1 (selected).
- The total processing latencies $\sum_{i=1}^{n} \sum_{j=0}^{n_i} t_{i,j} \cdot \mathcal{B}_{i,j}^{(k)}$ of the *n* selected descendant blocks should be smaller than t^{max} in order to meet the latency constraint.
- Let s^{base} be the model size before scaling. The total decreased model size (or the minus of increased model size) in the *n* blocks is calculated as: $\sum_{i=1}^{n} \sum_{j=0}^{n_i} S_{i,j} \cdot \mathcal{B}_{i,j}^{(k)}$. This constraint requires that after scaling, the model size should be smaller than s^{max} in order to run the model in the available memory.
- The block-grained scaling maintains the layer structure of the DNN, and only selects one from each block's descendant blocks. The final constraint states that there only allows one descendant block to be selected for each block: ∀ 1 ≤ i ≤ n, ∑_{i=0}^{n_i} B_{i,i}^(k) = 1.

The optimizer can also address the optimization problem of minimizing latency under the accuracy constraint [46], by just changing the optimization objective as maximizing the latency reductions: $o_k = \max_{\mathcal{B}} \sum_{i=1}^n \sum_{j=0}^{n_i} \mathcal{T}_{i,j} \cdot \mathcal{B}_{i,j}^{(k)}$.

Multi-DNN optimization. When considering m DNNs (m > 1), the optimization objective can be extended as:

$$o_k = \min \sum_{a=1}^m \sum_{i=1}^n \sum_{j=0}^{n_i} \mathcal{A}_{i,j}^{(a)} \cdot \mathcal{B}_{i,j}^{(a,k)}$$
(2)

where $\mathcal{R}_{i,j}^{(a)}$ represents the accuracy loss of block $b_{i,j}$ in the *a*th DNN, and $\mathcal{B}_{i,j}^{(a,k)}$ denotes whether this block is selected in the *k*th scaling. In Equation 2, each DNN (i.e. a vision task) has a user-specified latency constraint and its own memory footprint. In optimization, the summarized memory footprints of all *m* DNNs follow the memory constraint on the mobile device.

The optimization addressed here can be seen as a Integer Linear Programming (ILP) problem because its decision variable $\mathcal{B}_{i,j}^{(k)}$ can only be 0 or 1. We solve this ILP problem using two phases. Phase 1 relaxes the integer constraint of ILP and transforms it into a linear programming (LP) problem p^* that can be quickly solved. Phase 2 employs the branch and bound method to recursively search the optimal solution of ILP with polynomial time complexity. The basic idea of this method is to construct a tree that uses p^* 's optimal solution q^* as the root node, and recursively traverses its branch nodes until the optimal solution of ILP is found. We also add an early stopping threshold σ such that the search process is completed if the found optimal solution is close enough to the actual optimal solution. Specifically, for each branch node, the method first rounds down its corresponding solution q to get a feasible solution. Let *o^{opt}* be the minimal objective value of all feasible solutions in the traversed branch nodes and *o^{remain}* be the the optimal objective value of the remaining solutions. The search process completes if $o^{opt} - o^{remain} < \sigma$; otherwise, solution q is splitted into two solutions (namely two new branch nodes), and the method recursively traverses these nodes.

3.3.2 Block Exchanger.

Our block exchanger is designed to reduce high scaling overheads in existing DNN scaling techniques. First, most of scaling techniques such as *filter pruning* and *low rank decomposition* directly replace the entire DNN to a smaller or larger one, thus may incur large I/O overheads. NestDNN partially solves this problem by designing a nested structure of descendant model and decreasing the amounts of exchanged pages in model scaling [9]. However, it incurs two extra overheads: (1) the generation of this heavy nested model takes 50% to 200% longer training time than the standard filter pruning technique [30]; (2) when some pages are loaded into memory, new layers needs to be constructed using model weights and APIs of deep learning libraries. These operations consume extra resources and time in scaling.

In contrast, our block exchanger provides a lightweight scaling scheme with twofold meanings. First, it only needs to exchange some blocks rather than the whole network, thus saving page-in and page-out overheads like NestDNN. Second, the newly added blocks can be directly combined into the model without extra operations. This is because in scaling, LegoDNN only exchanges a descendant block to another descendant block belonging to the same original block. In re-training, LegoDNN maintains the same training environment (input and output channels) for both descendant blocks, thereby allowing the switch of them without extra overheads.

4 EVALUATION

In this section, we test full implementation on top of PyTorch [2] with an extensive set of evaluations.

4.1 Experimental Setup

Testbeds. We choose four different mobile and embedded platforms imposing different architectural features to showcase the cross-platform nature of LegoDNN when it comes to hardware. We use Huawei Mate20 X, with 8 2.6GHz ARM-based cores and 8 GB memory; Xiaomi 5S Plus with 4 2.35GHz cores (Qualcomm Kryo CPU) and 4 GB memory; Raspberry Pi 4B with 4 1.5GHz Cortex-A72 cores (ARM v8) and 4 GB memory; and Jetson TX2 with 256-core NVIDIA Pascal GPU and 8 GB memory. The first two devices run Android 10.0 and the last two device runs Linux Ubuntu 18.04 LTS.

DNN models and datasets, and applications. To evaluate LegoDNN's generalization capability on different vision tasks, we selected two most important applications in mobile vision systems.

- Generic-category image recognition. This type of vision tasks aims to recognize the generic category of an image. Without loss of generality, we select two popular DNN models (VGG16 [36] and ResNet18 [13]) and image recognition datasets (Cifar-10 [1] and ImageNet2012 [26]). Cifar-10 and ImageNet2012 contain 60k and 1.28 million images and 10 and 1000 image categories, respectively, representing an easy and difficult vision tasks correspondingly. In image recognition, the inference accuracy is measured by *top-1 classification accuracy* on the test set (10k and 50k test images in Cifar-10 and ImageNet2012 respectively).
- **Real-time object detection and video analytic**. This type of vision tasks aims to detect objects in real-time with fast processing time while maintaining a required level of accuracy. We select the most commonly used model (YOLOv3 [45]) and a large-scale dataset (COCO2017 [35]). COCO2017 contains 0.33 million images, 1.5 million objects, and 80 categories. In object detection, the inference accuracy is measured by *mean average precision (mAP)*, which is a standard metric associated Microsoft COCO challenge. mAP@0.5 is used here to measure mAP over Intersection over Union (IoU) threshold 0.5.

Multi-DNN scenarios. We consider three different scenarios with different constraints on latency and accuracy: maximum accuracy, minimum latency, and balanced latency and accuracy. Each scenario includes a mix of different DNN models, which represent mobile vision systems that execute different image recognition and object detection tasks. To test LegoDNN's adaptability to different loads, we consider three ranges of concurrently running applications: a small load of 1-6 applications, a medium load of 2-8 applications, and a large load of 3-10 applications.

Compared baselines. We implement and compare four stateof-the art model-grained scaling techniques from the literature: (i) *Filter pruning* identifies and removes filters and feature maps with small impacts on model accuracy [30]. (ii) *NestDNN* improves this technique by judging a filter as important if its extracted feature maps can differentiate images of different classes [9]. (iii) *Low rank* ns a DNN to a compressed model by

decomposition [24] transforms a DNN to a compressed model by ranking kernel tensors using Variational Bayesian Matrix Fatorization (VBMF) and decomposing tensors using Tucker. (iv) Finally, *knowledge distillation* [55] employs the teacher model to generate feature maps that preserve information of training samples, and use these maps to training multiple descendant models.

We also compare LegoDNN with another category of techniques that dynamically scale FLOPs at run-time to trade off inference accuracy and latency: (i) *MSDNet* [18] and Hardware-Aware Progressive Inference (HAPI) [28] are designed for progressive inference. They contain several points that allow the early exist of inference when simple samples are correctly classified. (ii) *BlockDrop* [60] and *ConvNet-AIG* [56] represent block-skipping solutions that dynamically skip irrelevant convolutional layers or blocks to reduce FLOPs. (iii) *CGNet* [17] is a channel gating approach that dynamically identifies the parts of a DNN with negligible impacts on classification accuracy and skips these parts in inference.

4.2 Evaluation of LegoDNN Components

4.2.1 Evaluation of Offline Model/Block Generation.

This section's evaluation compares the model/block generation time of LegoDNN and four model-grained techniques. In the baseline approaches, the re-training of descendant models takes most of the generation time. In our approach, the generation time includes the generation, re-training, profiling time of descendant blocks. For each DNN model, we generate five descendant models in the baseline approaches and five descendant blocks for each block in LegoDNN. To make our comparisons fair, the re-training of each descendant model or block using the same training data, hyperparameter settings (the maximal epoch is 20), and platform (a GPU server with 48-GB Quadro RTX 8000 Graphics Card). Table 1 lists the comparison results of five approaches. We can see that LegoDNN uses the shortest generation time in all cases because its re-training of descendant blocks completes much faster than re-training descendant models in the baseline approaches. In this evaluation, VGG16, YOLOv3, and ResNet18 have 5, 5, and 8 blocks, respectively. By just generating five descendant blocks for each block, LegoDNN provides 7,776 optional models for VGG16 and YOLOv3, and 1,679,616 models for ResNet18. In contrast, the baseline approaches provide 6 optional model and they take at least several years to generate the same number of optional models with LegoDNN.

We note that with limited GPU memories, the applied scheduling policy also influences re-training time. We tested three policies: smallest block first, largest block first, and random order. The evaluation results show for VGG16, ResNet18, and YOLOv3, the training time in the second policy is 8.89, 2.07, and 6.14 times longer than that of the other policies. This is because training large blocks first reduces the number of concurrent training blocks and hence cannot adequately use computational resources in the GPU server.

4.2.2 Evaluation of Accuracy/Latency Tradeoff.

This section's evaluation considers two runtime overheads that determine inference latency in mobile vision systems: available memory and computation complexity in terms of FLOPs [62], and compares different techniques under the same latency constraints. LegoDNN: Block-grained Scaling of Deep Neural Networks for Mobile Vision

ACM MobiCom '21, January 31-February 4, 2022, New Orleans, LA, USA

 Table 1: Benefit of LegoDNN on reducing model generation time (hour).

Technique	VGG16	ResNet18	YOLOv3
Filter pruning	0.53	35	14
NestDNN	0.95	53	34
Low rank	0.53	41	13
decomposition	0.55	11	15
Knowledge	0.32	37	10.53
distillation	0.52	57	10.55
LegoDNN	0.21	8.6	5

Comparison to model-grained scaling. In this evaluation, a DNN runs under different levels of memory availability, ranging from sufficient to stringent [27, 40]. The available memory is set according to an empirical study of 211 popular DL-based Android applications, which shows that a DNN usually occupies a few to dozens of MBs of memory resources in its execution [62]. Figure 5 illustrates the comparison between LegoDNN and baseline approaches across different DNNs and platforms. In LegoDNN, the stopping threshold is set to 0.005 and all scaling decisions are made within 1 second. We have two key observations from the result.

First, LegoDNN consistently achieves higher accuracies than baseline approaches at every available resource. On average, LegoDNN increases accuracy by 31.74%. The result indicates that our blockgrained scaling is able to deliver state-of-the-art inference accuracy under a given memory budget. This is because achieves the largest memory utilizations in all cases (increasing utilization by 68.77% in average), thus being able to use the largest model to increase inference accuracy.

Second, we observe that when the available memory becomes smaller, LegoDNN achieves more improvement in inference accuracy. On average, it achieves 52.66% higher accuracy when the available memory is smaller than 30MB. This is because the blockgrained scaler in LegoDNN is able to find the blocks having the largest influence on accuracy while first scaling down less important blocks. Small descendant models in LegoDNN hence benefit from these important blocks while other baseline models do not.

Comparison to FLOP scaling techniques. When considering time-sharing processors, scaling FLOPs provides another trade-off between inference latency and accuracy [17, 18, 56, 60]. Progressive inference techniques (MSDNet and HAPI) rely on specially designed DNNs. When comparing to them, our approach uses MobileNetv2 [47] as the original DNN because it has similar FLOPs to the compared DNNs. ResNet56 [13] is used to test block-skipping (BlockDrop and ConvNet-AIG) and channel gating (CGNet) techniques, and our approach also uses it as the original DNN.

Figure 6 displays the comparison results on Cifar-100. We can see that our approach consistently achieves the highest accuracy when using the same FLOPs. This is because all FLOP scaling techniques skips parts of a DNN in inference and these parts may have large impact on accuracy. In contrast, LegoDNN reduces FLOPs by replacing large blocks with smaller ones, which can be viewed as an approximation of the large blocks and thus provide higher accuracies. To support this claim, we demonstrate the per-block analysis of our approach when it is applied to ResNet56 and MobileNetv2 (the two original models used here). Figure 7 shows the accuracy loss of each block under six model sparsities. We can see that even the blocks with the highest sparsity still have much smaller accuracy losses than those of FLOP scaling techniques (Figure 6).

4.2.3 Evaluation of Scaling Optimization and Model Exchange.

This section's evaluation evaluate its two online scaling modules: scaling optimizer and model exchanger.

Overheads and effectiveness of scaling optimization. The optimization processing is controlled by the stopping threshold σ . This evaluation tests 6 values of σ ranging from $5e^{-6}$ to $1e^{-2}$ on Raspberry Pi. For each value, 500 cases are tested and each case corresponds to the optimization of 10 DNNs of different latency and memory constraints. The results show the optimization time ranges from 0.35 seconds to 0.20 seconds, and energy consumption ranges from 2.45 to 1.58 J on Raspberry Pi. This indicates a larger threshold needs smaller overheads, but it still achieves good optimization result: the difference to the optimal solution ranges from $3.97e^{-9}$ to $3.7e^{-4}$.

Overheads of model exchanger. Another key metric of scaling is the energy consumption cased by model switching when the available resource changes. Figure 8 shows the comparison results of the four approaches (the descendant models in filter puning and knowledge distillation have the same sizes) across three DNN models and three platforms. We used UNI-T UT658 power monitor to measure the energy consumptions. As expected, energy consumed by switching the entire models in filter pruning and low rank decomposition is the largest. When considering all models and platforms, the page in and page out sizes are 3256.2 MB and 2799.8 MB in filter pruning and low rank decomposition respectively. In contrast, these sizes are 659.8 MB and 602 MB in NestDNN and LegoDNN respectively. Compared to NestDNN, our approach still achieves much smaller energy consumptions because it needs no extra operations to change a model size. The lightweight scheme in LegoDNN becomes more prominent when frequent scalings happen in resource and battery constrained mobile devices. Overall, LegoDNN can save 100 to 1k J energy consumptions for every 2,000 model switches, and reduces scaling energies by 78.42% on average on two smart phones, by 56.38% on average on the embedded system, and by 71.07% overall.

4.3 Evaluation of Multi-DNN Scenario

In this section, we evaluate multi-DNN scenarios on two real mobile devices: a CPU-based smart phone (Xiaomi 5S) and a GPU-based embedded device (Jetson TX2). Figure 9 displays an example of TensorFlow Lite application [3] on Xiaomi 5S. In a multi-DNN scenario, an application's available resource decreases when more co-running applications exist (that is, from Figure 9(a)'s 1 application to Figure 9(c)'s 4 concurrent applications). LegoDNN provides a block-level scaling by just switching 3 blocks, thus still maintaining accurate models (high prediction confidences) with tighter resources.

In the following experiments, we developed a benchmark that runs a mix of DNN-driven vision tasks on Xiaomi 5S (using Android

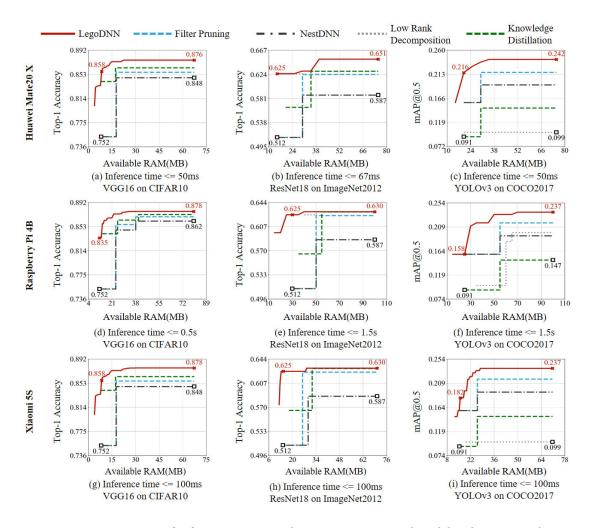
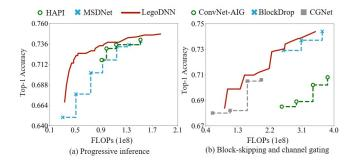


Figure 5: Comparison of inference accuracies between LegoDNN and model scaling approaches



0.004 0.02 oss loss 0.003 0.019 Accuracy] Accuracy 0.012 0.0019 Op-1 [op-] 0.002 0.2 03 0.1 0.2 0.4 Block Sparsity Block Sparsity (a) Per-block analysis of ResNet56 (b) Per-block analysis of MobileNetv2

Figure 7: Per-block analysis of LegoDNN

Figure 6: Comparison of inference accuracies between LegoDNN and FLOP scaling approaches

benchmark also allows the setting of the minimum and maximum numbers of concurrent application (e.g. 1 to 3 applications).

4.3.1 Performance under Three Constraint Scenarios.

We first compare LegoDNN and the baseline approaches in the maximum accuracy and minimum latency scenarios. In the maximum accuracy scenario, all approaches have the same latency

Debug Bridge (ADB)) or Jeston TX2. At each 20 seconds of a 1,800second test period, the benchmark creates a new application or kills a running application with certain probabilities (0.6 in this evaluation). This application is randomly selected from VGG16, ResNet18, and YOLOv3 following the settings of the previous section. This

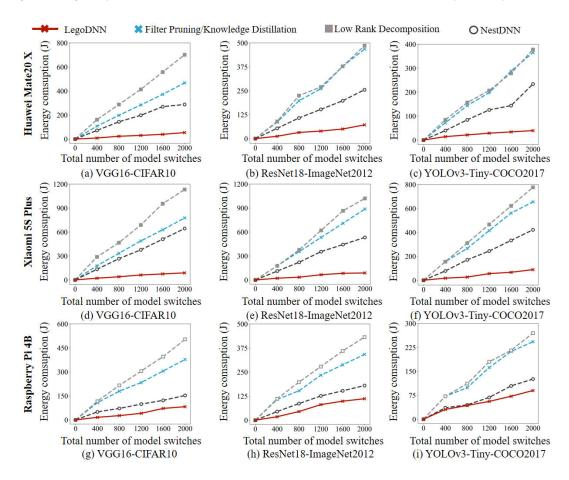


Figure 8: Comparison of energy consumptions in model scaling

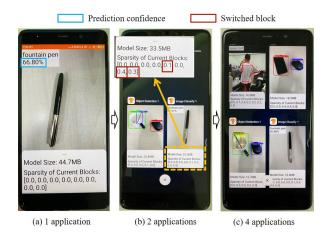


Figure 9: An example TensorFlow application

constraints: 2 seconds for Xiaomi 5S and 100 milliseconds for Jetson TX2. In the minimal latency scenario, all approaches have the same accuracy constraints: the top-1 accuracies are 0.87 for VGG17, 0.685 for ResNet18, and the mAP is 0.27 for YOLOv3. The number of

concurrent applications ranges from 3 to 5 on Xiaomi 5S and ranges from 7 to 10 on Jetson TX2. We repeat each test 10 times and report the average inference latency or accuracy. Note that image recognition and object detection applications have different accuracy metrics, we thus use *the percentage of loss in the average accuracy* of mixed applications, when comparing the evaluated approach against the accuracy of the original DNN model.

Figure 10 shows the comparison result. We can see when more and more concurrent applications run in the system (after test starts for 50 seconds), LegoDNN achieves considerable performance improvements against baseline approaches by delivering either lower latencies (minimal latency scenario) or smaller accuracy losses (maximum accuracy scenario). Overall, our approach achieves 21.62% reductions (at most 2x) in latency and 69.71% reductions in accuracy losses. Figure 11 further shows the comparison results of the balanced latency and accuracy scenario on Xiaomi 5S. Without any system constraints given, LegoDNN simultaneously achieves lower latencies and smaller accuracy losses compared to the baseline approaches. We have achieved consistent results on Jetson TX2.

4.3.2 Performance under Different Loads.

--- Filter Pruning --- Low Rank Decomposition --- NestDNN --- Knowledge Distillation - LegoDNN

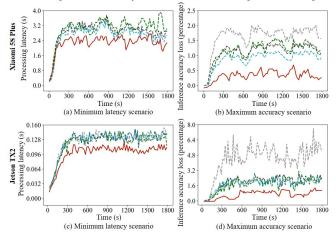


Figure 10: Performance comparison under maximum accuracy and minimum latency scenarios

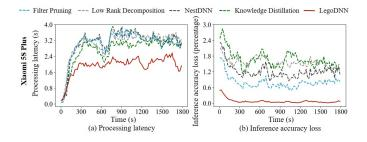


Figure 11: Performance comparison under the balanced latency and accuracy scenario

We extended the above evaluation by testing three different loads that represent small, medium, and large numbers of concurrent applications in mobile vision systems. Figure 12 displays the comparison results in terms of the distributions of latencies and accuracy losses in the five approaches (using box plots). We can see that under different loads, LegoDNN still archives the lowest latencies and accuracy losses in all cases. On each platform, LegoDNN gains more performance improvements under larger loads. This means our approach performs better when systems are under heavy loads and their resources are saturated.

5 DISCUSSIONS

Applicability of LegoDNN to DNNs. LegoDNN represents the first framework that supports block-grained scaling of DNNs for mobile vision systems. LegoDNN can be generalized to support most of state-of-the-art DNNs [23] of seven categories. We implemented and tested typical DNNs in each category: (1) spatial exploitation (VGG16 [36]); (2) depth (ResNet152 [13]); (3) multi-path (ResNet152 [13]); (4) width (InceptionV3 [50], ResNeXt29(2x64d) [61], and WideResNet [64]); (5) feature map exploitation (SENet18 [16]); (6) attention (CBAM and ResNet18 [58], Residual Attention Network (RAN) [57]); and (7) lightweight DNN (MobileNetV2 whose

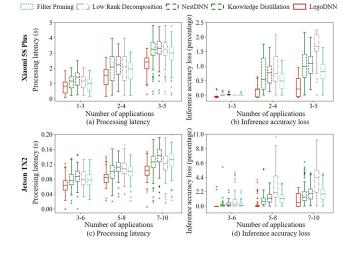


Figure 12: Comparison of latency and accuracy under different loads

width multiplier is 1.0 and MobileNetV2 whose width multiplier is 2.0 [47]). Figure 13 illustrates the comparison results between LegoDNN and the four baseline scaling techniques (NestDNN is inapplicable to complicated DNNs such as InceptionV3 and RAN) under the same latency constraints and using the Cifar-100 dataset. The results show that our approach consistently delivers higher inference accuracies for all 9 DNNs. Among all model-grained scaling techniques, knowledge distillation achieves the highest accuracies for most of the DNNs (the only exception is Inceptionv3). This means our approach can be integrated with knowledge distillation to further increase accuracies of descendant blocks. We also note that LegoDNN is inapplicable when any filter in a DNN cannot be pruned. In the extreme case, each group convolution of the DNN only has one channel input, one map, and one filter that cannot be removed.

Discussion of other model compression techniques. We implemented our approach using two types of model compression techniques: (1) *data-independent* techniques: filter pruning [30] and Filter Pruning via Geometric Median (FPGM) [14] that directly calculate the filters' importance and remove unimportant ones; (2) *data-dependent* techniques: TaylorFOWeight [41], High-Rank Feature Map (HRank) [34], and Provable Filter Pruning (PFP) [32]) that calculate the filters' importance based on training samples. By testing ResNet18 and WideResNet as examples, Figure 14 shows that all techniques achieves similar accuracies under different available memories. This is because although these techniques generate descendant blocks of different architectures, the blocks learn from the same original block in LegoDNN and hence have similar accuracies.

In addition, we integrated our approach with a quantization technique [49], which can considerably reduce model sizes but not necessarily reduce processing latency. In production mobile vision systems, quantization is usually used together with filter pruning techniques. The evaluation results in Figure 15(a) show the basic quantization technique transforms a DNN into several compressed models. When combining this technique with LegoDNN (Figure

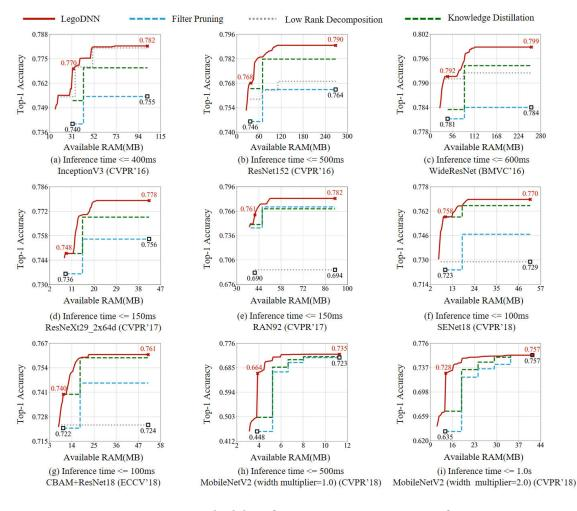


Figure 13: Applicability of LegoDNN to seven categories of DNNs

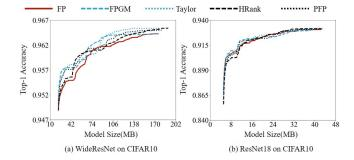


Figure 14: Implementation of LegoDNN using 5 model compression techniques

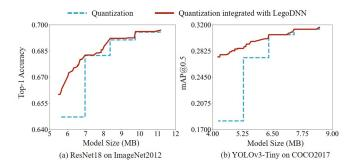


Figure 15: Integration of LegoDNN with a quantization technique

6 RELATED WORK

There has been several recent works seeking to improve the performance of mobile vision applications at different stages of an inference job, including filtering of input data [5, 6, 19, 21, 65], early exit of an inference task using intermediate output results [29, 53,

15(b)), a large number of optional models are provided to enable fine-grained trade-offs between memory usage and accuracy.

54], edge caching of inference results [6-8], and model segmentation [22, 25, 31, 38, 39, 67].

Model-grained DNN scaling. Applying structured pruning techniques to trade off latency and model accuracy has been a hot topic in mobile vision systems [12, 31, 43, 44, 63] and related communities (e.g. causal speech enhancement [66]). Existing scaling techniques [9, 24, 30]) generate a limited number of descendant models due to the long model re-training time. At run-time, they dynamically select one of them according to the available resources. However, the large gaps among these models may incur large performance degradations or accuracy losses.

Scheduling of multiple DNNs. Modern mobile vision systems also need to schedule the execution of multiple DNNs to optimize their latency, accuracy or energy [4, 9, 11, 20, 40, 42]. The proposed approach is not intended to replace, but rather complement the existing scheduling techniques: LegoDNN supports a block-grained trade-off between latency and accuracy and thus provides more options of model sizes in scheduling.

Relationship to device-specific DNN generation and search. Some recent techniques study the automatic generation of optimal DNNs for the underlying mobile devices [51, 68], or searching the optimal DNN for specific devices [21, 37] or images [52]. These techniques pre-generate DNN models according to the features of specific devices. In contrast, LegoDNN needs no prior knowledge when generating descendant blocks, and dynamically combines these blocks to adapt to the available device resources at run-time.

7 CONCLUSION

This paper presents the design, implementation and evaluation of LegoDNN, a framework that enables block-grained scaling of DNNs for mobile vision systems. Our approach can provide large exploration space of model size for a DNN by compressing its blocks offline, while optimally combining these blocks to provide high accuracy and low overheads at run-time. Extensive evaluation on complex scenarios against model compression and FLOP scaling algorithms prove the efficacy and practicality of LegoDNN. Our future work will explore the re-training of descendant blocks in the federated learning framework. Such re-training allows a descendant block to learn from multiple participants' DNNs to increase its accuracy and generalization.

ACKNOWLEDGMENTS

This work has been supported by the National Key Research and Development Plan of China (No. 2018YFB1003701), and the National Natural Science Foundation of China (No. 61872337). Corresponding author: Chi Harold Liu.

REFERENCES

- [1] Cifar-10 database. http://yann.lecun.com/exdb/mnist/.
- [2] Pytorch. https://pytorch.org/.
- [3] Martín Abadi, Paul Barham, Jianmin Chen, Zhifeng Chen, Andy Davis, Jeffrey Dean, Matthieu Devin, Sanjay Ghemawat, Geoffrey Irving, Michael Isard, et al. Tensorflow: A system for large-scale machine learning. In OSDI'16, pages 265–283. USENIX, 2016.
- [4] Soroush Bateni and Cong Liu. Neuos: A latency-predictable multi-dimensional optimization framework for dnn-driven autonomous systems. In USENIX'20, pages 371–385, 2020.
- [5] Christopher Canel, Thomas Kim, Giulio Zhou, Conglong Li, Hyeontaek Lim, David G Andersen, and SR Dulloor. Picking interesting frames in streaming

video. In SysML'18, volume 1, pages 1-3, 2018.

- [6] Tiffany Yu-Han Chen, Lenin Ravindranath, Shuo Deng, Paramvir Bahl, and Hari Balakrishnan. Glimpse: Continuous, real-time object recognition on mobile devices. In SenSys'15, pages 155–168, 2015.
- [7] U. Drolia, K. Guo, J. Tan, R. Gandhi, and P. Narasimhan. Cachier: Edge-caching for recognition applications. In *ICDCS*'17, pages 276–286, 2017.
- [8] Utsav Drolia, Katherine Guo, and Priya Narasimhan. Precog: Prefetching for image recognition applications at the edge. In SEC'17, New York, NY, USA, 2017. Association for Computing Machinery.
- [9] Biyi Fang, Xiao Zeng, and Mi Zhang. Nestdnn: Resource-aware multi-tenant on-device deep learning for continuous mobile vision. In *MobiCom'18*, pages 115–127, New York, NY, USA, 2018. Association for Computing Machinery.
- [10] Rui Han, Chi Harold Liu, Shilin Li, Lydia Y Chen, Guoren Wang, Jian Tang, and Jieping Ye. Slimml: Removing non-critical input data in large-scale iterative machine learning. *IEEE Transactions on Knowledge and Data Engineering*, 33(5):2223-2236, 2021.
- [11] Seungyeop Han, Haichen Shen, Matthai Philipose, Sharad Agarwal, Alec Wolman, and Arvind Krishnamurthy. Mcdnn: An approximation-based execution framework for deep stream processing under resource constraints. In *MobiSys'16*, pages 123–136, 2016.
- [12] Song Han, Huizi Mao, and William J Dally. Deep compression: Compressing deep neural networks with pruning, trained quantization and huffman coding. In *ICLR*'16, pages 1–14, 2015.
- [13] Kaiming He, Xiangyu Zhang, Shaoqing Ren, and Jian Sun. Deep residual learning for image recognition. In CVPR'16, pages 770–778. IEEE Computer Society, 2016.
- [14] Yang He, Ping Liu, Ziwei Wang, Zhilan Hu, and Yi Yang. Filter pruning via geometric median for deep convolutional neural networks acceleration. In *CVPR'19*, pages 4340–4349, 2019.
- [15] Andrew G Howard, Menglong Zhu, Bo Chen, Dmitry Kalenichenko, Weijun Wang, Tobias Weyand, Marco Andreetto, and Hartwig Adam. Mobilenets: Efficient convolutional neural networks for mobile vision applications. arXiv preprint arXiv:1704.04861, 2017.
- [16] Jie Hu, Li Shen, Samuel Albanie, Gang Sun, and Enhua Wu. Squeeze-andexcitation networks. *IEEE Trans. Pattern Anal. Mach. Intell.*, 42(8):2011–2023, 2020.
- [17] Weizhe Hua, Yuan Zhou, Christopher De Sa, Zhiru Zhang, and G Edward Suh. Channel gating neural networks. arXiv preprint arXiv:1805.12549, 2018.
- [18] Gao Huang, Danlu Chen, Tianhong Li, Felix Wu, Laurens Van Der Maaten, and Kilian Q Weinberger. Multi-scale dense convolutional networks for efficient prediction. arXiv preprint arXiv:1703.09844, 2, 2017.
- [19] Samvit Jain, Xun Zhang, Yuhao Zhou, Ganesh Ananthanarayanan, Junchen Jiang, Yuanchao Shu, and Joseph Gonzalez. Rexcam: Resource-efficient, cross-camera video analytics at scale. arXiv preprint arXiv:1811.01268, 2018.
- [20] Angela H Jiang, Daniel L-K Wong, Christopher Canel, Lilia Tang, Ishan Misra, Michael Kaminsky, Michael A Kozuch, Padmanabhan Pillai, David G Andersen, and Gregory R Ganger. Mainstream: Dynamic stem-sharing for multi-tenant video processing. In USENIX ATC'18, pages 29–42, 2018.
- [21] Daniel Kang, John Emmons, Firas Abuzaid, Peter Bailis, and Matei Zaharia. Noscope: Optimizing neural network queries over video at scale. VLDB'17, 10(11), 2017.
- [22] Yiping Kang, Johann Hauswald, Cao Gao, Austin Rovinski, Trevor Mudge, Jason Mars, and Lingjia Tang. Neurosurgeon: Collaborative intelligence between the cloud and mobile edge. ACM SIGARCH Computer Architecture News, 45(1):615– 629, 2017.
- [23] Asifullah Khan, Anabia Sohail, Umme Zahoora, and Aqsa Saeed Qureshi. A survey of the recent architectures of deep convolutional neural networks. Artificial Intelligence Review, 53(8):5455–5516, 2020.
- [24] Yong-Deok Kim, Eunhyeok Park, Sungjoo Yoo, Taelim Choi, Lu Yang, and Dongjun Shin. Compression of deep convolutional neural networks for fast and low power mobile applications. In *ICLR*'16, 2015.
- [25] Jong Hwan Ko, Taesik Na, Mohammad Faisal Amir, and Saibal Mukhopadhyay. Edge-host partitioning of deep neural networks with feature space encoding for resource-constrained internet-of-things platforms. In AVSS'18, pages 1–6. IEEE, 2018.
- [26] Alex Krizhevsky, Ilya Sutskever, and Geoffrey E Hinton. Imagenet classification with deep convolutional neural networks. In NIPS'12, pages 1097–1105, 2012.
- [27] Nicholas D Lane, Sourav Bhattacharya, Akhil Mathur, Petko Georgiev, Claudio Forlivesi, and Fahim Kawsar. Squeezing deep learning into mobile and embedded devices. *IEEE Pervasive Computing*, 16(3):82–88, 2017.
- [28] Stefanos Laskaridis, Stylianos I Venieris, Hyeji Kim, and Nicholas D Lane. Hapi: hardware-aware progressive inference. In *ICCAD*'20, pages 1–9. IEEE, 2020.
- [29] En Li, Zhi Zhou, and Xu Chen. Edge intelligence: On-demand deep learning model co-inference with device-edge synergy. In *MECOMM'18*, MECOMM'18, pages 31–36, New York, NY, USA, 2018. Association for Computing Machinery.
- [30] Hao Li, Asim Kadav, Igor Durdanovic, Hanan Samet, and Hans Peter Graf. Pruning filters for efficient convnets. In *ICLR*'17, 2016.
- [31] Hongshan Li, Chenghao Hu, Jingyan Jiang, Zhi Wang, Yonggang Wen, and Wenwu Zhu. Jalad: Joint accuracy-and latency-aware deep structure decoupling

LegoDNN: Block-grained Scaling of Deep Neural Networks for Mobile Vision

ACM MobiCom '21, January 31-February 4, 2022, New Orleans, LA, USA

for edge-cloud execution. In ICPADS'18, pages 671-678. IEEE, 2018.

- [32] Lucas Liebenwein, Cenk Baykal, Harry Lang, Dan Feldman, and Daniela Rus. Provable filter pruning for efficient neural networks. arXiv preprint arXiv:1911.07412, 2019.
- [33] Robert LiKamWa and Lin Zhong. Starfish: Efficient concurrency support for computer vision applications. In *MobiSys*'15, pages 213–226, 2015.
- [34] Mingbao Lin, Rongrong Ji, Yan Wang, Yichen Zhang, Baochang Zhang, Yonghong Tian, and Ling Shao. Hrank: Filter pruning using high-rank feature map. In *CVPR'20*, pages 1529–1538, 2020.
- [35] Tsung-Yi Lin, Michael Maire, Serge Belongie, James Hays, Pietro Perona, Deva Ramanan, Piotr Dollár, and C. Lawrence Zitnick. Microsoft coco: Common objects in context. In David Fleet, Tomas Pajdla, Bernt Schiele, and Tinne Tuytelaars, editors, ECCV'14, pages 740–755, Cham, 2014. Springer International Publishing.
- [36] S. Liu and W. Deng. Very deep convolutional neural network based image classification using small training sample size. In ACPR'15, pages 730–734, 2015.
- [37] B. Lu, J. Yang, L. Y. Chen, and S. Ren. Automating deep neural network model selection for edge inference. In *CogMI*'19, pages 184–193, 2019.
- [38] J. Mao, X. Chen, K. W. Nixon, C. Krieger, and Y. Chen. Modnn: Local distributed mobile computing system for deep neural network. In DATE'17, pages 1396–1401, March 2017.
- [39] J. Mao, Z. Yang, W. Wen, C. Wu, L. Song, K. W. Nixon, X. Chen, H. Li, and Y. Chen. Mednn: A distributed mobile system with enhanced partition and deployment for large-scale dnns. In *ICCAD'17*, pages 751–756, 2017.
- [40] Akhil Mathur, Nicholas D Lane, Sourav Bhattacharya, Aidan Boran, Claudio Forlivesi, and Fahim Kawsar. Deepeye: Resource efficient local execution of multiple deep vision models using wearable commodity hardware. In *MobiSys'17*, pages 68–81, 2017.
- [41] Pavlo Molchanov, Arun Mallya, Stephen Tyree, Iuri Frosio, and Jan Kautz. Importance estimation for neural network pruning. In CVPR'19, pages 11264–11272, 2019.
- [42] Deepak Narayanan, Keshav Santhanam, Amar Phanishayee, and Matei Zaharia. Accelerating deep learning workloads through efficient multi-model execution. In NeurIPS Workshop on Systems for Machine Learning, page 20, 2018.
- [43] Young H Oh, Quan Quan, Daeyeon Kim, Seonghak Kim, Jun Heo, Sungjun Jung, Jaeyoung Jang, and Jae W Lee. A portable, automatic data qantizer for deep neural networks. In PACT'18, pages 1–14, 2018.
- [44] Brandon Reagen, Paul Whatmough, Robert Adolf, Saketh Rama, Hyunkwang Lee, Sae Kyu Lee, José Miguel Hernández-Lobato, Gu-Yeon Wei, and David Brooks. Minerva: Enabling low-power, highly-accurate deep neural network accelerators. In *ISCA*'16, pages 267–278. IEEE, 2016.
- [45] J. Redmon and A. Farhadi. Yolo9000: Better, faster, stronger. In CVPR'17, pages 6517–6525, 2017.
- [46] M Sadegh Riazi, Christian Weinert, Oleksandr Tkachenko, Ebrahim M Songhori, Thomas Schneider, and Farinaz Koushanfar. Chameleon: A hybrid secure computation framework for machine learning applications. In ASIACCS'18, pages 707–721. ACM, 2018.
- [47] Mark Sandler, Andrew G. Howard, Menglong Zhu, Andrey Zhmoginov, and Liang-Chieh Chen. Mobilenetv2: Inverted residuals and linear bottlenecks. In *CVPR'18*, pages 4510–4520, 2018.
- [48] Karen Simonyan and Andrew Zisserman. Very deep convolutional networks for large-scale image recognition. In Yoshua Bengio and Yann LeCun, editors, *ICLR*'15, 2015.
- [49] Pierre Stock, Armand Joulin, Rémi Gribonval, Benjamin Graham, and Hervé Jégou. And the bit goes down: Revisiting the quantization of neural networks. In *ICLR'20*, 2020.
- [50] Christian Szegedy, Vincent Vanhoucke, Sergey Ioffe, Jonathon Shlens, and Zbigniew Wojna. Rethinking the inception architecture for computer vision. In *CVPR'16*, pages 2818–2826. IEEE Computer Society, 2016.
- [51] M. Tan, B. Chen, R. Pang, V. Vasudevan, M. Sandler, A. Howard, and Q. V. Le. Mnasnet: Platform-aware neural architecture search for mobile. In CVPR'19, pages 2815–2823, 2019.
- [52] Ben Taylor, Vicent Sanz Marco, Willy Wolff, Yehia Elkhatib, and Zheng Wang. Adaptive deep learning model selection on embedded systems. ACM SIGPLAN Notices, 53(6):31–43, 2018.
- [53] S. Teerapittayanon, B. McDanel, and H. T. Kung. Branchynet: Fast inference via early exiting from deep neural networks. In 2ICPR'16, pages 2464–2469, 2016.
- [54] S. Teerapittayanon, B. McDanel, and H. T. Kung. Distributed deep neural networks over the cloud, the edge and end devices. In *ICDCS'17*, pages 328–339, 2017.
- [55] Yonglong Tian, Dilip Krishnan, and Phillip Isola. Contrastive representation distillation. In ICLR'20, 2020.
- [56] Andreas Veit and Serge Belongie. Convolutional networks with adaptive inference graphs. In ECCV'18, pages 3–18, 2018.
- [57] Fei Wang, Mengqing Jiang, Chen Qian, Shuo Yang, Cheng Li, Honggang Zhang, Xiaogang Wang, and Xiaoou Tang. Residual attention network for image classification. In CVPR'17, pages 3156–3164, 2017.
- [58] Sanghyun Woo, Jongchan Park, Joon-Young Lee, and In So Kweon. CBAM: convolutional block attention module. In Vittorio Ferrari, Martial Hebert, Cristian Sminchisescu, and Yair Weiss, editors, ECCV'18, volume 11211 of Lecture Notes in

Computer Science, pages 3–19. Springer, 2018.

- [59] C. Wu, D. Brooks, K. Chen, D. Chen, S. Choudhury, M. Dukhan, K. Hazelwood, E. Isaac, Y. Jia, B. Jia, T. Leyvand, H. Lu, Y. Lu, L. Qiao, B. Reagen, J. Spisak, F. Sun, A. Tulloch, P. Vajda, X. Wang, Y. Wang, B. Wasti, Y. Wu, R. Xian, S. Yoo, and P. Zhang, Machine learning at facebook: Understanding inference at the edge. In *HPCA* 19, pages 331–344, 2019.
- [60] Zuxuan Wu, Tushar Nagarajan, Abhishek Kumar, Steven Rennie, Larry S Davis, Kristen Grauman, and Rogerio Feris. Blockdrop: Dynamic inference paths in residual networks. In CVPR'18, pages 8817–8826, 2018.
- [61] Saining Xie, Ross B. Girshick, Piotr Dollár, Zhuowen Tu, and Kaiming He. Aggregated residual transformations for deep neural networks. In CVPR'17, pages 5987–5995. IEEE Computer Society, 2017.
- [62] Mengwei Xu, Jiawei Liu, Yuanqiang Liu, Felix Xiaozhu Lin, Yunxin Liu, and Xuanzhe Liu. A first look at deep learning apps on smartphones. In WWW'19, pages 2125–2136, 2019.
- [63] Tien-Ju Yang, Yu-Hsin Chen, and Vivienne Sze. Designing energy-efficient convolutional neural networks using energy-aware pruning. In *CVPR'17*, pages 5687–5695, 2017.
- [64] Sergey Zagoruyko and Nikos Komodakis. Wide residual networks. In Edwin R. Hancock Richard C. Wilson and William A. P. Smith, editors, *BMVC'16*, pages 87.1–87.12. BMVA Press, September 2016.
- [65] Chen Zhang, Qiang Cao, Hong Jiang, Wenhui Zhang, Jingjun Li, and Jie Yao. Ffs-va: A fast filtering system for large-scale video analytics. In *ICPP'18*, pages 1–10, 2018.
- [66] Lu Zhang and Mingjiang Wang. Multi-scale tcn: Exploring better temporal dnn model for causal speech enhancement. In *Interspeech'20*, pages 2672–2676, 2020.
- [67] Z. Zhao, K. M. Barijough, and A. Gerstlauer. Deepthings: Distributed adaptive deep learning inference on resource-constrained iot edge clusters. *IEEE Transactions on Computer-Aided Design of Integrated Circuits and Systems*, 37(11):2348– 2359, 2018.
- [68] Barret Zoph and Quoc V. Le. Neural architecture search with reinforcement learning. CoRR, abs/1611.01578, 2016.