Spanning Trees of Recursive Scale-Free Graphs

C. Tyler Diggans,^{1,2,3} Erik M. Bollt,^{1,4} and Daniel ben-Avraham^{1,2}

¹Clarkson Center for Complex Systems Science, Clarkson University, Potsdam, NY 13699

²Department of Physics, Clarkson University, Potsdam, NY 13699

³Air Force Research Laboratory: Information Directorate, Rome, NY 13441

⁴Department of Electrical and Computer Engineering, Clarkson University, Potsdam, NY 13699

We present a link-by-link rule-based method for constructing all members of the ensemble of spanning trees for any recursively generated, finitely articulated graph, such as the DGM net. The recursions allow for many large-scale properties of the ensemble of spanning trees to be analytically solved exactly. We show how a judicious application of the prescribed growth rules selects for certain subsets of the spanning trees with particular desired properties (small-world, extended diameter, degree distribution, etc.), and thus approximates and/or provides solutions to several optimization problems on undirected and unweighted networks. The analysis of spanning trees enhances the usefulness of recursive graphs as sophisticated models for everyday life complex networks.

I. INTRODUCTION

Recursive, finitely articulated models of complex networks mimic many key properties of real-world networks. At the same time, these models are amenable to *exact* analysis, providing important insights into the nature of everyday life complex networks. In this article, we revisit the subject of spanning trees for recursive scale-free nets, and provide a method for generating all spanning trees, enabling a more complete analysis of this important set of subgraphs.

The link-based method presented here is applicable to any recursive generative network model that produces finitely articulated graphs, but we focus on the wellknown DGM net [1] as a representative example of this class. This particular family of networks was introduced in [1] as a Pseudo-fractal Scale-free Web (and was referred to as the PSW in subsequent literature), but is equivalent to the (u, v)-flower graph [2] when u = 1 and v = 2. We use our notation, $F_{\nu}(1,2)$, to denote the ν -th generation of this network [2], for which there are two equivalent ways to construct it recursively: the linkby-link approach and the hub-pasting approach. Both recursive growth processes create the same set of smallworld complex networks with hierarchical structure, a scale-free degree distribution with power law exponent $\gamma \approx 2.57$, and a high clustering coefficient of C = 4/5, matching several characteristic benchmarks of real-life complex nets. The recursive nature and the finite articulation have enabled exact analytical studies of the statistics of cycles [3], diffusion [4], percolation [5], spectral properties [6], and minimum dominating sets [7] for this network, shedding light on the analogous properties in real-life complex nets. Previous work has exploited the hub-pasting approach of constructing this and similar models to enumerate the spanning trees (and calculate the subsequent tree entropy [8] of the ensembles) [9-12], but additional results related to spanning trees of these networks are now obtained by considering a link-by-link approach.

After providing a brief description of both methods of

constructing the original $F_{\nu}(1,2)$ in section II, a few new results on the spanning trees of these graphs will be provided from the hub-pasting viewpoint in section III, before turning to the link-based approach. In section IV, we provide an explicit process for efficiently generating the whole ensemble of spanning trees. We use the same recursive link-by-link process that creates the original network, except that the links are assigned an R or G, which stand for "real" or "ghost" respectively. The term ghost indicates that a link is part of the original graph, but not part of the spanning tree, and we represent these links by dashed lines in all the figures.

Using the link-based approach, we first verify previous results for the enumeration of the labeled spanning trees of $F_{\nu}(1,2)$ in a new simplified way and calculate the tree entropy of the general (u, v)-flower for comparison with previous results. We then show that this approach finds added utility in solving optimization problems on undirected and unweighted networks of this type. While the well known Minimum Spanning Tree (MST) problem on weighted networks has garnered a lot of attention [13], because of its relevance to the famed *travel*ing salesman problem [14, 15] and its useful applications in data science [16–22]; the MST is not clearly defined for unweighted networks. Common generalizations do exist, however, for the undirected and unweighted case including the dense, sparse, and minimum routing cost spanning tree problems, as well as many other lesser studied variations [23–34]. The solutions to these problems are relevant to an ever widening diversity of applications from optical network design [35, 36] to networked oscillator synchronization [37]. We show that while these combinatorial problems are often NP-hard in general [26, 31, 35], for recursive, finitely articulated networks, such optimal spanning trees (and indeed the whole ensemble of spanning trees) can now be created alongside the original network with minimal overhead. We conclude this article by describing a process for selecting such optimal spanning trees through imposing restrictions on the application of the link-based rules, and provide an interesting open problem that we hope this work sheds light on.

II. CONSTRUCTING $F_{\nu}(u, v)$

Starting from an initial seed graph of the complete graph on two vertices, i.e. K_2 , in each generation of the growth process, we replace each link from the previous generation with a pair of paths of length u and v, in parallel, between the nodes of the original link. For the case of u = 1 and v = 2, this is equivalent to just adding a new path of length two in parallel to the existing link as shown in Fig. 1 (a), which illustrates the first three generations of $F_{\nu}(1, 2)$.

For this case, it follows that for each link from the previous generation, one new node is added to the network, while w = u + v = 3 links replace each old link in the new generation. Thus, the size (total number of links), M_{ν} , and order (total number of nodes), N_{ν} , of the ν -th generation are given by $M_{\nu} = w^{\nu} = 3^{\nu}$ and

$$N_{\nu} = \frac{w-2}{w-1}w^{\nu} + \frac{w}{w-1} = \frac{1}{2}3^{\nu} + \frac{3}{2}, \qquad (1)$$

where detailed derivations through recursion relations are provided elsewhere [1, 2, 38].

Alternately, one can construct $F_{\nu}(1,2)$ using a hubpasting approach by taking w = u + v = 3 copies of $F_{\nu-1}(1,2)$ and identifying one hub vertex (those of highest degree) on each copy with another hub vertex on each other copy resulting in $F_{\nu}(1,2)$. This process is shown in Fig. 1 (b) for the creation of $F_3(1,2)$ by hub-pasting three copies of $F_2(1,2)$, where the identified hub nodes are indicated by dashed circles.

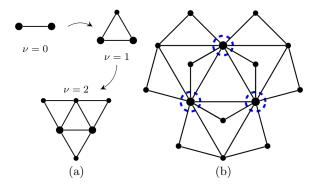


FIG. 1: Two equivalent methods of constructing $F_{\nu}(1,2)$ from $F_{\nu-1}(1,2)$: (a) the first three generations of $F_{\nu}(1,2)$ are obtained by adding a path of length 2 in parallel to each link from the previous generation and (b) the construction of $F_3(1,2)$ is obtained by identifying the hub vertices of u+v=3copies of $F_2(1,2)$; the three nodes resulting from the hub identifications (the new hubs) are indicated by dashed circles for clarity.

Prior to exploring the main contribution of this work within the context of the link-by-link approach, we first mention two points that have not previously been discussed, but are best described within the hub-pasting paradigm.

III. HUB-PASTING CONSTRUCTION AND THE TYPICAL DIAMETER

For generating spanning trees of $F_{\nu}(1,2)$, one can begin by selecting (with replacement) three members from the ensemble of trees from generation $\nu - 1$ and identifying them at the vertices that would be considered hubs of $F_{\nu-1}(1,2)$ as shown in Fig 2 (a). We will use the italicized version of the word hub to indicate these hub nodes of the original network when in reference to a spanning tree, whether those nodes in fact have the largest degree in the tree or not. This pasting process is done explicitly by temporarily adding a link between the hub vertices from adjacent spanning trees (chosen from the previous generation), and then contracting the graph along these temporary links to identify the three pairs of hub nodes into the hubs for the new generation. Due to the connectedness of the 3 individual spanning trees. the identification process will form a single cycle through the new *hub* nodes (shown in bold). To obtain a spanning tree of the new generation, remove one of the links from this cycle. The ambiguity of this link removal step complicates the enumeration of spanning trees, which led to a more arduous accounting process used in previous work [9]. However, this simplified description provides insight into the typical diameter of the spanning trees of $F_{\nu}(1,2).$

In [3], the typical cycle length of $F_{\nu}(1,2)$ was shown to scale as 2^{ν} in the thermodynamic limit of large graphs. This implies that the typical spanning tree of $F_{\nu}(1,2)$ contains a path having length on the order of 2^{ν} . Given that the maximum diameter of any tree is also of order 2^{ν} (see section V), then the typical spanning tree must have a diameter of order 2^{ν} . It is interesting that while the (1,2)-flower is a small-world network, the diameter of the typical spanning tree of this network scales like $\sim 2^{\nu} \sim$ $N^{\log_3 2}$ (where the order of $F_{\nu}(1,2)$ from Eq. (1) is N = $\frac{1}{2}3^{\nu} + \frac{3}{2} \sim 3^{\nu}$) and is therefore *not* small-world. However, section V shows how to select a small-world spanning tree from the (typically non small-world) ensemble.

Additionally, we note that the "copy machine" algorithm outlined in Appendix C of [4], which is based on the hub-pasting approach, can be adapted to efficiently generate adjacency matrices of spanning trees of $F_{\nu}(1,2)$ in a manner similar to what was outlined for ensembles in [38].

IV. LINK-BY-LINK CONSTRUCTION AND TREE ENTROPY

The *link-by-link* approach to spanning tree construction will mirror the general link-by-link construction process of the recursive net, while keeping track of two different kinds of links: "real" links (R) that belong to the spanning tree, and "ghost" links (G) that belong to the original network, but not the spanning tree.

For $F_{\nu}(1,2)$, in each generation, an *R*-link is either

replaced by a *G*-link and two *R*-links (rule # 1 in Fig. 2 (b)), or the *R*-link is replaced by an *R*-link and a path of one *R*-link and one *G*-link in either order (rule # 2). Additionally, in the process going forward, a *G*-link is always replaced by a *G*-link and a path of one *R*-link and one *G*-link (rule # 3). Other recursive scale-free network models such as the generic (u, v)-flower graph [2] or a similar construction described in [39] may require a larger set of rules with more cases to consider, making the subsequent analysis more tedious, but the process is, in essence, the same.

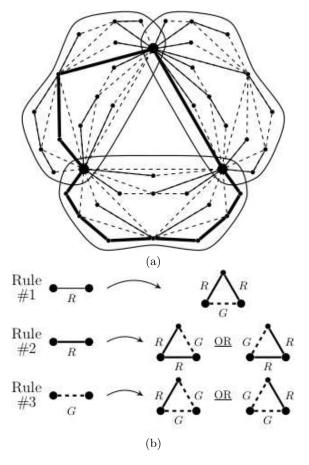


FIG. 2: As with the regular flower graph, there are two methods of constructing spanning trees of (1, 2)-flower graphs: (a) the hub-pasting approach (here requiring an additional step) entails choosing 1 + 2 = 3 elements from the previous generation of spanning trees and identifying pairs of *hub* nodes as shown; this, however, results in a single cycle (bolded), which must be broken by removing one of its links. (b) The *linkby-link* approach involves applying one of three rules to each link in each generation recursively. Each sequence of valid rule operations results in a unique spanning tree, allowing for the enumeration *and generation* of all spanning trees in the ensemble.

Denoting by R_{ν} (G_{ν}) the number of real (ghost) links in generation ν , the construction rules in Fig. 2 imply

$$R_{\nu+1} = 2R_{\nu} + G_{\nu}, \qquad R_0 = 1$$

$$G_{\nu+1} = R_{\nu} + 2G_{\nu}, \qquad G_0 = 0,$$
(2)

leading to $R_{\nu} = \frac{1}{2} (3^n + 1)$ and $G_{\nu} = \frac{1}{2} (3^n - 1)$. This is consistent with the fact that $R_{\nu} = N_{\nu} - 1$ and $G_{\nu} + R_{\nu} = M_{\nu}$, where M_{ν} and N_{ν} are as defined in Eq. (1).

Each sequence of link updatings results in a single unique spanning tree; moreover, each updating rule is uniquely reversible. Finally, the reverse rules applied (in an appropriate manner) to an arbitrary spanning tree of $F_{\nu}(1,2)$ generate a spanning tree of $F_{\nu-1}(1,2)$ (i.e. no loops are created, and neither is the tree disconnected by the reverse rule application). It follows that there is a one-to-one correspondence between spanning trees and valid generating sequences of rules, and therefore, these rules generate the complete set of labeled spanning trees.

This approach enables an independent verification of the number of labeled spanning trees of generation ν for the DGM net [9]. Denote the number of spanning trees by T_{ν} , and consider the recursion

$$T_{\nu+1} = \left(3^{R_{\nu}} \cdot 2^{G_{\nu}}\right) T_{\nu},\tag{3}$$

where the term in parenthesis accounts for the 3 (2) ways of updating R (G) links. Together with the expressions for R_{ν} and G_{ν} and the initial condition of $T_0 = 1$, we get

$$T_{\nu} = \left(\frac{3}{2}\right)^{\frac{\nu}{2}} 6^{(3^{\nu} - 1)/4}.$$

In terms of the order of the graph, N,

$$T_{\nu} = \left(\sqrt{\frac{3}{2}}\right)^{\log_3(2N-3)} 6^{\left(\frac{N}{2}-1\right)} \sim \frac{2^C}{6} N^C \sqrt{6}^N,$$

where $C = (1 - \log_3(2))/2$ is a constant. Although a different numbering convention for the generation was used here, this confirms the result found in [9].

For comparison, the total number of all labeled trees of order N is N^{N-2} [40]. Amusingly, this functional dependence of T_{ν} with N is closer to that of *unlabeled* trees of order N [41].

For further comparison, this approach can be adapted to the general (u, v)-flower by letting w = u + v. The recursion for the enumeration of all labelled spanning trees [analogous to Eq. (3)] is then: $T_{\nu+1} = w^{R_{\nu}} \cdot (uv)^{G_{\nu}} T_{\nu}$ with $T_0 = 1$, since there are w ways that any R-link can be propagated (the spanning trees of a w cycle) and uvways that any G-link can be propagated (one link in each path having lengths u and v must be a ghost link). A recursion similar to Eq. (2) then gives $R_{\nu} = \frac{w-2}{w-1}w^{\nu} + \frac{1}{w-1}$ and $G_{\nu} = \frac{1}{w-1}w^{\nu} - \frac{1}{w-1}$, which leads to the closed form solution

$$T_{\nu} = w^{\frac{w-2}{w-1}\left(\frac{w^{\nu}-1}{w-1}+\frac{\nu}{w-2}\right)} \cdot (uv)^{\frac{1}{w-1}\left(\frac{w^{\nu}-1}{w-1}-\nu\right)}.$$

This gives the tree entropy [8] of the (u, v)-flower as

$$\lim_{N \to \infty} \frac{\ln T_{\nu}}{N} = \frac{\ln(w)}{w - 1} + \frac{\ln(w)}{(w - 1)(w - 2)}$$

So, while the (1, 2)-flower indeed has a small tree entropy when compared with other networks having an average degree of $\langle k \rangle = 4$ as described in [9], it is also true that larger values of w will result in smaller tree entropies tending toward zero in the limit of large w; although the average degrees of flower graphs will tend toward $\langle k \rangle = 2$ as $w \to \infty$. Finally, we note that the tree entropy for the w-cycle is simply $\frac{\ln(w)}{w}$, meaning the tree entropy of the flower graphs are increased by an additional term that is quadratic in $\frac{1}{w}$ due to the overlapping w-cycles that define them.

V. SPANNING TREE SUBSETS HAVING OPTIMAL CHARACTERISTICS

In many applications of spanning trees, one is not concerned with simply the number of trees, but one seeks an optimal spanning tree for some purpose, e.g., minimal branching vertex spanning tree (MBVST), dense spanning tree (DST), etc. Within the process outlined, due to the finite articulation of the models being addressed, large-scale properties can be defined in terms of recursion relations allowing such optimal trees to be selected from various subsets of the ensemble of spanning trees that share certain properties. This selection is done by restricting how the rules are applied, which alters the recursions that define these properties.

To illustrate, consider the maximum diameter of any spanning tree from the ensemble in generation ν , which we denote by s_{ν}^{\max} . If rule # 1 is applied to all R links, then for each R link in the path that defined the diameter of the previous generation, we will have two R links in the path that contribute to the diameter of the new generation. At least for generation $\nu > 2$, there will also be two additional G links that will enable the diameter to be extended further, meaning we have the recursion $s_{\nu}^{\max} = 2s_{\nu-1}^{\max} + 2$, with initial condition $s_{2}^{\max} = 5$, leading to the formula $s_{\nu}^{\max} = 7 \cdot 2^{\nu-2} - 2$. So, applying rule # 1 to all R-links (excluding rule # 2 entirely) leads to the diameter scaling $\sim 2^{\nu}$, and in fact, the application of any finite proportion of rule # 1 to R-links will result in a *non* small-world spanning tree of these small-world networks.

These maximal diameter spanning trees are solutions to both the minimal branching vertex and the sparse spanning tree problems (MBVST and SST respectively) [27, 33–35]. So by applying rule # 1 to all *R*-links and reducing the ambiguity of rule #3 by choosing the *R* link to extend the diameter whenever possible (e.g. choosing the *R* link to be adjacent to nodes with smaller degree), a member of the subset of spanning trees with maximal diameter is obtained, see Fig. 3 (a) for one of the subset of eight such spanning trees of $F_4(1, 2)$ having $s_4^{max} = 26$ that are in fact solutions to the MVBST and SST problems.

Contrast this spanning tree with a spanning tree that is created by never applying rule # 1, which is a smallworld spanning tree since the diameter then scales as the logarithm of the order. In the class of trees where

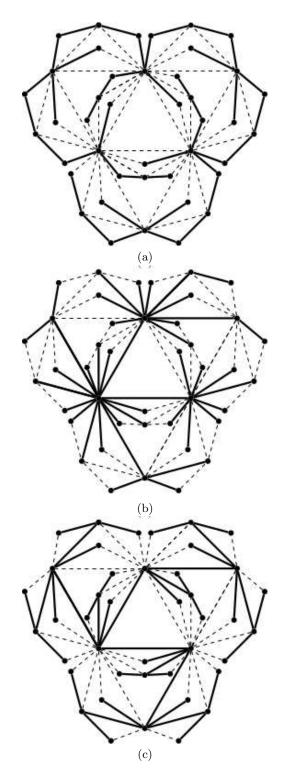


FIG. 3: Representative examples of subsets of spanning trees that can be selected from within the set of spanning trees of $F_{\nu}(1,2)$: (a) using rule #'s 1 and 3 only, where the ambiguity of rule # 3 is reduced by maximizing the diameter when possible (breaking ties randomly) resulting in a solution to the MBVST problem; (b) using rules #'s 2 and 3 only with p = 1 resulting in a solution to the DST problem; and (c) using rule #'s 2 and 3 only with p = 0 leads to a balanced small world tree with a more homogeneous degree distribution that is a candidate for a solution to the k-MBVST problem.

only rule #'s 2 and 3 are applied, if one chooses *R*-links to be adjacent to the largest degree node (breaking ties randomly), then one obtains a member of the subset of spanning trees with the smallest diameter, i.e. a solution to the dense spanning tree problem, which has minimal Wiener index [29, 33, 42] (see Fig. 3 (b)). In particular, we obtain a spanning tree having the minimum diameter, defined by the recursion $s_{\nu+1}^{\min} = s_{\nu}^{\min} + 1$, since the ambiguity of rule # 2 prevents any increase in the span, but there is one ghost link in each generation that must add to the span. The initial condition of $s_1^{\min} = 2$ leads to $s_{\nu}^{\min} = \nu + 1$, meaning in terms of the order of the graph, we have $s_{\nu}^{\min} \sim log_3(N)$ in the limit of large graphs.

Letting a parameter p control the proportion of instances (when applying rule #'s 2 and 3) where the Rlink is attached to the largest degree node, the tree in Fig. 3 (b) is a representative of the set created using p = 1; and the tree in Fig. 3 (c) is representative of using p = 0. The parameter p, then alters the degree distribution while retaining the small-world property, and values of $p \in (0, 1)$ then define probability distributions over this subset of trees having small Wiener indices, providing a useful tool for approaching the Minimal k-Branching Vertex problem (k-MBVST) [32, 34].

VI. CONCLUSION

In summary, a general approach for obtaining spanning trees of recursive, finitely articulated graphs has

- Sergey N. Dorogovtsev, Alexander V. Goltsev, and José F. F. Mendes. "pseudofractal scale-free web". *Phys. Rev.* E, 65(6):066122, jun 2002.
- [2] Hernán D. Rozenfeld, Shlomo Havlin, and Daniel ben-Avraham. Fractal and transfractal recursive scale-free nets. New J. Phys., 9, 12 2006.
- [3] Hernán Rozenfeld, Joseph E. Kirk, Erik M. Bollt, and Daniel ben-Avraham. Statistics of cycles: How loopy is your network? J. Phys. A, 38, 03 2004.
- [4] Erik M. Bollt and Daniel ben-Avraham. "what is special about diffusion on scale-free nets". New J. Phys., 2005.
- [5] Hernán D. Rozenfeld and Daniel ben Avraham. Percolation in hierarchical scale-free nets. *Phys. Rev. E*, 75:061102, 2007.
- [6] Pinchen Xie, Zhong-Zhi Zhang, and Francesc Comellas. On the spectrum of the normalized laplacian of iterated triangulations of graphs. *Appl. Math. Computation*, 273:1123–1129, 2016.
- [7] Liren Shan, Huan Li, and Zhong-Zhi Zhang. Domination number and minimum dominating sets in pseudofractal scale-free web and sierpinski graph. *Theor. Comput. Sci.*, 677:12–30, 2017.
- [8] Russell Lyons. Asymptotic enumeration of spanning trees. Combinatorics, Probability and Computing, 14(4):491–522, 2005.
- [9] Zhongzhi Zhang, Hongxiao Liu, Bin Wu, and Shuigeng Zhou. Enumeration of spanning trees in a pseudofractal

been presented through the example of the DGM net, and basic properties of the ensemble of all spanning trees, such as the typical/maximum diameter and the number of labeled trees are obtained exactly. Additionally, one can now select a spanning tree from subsets of the ensemble of spanning trees that share desirable properties such as small-world features, certain degree distributions, and maximal/minimal diameter, effectively solving many optimal spanning tree problems and approximating solutions to others on such finitely articulated models.

Perhaps the most interesting related open question is to find the number of *unlabelled* spanning trees of recursive finitely articulated graphs. While this is, in general, an intractable problem, we hope that the recursive properties of these graphs might provide a convenient foothold to approach such a problem.

VII. ACKNOWLEDGMENTS

CTD has recieved funding from the Air Force Office of Scientific Research (20RICOR010)

EB has received funding from the Army Research Office (N68164-EG) and also DARPA

scale-free web. *EPL (Europhysics Letters)*, 90(6):68002, jun 2010.

- [10] Zhongzhi Zhang, Hongxiao Liu, Bin Wu, and Tao Zou. Spanning trees in a fractal scale-free lattice. *Physical Review E*, 83(1):016116, 2011.
- [11] Zhongzhi Zhang, Bin Wu, and Francesc Comellas. The number of spanning trees in apollonian networks. *Discrete applied mathematics*, 169:206–213, 2014.
- [12] Weigang Sun, Shuai Wang, and Jingyuan Zhang. Counting spanning trees in prism and anti-prism graphs. J. Appl. Anal. Comput, 6(1):65–75, 2016.
- [13] R.L. Graham and Pavol Hell. On the history of the minimum spanning tree problem. Annals of the History of Computing, 7(1):43–57, 1985.
- [14] Michael Held and Richard M. Karp. The travelingsalesman problem and minimum spanning trees. Operations Research, 18(6):1138–1162, 1970.
- [15] T. L. Magnanti and R. T. Wong. Network design and transportation planning: Models and algorithms. *Trans*portation Science, 18(1):1–55, 1984.
- [16] Larry S. Shapiro. Clustering using maximum affinity spanning trees, page 61–99. Distinguished Dissertations in Computer Science. Cambridge University Press, 1995.
- [17] Xu Y., Olman V., and Xu D. Clustering gene expression data using a graph-theoretic approach: an application of minimum spanning trees. *Bioinformatics*, 4:536–45, 2002.

 $\mathbf{6}$

- [18] Sudhir Varma and Richard Simon. Iterative class discovery and feature selection using minimal spanning trees. *BMC Bioinformatics*, 5(126), 2004.
- [19] Qiang He and Chee-Hung Henry Chu. A new image segmentation technique using maximum spanning tree. In Valentin E. Brimkov, Reneta P. Barneva, and Herbert A. Hauptman, editors, *Combinatorial Image Analysis*, pages 197–204, Berlin, Heidelberg, 2008. Springer Berlin Heidelberg.
- [20] Laurent Galluccio, Olivier Michel, Pierre Comon, and Alfred O. Hero. Graph based k-means clustering. *Signal Processing*, 92(9):1970–1984, 2012.
- [21] Seong Eun Maeng, Hyung Wooc Choi, and Jae Woo Lee. Complex networks and minimal spanning trees in international trade network. *Intl. J. of Modern Physics: Conference Series*, 16:51–60, 2012.
- [22] J. Lovelace Rainbolt and M. Schmitt. The use of minimal spanning trees in particle physics. *Journal of Instrumentation*, 12(02):P02009–P02009, feb 2017.
- [23] B.Y. Wu and K.-M Chao. Minimum routing cost spanning trees, pages 41–84. Discrete Mathematics and its Applications. CRC Press, 2004.
- [24] Andrey A. Dobrynin, Roger Entringer, and Ivan Gutman. Wiener index of trees: Theory and applications. *Acta Applicandae Mathematicae*, 66(3):211, 05 2001.
- [25] Dong-Hee Kim, Jae Dong Noh, and Hawoong Jeong. Scale-free trees: The skeletons of complex networks. *Phys. Rev. E*, 70:046126, Oct 2004.
- [26] Gábor Salamon and Gábor Wiener. On finding spanning trees with few leaves. *Information Processing Letters*, 105(5):164–169, 2008.
- [27] Raffaele Cerulli, Monica Gentili, and Antonio Iossa. Bounded-degree spanning tree problems: Models and new algorithms. *Computational Optimization and Applications*, 42:353–370, 04 2009.
- [28] Ricardo Silva, Diego Silva, Mauricio Resende, Geraldo Mateus, José Gonçalves, and Paola Festa. An edge-swap heuristic for generating spanning trees with minimum number of branch vertices. *Optimization Letters*, 8, 04 2014.
- [29] László Székely, Stephan Wagner, and Hua Wang. Problems related to graph indices in trees, pages 3–30. Springer International Publishing, 2016.
- [30] Tao Li, Yingqi Gao, Qiankun Dong, and Hua Wang. Degree sums and dense spanning trees. *PLOS ONE*, 12(9):1–12, 09 2017.
- [31] Selene Silvestri, Gilbert Laporte, and Raffaele Cerulli. A branch-and-cut algorithm for the minimum branch vertices spanning tree problem. *Computers & Operations Research*, 81:322–332, 2017.
- [32] Massinissa Merabet, Jitamitra Desai, and Miklos Molnar. A generalization of the minimum branch vertices spanning tree problem. In Jon Lee, Giovanni Rinaldi, and A. Ridha Mahjoub, editors, *Combinatorial Optimization*, pages 338–351, Cham, 2018. Springer International Publishing.
- [33] Mustafa Ozen, G. Lesaja, and Hua Wang. Globally optimal dense and sparse spanning trees, and their applications. *Statistics, Optimization & Information Computing*, 8:328–345, 05 2020.
- [34] Vladimir Božović, Žana Kovijanić Vukićević, Goran Popivoda, Rong-Ying Pan, and Xiao-Dong Zhang. Extreme wiener indices of trees with given number of vertices of maximum degree. *Discrete Applied Mathematics*,

304:23-31, 2021.

- [35] Luisa Gargano, Pavol Hell, Ladislav Stacho, and Ugo Vaccaro. Spanning trees with bounded number of branch vertices. In Peter Widmayer, Stephan Eidenbenz, Francisco Triguero, Rafael Morales, Ricardo Conejo, and Matthew Hennessy, editors, *Automata, Languages and Programming*, pages 355–365, Berlin, Heidelberg, 2002. Springer Berlin Heidelberg.
- [36] Alfredo Marín. Exact and heuristic solutions for the minimum number of branch vertices spanning tree problem. *European Journal of Operational Research*, 245(3):680– 689, 2015.
- [37] C. Tyler Diggans, Jeremie Fish, Abd AlRahman R. Al-Momani, and Erik M. Bollt. The essential synchronization backbone problem. *Chaos: An Interdisciplinary Journal of Nonlinear Science*, 31(11):113142, 2021.
- [38] C. Tyler Diggans, Erik M. Bollt, and Daniel ben Avraham. Stochastic and mixed flower graphs. *Phys. Rev. E*, 101:052315, May 2020.
- [39] Zhong-Zhi Zhang, Li-Li Rong, and Shuigeng Zhou. A general geometric growth model for pseudofractal scalefree web. *Physica A*, 377(1):329 – 339, 2007.
- [40] Arthur Cayley. A theorem on trees, volume 13 of Cambridge Library Collection - Mathematics, page 26–28. Cambridge University Press, 2009.
- [41] Richard Otter. The number of trees. Annals of Mathematics, 49(3):583–599, 1948.
- [42] Harry Wiener. Structural determination of paraffin boiling points. Journal of the American chemical society, 69(1):17–20, 1947.