Bilateral Cross-Modality Graph Matching Attention for Feature Fusion in Visual Question Answering

JianJian Cao, Xiameng Qin, Sanyuan Zhao, and Jianbing Shen, Senior Member, IEEE

Abstract—Answering semantically-complicated questions according to an image is challenging in Visual Question Answering (VOA) task. Although the image can be well represented by deep learning, the question is always simply embedded and cannot well indicate its meaning. Besides, the visual and textual features have a gap for different modalities, it is difficult to align and utilize the cross-modality information. In this paper, we focus on these two problems and propose a Graph Matching Attention (GMA) network. Firstly, it not only builds graph for the image, but also constructs graph for the question in terms of both syntactic and embedding information. Next, we explore the intra-modality relationships by a dual-stage graph encoder and then present a bilateral cross-modality graph matching attention to infer the relationships between the image and the question. The updated cross-modality features are then sent into the answer prediction module for final answer prediction. Experiments demonstrate that our network achieves state-of-the-art performance on the GQA dataset and the VQA 2.0 dataset. The ablation studies verify the effectiveness of each modules in our GMA network.

Index Terms—Visual Question Answering, Graph Matching Attention, Relational Reasoning.

I. INTRODUCTION

▼ IVEN a visual image, the goal of Visual Question An-**T** swering (VQA) is to correctly answer a relative natural language question. It requires a comprehensive cross-modality understanding and visual-semantic reasoning between images and questions. VQA plays an important role and has a wide potential application in the future life, such as virtual assistants and autonomous agents. Therefore, it has aroused extensive interest from both vision and natural language communities. With the explosive progress of deep neural networks (DNN), a large amount of deep learning methods, *i.e.* BUTD [1] and Pythia [2], have been developed for better representation learning. These feature representations have been introduced into VQA and efficiently improved the performance of existing algorithms. In recent years, plenty of VQA studies focused on relational reasoning. The attention mechanism [3], which is capable to encapsulate the most relevant information from the image or the question, has been adopted for relation reasoning. BAN [4] and DFAF [5] designed a variety of attentions to explore the implicit relationship between the image and

JianJian Cao and Sanyuan Zhao are with Department of Computer Science, Beijing Institution of Technology, Beijing, China. Email: caojianjianbit@gmail.com, zhaosanyuan@bit.edu.cn.

Corresponding author: Sanyuan Zhao

This work was supported by the National Natural Science Foundation of China under Grant 61902027.

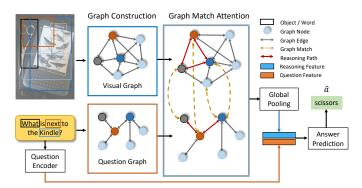


Fig. 1: The pipeline of our *GMA* network for the VQA task. Both the visual graph and the question graph are constructed as the input of *GMA* network. Consequently the intra-modality features are explored and the cross-modality information are aligned. The reasoning feature, output from the *GMA* network, is merged with the question feature to predict final answer.

question domain, and their effects are remarkable. These VOA frameworks adopted simple attention mechanisms, learning the "black-box" relationships in an agnostic dimensional feature space without underlying restrictions. The arbitrariness increased the risk of over-fitting and limited high-level relational reasoning. Besides, some recently works [6], [7] concentrated on learning an explicit visual semantic relationship in an image via Visual Relation Detection (VRD) [8], [9]. To some extent, this kind of frameworks put forward a new possible direction for solving the relational reasoning in the VQA task, but they increased uncertainty of the model, making the performance heavily dependent on the relationship learning algorithms. In addition, predominant approaches of VQA focused on learning a joint cross-modality representation to represent the alignment between the image region and the corresponding question. Specifically, bilinear fusion [10] exploited bilinear pooling to capture pairwise interactions among the modalities. Some sophisticated schemes, including MCB [11], MLB [12] and MUTAN [13], which designed different linear fusion strategies, demonstrated better performances and less computational burden than Bilinear Fusion. Nevertheless, modern fusion methods carried out feature alignment in the absence of modal structure (e.g. positional relationships of the image regions, and grammatical relationships of the question) and output one monolithic vector unable to describe fine-grained information for both visual and language semantics. As a result, the alternatives almost produced a sub-optimal solution leading to imperfect cross-modality feature representation.

Xiameng Qin is with Baidu Inc., Beijing, China. Email: qinxiameng@baidu.com.

Jianbing Shen is with the Inception Institute of Artificial Intelligence, Abu Dhabi, UAE. (Email: shenjianbingcg@gmail.com)

The graph method is generally known as using a topological data structure to express complex relationships between nodes. In VQA, several graph-based approaches [14], [15] were proposed and shown great improvement in visual understanding [16]. They leveraged topology to the subtle context information in order to remedy the defect of Euclidean distance in relationship inference. The drawbacks lie in the ignorance of the syntactic relationship of the language modality and mere consideration of visual information. This is a serious problem for VQA model understanding.

In this paper, we propose a Graph Matching Attention (GMA) network to solve the problems of unsuitable question description and the alignment between the visual and textual modality information. As shown in Fig.1, our network constructs two graph data structures, to depict the positional geometry of image regions and syntactic structure of the question, respectively. In the view of the topological information, the graph patterns for both the two modalities bring about convincing relational reasoning in cross-modality understanding. To solve the shortcoming of the traditional attention mechanisms applied in VQA, we propose the GMA module to develop a more intuitive relational reasoning. Based on the visual and textual graphs, the GMA module guides to align the attention across the two modalities. We firstly explore information relationships inside the visual and textual modalities respectively, by a dual-stage graph encoder to represent the relationships of the nodes explicitly and implicitly. The graph encoder in our GMA produces meaningful internal relationships in the image and the question, separately, improving the attention interpretation. Then, the intra-modality features are forward into the graph matching attention modules to align and pass information between visual and textual features in a bilateral manner. By practicing the graph matching between the visual and texture graph patterns, each node is capable to adopt a feature fusion inference from the multi-modality representations, rather than a monolithic feature in previous works. Furthermore, the GMA contributes to the performance with the participation of multi-modality structural information. Finally, each graph feature is weighted by the bilateral crossmodality attention and sent to the answer prediction module to calculate the score for the potential answers.

Specifically, as shown in Fig.1, the GMA utilizes the Graph Convolutional Networks (GCNs) to successively capture the explicit and implicit relations among the nodes inside each modal (the red arrows in Graph Match Attention module). These relational features reveal fine-grained intra-modality concepts and provide a holistic view of modal interpretation. Next, a pairwise matching (the yellow dashed arrows linking visual and question graph nodes) is applied to inter-modality nodes, and attaches the semantic alignment. The graph matching operations dynamically update the nodes and pass information flows within each modality to capture higher-order inter-modality relations. In this way, every node aggregates the attention-weighted information from the other instances under the guidance of graph structure. Besides, the GMA modules can be stacked and explore a deeper level semantic relationship.

The main contributions of our work are four-fold:

- We propose to construct graphs for both the image regions and the questions, respectively, to explore their structured intra-modality information and unify their representation for further alignment.
- We design a novel Graph Matching Attention (*GMA*) module which contains a dual-stage graph encoder and a bilateral cross-modality graph matching attention. Inheriting graph learning, this module introduces the graph matching operation to solve the cross-modality alignment and feature fusion problem, and learns inter- and intra-modality relations.
- By cascading several *GMA* modules, the network can learn the deeper relations and achieve high-level relational reasoning, which makes the VQA inference more reasonable.
- We conduct ablation studies and compare our network with state-of-the-art methods on the famous GQA and VQA 2.0 datasets. The results convince the effectiveness of our proposed *GMA* module.

II. RELATED WORK

A. Visual Question Answering

Visual Question Answering (VQA) is a challenging problem, which involves two fields of Computer Vision and Natural Language Processing (NLP). The VQA task [17] requires that the trained model can answer any natural language questions of a given image. In real application scenarios, it usually becomes a multimedia answering task [18], and can also be directly applied to the multi-modal dialog system [19]. Current algorithms [1], [4], [20], [21] for VQA task are usually designed as a multi-label classification problem, which makes the neural network infer answers in a limited set of classes. The current mainstream VQA framework is usually composed of image encoder, question encoder, multi-modal features fusion module, and answer predictor. Feature learning is an essential part of VQA algorithms. Due to the success of deep representation learning [22], [23], BUTD [1] derived from Faster RCNN [24], the performance of VQA has been greatly improved. Recently, the researchers pay more attention to the relational reasoning of VQA task. Specifically, Murel [25] proposed to stack several layers of attention to gradually focus on the most important regions. ReGAT [26] proposed graphbased attention mechanisms to learn the relational semantics between the visual and language modalities. Stacked attention [20] and Co-attention [21] based approaches inferred visual and textual attention distributions for each modality. BAN [4] inferred a bilinear attention distribution between two modalities. DFAF [5] integrated cross-modality self-attention and co-attention mechanisms to achieve effective information flows within and between two modalities. Besides, some recent algorithms attempted to solve the problem of multimodality feature fusion in VQA. MCB [11], MLB [12] and MUTAN [13] designed different bilinear fusion strategies to fuse the cross-modality features. In addition, some popular methods [27], [28] begin to design different data augmentation algorithms to enhance the effect of VQA model. Those methods have proved useful for the VQA task, but there are

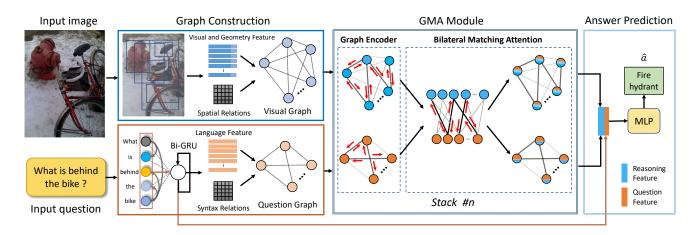


Fig. 2: The architecture of our Graph Matching Attention network. The visual graph is constructed by the apparent and geometry features of the visual objects and their spatial relations. The question graph is built with language features and the syntax tree extracted from the question. According to the two graphs, the *GMA* module aligns and fuses the cross-modality features by the graph encoder and the bilateral matching attention sub-modules. The *GMA* features are further fed into the answer prediction module to carry out answer prediction.

still some unsolved issues, such as the alignment between the two modalities and the absence of the structural information of each modality. In this paper, we construct two graphs to respectively represent the geometry relationship of image regions and the syntactic structure of its question. A graph matching attention module is designed to successively align and fuse the visual and textual features, in order to learn the semantic representation for final answer prediction.

B. Relational Reasoning

Recently, the deep learning community began to deal with complex relational reasoning problems, such as relationship detection [29], object recognition [30], and abstract reasoning [31]. [32] proposed the HDWE model to address click feature prediction from visual features for Fine-grained Image Recognition. [33] proposed SPE-VLAD layer to reflect the structural information of the images for place recognition. [34] proposed multi-step reasoning models NMNs that built question-specific layouts. Based on NMNs, Stack-NMN [35] algorithm was proposed to practice more effective multi-step reasoning. FiLM [36] modulated an image representation with the given question via conditional batch normalization, and was extended by [37] with a multi-step reasoning procedure, where both modalities can modulate each other. MAC [38] performed multi-step reasoning while recording information in its memory. QGHC [39] predicted question-dependent convolution kernels to modulate visual features. In addition, recently proposed methods [4], [5] applied various attention mechanisms in reasoning framework to enhance the learning of implicit relational semantics. Given a question, these models assigned an importance score to each region, and employed them to weight-sum pool the visual representations. The attention mechanism has been proved to be effective in solving the problem of relational reasoning in the VQA task, but only learning the implicit relations is insufficient. It is necessary for the VQA model to learn explicit relations according to the

structural information of each modality. In order to enhance the relational reasoning ability, we propose a novel graph match attention mechanism to learn the relational semantics between the image and the question by combining with the designed graph matching method.

C. Deep Graph Matching

Graph Matching [40] is a fundamental problem that aims to establish the node correspondences among multiple graphs and has been widely studied in computer vision and pattern recognition areas. To find the maximal similarity between the matched graphs, both the unitary similarity between nodes and pairwise similarity edges from separate graphs are integrated in graph matching methods [41], [42]. Naturally, graph matching can encode the high-order geometric information in the matching process so that it can be used to model complex relationships and more diverse transformations. Because of the expressiveness and robustness, graph matching relates to many computer vision problems, such as visual tracking, motion recognition, image classification, and so on. Recently, researchers began to use the deep features in geometric and semantic visual matching tasks. GMNs [43] proposed Graph Matching Networks for learning the similarity of graphstructured objects. CLKGM [44] proposed a topic entity graph to represent the knowledge graph context information of an entity and estimated the similarity of two graphs by using the designed attentive-matching method. DLGM [45] proposed an end-to-end graph matching model that integrates node feature extraction, node/edge affinities learning and matching optimization together in a unified network. PCAGM [46] explored Graph Convolutional Networks for graph matching task. In this paper, we involve the graph matching algorithms to combine the visual features of the image with the semantic features of the question so as to align the two different feature sub-spaces and learn the high-level cross-modality relations to reasoning the answers of the questions.

III. OUR METHOD

As illustrated in Fig.2, the proposed Graph Matching Attention network consists of a graph construction module, stacked Graph Matching Attention *GMA* modules and an answer prediction module. Firstly, we build graph structures for both the image and the question to maximize retention of intra-modality relationships in graph construction module (section III-A). Then, the *GMA* module (section III-B) explores the crossmodality relationships by carrying bilateral graph matching attention between the visual and the textual graph. Finally, the reasoning features from the *GMA* module are aggregated with the textual feature, and fed into the answer prediction module (section III-C) for the final answer.

A. Graph Construction

1) Visual Graph Construction: In order to fully express the explicit semantic relationship between objects in visual modality, we construct the visual graph for each image. Given an image I, we build its visual graph G_1 according to the object regions and their relationships,

$$\mathcal{G}_1 = \{ \boldsymbol{V}^m, \boldsymbol{E}^m \}, \\ \{ \boldsymbol{V}^m = \{ \boldsymbol{v}_i^m \}^{K_1}, \boldsymbol{E}^m = \{ e_{ij}^m \}^{K_1 \times K_1} \},$$
(1)

where V^m represents the set of graph nodes, E^m is the graph edges, v_i^m corresponds to a visual object in I, and K_1 is the number of visual graph nodes. The visual feature V^m can be collected by concatenating the RoI-pooling feature $\mathbf{R} = \{\mathbf{r}_i\}, i \in [1, ..., K_1]$ from the Faster R-CNN detector [24] and the normalized bounding box coordinates $\boldsymbol{B} = \{\boldsymbol{b}_i\}, i \in [1, ..., K_1]$. In order to build the edge connections, dominant literature leveraged a fully-connected graph to learn arbitrary implicit relations under complex attention mechanisms. However, fully-connected architecture loses explicit topology information and inclines to rapidly trapped in over-smoothing during deep graph network training. Therefore, The graph edges E^m are developed as binary connections, where $e_{ij}^m \in \{0,1\}$ denotes whether the IoU of the object i and j exceeds a threshold. Since the visual objects in an image are independent and \mathcal{G}_1 relies on their spatial relations, the visual topology is sparse.

2) Question Graph Construction: Most of the existing VQA algorithms merely adopted question embedding as the semantic description of the questions and did not incorporate the syntactic patterns, which limited the ability of the VQA model to understand complex questions. Motivated by this, we propose to enhance the question representation by both the syntactic structure and internal semantic relevance by a question graph. We employ the dependency parsing algorithm [47] to analyze the grammar of question Q and output the syntax dependency tree. To be specific, the grammar of question Q is analyzed by dependency parsing and depicted by a syntax dependency tree. This tree is regarded as the question graph,

$$\mathcal{G}_{2} = \{ \boldsymbol{V}^{n}, \boldsymbol{E}^{n} \}, \{ \boldsymbol{V}^{n} = \{ \boldsymbol{v}_{i}^{n} \}^{K2}, \boldsymbol{E}^{n} = \{ e_{ij}^{n} \}^{K_{2} \times K_{2}} \},$$
(2)

where K_2 is the number of words in Q, each graph node $v_i^n \in V^n$ indicates a word and each edge $e_{ij}^n \in E^n$ represents

the syntax relations. \mathcal{G}_2 is a directed graph and its edges are also binary connections. In addition, \boldsymbol{v}_i^n is associated with vector embedding, for example, produced by question Q going through a pre-trained GloVe [48] and a following Bidirectional dynamic Gated Recurrent Unit (Bi-GRU). The embedding operation maps the word to a higher dimensional feature space for better contextual representation. The question graph fundamentally supports an effective semantic aggregation in the following Graph Matching Attention module which depicted in Sec. III-B.

B. Graph Matching Attention

Rather than fusing the visual and question features directly in previous works, the proposed Graph Matching Attention (*GMA*) learns the bilateral matching relationships between the visual and textual graphs, and aligns them by passing the crossmodal information to each other. Inside the *GMA* module, each graph node can be updated after receiving the cross-modal attention. The *GMA* module can be stacked for deeper level of semantic relationship features. Thus, it is convenient for *GMA* model to carry out reasonable cross-modality semantic inference. As shown in Fig.3, the *GMA* module consists of two sub-modules, *i.e.* the Dual-Stage Graph Encoder and the Bilateral Matching Attention module. The details are described as follows.

1) Dual-Stage Graph Encoder: The inputs of GMA module are the node features and the edge matrices of both visual graph and question graph, which have been built in the previous section III-A. The visual graph and question graph are constructed from two different modal spaces and have different topological structures, so there is a gap between them. Our dual-stage graph encoder transforms both graph features into the same graph matching subspace. Inside the encoder, we apply cascaded graph convolutional layers to successively infer the explicit and implicit relations inside each graph. The meaning of explicit stage is information aggregation and relational reasoning between graph nodes based on the clear spatial relationship in visual graph and syntactic relationship in question graph. However, the meaning of implicit stage is to infer according to the similarity relationship between graph node features, which further makes up for the insufficient reasoning of explicit stage. As illustrated in Fig.3, the graph encoder contains two parallel branches to encode visual graph and question graph separately. Each branch is composed of one fully connected (FC) layer and two graph convolutional layers.

In the explicit relationship inference stage, we firstly utilize the fully connected layer FC_{11} and FC_{21} to transform the features of two graph nodes V^m and V^n into feature matrix $X \in \mathbb{R}^{K_1 \times d}$ and $Y \in \mathbb{R}^{K_2 \times d}$, respectively.

where d denotes the dimension of each node features. $x_i \in \mathbb{R}^{1 \times d}$ indicates the encoded features of node i in visual graph, and $y_j \in \mathbb{R}^{1 \times d}$ is the encoded features of node j in question graph. Next, two graph convolutional layers (*Gconv*₁₁ and

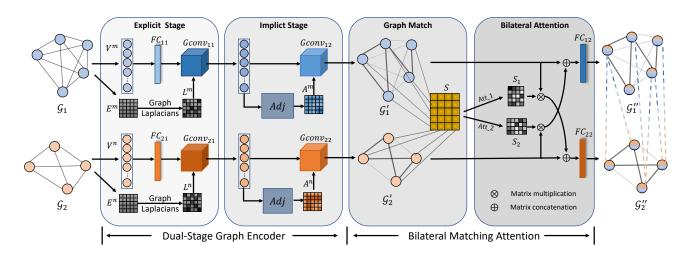


Fig. 3: Illustration of Graph Matching Attention (*GMA*) module. Dual-stage graph encoder module encodes and infers the potential explicit and implicit intra-relations of each graph with graph convolution networks. Bilateral matching attention mechanism are designed to learn inter-relations between the two graph nodes and fuse the cross-modality features.

 $Gconv_{21}$) aggregate node features (X and Y) according to the graph edge information E^m and E^n , respectively. The parameters of $Gconv_{11}$ and $Gconv_{21}$ are shared. The $Gconv_{11}$ layer for visual graph is formulated as

$$\mathbf{X}' = \sigma(\mathbf{W}_1(\mathbf{X} + \mathbf{W}_2(\mathbf{L}^m \mathbf{X}))), \tag{4}$$

where W_1 and W_2 are the layer-specific trainable weight matrix, $\sigma(\cdot)$ denotes a non-linear activation function. L^m is a symmetric normalized laplacian of size $K_1 \times K_1$ which could be defined as

$$\boldsymbol{L}^{m} = (\boldsymbol{D}^{m})^{-1/2} \boldsymbol{E}^{m} (\boldsymbol{D}^{m})^{1/2}, \qquad (5)$$

$$\boldsymbol{D}^{m} = diag\left(\sum_{j=1}^{K_{1}} e_{0j}, \dots, \sum_{j=1}^{K_{1}} e_{ij}, \dots, \sum_{j=1}^{K_{1}} e_{K_{1}j}\right), \quad (6)$$

where D^m is a diagonal matrix, e_{ij} belongs to E^m . Symmetric normalized Laplacian matrix is a variant of Laplacian matrix, which can effectively aggregate information between graph nodes according to the edge matrix of graph. Then, the aggregated question graph features $Y' \in \mathbb{R}^{K_2 \times d}$ can be obtained by the $Gconv_{21}$ layer in the same way. In this way, we obtain the explicit intra-modality representation X' and Y'.

Given X' and Y', the successive implicit relationship inference stage constructs connections between nodes by comparing their similarities. In this way, the intra-modality messages among the graph nodes can be propagated. Depending on this propagation, our *GMA* module is capable of learning semantic relations inside the image and the question implicitly. In the adjacency layers (denoted as Adj and shown in Fig.3), the adjacency matrix A^m of visual graph and A^n of question graph are learned by calculating the similarity inside the graph node features X' and Y', respectively. The adjacency layer for the visual graph can be formulated as

$$a_{ij}^{m} = \frac{\exp^{\mathcal{SIM}(\boldsymbol{x}_{i}', \, \boldsymbol{x}_{j}')}}{\sum_{j \in K_{1}} \exp^{\mathcal{SIM}(\boldsymbol{x}_{i}', \, \boldsymbol{x}_{j}')}},\tag{7}$$

$$\mathcal{SIM}(\boldsymbol{x}_{i}^{\prime},\boldsymbol{x}_{j}^{\prime}) = \parallel \boldsymbol{x}_{i}^{\prime} - \boldsymbol{x}_{j}^{\prime} \parallel_{2}^{2}, \tag{8}$$

where $a_{ij}^m \in \mathbf{A}^m$, $\mathbf{x}'_i, \mathbf{x}'_j \in \mathbf{X}'$ and $i, j \in [1, K_1]$. The function SIM calculates the Euclidean distance between two nodes in a graph. The adjacency matrix $\mathbf{A}^n \in \mathbb{R}^{K_2 \times K_2}$ can be calculated in the same manner. In order to improve the understanding and reasoning ability of the VQA model, another two graph convolutional layers ($Gconv_{12}$ and $Gconv_{22}$) transfer semantic relation information into the feature of each graph node according to the adjacency matrices. The parameters of $Gconv_{12}$ and $Gconv_{22}$ layers are also shared, and the $Gconv_{12}$ is calculated by

$$X'' = X' + W_3(A^m X'),$$
 (9)

where $W_3 \in \mathbb{R}^{d \times d}$ is the layer-specific trainable weight matrix, $X'' \in \mathbb{R}^{K_1 \times d}$ is the visual knowledge which is outputted from the graph encoder. In a similar way, the textual knowledge $Y'' \in \mathbb{R}^{K_2 \times d}$ is calculated as

$$Y'' = Y' + W_3(A^m X'),$$
(10)

By the dual-stage graph encoder, the two modality graphs can be termed as

$$\mathcal{G}_{1} = \{ \boldsymbol{X}'', \boldsymbol{E}''', \boldsymbol{A}''' \},
 \mathcal{G}_{2}' = \{ \boldsymbol{Y}'', \boldsymbol{E}'', \boldsymbol{A}'' \}.$$
 (11)

2) Bilateral Matching Attention: After the dual-stage graph encoder module, the bilateral matching attention module is proposed for cross-modal information interaction between two graphs. The nodes of the visual graph represent the visual features of all objects detected in the image, while the nodes of the question graph are the related word features of some specific objects in the question sentence. The two different modal features need to be aligned first, and then further fused, so as to achieve more accurate reasoning in the process of cross-model interaction. Inspired by the idea of graph matching algorithm, the proposed bilateral matching attention module first performs the matching operation between two graphs, and then the designed attention algorithm according to the matching scores to complete the cross-modal feature fusion and relational reasoning. The proposed matching attention submodule consists of a graph matching layer and a bilateral cross-modality attention layer. In the graph matching layer, an affinity matching function f_a learns the graph matching score s_{ij} between the two nodes' features $\mathbf{x}_i'' \in \mathbf{X}''$ and $\mathbf{y}_j'' \in \mathbf{Y}''$. The formula of the matching function f_a is defined as

$$s_{ij} = f_a(\boldsymbol{x}''_i, \boldsymbol{y}''_j), \quad \{i \in [1, K_1], j \in [1, K_2]\}.$$
 (12)

 f_a can be a bi-linear mapping followed by an exponential function which ensures all elements positive.

$$s_{ij} = \exp\left(\frac{\boldsymbol{x}_i'' \boldsymbol{A}_{\boldsymbol{w}}'(\boldsymbol{y}_j')^T}{\tau}\right)$$

$$= \exp\left(\frac{\boldsymbol{x}_i'' (\boldsymbol{A}_{\boldsymbol{w}} + \boldsymbol{A}_{\boldsymbol{w}}^T)(\boldsymbol{y}_j'')^T}{2\tau}\right),$$

$$\{\forall \ i \in [1, K_1], \ \boldsymbol{x}_i'' \in \mathbb{R}^{1 \times d}, \forall \ j \in [1, K_2], \ \boldsymbol{y}_j'' \in \mathbb{R}^{1 \times d}\}$$
(13)

where τ is a hyper parameter, and $A_{w} \in \mathbb{R}^{d \times d}$ denotes the learnable weights of the affinity function. From Eq. 13, the graph matching affinity matrix $S = \{s_{ij}\} \in \mathbb{R}^{K_1 \times K_2}$ retains the matching score between two nodes coming from two different modalities.

In the bilateral cross-modality attention sub-module, we merge the cross-modality features in two ways (form X'' to Y'' and from Y'' to X'') for interactive learning by applying a softmax function. It outputs two cross-modality attention maps, $S_1 \in \mathbb{R}^{K_1 \times K_2}$ and $S_2 \in \mathbb{R}^{K_2 \times K_1}$, which separately represent the matching degree between the two cross-modality graph nodes. Therefore, the node features of the visual and textual modalities can be updated by the attention maps S_1 and S_2 :

$$\boldsymbol{V}^n = \boldsymbol{W}_4(\boldsymbol{Y}'' \oplus \boldsymbol{S}_1 \boldsymbol{X}'') \tag{14}$$

$$\boldsymbol{V}^m = \boldsymbol{W}_5(\boldsymbol{X}'' \oplus \boldsymbol{S}_2 \boldsymbol{Y}'') \tag{15}$$

where $V^m \in \mathbb{R}^{K_1 \times d}$ and $V^n \in \mathbb{R}^{K_2 \times d}$ are two updated graph nodes, the operator \oplus represents matrix concatenation. $W_4 \in \mathbb{R}^{d \times d}$ and $W_5 \in \mathbb{R}^{d \times d}$ are the layer-specific trainable weight matrices.

C. Answer Prediction Layer

After one or several stacked *GMA* modules, an answer prediction module concatenates the visual and textual modal information to predict the final answer. Graph node features $(V^m \text{ and } V^n)$ are integrated and generate a new representation $H \in \mathbb{R}^{K_3 \times d}$ by

$$\boldsymbol{H} = \delta(\boldsymbol{V}^m \oplus \boldsymbol{V}^n), \tag{16}$$

where δ denotes a nonlinear activation function, \oplus denotes the concatenating operation, and $K_3 = K_1 + K_2$. Then, His operated by a maximum pooling and outputs the reasoning feature $h \in \mathbb{R}^{1 \times d}$ along the node dimension. During question graph construction, we use Bi-GRU to embed question Q into question feature $q \in \mathbb{R}^{1 \times d}$. q and h are merged by an elementwise production, and sent into a two-layer MLP to predict the Algorithm 1 Framework of our Graph Matching Attention.

Input: The input images *I* and questions *Q*;

Output: classifier results *scores*;

- Extracting the features *R* and *B* with the help of Faster RCNN algorithm; Extracting the features *q* with the help of Bi-GRU algorithm; Extracting the syntax dependency tree *T* through the dependency parsing algorithm;
- 2: Building the visual graph $\mathcal{G}_1 = \{V^m, E^m\}$ and question graph $\mathcal{G}_2 = \{V^n, E^n\}$ through the graph construction module;
- 3: for stack $i \to N$ do
- 4: $X, Y = FC(\mathbf{V}^m, \mathbf{V}^n)$
- 5: $X', Y' = Gconv_{1*}\{(X, E^m); (Y, E^n)\}$
- 6: Calculate the the adjacency matrix A^m and A^n through the function SIM;
- 7: $X'', Y'' = Gconv_{2*}\{(X', A^m); (Y', A^n)\}$
- 8: Calculate the graph matching matrix S through the affinity matching function f_a and get two cross-modality attention maps S_1 and S_2 ;
- 9: $V^{n}, V^{m} = update(X'', Y'', S_1, S_2)$

10: end for

- 11: Get the reasoning feature h through the global pooling;
- 12: Calculate the Classifier results scores = MLP(q, h); return scores;

scores of candidate answers. Formally,

$$scores = \sigma(\mathbf{MLP}(\boldsymbol{q} \circ \boldsymbol{h})).$$
 (17)

 N_a denotes the number of all possible answers, the MLP has 2048 and N_a units in its first and second layer. In addition, we use the multi-label soft loss function to compute the soft target score of each class:

$$L(t,y) = \sum_{i} \left\{ t_{i} \log \left(\frac{1}{1 + e^{-y_{i}}} \right) + (1 - t_{i}) \log \left(\frac{e^{-y_{i}}}{1 + e^{-y_{i}}} \right) \right\}$$
(18)

where y is the output of our model. $t = \frac{number \ of \ votes}{nc}$ denotes the target score of each class, nc is the total answer category of the corresponding dataset, which can be found in experimental implementation part in Section IV-B. The detailed process of our GMA framework is expressed in algorithm 1.

IV. EXPERIMENTS

In this section, we conduct ablation studies to verify the effectiveness of each module in our proposed Graph Match Attention network, and make a comparison with state-of-theart methods on the VQA 2.0 [49] and the GQA datasets [50].

A. Dataset and Metrics

1) The VQA 2.0 dataset: VQA 2.0 dataset [49] is built on top of the widely-used VQA 1.0 dataset [17] and it contains a total of 1,105,904 questions and 204,721 images collected from the COCO dataset [51]. Each question has 10 answers labeled by 10 AMT workers. The sizes of *train* split, the *val* split and the *test* split are 443,757, 214,354 and 447,739, respectively. The dataset has two types of questions, *i.e.* the open-ended and the multiple-choice questions. We focus on the open-ended task for common comparisons. After preprocessing the dataset, we take the answers that appear more than 9 times in the *train* split as candidate answers and generate 3129 candidate answers as the final classification category. We train our model on the *train* split and evaluate on the *val* split. When testing on *test-dev*, *train*, *val* splits and extra Visual Genome dataset [52] are combined for training. VQA 2.0 datasets report accuracy on three categories of questions: *yes/no*, *number* and *other*. The ground truth score of an answer is determined by voting among 10 human annotators:

$$ACC(ans) = min(1, \frac{\#humans \ provided \ ans}{3})$$
 (19)

2) The GQA dataset: GQA dataset [50] is a new dataset for the Visual Question Answering task over real-world images. Compared with VQA 2.0 dataset, GQA needs more reasoning skills, such as spatial understanding, multi-step reasoning, and so on. In the GQA dataset, 52% of the questions need the trained model to understand the visual relationship and conduct relational reasoning. The effectiveness of our model can be verified directly by reasoning on these complex questions. Apart from the standard Accuracy metric measured on several different categories of questions, the dataset also provides some other metrics to better evaluate the performance of the model. The Consistency metric is used to measure the level of consistency in responses across different questions. The Validity metric measures whether the model gives valid answers, ones that can be theoretically correct for the question. The Plausibility metric measures whether the model responses are reasonable in the real world or not making sense. The Distribution metric measures the difference between the predicted answer distribution and the ground truth.

B. Experimental Implementation

1) Feature preprocessing: For visual feature extraction, we adopt Faster RCNN [24] pre-trained in Visual Genome [52] to detect object proposals, extracting their bounding boxes $\boldsymbol{B} \in \mathbb{R}^{K_1 imes 4}$ and the RoI features $\boldsymbol{R} \in \mathbb{R}^{K_1 imes 2048}$. Those features contain 10 to 100 object proposals per image and we pad the number of object proposals to the fixed size $K_1 = 100$. In the visual graph construction module, in order to make the graph node features contain spatial information, B is normalized by the image size and concatenated with Rto form the visual graph nodes V^m . In question processing, we set the sentence length to $K_2 = 14$ and embed it as a sequence of 300-dimensional word vectors by a pre-trained GloVe embedding function. Next, this embedded feature is sent into a Bi-GRU [54] layer to produce a global feature $q \in \mathbb{R}^{1 \times 2048}$. Simultaneously, we adopt the dependency parsing algorithm [47] to analyze the syntax dependency tree in the given question. Based on the constructed tree, we then put all the related words of each word in the corresponding question together as a node of the question graph. Therefore, each graph node has a variable number of words. Next, we map those words into a sequence of GloVe word embedding

TABLE I: Ablation studies of our proposed Graph Match Attention network on the VQA 2.0 *val* split.

Component	Setting	Accuracy	
BUTD [1]	Bottom-up	63.37	
	BAN-1	65.36	
BAN [4]	BAN-4	65.81	
	BAN-12	66.04	
	DFAF-1	66.21	
DFAF [5]	DFAF-5	66.58	
	DFAF-8	66.60	
Default	GMA-1	66.80	
# of stacked blocks	GMA-2	67.34	
# OI Stacked DIOCKS	GMA-3	67.47	
	GMA-4	67.41	
Part of attention	Bilateral Matching Attention	66.36	
Part of	only Explicit Stage	66.67	
	only Implict Stage	66.64	
graph encoder	Dual-Stage	66.80	
Cross-graph	Addition	66.56	
feature fusion	Concatenation	66.80	
	None	66.35	
Bounding Box	Absolute Position	66.67	
Embedding	Normalized Position	66.80	

TABLE II: Ablation studies of stacked GMA modules on the GQA *val* split.

Component	SceneGCN [15]	LCGN [53]	GMA-1	GMA-2	GMA-3
Accuracy	62.45	63.90	63.93	64.22	64.55

features and also use the Bi-GRU module to extract the features $V^n \in \mathbb{R}^{K_2 \times 2048}$.

2) Hyper-parameters: In the visual graph construction module, we set the IoU threshold to 0.3 to link sparse image regions. In the GMA module, all the hidden dimensions d are set to 2048. The hyper-parameter τ is set as $1/\sqrt{2028}$. The final answer category nc of our GMA model is set to 3129 classes on VQA 2.0 dataset and 1834 classes on GQA dataset. During training, the dropout layer is applied to the pre-trained GloVe word embedding features and question features with a 0.25 probability, and is applied to image features and final reasoning features with a 0.5 probability. The model is trained by Adamax optimizer for 35 epochs with a batch size of 256. The learning rate is initialized as $5e^{-4}$ and linearly adjusted by $2e^{-3}$ at epoch 4. After 25 epochs, the learning rate is half decreased every 2 epochs.

C. Ablation study of GMA

In this section, we conduct ablation studies on VQA 2.0 *val* split to verify the validity of each part of our Graph Matching Attention network. We also compare the effects of different hyper parameters on *GMA* model by visualization. In addition, we conduct ablation studies on GQA *val* split to verify the effectiveness of stacked *GMA* modules.

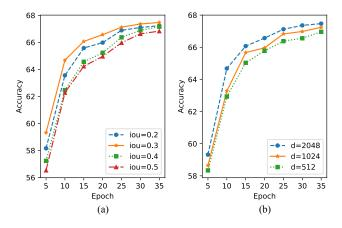


Fig. 4: The visualization results of *GMA* model training process reflect the influence of different hyper-parameter settings on the model performance. These results were trained on VQA 2.0 train split and evaluated on the *val* split. Different curves in the left (a) represent different IoU thresholds, and the right (b) represent different hidden dimensions d of the model.

1) Comparison to Attention-based model: The goal of those experiments is to compare our approach with strong baselines for real VQA in controlled conditions. As shown in Table. I, the default setting of our network contains only one *GMA* module (*GMA-1*). And we compare our GMA network with several famous attention-based methods, *i.e.* the BUTD [1], the BAN [4] and the DFAF [5]. For fair comparisons, we use the same bottom-up features to insure competitiveness. In terms of the attention mechanism comparison, our *GMA-3* outperforms the BAN-12 by 1.43% and DFAF-8 by 0.87% on the Accuracy metric. Our *GMA* model reaches a higher accuracy than those three attention-based methods on VQA 2.0 val split. It demonstrates our graph matching attention network answers questions correctly and generates more effective relational reasoning.

2) Number of stacked GMA modules: In order to carry out deeper relationship reasoning, we stack several GMA modules. In this section, we investigate the influence of the number of the stacked GMA modules on VQA 2.0 dataset. As shown in the 5th setting ("# of stacked blocks") of Table I, compared with GMA-1, stacking multiple GMA modules improves the performance. For example, GMA-2 improves the results by 0.54%, and GMA-3 gains a further improvement of 0.67%. With the growing number of stacked GMA modules, GMA-4 turns up with a slightly performance degradation of 0.06%, compared with GMA-3. It can be interpreted as the emergency of over-smoothing when message passing in deep graph convolutional networks. We also verify the effectiveness of the stacking operation on the GQA dataset, as shown in Table II. The GMA-3 overperform the GMA-1 by 0.62%. According to the experimental results, with the increasing number of GMA modules, the ability of the network to answer questions that require reasoning is enhanced. By cascading several GMA modules, the network achieves better relationship reasoning.

3) Components of GMA module: In order to validate the effectiveness of each part of our GMA module, some modules are deleted from GMA-1 model. We first delete the Dual-Stage

TABLE III: Comparison of our *GMA* with state-of-the-art on *test-dev* and *test-std* of the VQA 2.0 dataset.

		test-std			
Model	all	Y/N	Num	Other	all
Attention Learning					
SAN [20]	58.7	79.3	36.6	46.1	58.9
FDA [55]	59.2	81.1	36.2	45.8	59.2
Co-attention [21]	61.8	79.7	38.7	51.7	62.1
BUTD [1]	65.32	81.82	44.21	56.05	65.67
RelAtt [56]	65.69	83.55	36.92	56.94	-
DCN [57]	66.89	84.61	42.35	57.31	67.02
RAF [58]	67.2	84.1	44.9	57.8	67.4
BAN+Glove [4]	69.52	85.46	50.66	60.50	-
Graph Learning					
GraphLearner [14]	65.89	82.91	46.13	55.22	66.18
SceneGCN [15]	66.81	82.72	46.85	57.77	67.14
VCTREE-HL [59]	68.19	84.28	47.78	59.11	68.49
Relation Learning					
MUTAN [13]	66.01	82.88	44.54	56.50	-
Pythia [2]	68.05	-	-	-	-
MFH [60]	68.76	84.27	50.66	60.50	-
Free_VQA [61]	67.53	83.96	46.50	58.29	67.65
BLOCK [62]	67.58	83.6	47.33	58.51	67.92
SEADA [65]	67.78	84.08	47.55	58.48	68.27
MuRel [25]	68.03	84.77	49.84	57.85	68.41
Counter [63]	68.09	83.14	51.62	58.97	68.41
DF [64]	68.31	84.33	48.2	59.22	68.59
Ours(GMA)	69.86	85.62	51.74	60.51	70.16

Graph Encoder sub-module and the result is reported in the 6th setting of Table I. Compared with the default setting, the performance without the Dual-Stage Graph Encoder decreases by 0.44%, reflecting the significant role of intra-modality reasoning. Because the Bilateral Matching Attention sub-module can intuitively align features between the visual and language modalities, the attention could learn better relational semantics depending on the graph matching operation. Even though, the performance of the GMA without the graph encoder outperforms the BUTD [1] and BAN-1 [4] by 2.99% and 1.0%, respectively. The large gaps validate the advantage of our graph match attention mechanism. Then, we design fine granularity studies on the part of graph encoder. As shown in the 7th component of Table I, the result of the Explicit Stage Graph Encoder was improved by 0.31% due to that the explicit structure information in the two modalities can be integrated into each graph node. Besides, merely using the Implicit Stage Graph Encoder, the performance improves 0.28%. Since the implicit relationships between each graph node have been learned, the performance can be promoted by the matching attention sub-module. Moreover, the Dualstage Graph Encoder can be enhanced by 0.43%, indicating the complementarity between the explicit and the implicit graph structure information.



Fig. 5: Qualitative results of our *GMA* network on GQA dataset. Each line visualizes different questions corresponding to the same image. The left side of each image represents the question, the bottom side represents ground truth and predicted answer.

	Global Prior	Local Prior	CNN+LSTM	BUTD	MAC	SceneGCN	LCGN	GRNs	Ours(GMA)
Open	16.52	16.99	31.8	34.83	38.91	40.63	-	41.24	42.3
Binary	42.99	47.53	63.26	66.64	71.23	70.33	-	74.93	73.2
Distribution	130.86	21.56	7.46	5.98	5.34	6.43	-	5.76	5.56
Validity	89.02	84.44	96.02	96.18	96.16	95.9	-	96.14	96.41
Plausibility	75.34	84.42	84.25	84.57	84.48	84.23	-	84.68	85.05
Consistency	51.78	54.34	74.57	78.71	81.59	83.49	-	87.41	83.95
Accuracy	28.93	31.31	46.55	49.74	54.06	54.56	56.10	57.04	57.26

TABLE IV: Comparison of our method with state-of-the-art methods on the GQA test split.

4) strategies and Hyper-parameters: The strategies of the cross-graph feature fusion and the embedding methods of the bounding box are also be investigated. As illustrated in the 8th component of Table I, we test two different fusion strategies, concatenation and addition. The concatenation strategy combines two different modalities features through concatenate operation, and then updates features through the full connection layers. And the addition strategy simply fuse the features of two graphs by addition operation and also apply the full connection layers. The final results show that the concatenation strategy for cross-graph feature fusion is better than the addition strategy. Besides, we also test several embedding methods of the bounding box to improve the performance of our GMA model. In the 9th component of Table I, for the bounding box embedding, the normalized position embedding can get the best performance compared with no bounding box embedding and absolute position embedding. At last, we investigate the hyper-parameters settings (as demonstrated in Figure 4). The model is trained on the VQA 2.0 train split for 35 epochs with batch size of 256, and evaluated on the val split. The left (a) shows the performance of IoU threshold used in the graph construction module (III-A) and the right (b) is the result of the dimension d in all hidden layers. It can be found that the network performs best when IoU threshold

is set to 0.3 and dimension d is set to 2048.

D. Comparison with State-of-the-arts methods

1) Performance on the VQA 2.0 dataset: Table III shows the comparison results of our proposed network and the stateof-the -arts on the VQA 2.0 test split. The results demonstrates that our GMA mechanism improves the performance over the baseline BUTD [1] by 4.49% in term of the test-std accuracy. We also compare our model with some excellent attention-based approaches, such as SAN [20], FDA [55], Co-attention [21], RelAtt [56], DCN [57], RAF [58], and BAN+Glove [4]. In table III, our GMA outperforms these methods in all the metrics, which proves that the proposed Graph Matching Attention mechanism is more effective in the VQA task. Since our model builds graph structure for both the image and the question representation, we compare our model with the graph-based and tree-based approaches, such as GraphLearner [14], SceneGCN [15], VCTREE-HL [59], which merely built graph on visual modality. Our GMA method overwhelms these methods, which verifies the cross-modality graph-based representation is feasible. Finally, we make comparison with state-of-the-art relationship learning methods, including Free_VQA [61], BLOCK [62], SEADA [65], MuRel [25], Counter [63], and DF [64]. Results

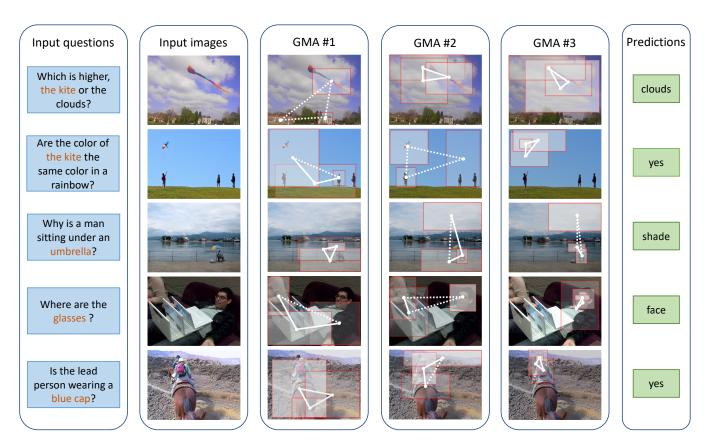


Fig. 6: Qualitative results of our *GMA* network on VQA 2.0 dataset. *GMA* #1, *GMA* #2 and *GMA* #3 denote the intermediate results of the *GMA-3* model and Predictions are the final answers to the output of the whole model.

shows that our accuracy score on the test-dev split overwhelms these methods.

2) Performance on the GQA dataset: Table IV shows the results of our network on the GQA test split. We compare our GMA model with both baselines as well as state-of-theart methods. The baselines include Local Prior, Global Prior, and CNN+LSTM, which are introduced by GQA dataset [50]. Specifically, based on the question group, the Local and Global Prior models return the most common answer for each group. The CNN+LSTM model is simple fusion approaches between the text and the image. As we can see in Table IV, the performance of our GMA model is much better than those baselines. In terms of Accuracy metric, our GMA model is 28.33% higher than that of Local Prior model, 25.95% higher than that of Global Prior model, and 10.71% higher than CNN+LSTM model. The results verifies that our method is effective in solving visual question answering task on GQA dataset. Next, we compare with several attention-based approaches, including BUTD [1] and MAC [38]. Our GMA model exceed the BUTD model by 7.52% and the MAC model by 3.20%, which demonstrate that our graph match attention mechanism is available for cross-modality alignment and can effectively carry out feature fusion between different modalities. Finally, we compare our GMA model with several state-of-the-art graph-based methods, such as SceneGCN [15], LCGN [53], and GRNs [66]. These methods applied graph message passing strategy and performed relational reasoning. Our model works better than SceneGCN and LCGN in all

metrics, with the overall accuracy 2.7% and 1.16% higher than the two, respectively. Besides, the performance of our *GMA* network is comparable with GRNs [66].

E. Visualization

In this section, we visualize the qualitative results of GMA model on GQA dataset, as depict in Figure 5. Each row in the figure corresponds to the prediction results of GMA model with different questions on the same image. The left side of each image represents the question, and the bottom side represents the ground truth and predicted answer. According to the calculated Graph Matching Attention map, we visualize each word in the question and the three most relevant objects in the image. From Figure 5, the GMA can effectively understand complex questions, and find the target objects associated with the question in the image, and then can correctly answer the question through effective relational reasoning. To better illustrate the effectiveness of our GMA mechanism, we also visualize the learned information in each GMA module. Figure 6 is the results of our trained GMA-3 model on the VQA 2.0 dataset. It finds the most relevant nodes in the question graph according to the index of the last global pooling layer (corresponding to the orange words in the input questions). We illustrate the top 3 visual objects in visual graph, which has a high correlation value (objects drawn by the red rectangles), depending on the graph match attention maps. According to the edge and affinity matrices of the visual graph, we visualize the explicit relationships




Fig. 7: Comparison of visualization results with state-of-the-art methods on GQA dataset. Our(*GMA*) method is compared with SceneGCN and LCGN by using the same images and questions. The bottom of each image represents the prediction answers.

(the white solid line) and the implicit relationships (the white dotted line) between the objects in a given image. It can be find that our *GMA* model can find textual keywords in the questions and accurately locate visual objects in the images. As the *GMA* layers are stacked, it learns much deeper relational semantics for answering questions. At last, we visualize the comparison between *GMA* and state-of-the-art methods on the GQA dataset in Figure. 7. The comparison results demonstrate that our *GMA* network correctly solve some questions by deeper relationship reasoning.

V. CONCLUSION

In this paper, we have proposed a Graph Matching Attention (GMA) module to solve the problem of cross-modality feature fusion and relational reasoning in VQA task by using graph matching network. Our network not only uses the whole question embedding feature, but also analyze the syntax structure of question and constructs the question graph. We apply the graph-structure representation in both the visual and textual modalities. Then, the Graph Matching Attention module learns the relationships inside the visual and textual features and propagates the cross-modality information mutually. By stacking multiple blocks of GMA, the inference ability will be enhanced on the VQA benchmarks. The experimental data and the attention-based visualization provide strong evidence that our model has the capability in multi-modal feature fusion and relation reasoning.

REFERENCES

- P. Anderson, X. He, C. Buehler, D. Teney, M. Johnson, S. Gould, and L. Zhang, "Bottom-up and top-down attention for image captioning and visual question answering," in *IEEE Conference on Computer Vision* and Pattern Recognition(CVPR), June 2018.
- [2] Y. Jiang, V. Natarajan, X. Chen, M. Rohrbach, D. Batra, and D. Parikh, "Pythia v0.1: the winning entry to the VQA challenge 2018," in *IEEE Conference on Computer Vision and Pattern Recognition(CVPR)*, 2018.
- [3] A. Vaswani, N. Shazeer, N. Parmar, J. Uszkoreit, L. Jones, A. N. Gomez, L. Kaiser, and I. Polosukhin, "Attention is all you need," in *The Annual Conference on Neural Information Processing Systems (NIPS)*, 2017.
- [4] J.-H. Kim, J. Jun, and B.-T. Zhang, "Bilinear attention networks," in *The Annual Conference on Neural Information Processing Systems (NIPS)*, 2018.

- [5] P. Gao, Z. Jiang, H. You, P. Lu, S. C. H. Hoi, X. Wang, and H. Li, "Dynamic fusion with intra- and inter-modality attention flow for visual question answering," in *The IEEE Conference on Computer Vision and Pattern Recognition (CVPR)*, June 2019.
- [6] Z. Yang, J. Yu, C. Yang, Z. Qin, and Y. Hu, "Multi-modal learning with prior visual relation reasoning," in ACM Multimedia (MM), 2018.
- [7] P. Wang, Q. Wu, J. Cao, C. Shen, L. Gao, and A. v. d. Hengel, "Neighbourhood watch: Referring expression comprehension via language-guided graph attention networks," in *IEEE Conference on Computer Vision and Pattern Recognition(CVPR)*, June 2019.
- [8] M. Raboh, R. Herzig, G. Chechik, J. Berant, and A. Globerson, "Differentiable scene graphs," in *IEEE Conference on Computer Vision and Pattern Recognition(CVPR)*, 2019.
- [9] R. Yu, A. Li, V. I. Morariu, and L. S. Davis, "Visual relationship detection with internal and external linguistic knowledge distillation," in *The IEEE International Conference on Computer Vision (ICCV)*, 2017.
- [10] Y. Gao, O. Beijbom, N. Zhang, and T. Darrell, "Compact bilinear pooling," in *IEEE Conference on Computer Vision and Pattern Recognition(CVPR)*, 2015.
- [11] A. Fukui, D. H. Park, D. Yang, A. Rohrbach, T. Darrell, and M. Rohrbach, "Multimodal compact bilinear pooling for visual question answering and visual grounding," in *Empirical Methods in Natural Language Processing (EMNLP)*, 2016.
- [12] J. H. Kim, K. W. On, W. Lim, J. Kim, J. W. Ha, and B. T. Zhang, "Hadamard product for low-rank bilinear pooling," in *ICLR*, 2017.
- [13] H. Ben-younes, R. Cadene, M. Cord, and N. Thome, "Mutan: Multimodal tucker fusion for visual question answering," in *The IEEE International Conference on Computer Vision (ICCV)*, Oct 2017.
- [14] W. Norcliffe-Brown, E. Vafeias, and S. Parisot, "Learning conditioned graph structures for interpretable visual question answering," in *The Annual Conference on Neural Information Processing Systems (NIPS)*, 2018.
- [15] Z. Yang, Z. Qin, J. Yu, and Y. Hu, "Scene graph reasoning with prior visual relationship for visual question answering," in ACM Multimedia (MM), 2019.
- [16] S. Yang, G. Li, and Y. Yu, "Graph-structured referring expression reasoning in the wild," in *IEEE Conference on Computer Vision and Pattern Recognition (CVPR)*, 2020.
- [17] S. Antol, A. Agrawal, J. Lu, M. Mitchell, D. Batra, C. Lawrence Zitnick, and D. Parikh, "Vqa: Visual question answering," in *The IEEE International Conference on Computer Vision (ICCV)*, December 2015.
- [18] L. Nie, W. Meng, Z. J. Zha, G. Li, and T. S. Chua, "Multimedia answering: enriching text qa with media information," in *Proceeding* of the 34th International ACM SIGIR Conference on Research and Development in Information Retrieval, SIGIR 2011, Beijing, China, July 25-29, 2011, 2011.
- [19] W. He, Z. Li, D. Lu, E. Chen, T. Xu, B. Huai, and J. Yuan, "Multimodal dialogue systems via capturing context-aware dependencies of semantic elements," in MM '20: The 28th ACM International Conference on Multimedia, Virtual Event / Seattle, WA, USA, October 12-16, 2020,

C. W. Chen, R. Cucchiara, X. Hua, G. Qi, E. Ricci, Z. Zhang, and R. Zimmermann, 2020, pp. 2755–2764.

- [20] Z. Yang, X. He, J. Gao, D. Li, and A. Smola, "Stacked attention networks for image question answering," in *IEEE Conference on Computer Vision* and Pattern Recognition(CVPR), 2016.
- [21] J. Lu, J. Yang, D. Batra, and D. Parikh, "Hierarchical question-image co-attention for visual question answering," in *The Annual Conference* on Neural Information Processing Systems (NIPS), 2016.
- [22] K. Simonyan and A. Zisserman, "Very deep convolutional networks for large-scale image recognition," in *IEEE Conference on Computer Vision* and Pattern Recognition(CVPR), 2014.
- [23] K. He, X. Zhang, S. Ren, and S. Jian, "Deep residual learning for image recognition," in *IEEE Conference on Computer Vision and Pattern Recognition(CVPR)*, 2016.
- [24] S. Ren, K. He, R. Girshick, and J. Sun, "Faster r-cnn: Towards realtime object detection with region proposal networks," in *The Annual Conference on Neural Information Processing Systems (NIPS)*, 2015, pp. 91–99.
- [25] R. Cadene, H. Ben-younes, M. Cord, and N. Thome, "Murel: Multimodal relational reasoning for visual question answering," in *IEEE Conference on Computer Vision and Pattern Recognition(CVPR)*, June 2019.
- [26] L. Li, Z. Gan, Y. Cheng, and J. Liu, "Relation-aware graph attention network for visual question answering," in *The IEEE International Conference on Computer Vision (ICCV)*, October 2019.
- [27] T. Gokhale, P. Banerjee, C. Baral, and Y. Yang, "Vqa-lol: Visual question answering under the lens of logic," in *European Conference* on Computer Vision (ECCV), 2020.
- [28] L. Chen, X. Yan, J. Xiao, H. Zhang, S. Pu, and Y. Zhuang, "Counterfactual samples synthesizing for robust visual question answering," in *IEEE Conference on Computer Vision and Pattern Recognition (CVPR)*, 2020.
- [29] J. Yin, Jianbing Shen, X. Gao, D. Crandall, and R. Yang, "Graph Neural Network and Spatiotemporal Transformer Attention for 3D Video Object Detection from Point Clouds," in *IEEE Trans. on Pattern Analysis and Machine Intelligence*, doi://10.1109/TPAMI.2021.3125981, 2021
- [30] M. Zhang, X. Liu, W. Liu, A. Zhou, H. Ma, and T. Mei, "Multigranularity reasoning for social relation recognition from images," in *IEEE Conference on Computer Vision and Pattern Recognition(CVPR)*, 2019.
- [31] R. C. Moore, "Abstract reasoning about knowledge and action," *Read-ings in Artificial Intelligence*, vol. 41, no. 2, pp. 473–477, 1981.
- [32] J. Yu, M. Tan, H. Zhang, D. Tao, and Y. Rui, "Hierarchical deep click feature prediction for fine-grained image recognition," *IEEE Transactions on Pattern Analysis and Machine Intelligence*, vol. PP, no. 99, pp. 1–1, 2019.
- [33] J. Yu, C. Zhu, J. Zhang, Q. Huang, and D. Tao, "Spatial pyramidenhanced netvlad with weighted triplet loss for place recognition," *IEEE Transactions on Neural Networks and Learning Systems*, pp. 1–14, 2019.
- [34] J. Andreas, M. Rohrbach, T. Darrell, and D. Klein, "Deep compositional question answering with neural module networks," in *IEEE Conference* on Computer Vision and Pattern Recognition(CVPR), 2016.
- [35] R. Hu, J. Andreas, T. Darrell, and K. Saenko, "Explainable neural computation via stack neural module networks," in *European Conference* on Computer Vision (ECCV), 2018.
- [36] E. Perez, F. Strub, H. de Vries, V. Dumoulin, and A. C. Courville, "Film: Visual reasoning with a general conditioning layer," in *The AAAI Conference on Artificial Intelligence (AAAI)*, 2018.
- [37] Y. Yao, J. Xu, F. Wang, and B. Xu, "Cascaded mutual modulation for visual reasoning," in *Empirical Methods in Natural Language Processing (EMNLP)*, 2018.
- [38] D. A. Hudson and C. D. Manning, "Compositional attention networks for machine reasoning," in *ICLR*, 2018.
- [39] P. Gao, H. Li, S. Li, P. Lu, Y. Li, S. C. Hoi, and X. Wang, "Questionguided hybrid convolution for visual question answering," in *The European Conference on Computer Vision (ECCV)*, September 2018.
- [40] P. Foggia, G. Percannella, and M. Vento, "Graph matching and learning in pattern recognition in the last 10 years," *International Journal of Pattern Recognition & Artificial Intelligence*, 2014.
- [41] H. Park and K. Yoon, "Exploiting multi-layer graph factorization for multi-attributed graph matching," in *IEEE Conference on Computer Vision and Pattern Recognition(CVPR)*, 2017.
- [42] Z. Zhang, Y. Xiang, L. Wu, B. Xue, and A. Nehorai, "Kergm: Kernelized graph matching," in *The Annual Conference on Neural Information Processing Systems (NIPS)*, 2019, pp. 3335–3346.

- [43] Y. Li, C. Gu, T. Dullien, O. Vinyals, and P. Kohli, "Graph matching networks for learning the similarity of graph structured objects," in *International Conference on Machine Learning (ICML)*, 2019.
- [44] K. Xu, L. Wang, M. Yu, Y. Feng, Y. Song, Z. Wang, and D. Yu, "Crosslingual knowledge graph alignment via graph matching neural network," in ACL, 2019.
- [45] A. Zanfir and C. Sminchisescu, "Deep learning of graph matching," in *IEEE Conference on Computer Vision and Pattern Recognition(CVPR)*, June 2018.
- [46] R. Wang, J. Yan, and X. Yang, "Learning combinatorial embedding networks for deep graph matching," in *The IEEE International Conference* on Computer Vision (ICCV), October 2019.
- [47] C. Manning, M. Surdeanu, J. Bauer, J. Finkel, S. Bethard, and D. Mc-Closky, "The Stanford CoreNLP natural language processing toolkit," in *Proceedings of 52nd Annual Meeting of the Association for Computational Linguistics: System Demonstrations*, 2014.
- [48] J. Pennington, R. Socher, and C. D. Manning, "Glove: Global vectors for word representation," in *Empirical Methods in Natural Language Processing (EMNLP)*, 2014, pp. 1532–1543.
- [49] Y. Goyal, T. Khot, A. Agrawal, D. Summers-Stay, D. Batra, and D. Parikh, "Making the v in vqa matter: Elevating the role of image understanding in visual question answering," *International Journal of Computer Vision*, 2018.
- [50] D. A. Hudson and C. D. Manning, "Gqa: A new dataset for realworld visual reasoning and compositional question answering," in *IEEE Conference on Computer Vision and Pattern Recognition(CVPR)*, June 2019.
- [51] X. Chen, H. Fang, T. Y. Lin, R. Vedantam, S. Gupta, P. Dollar, and C. L. Zitnick, "Microsoft coco captions: Data collection and evaluation server," *Computer ence*, 2015.
- [52] R. Krishna, Y. Zhu, O. Groth, J. Johnson, K. Hata, J. Kravitz, S. Chen, Y. Kalantidis, L. Li, D. A. Shamma, M. S. Bernstein, and F. Li, "Visual genome: Connecting language and vision using crowd sourced dense image annotations," in *IJCV*, 2017.
- [53] R. Hu, A. Rohrbach, T. Darrell, and K. Saenko, "Language-conditioned graph networks for relational reasoning," in *The IEEE International Conference on Computer Vision (ICCV)*, 2019.
- [54] J. Chung, Ç. Gülçehre, K. Cho, and Y. Bengio, "Empirical evaluation of gated recurrent neural networks on sequence modeling," in *The Annual Conference on Neural Information Processing Systems (NIPS)*, 2014.
- [55] I. Ilievski, S. Yan, and J. Feng, "A focused dynamic attention model for visual question answering," in *European Conference on Computer Vision (ECCV)*, 2016.
- [56] P. Lu, L. Ji, W. Zhang, N. Duan, M. Zhou, and J. Wang, "R-VQA: learning visual relation facts with semantic attention for visual question answering," in *SIGKDD*, 2018.
- [57] D. Nguyen and T. Okatani, "Improved fusion of visual and language representations by dense symmetric co-attention for visual question answering," in *IEEE Conference on Computer Vision and Pattern Recognition(CVPR)*, 2018.
- [58] M. R. Farazi and S. Khan, "Reciprocal attention fusion for visual question answering," in *BMVC*, 2018.
- [59] K. Tang, H. Zhang, B. Wu, W. Luo, and W. Liu, "Learning to compose dynamic tree structures for visual contexts," in *IEEE Conference on Computer Vision and Pattern Recognition(CVPR)*, 2018.
- [60] Z. Yu, J. Yu, C. Xiang, J. Fan, and D. Tao, "Beyond bilinear: Generalized multimodal factorized high-order pooling for visual question answering," *IEEE Transactions on Neural Networks & Learning Systems*, vol. PP, no. 99, pp. 1–13, 2017.
- [61] Y. Zhou, R. Ji, J. Su, X. Li, and X. Sun, "Free vqa models from knowledge inertia by pairwise inconformity learning," in *The AAAI Conference on Artificial Intelligence (AAAI)*, 2019.
- [62] H. Ben-younes, R. Cadène, N. Thome, and M. Cord, "BLOCK: bilinear superdiagonal fusion for visual question answering and visual relationship detection," in *The AAAI Conference on Artificial Intelligence* (AAAI), 2019.
- [63] Y. Zhang, J. S. Hare, and A. Prügel-Bennett, "Learning to count objects in natural images for visual question answering," in *ICLR*, 2018.
- [64] C. Wu, J. Liu, X. Wang, and R. Li, "Differential networks for visual question answering," in *The AAAI Conference on Artificial Intelligence* (AAAI), 2019.
- [65] Tang, R. and Ma, C. and Zhang, W. E. and Wu, Q. and Yang, X, "Semantic Equivalent Adversarial Data Augmentation for Visual Question Answering," in *The European Conference on Computer Vision* (ECCV), 2020.
- [66] D. Guo, C. Xu, and D. Tao, "Graph reasoning networks for visual question answering," 2019.