Yuliang Wei, Haotian Li, Guodong Xin, Yao Wang and Bailing Wang*

School of Computer Science and Technology, Harbin Institute of Technology at Weihai, China

ARTICLE INFO

Keywords: Knowledge graph Logical rule mining Novel indicators Quality of rule Multi-target reasoning

ABSTRACT

Large-scale knowledge graphs provide structured representations of human knowledge. However, as it is impossible to collect all knowledge, knowledge graphs are usually incomplete. Reasoning based on existing facts paves a way to discover missing facts. In this paper, we study the problem of learning logical rules for reasoning on knowledge graphs for completing missing factual triplets. Learning logical rules quips a model with strong interpretability as well as the ability to generalize to similar tasks. We propose a model able to fully use training data which also considers multi-target scenarios. In addition, considering the deficiency in evaluating the performance of models and the quality of mined rules, we further propose two novel indicators to help with the problem. Experimental results empirically demonstrate that our model outperforms state-of-the-art methods on five benchmark datasets. The results also prove the effectiveness of the indicators.

1. Introduction

Knowledge storage, representation and its causal relationship between each other, inspired by human problem solving, is to help intelligent systems understand human knowledge and gain the ability to deal with complicated tasks [30, 29]. Knowledge graphs (KGs), as a form of structured human knowledge, are collections of real-world factual triplets, where each triplet (s, p, o) denotes a predicate (a.k.a. relation) between the subject s and the object o. Subjects and objects are usually called entities in KGs, e.g., the fact that *Beijing* is the *capital* of *China* can be represented by (*Beijing, capitalOf, China*). Knowledge graphs are now widely used in a variety of applications such as recommender systems [50, 48] and question answering [24, 10]. Recently knowledge graphs have drawn growing interests in both academia and industry communities [11, 31, 41].

However, because of the nature of rapid iteration and incompleteness of data, there are usually missing facts in existing KGs. For example, we now have the fact(s) that Thiago Messi, Mateo Messi and Ciro Messi are sons of Leo Messi, but in our KG there might be missing information about the relationship between the three brothers. A typical task is link prediction which is supposed to complete the relation between two entities by reasoning on given facts. This paper studies learning first-order logical rules for knowledge graph reasoning (KGR). As illustrated in Fig. 1, there is a rule in form of logic programming as sisterOf(X, Z) \land sonOf(Z, Y) \Rightarrow daughterOf(X, Y), meaning that if X is a sister of Z and Y has a son Z, then we can infer that X is the daughter of Y. Such logical rules gain strong interpretability [35, 56] and can be applied for reasoning new facts and generalized to previously unseen domains and data without retraining the model [42]. The same might not be true for embedding methods like TransE [5].

Mining collections of relational rules is a subtask of *statistical relational learning* [22], and when the procedure involves learning new logical rules, it is often called *inductive logic programming* [28]. Traditional methods such as Path Ranking [23] and Markov Logic Networks [36] failed to learn the structure (*i.e.* logical rules in discrete space) and the parameters (*i.e.* continuous confidence associated with each rule) simultaneously. The Neural LP method [52], a fully end-to-end differentiable neural system, first combines learning rule structures as well as appropriate scores. Unluckily, Neural LP and current Neural LP-based methods lack attempts in multi-target scenarios, where there may be multiple objects connecting by the same relation with one subject. Meanwhile, to the best of our knowledge, although there are metrics for evaluating models in knowledge graph completion tasks, there is still an absence in assessing the quality of mined logical rules.

^{*}Corresponding author.

Sevei.yl@hit.edu.cn (Y. Wei); lcyxlihaotian@126.com (H. Li); gdxin@hit.edu.cn (G. Xin); wangyao_19941@hotmail.com (Y. Wang); wbl@hit.edu.cn (B. Wang)

ORCID(s):

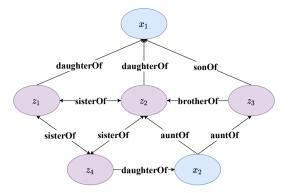


Figure 1: An example of knowledge graph reasoning in multi-target scenario.

In this paper, with reference to previous research in graph theory, we firstly propose two novel indicators *saturation* and *bifurcation* that help with the evaluation in KGR tasks. Saturation helps to investigate the interpretability of learned rules, while bifurcation serves as a supplement to traditional metrics on reasoning performance. Then we explore Multi-target Probabilistic Logic Reasoning (MPLR): an extension to Neural LP framework that allows for reasoning in multi-target cases. Our approach reformulates the equations and improves the representation of entity and the method to optimize the model, which enable our model to learn over more facts in the KG. We apply the indicators to several knowledge graph benchmarks for better understanding of their data structure. Further, we evaluate our model on these datasets and experimentally show that our model outperforms state-of-the-art methods for knowledge graph reasoning. In addition, MPLR is able to generate high-quality logical rules.

Our work is related to previous efforts on the task of link prediction, which can be categorized into two main streams: knowledge graph embedding and logical rule learning.

Knowledge graph embedding. Preliminary research on knowledge graph completion focused on learning lowdimensional embedding for link prediction, and we term those methods as embedding-based methods. Representative methods, including TransE [5], TransR [25], ComplEx [44], etc., infer facts by projecting entities and relations onto a semantic space and perform algebraic operations on that space. Specifically, TransE [5] presents factual triplets in *d*-dimensional representation space, $s, p, o \in \mathbb{R}^d$ and makes embeddings follow the translational principle $s + p \approx o$. TransR [25] tackles the problem of insufficient representation ability of single space, and utilizes separate spaces for entities and relations. ComplEx [44] is the first to introduce complex vector space which can capture both symmetric and antisymmetric relations. In this space, $s, p, o \in \mathbb{C}^d$, e.g., s can be denoted as s = Re(s) + iIm(s) where Re(s) and Im(s) are real and imaginary parts of s respectively. Unfortunately, one of the main difficulties faced by embeddingbased methods is the sparsity problem where their capability of encoding sparse entities is far from satisfactory [55]. We also notice that recently there are methods trying to leverage logical rules into knowledge graph embedding [55, 45], where they explore new triplets from the existing ones in the KG using pre-defined logical rules to deal with the sparsity problem. However, these sort of methods are still implemented in a black-box way, which is uninterpretable to human.

Relation path reasoning. Learning relational rules has been previously studied in the field of *inductive logic programming* (ILP) [28]. These methods often learn a probability as a confidence score for each rule between query entities and answer entities. Among these studies, Path-Ranking Algorithm (PRA) [23] enumerates relational paths under a combination of path constraints and perform maximum-likelihood classification. Markov Logic Networks [36] and Probabilistic Personalized Page Rank (ProPPR) [47] equip logical rules with probability, so that one can leverage path information over the graph structure. Although ILP takes advantage of the interpretability of mined rules, these methods typically require both positive and negative examples and suffer from a potentially large version space, which is a critical shortage since most modern KGs are huge and contain only positive instances.

Neural logic programming. Extending the idea by simultaneously learning logical rules and the weights in a gradient-based way, Neural LP [52] is the first end-to-end differentiable approach to combine continuous parameters and discrete structure of rules. Some recent methods [38, 54, 46] have improved the work done by Neural LP [52] in different manners. DRUM [38] introduces tensor approximation for optimization and Neural-Num-LP [46] addresses the limitation in mining numerical features like *age* and *weight*. However, the existing Neural LP-based methods needs a large proportion of triplets in preparation for constructing the graph structure, which can not make full use of the

training data. Moreover, these models fail in the situation of multi-target inference in contrast to our work.

Related research in graph theory. Although ILP shortens the gap between reasoning on KGs and interpretability, there is still a lack of a way to indicate the quality of learned rules. Inspired by accumulating studies such as k-saturated graphs [15] and minimum saturated graphs [13], we propose *saturation* concept as a complement in measuring the quality of rules. Besides, we also define *bifurcation* indicator to help with current metrics for evaluating reasoning models from the perspective of graph structure.

The main contributions of this work are summarized as follows:

- We propose two novel indicators as our extra performance metrics to evaluate models in experiment, one for reasoning accuracy on the task of knowledge graph completion, and the other for the feasibility of mined rules by our model.
- To tackle the problem of multi-target reasoning, which many existing methods fail to address, we develop a model based on logical rule learning, called MPLR. The proposed method represents knowledge in a multi-target form and develops a corresponding formulation to eliminate the side effects brought by learning over multiple factual triplets simultaneously.
- Extensive experiments on five benchmark datasets with traditional metrics as well as our proposed indictors prove that our MPLR model outperforms baseline models, and more importantly, is capable of mining meaningful rules from knowledge graphs.

The remainder of this paper is organized as follows. First, in Section 2, we briefly review the basic concepts of knowledge graphs and propose the novel indicators by giving definitions. Then, Section 3 introduces our proposed MPLR model for learning logical rules on knowledge graphs in multi-target scenarios. Next, we conduct a series of comparative experiments and the experimental results are reported in Section 4. Finally, we conclude our work together with our future direction.

2. Preliminaries and two novel indicators

In this section, we first introduce preliminary concepts and definitions of knowledge graphs and knowledge graph reasoning. Then, two novel indicators for evaluating models and logical rules are proposed in the rest of the section.

2.1. Knowledge graph reasoning

Knowledge graph can be modeled as a collection of factual triplets $\mathcal{G} = \{(s, p, o) \mid s, o \in \mathcal{E}, p \in \mathcal{P}\}$, with \mathcal{E}, \mathcal{P} representing the set of entities and predicates (*a.k.a.* binary relations) respectively in the knowledge graph, and tri = (s, p, o) the triplet (*subject*, predicate, *object*) in form of $s \xrightarrow{p} o$. The subgraph relating to a particular predicate p_i is described as a subset of \mathcal{G} containing all triplets with p_i being the predicate: $\mathcal{G}(p_i) = \{(s, p, o) \mid s, o \in \mathcal{E}, p_i \in \mathcal{P}, p = p_i\}$.

Definition 1 (Directed Labeled Multigraph). A **directed labeled multigraph** *G* is a tuple G = (V, E), where *V* denotes the set of vertices, and $E \subseteq V \times V$ is a multiset of directed, labeled vertex pairs (*i.e.* edges) in the graph *G*.

Because of its graph structure, a knowledge graph can be regarded as a directed labeled multigraph [39]. In this paper, "graph" is used to refer to "directed labeled multigraph" for the sake of simplicity. G(p) = (V(p), E(p)) is the corresponding graph structure of $\mathcal{G}(p)$. m = |V| and n = |E| stand for the **number of vertices** and **number of edges** respectively for a graph *G*. Particularly in a KG, $|\mathcal{E}| = m$ and the total number of triplets (*s*, *p*, *o*) equals the number of edges $|\mathcal{G}| = n$.

In a graph G = (V, E), the **degree** of a vertex $v \in V$ is the number of edges incident to it. When it comes to directed graphs, **in-degree** and **out-degree** of a vertex v is usually distinguished, which are defined as

$$deg^{+}(v) = |\{(u,v) \mid \exists u \in V, (u,v) \in E\}|$$
(1)

$$deg^{-}(v) = |\{(v,u) \mid \exists u \in V, (v,u) \in E\}|$$
(2)

Furthermore in KGs, the **bw-degree**(\mathbf{q}) and **fw-degree**(\mathbf{q}) of a given vertex v can be computed via the following equations

$$deg_{a}^{+}(v) = |\{(u,v) \mid \exists u \in V, (u,q,v) \in \mathcal{G}\}|$$
(3)

$$deg_{a}^{-}(v) = |\{(v,u) \mid \exists u \in V, (v,q,u) \in \mathcal{G}\}|,$$
(4)

which are exactly the number of entities connected by relation q starting from v when performing backward and forward reasoning.

In this work, the task of knowledge graph reasoning is regarded as a **probabilistic logic reasoning** [47] one, which is to learn a *confidence* score $\alpha \in [0, 1]$ for a first-order logical *rule* of the form

$$p_1(x, z_1) \wedge \dots \wedge p_l(z_{l-1}, y) \Rightarrow q(x, y) : \alpha,$$
⁽⁵⁾

 $\mathbf{p}(\mathbf{x}, \mathbf{y}) \Rightarrow q(x, y)$ for short, with $p_1, \dots, p_l, q \in \mathcal{P}, z_i \in \mathcal{E}$, where $\mathbf{p} = \wedge_i p_i$, is called a rule pattern. For example, the rule brotherOf(x, z) \wedge fatherOf(z, y) \Rightarrow uncleOf(x, y) intuitively states that if x is the brother of z and z is the father of y, then we can conclude that x is the uncle of y. All rule patterns of length l ($l \ge 2$) can be formally defined as a set of predicate tuples $\mathcal{H}^l = \{(p_1, p_2, \dots, p_l) \mid p_i \in \mathcal{P}, 1 \le i \le l\} = \mathcal{P}^l$, and the set of patterns no longer than L is denoted as $\mathbb{H}^L = \bigcup_{l=2}^{L} \mathcal{H}^l$. A rule path p is an instance of pattern \mathbf{p} via different sequences of entities, which is

denoted as $p \succ \mathbf{p}$, e.g., $(p_a(x, z_1), p_b(z_1, y))$ and $(p_a(x, z_2), p_b(z_2, y))$ are different paths of the same pattern.

Multi-target reasoning. Traditionally, the logic reasoning problem is to solve the problem of learning first-order logical Horn clauses from a KG [38]. However, in multi-target scenarios, there would be several tail entities y_i satisfying the predicate q, given only one head entity x such that $(x, q, y_i) \in G$. In other words, x may have more than one nephew (niece) y_i , and we may finally infer that x is the uncle of y's by following various rule patterns.

Therefore, the way we regard the knowledge graph reasoning task is different from that of Neural LP [52]. The task here is considered to be composed of a query $q \in \mathcal{P}$, an entity head h that the query is about, and a set of entities tails T that are the answers to the query such that $(h, q, t) \in \mathcal{G}$, $\forall t \in T$. Finally we want to find the most possible relational pattern $h \xrightarrow{p_1} \cdots \xrightarrow{p_l} t$, $\forall t \in T$ to reason out the predicate q through inducing over the whole query (q, h, T). Thus, given maximum length L, we assign a single *confidence* score (*i.e.* probability) to a set of rule paths p's adhering to the same pattern \mathbf{p} that connects h and t^{-1} :

$$\{p_i(h,t) \Rightarrow q(h,t) \mid p_i \succ \mathbf{p}, \mathbf{p} \in \mathbb{H}^L, t \in T\} : \alpha$$
(6)

During inference, given an entity h, the unified score of a tail $t \in T$ can be computed by adding up the confidence scores of all rule paths that infer q(h, t), and the model will produce a ranked list of entities where higher the score implies higher the ranking.

2.2. Novel indicators for reasoning performance

In the following, we propose two novel metrics, *saturation* and *bifurcation*, to help evaluate a model for knowledge graph reasoning. More specifically, we analyze the reasoning complexity from the inherent attributes of the graph structure G corresponding to a KG G.

Definition 2 (Macro Reasoning Saturation). Given a query $q \in \mathcal{P}$ and the maximum length L of a rule pattern $\mathbf{p}_l \in \mathbb{H}^L$, the **macro reasoning saturation** of \mathbf{p}_l in relation to predicate q, *i.e.* $\gamma_q^{\mathbf{p}_l}$, is the percentage of triplets (h_i, q, t_j) in subgraph $\mathcal{G}(q)$ such that $\mathbf{p}_l(h_i, t_j) \Rightarrow q(h_i, t_j)$.

We compute the macro reasoning saturation $\gamma_q^{\mathbf{p}_l}$ using the following equation:

$$\gamma_{q}^{\mathbf{p}_{l}} = \frac{|\{(h,q,t) \mid (h,q,t) \in \mathcal{G}(q), \mathbf{p}_{l}(h,t) \Rightarrow q(h,t)\}|}{n^{q}},\tag{7}$$

with $n^q = |\mathcal{G}(q)|$ being the number of edges (*i.e.* the number of triplets) in $\mathcal{G}(q)$. We can reasonably say that the larger $\gamma_q^{\mathbf{p}_l}$ grows, the more likely \mathbf{p}_l can be as a proper inference of the query q. When $\gamma_q^{\mathbf{p}_l}$ equals 1, it means we can reason out every factual triplets in $\mathcal{G}(q)$ through at least one rule path following the pattern \mathbf{p}_l .

Definition 3 (Micro Reasoning Saturation). Given the maximum length *L* of a rule pattern, we define the micro reasoning saturation of pattern $\mathbf{p}_l \in \mathbb{H}^L$ as following. Firstly, for a specific triplet $\text{tri} = (h, q, t) \in \mathcal{G}$, *i.e.* $\delta_{\text{tri}}^{\mathbf{p}_l}$, is the percentage of the number of paths $\mathbf{p}_l \triangleright \mathbf{p}_l$ such that $\mathbf{p}_l(h, t) \Rightarrow q(h, t)$ as to all paths from *h* to *t*.

¹In Neural LP framework, they view tail as the question to query, and only one head the answer to the query. Then a confidence α_i is assigned to one particular path p_i .

The equation to compute $\delta_{\mathtt{tri}}^{\mathbf{p}_l}$ is

$$\delta_{\text{tri}}^{\mathbf{p}_l} = \frac{|\{\mathbf{p}_{l_i} \mid \mathbf{p}_{l_i} \succ \mathbf{p}_l, (h, q, t) \in \mathcal{G}, \mathbf{p}_l(h, t) \Rightarrow q(h, t)\}|}{|\{\mathbf{p}_{k_j} \mid \mathbf{p}_{k_j} \succ \mathbf{p}_k, (h, q, t) \in \mathcal{G}, \forall \mathbf{p}_k \in \mathbb{H}^L, \mathbf{p}_k(h, t) \Rightarrow q(h, t)\}|}$$
(8)

Then, we average $\delta_{\text{tri}}^{\mathbf{p}_l}$ on all triplets $(h, q, t) \in \mathcal{G}(q)$ and get the **micro reasoning saturation** of pattern $\mathbf{p}_l \in \mathbb{H}^L$ for query q:

$$\delta_q^{\mathbf{p}_l} = \frac{1}{n^q} \sum_{\mathrm{tri} \in \mathcal{G}(q)} \delta_{\mathrm{tri}}^{\mathbf{p}_l} \tag{9}$$

In Eqs. (7) and (9), $\gamma_q^{\mathbf{p}_l}$ and $\delta_q^{\mathbf{p}_l}$ assess how easy it is to infer q following the pattern \mathbf{p}_l respectively from a macro and a micro perspective. The higher the two indicators are, the easier we are to gain the inference that $\mathbf{p}_l(h, t) \Rightarrow q(h, t)$. In order to obtain an overall result, we define the comprehensive reasoning saturation $\eta_q^{\mathbf{p}_l}$ by combining the two indicators through multiplication.

$$\eta_q^{\mathbf{p}_l} = \gamma_q^{\mathbf{p}_l} \times \delta_q^{\mathbf{p}_l} \tag{10}$$

The other indicator, bifurcation, is proposed as follows.

Definition 4 (Bifurcation). Given a query q, the λ forward bifurcation is the proportion of head entity $h \in V(q)$ with fw-degree $(q) \ge \lambda$ within all head entities in $\mathcal{G}(q)$. Likewise, the λ backward bifurcation is defined on tail entities in $\mathcal{G}(q)$ with bw-degree $(q) \ge \lambda$.

Bifurcation(s) can be computed on both forward and backward reasoning directions and are formulated as follows:

$$fw\text{-}bifur^{q}(\lambda) = \frac{|\{h \mid h \in V(q), deg_{q}^{-}(h) \ge \lambda\}|}{|\{h \mid h \in V(q)\}|}$$
(11)

$$bw-bifur^{q}(\lambda) = \frac{|\{t \mid t \in V(q), deg_{q}^{+}(t) \ge \lambda\}|}{|\{t \mid t \in V(q)\}|}$$
(12)

fw-bi $fur^{q}(\lambda)$ and bw-bi $fur^{q}(\lambda)$ indicate the problem scale when performing backward and forward reasoning in case that there are multiple targets. As is shown in Fig. 1, for query q = daughterOf, there are three head entities z_1, z_2, z_4 and two tail entities x_1 and x_2 . Hence the $\lambda = 2$ backward bifurcation of query q is bw-bi $fur^{q}(2) = 1/2 = 0.5$ for there are two (≥ 2) daughters of x_1 's but only one of x_2 's, meaning that half of the fathers (mothers) have at least two daughters. Similarly, fw-bi $fur^{q}(2) = 0/2 = 0$ because no one in z_1, z_3, z_4 has more than one parent in this KG.

3. Multi-target learning of logical rules for knowledge graph reasoning

Combining learning structures and parameters, Neural LP [52] is the first differentiable learning system for knowledge graph reasoning that learns representation and logical rules simultaneously. Our work follows Neural LP and extensive studies based on it to consider the problem of multi-target reasoning.

3.1. Neural LP for logic reasoning

Since Neural LP originally borrows the idea of the work of TensorLog [6, 19], we first introduce TensorLog that connects inference using logical rules with sparse matrix multiplication. In a KG involving a set of entities \mathcal{E} and a set of predicates \mathcal{P} , factual triplets with respect to predicate p_k are restored in a binary matrix $M_{p_k} \in \{0, 1\}^{|\mathcal{E}| \times |\mathcal{E}|}$. M_{p_k} , an adjacency matrix, is called a TensorLog operator meaning that (e_i, p_k, e_j) is in the KG if and only if the (i, j)-th entry of M_{p_k} is 1. Let $v_{e_i} \in \{0, 1\}^{|\mathcal{E}|}$ be the one-hot encoded vector of entity e_i . Then $s^{\top} = v_{e_i}^{\top} M_{p_1} M_{p_2} M_{p_3}$ is the *path features vector* [54], where the j-th entry counts the number of unique paths following the pattern p_1, p_2, p_3 from e_i to e_j [14].

For example, every KG entity $e \in \mathcal{E}$ in Fig. 1 is encoded into a 0-1 vector of length $|\mathcal{E}| = 6$. For every predicate $p \in \mathcal{P}$ and every pair of entities $e_i, e_i \in \mathcal{E}$, the TensorLog operator relevant to p is define as a matrix M_p with its

(i, j)-th element being 1 (highlighted by red in matrices) if $(e_i, p, e_j) \in \mathcal{G}$. Considering the KG in Fig. 1, for the predicate p = daughterOf we have

	x_1	x_2	z_1	z_2	z_3	z_4	
	٢0	0	0	0	0	ך 0	x_1
	0	0	0	0	0	0	x_2
м –	1	0	0	0	0	0	z_1
$\mathbf{w}_p =$	1	0	0	0	0	0	z_2
	0	0	0	0	0	0	$\overline{z_3}$
	Lo		0	0	0	0]	z_4

The rule $sisterOf(X, Z) \land sonOf(Z, Y) \Rightarrow daughterOf(X, Y)$ can be simulated by performing the following sparse matrix multiplication:

By setting $v_{z_1} = [0, 0, 1, 0, 0, 0]^T$ as the one-hot vector of z_1 and multiplying by $v_{z_1}^T$ on the left, we obtain $s^T = v_{z_1}^T \cdot M_{p'}$. The resultant s^T selects the row in $M_{p'}$ identified by z_1 . By operating right-hand side multiplication with v_{x_1} , we get the number of unique paths following the pattern sisterOf \land sonOf from z_1 to x_1 : $s^T \cdot v_{x_1} = 1$.

Neural LP [52] inherits the idea of TensorLog. Given a query q(h, t), after L steps of reasoning, the score of the query induced through rule pattern \mathbf{p}_s of length L is computed as

score(
$$t \mid q, h, \mathbf{p}_s$$
) = $\mathbf{v}_h^T \prod_{l=1}^L \mathbf{M}^l \cdot \mathbf{v}_l$, (13)

where M^{l} is the adjacency matrix of the predicate used at *l*-th hop.

The operators above are used to learn for query q by calculating the weighted sum of all possible patterns:

$$\sum_{s} \alpha_{s} \prod_{k \in \beta_{s}} \mathbf{M}_{p_{k}},\tag{14}$$

where s indexes over all potential patterns with maximum length of L, α_s is the confidence score associated with the rule \mathbf{p}_s and β_s is the ordered list of predicates appearing in \mathbf{p}_s .

To summarize, we update the score function in Eq. (13) by finding an appropriate α in

$$\varphi(t \mid q, h) = \mathbf{v}_h^T \sum_{s} \alpha_s \cdot \left(\prod_{k \in \beta_s} \mathbf{M}_{p_k} \cdot \mathbf{v}_t \right), \tag{15}$$

and the optimization objective is

$$\max_{\alpha_s} \sum_{(h,q,t) \in \mathcal{G}} \varphi(t \mid q, h), \tag{16}$$

where α_s is to be learned.

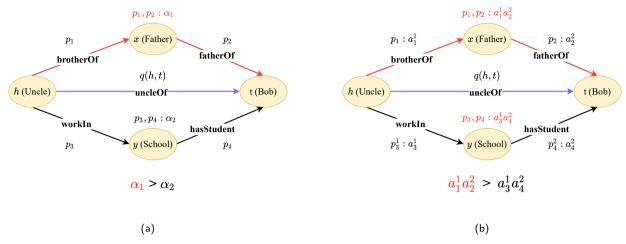


Figure 2: A KG example to illustrate the parameterization difference between Eqs (15) and (17). (a) Assigning a confidence score to each rule. (b) Distributing weights into predicates at different hops.

Whereas the searching space of learnable parameters is exponentially large, *i.e.* $O(|\mathcal{P}|^L)$, direct optimization of Eq. (16) may fall in the dilemma of over-parameterization. Besides, it is difficult to apply gradient-based optimization. This is because each variable α_s is bound with a specific rule pattern, and it is obviously a discrete work to enumerate rules. To overcome these defects, the parameter of rule \mathbf{p}_s can be reformulated by distributing the confidence to its containing predicate at each hop, resulting in a differentiable score function:

$$\phi_L(t \mid q, h) = \left(\mathbf{v}_h^T \prod_{l=1}^L \sum_{k=0}^{|\mathcal{P}|} a_k^l \mathbf{M}_{p_k}\right) \cdot \mathbf{v}_t,\tag{17}$$

where L is a hyperparameter denoting the maximum length of patterns and $|\mathcal{P}|$ is the number of predicates in KG. M_{p_0} is an identity matrix I that enables the model to include all possible rule patterns of length L or smaller [38]. The key difference of parameterization between Eq. (15) and Eq. (17) is illustrated in Fig. 2. Fig. 2a shows that the rule brotherOf \wedge fatherOf gains more plausibility against workIn \wedge hasStudent facing the query uncleOf, so $\alpha_1 > \alpha_2$. In the latter, the score of brotherOf \wedge fatherOf is obtained by multiplying the weight of brotherOf at first hop a_1^1 and fatherOf at second hop a_2^2 .

To perform training and prediction over the Neural LP framework, we should first construct a KG from a large subset of all triplets. Then we remove the edge (h, t) from the graph when facing the query (h, q, t), so that the score of t can get rid of the influence imposed by passing from head entity h directly through edge (h, t) for the correctness of reasoning.

3.2. Our MPLR model

In this section, we propose our MPLR model as an improvement to Neural LP [52].

As aforementioned in Section 3.1, all edges starting from the head entity h to t_i should be removed from the graph in a multi-target query, thus more edges in a batch of queries will be removed, which would break the graph structure to a considerable extent. For example, in Fig. 1, suppose the query is $(z_1, \texttt{sisterOf}, \{z_2, z_4\})$, so that two edges (z_1, z_2) and (z_1, z_4) will be missing when we train the model, which renders difficulty to infer the rule $\texttt{sisterOf}(z_1, z_2) \land$ $\texttt{sisterOf}(z_2, z_4) \Rightarrow \texttt{daughterOf}(z_1, z_4)$. Therefore, we update Eq. (17) to address the limitation of Neural LP in multi-target scenario, where the bonus on the score of t_i from edge (h, t_i) is avoided without removing the edge. For each sub-query $(h, q, t), \forall t \in T$ we have

$$\mathbf{u}_0 = \mathbf{v}_h, \ \boldsymbol{\varepsilon}_1 = \boldsymbol{a}_q^1 \cdot \mathbf{v}_t \tag{18}$$

$$\mathbf{u}_{l}^{\mathsf{T}} = \mathbf{u}_{l-1}^{\mathsf{T}} \sum_{k=0}^{|\mathcal{F}|} a_{k}^{l} \mathbf{M}_{p_{k}}, \ l = 1, 2, \dots, L$$
(19)

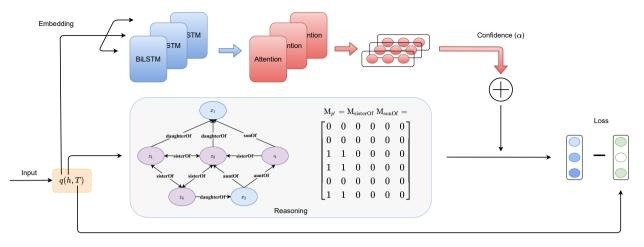


Figure 3: MPLR model overview with rank R = 3.

$$\varepsilon_{l}^{\mathsf{T}} = \varepsilon_{l-1}^{\mathsf{T}} (\sum_{k=0}^{|\mathcal{P}|} a_{k}^{l} \mathbf{M}_{p_{k}}) + a_{q}^{l} \mathbf{u}_{l-1}^{\mathsf{T}} \mathbf{M}_{l}, \ l = 2, 3, \dots, L$$
(20)

$$\boldsymbol{\Phi}_{L}(t \mid q, h) = (\mathbf{u}_{L}^{\top} - \boldsymbol{\varepsilon}_{L}^{\top} \mathbf{M}_{t}) \cdot \mathbf{v}_{t}, \tag{21}$$

where a_q^l is the attention score of predicate q at l-th hop, and $\mathbf{M}_t \in \{0, 1\}^{|\mathcal{E}|}$ is the matrix with only its (t, t)-th element being 1, otherwise 0. ε_1^{\top} is actually vector \mathbf{u}_1^{\top} with all elements reduced to 0 except its *t*-th value. Also, vector $\mathbf{u}_{l-1}^{\top}\mathbf{M}_t$ keeps only the *t*-th value of \mathbf{u}_{l-1}^{\top} .

Eq. (21) eliminates redundant gain (*i.e.* $\varepsilon_L^{\top} M_t$) of *t*-th value in vector \mathbf{u}_L^{\top} passed from *h* to *t* directly through edge (*h*, *t*), but retains the approach to affect other nodes except *t* through this edge. That is to say, in query (z_1 , sisterOf, $\{z_2, z_4\}$) the score of entity z_2 should not involve that from edge (z_1, z_2), but the score of z_4 can be increased by path sisterOf(z_1, z_2) \land sisterOf(z_2, z_4).

In addition, considering there might be multiple tail entities in relation to the given head entity in a query, and as shown in Eq. (6), only one score should be allocated to a set of rule paths. We modify the representation of the tail vector to a multi-hot one. Given a query q, a head entity e_i and a set of tails T, the target vector $v_T \in \{0, 1\}^{|\mathcal{E}|}$ is also a 0-1 vector, but with it *j*-th entry being 1 for all $e_j \in T$. For example, in the KG displayed in Fig. 1, given query auntOf and head entity x_2 , since x_2 is aunt of z_2 and z_3 , the target vector in this query is $v_T = [0, 0, 0, 1, 1, 0]^T$.

Finally, the confidence scores are learned over the bidirectional LSTM [17] followed by the attention using Eqs (22) and (23) for the temporal dependency among several consecutive steps. The input in Eq. (22) is query embedding for $1 \le i \le L$.

$$\mathbf{h}_{i}, \mathbf{h}_{L-i+1}' = \text{BiLSTM}(\mathbf{h}_{i-1}, \mathbf{h}_{L-i}', \text{input})$$
(22)

$$[a_{i,1},\ldots,a_{i,|\mathcal{P}|}] = f_{\theta}\left([\mathbf{h}_i \mid \mid \mathbf{h}'_{L-i}]\right),\tag{23}$$

where **h** and **h'** are the hidden-states of the forward and backward path LSTMs, and the subscripts denote their time step. $[a_{i,1}, \ldots, a_{i,|\mathcal{P}|}]$ is the attention vector obtained by performing a linear transformation over concatenated forward and backward hidden states, followed by a softmax operator: $f_{\theta}(H) = \operatorname{softmax}(WH + b)$.

3.3. Optimization of the model

As our work extends the fully differentiable framework, Neural LP [52], a gradient-based algorithm ADAM [20] is applied to optimize our model, which is widely used in a large number of deep learning models. In this section, loss function and an optimization method of tensor called lower-rank approximation are introduced respectively.

Loss construction. In general, we treat this task as a multi-label classification to handle multiple outcomes. For each query q(h, T) in KG, we first split the objective function Eq. (21) into two parts: target vector v_T and prediction

vector

$$\mathbf{s}^{\mathsf{T}} = \mathbf{u}_{L}^{\mathsf{T}} - \boldsymbol{\varepsilon}_{L}^{\mathsf{T}} \mathbf{M}_{t},\tag{24}$$

and then we construct the loss function for v_T and s^{\top} using the Bernoulli negative log-likelihood with logits:

$$\ell_q(h,T) = -\sum_{i=1}^{|\mathcal{E}|} \left\{ \mathbf{v}_T[i] \cdot \log\left(\sigma(\mathbf{s}[i])\right) + (1 - \mathbf{v}_T[i]) \cdot \log\left(\sigma(1 - \mathbf{s}[i])\right) \right\},$$

where *i* indexes elements in vector v_T and s, and $\sigma(\cdot)$ is the sigmoid function $\sigma(z) = \frac{1}{1+e^{(-z)}}$. To ensure numerical stability, the above equation can be reformulated into the equivalent Eq. (25) through log-sum-exp method.

$$\ell_q(h,T) = \sum_{i=1}^{|\mathcal{E}|} \left\{ \max(\mathbf{s}[i], 0) - \mathbf{v}_T[i] \cdot \mathbf{s}[i] + \log\left(1 + e^{-|\mathbf{s}[i]|}\right) \right\}$$
(25)

Low-rank approximation. It can be shown that the final confidences obtained by expanding Φ_L are a rank one estimation of the *confidence value tensor* [38], and a low-rank approximation is a popular method for tensor approximation. Hence we follow the work of [38] and rewrite Eq. (21) using rank R approximation, as shown in Eq. (26).

$$\boldsymbol{\Phi}_{L}(t \mid q, h) = \sum_{r=1}^{R} \left(\mathbf{u}_{L}^{\mathsf{T}} - \boldsymbol{\varepsilon}_{L}^{\mathsf{T}} \mathbf{M}_{t} \right) \cdot \mathbf{v}_{t}$$
(26)

More concretely, we update Eqs. (22) and (23), as is shown in Eqs. (27) and (28), by deploying number of R BiLSTMs of the same network structure, each of which can extract features from various dimensions.

$$\mathbf{h}_{i}^{(r)}, \mathbf{h}_{L-i+1}^{'(r)} = \text{BiLSTM}_{r}(\mathbf{h}_{i-1}^{(r)}, \mathbf{h}_{L-i}^{'(r)}, \text{input})$$
(27)

$$[a_{i,1}^{(r)}, \dots, a_{i,|\mathcal{P}|}^{(r)}] = f_{\theta} \left([\mathbf{h}_{i}'(r) \mid | \mathbf{h}_{L-i}^{'(r)}] \right),$$
(28)

where the superscripts of the hidden states identify their bidirectional LSTM.

An overview of the model is shown in Fig. 3.

4. Experiment

4.1. Experiment setting

We conduct experiments on a knowledge graph completion task and evaluate our model in comparison with stateof-the-art baselines regarding the following aspects: (1) traditional evaluation metrics (*e.g.* Mean Reciprocal Rank); (2) novel reasoning indicators proposed in Section 2.2; (3) interpretability, *i.e.* reasoning plausibility. After detailed explanations, the deficiency of the existing Neural LP-based models is also discussed.

4.1.1. Datasets

We adopt five datasets for evaluation, which are described as follows:

- *FB15K-237* [43], a more challenging version of FB15K [5] based on Freebase [4], a growing knowledge graph of general facts.
- WN18 [8], a subset of knowledge graph WordNet [26, 27] constructed for a widely used dictionary.
- *Medical Language System (UMLS)* [21], from biomedicine, where the entities are biomedical concepts (*e.g.* organism, virus) and relations consist of affects and analyzes, etc.
- Kinship [21], containing kinship relationships among members of a Central Australian native tribe.
- Family [21], containing individuals from multiple families that are biologically related.

Test
Test
20466
5000
2835
1100
633

Table 1Statistics of datasets.

Statistics about each dataset are shown in Table 1. All datasets are divided into 3 files: *train, valid* and *test*. The *train* file is composed of query examples q(h, T). *valid* and *test* files both contain queries q(h, t), in which the former is used for early stopping and the latter is for testing. Unlike the case of learning embeddings, our method does not necessarily require the entities in *train, valid* and *test* to overlap. As described in Section 3.2, our model is capable of using all triplets (serve as *facts* file in Neural LP [52]) to construct KG, including ones from *train, valid* and *test*.

4.1.2. Comparison of algorithms

In experiment, the performance of our model is compared with that of the following algorithms:

- Neural LP-based methods. Since our model is based on Neural LP [52], we choose Neural LP and a Neural LP-based method DRUM [38].
- Embedding-based methods. We choose several embedding-based algorithms, including TransE [5], DistMult [51], TuckER [3], RotatE [41] and ConvE [8].
- Other rule learning methods. We also consider a probabilistic model called RNNLogic²[33].

4.1.3. Model configuration

Our model is implemented using PyTorch [32]. We use the same hyperparameter suite during experiments on all datasets. The hidden state dimension for BiLSTM(s) is 128. The query embedding has dimension 128 and is randomly initialized. As for optimization algorithm, we use mini-batch ADAM [20] with the batch size 128 and the learning rate initially set to 0.001. We also observe that the whole model tends to be more trainable if we normalize the vector u_l at final step to have unit length.

4.2. Experiment on knowledge graph completion

We conduct experiments on the knowledge graph completion task as described in [5], and compare the results with several state-of-the-art models. When training the model, the query and head are part of some missing training triplets, and the goal is to complete the question and find the most possible answers tails. For example, if daughterOf(X, $\{Y_1, Y_2, Y_3\}$) is missing from the knowledge graph³, the goal is to reason over the existing graph structure and retrieve $\{Y_1, Y_2, Y_3\}$ when presented with query daughterOf and X.

During evaluation, for each test triplet (h, q, t), we build one query (h, q, ?) with answer t^4 . Remarkably, we adopt the same *valid* and *test* data with compared algorithms, and we manually remove the edge (h, t) from KG for the correctness of reasoning results. Additionally, when computing the actual rank of t, the head entity h is of no use in a query, so we manually remove it. For each query, the score is computed for each entity, as well as the rank of the correct answer. For the computed ranks from all queries, we report the Mean Reciprocal Rank (MRR) and Hit@k. MRR averages the reciprocal rank of the answer entities and Hit@k computes the percentage of how many desired entities are ranked among top k.

²There are four variants of RNNLogic, and we use RNNLogic without embedding for comparison.

 $^{^{3}}$ To be more accurate, our model simulates this situation that the edges relating to the input query are removed, which is already explained in Section 3.2.

⁴We notice that in Neural LP [52], DRUM [38], etc., they add another reversed query (?, q, t) with answer *h* for each triplet. But we only use query (h, q, ?) for fair comparison.

4.2.1. Novel indicators on selected datasets

We calculate the numerical features of KG datasets using the indicators proposed in Section 2.2, which helps to better comprehend the reasoning task over these knowledge graphs. Above all, considering that learning collections of relational rules is a type of *statistical relational learning* [22], these statistical properties provide a complement to currently popular evaluation metrics, such as MRR and Hit@k.

Saturation. The *macro*, *micro* and *comprehensive* saturations measure the probability of a rule pattern occurring in a certain relational subgraph $\mathcal{G}(p)$ from different angles. However, the computation can be exceedingly costly due to the approximate complexity $\mathcal{O}(|\mathcal{P}| \cdot |\mathcal{P}|^L \cdot |\mathcal{G}| \cdot \omega) = \mathcal{O}(|\mathcal{P}|^{L+1} \cdot |\mathcal{G}| \cdot \omega)$, where $|\mathcal{P}|^L$ is the size of rule set \mathcal{H}^L , *i.e.*, the total number of rules of length L, and ω indicates how time-consuming to compute the number of unique paths following pattern \mathbf{p}_l pointing from h to t given \mathbf{p}_l and (h, q, t). Thus, it is more preferable to randomly sample a subgraph of the existing KG first, and then compute the saturations when encountering a large dataset. We select some predicates and their relating rules with most popular saturations from the Family dataset and show them in Table 2. We also present the statistics about UMLS in the appendix.

Table 2: Saturations of the Family dataset (without sampling). The rule length is fixed to 2. $\gamma_q^{\mathbf{p}_l}$, $\delta_q^{\mathbf{p}_l}$, $\eta_q^{\mathbf{p}_l}$ are *macro*, *micro* and *comprehensive* saturations. The results relating to a predicate are sorted by the comprehensive saturation in descending order.

Rule	⇒	Predicate	$\gamma_q^{\mathbf{p}_l}$	$\delta_q^{\mathbf{p}_l}$	$\eta_q^{\mathbf{p}_l}$
$X \xrightarrow{\text{motherOf}} Z \xrightarrow{\text{sonOf}} Y$	⇒	$X \xrightarrow{\text{wifeOf}} Y$.47	.35	.17
$X \xrightarrow{\texttt{motherOf}} Z \xrightarrow{\texttt{daughterOf}} Y$	⇒		.36	.24	.09
$X \xrightarrow{\texttt{fatherOf}} Z \xrightarrow{\texttt{sonOf}} Y$	⇒	$X \xrightarrow{\text{husbandOf}} Y$.47	.35	.17
$X \xrightarrow{\text{fatherOf}} Z \xrightarrow{\text{daughterOf}} Y$	⇒		.36	.24	.09
$X \xrightarrow{\texttt{wifeOf}} Z \xrightarrow{\texttt{fatherOf}} Y$	⇒	$X \xrightarrow{\texttt{motherOf}} Y$	1.	.34	.34
$X \xrightarrow{\text{motherOf}} Z \xrightarrow{\text{brotherOf}} Y$	⇒		.70	.27	.19
$X \xrightarrow{\text{motherOf}} Z \xrightarrow{\text{sisterOf}} Y$	⇒		.62	.22	.14
$X \xrightarrow{\texttt{sisterOf}} Z \xrightarrow{\texttt{sonOf}} Y$	⇒	$X \xrightarrow{\texttt{daughterOf}} Y$.68	.25	.17
$X \xrightarrow{\texttt{sisterOf}} Z \xrightarrow{\texttt{daughterOf}} Y$	\Rightarrow		.61	.20	.12
$X \xrightarrow{\text{daughterOf}} Z \xrightarrow{\text{husbandOf}} Y$	\Rightarrow		.46	.15	.07
$X \xrightarrow{\text{daughterOf}} Z \xrightarrow{\text{wifeOf}} Y$	⇒		.46	.14	.06
$X \xrightarrow{\text{brotherOf}} Z \xrightarrow{\text{brotherOf}} Y$	⇒	$X \xrightarrow{\texttt{brotherOf}} Y$.86	.14	.12
$X \xrightarrow{\text{nephewOf}} Z \xrightarrow{\text{uncleOf}} Y$	\Rightarrow		.77	.13	.10
$X \xrightarrow{\text{brotherOf}} Z \xrightarrow{\text{sisterOf}} Y$	⇒		.81	.13	.10
$X \xrightarrow{\texttt{sonOf}} Z \xrightarrow{\texttt{fatherOf}} Y$	⇒		.100	.08	.08
$X \xrightarrow{\text{nephewOf}} Z \xrightarrow{\text{auntOf}} Y$	⇒		.68	.11	.08
$X \xrightarrow{\text{brotherOf}} Z \xrightarrow{\text{uncleOf}} Y$	⇒	$X \xrightarrow{\texttt{uncleOf}} Y$.85	.23	.20

$X \xrightarrow{\texttt{uncleOf}} Z \xrightarrow{\texttt{brotherOf}} Y$	⇒		.82	.22	.18
$X \xrightarrow{\texttt{brotherOf}} Z \xrightarrow{\texttt{auntOf}} Y$	⇒		.78	.22	.17
$X \xrightarrow{\texttt{uncleOf}} Z \xrightarrow{\texttt{sisterOf}} Y$	⇒		.74	.18	.13
$X \xrightarrow{\text{brotherOf}} Z \xrightarrow{\text{fatherOf}} Y$	\Rightarrow		.62	.09	.06
$X \xrightarrow{\text{brotherOf}} Z \xrightarrow{\text{motherOf}} Y$	⇒		.38	.05	.02
$X \xrightarrow{\text{nephewOf}} Z \xrightarrow{\text{brotherOf}} Y$	⇒	$X \xrightarrow{\text{nephewOf}} Y$.86	.25	.21
$X \xrightarrow{\text{nephewOf}} Z \xrightarrow{\text{sisterOf}} Y$	\Rightarrow		.79	.22	.17
brotherOf nephewOf					
$X \Longrightarrow Z \Longrightarrow Y$	\Rightarrow		.79	.21	.16
$X \xrightarrow{\text{brotherOf}} Z \xrightarrow{\text{nieceOf}} Y$ $X \xrightarrow{\text{brotherOf}} Z \xrightarrow{\text{nieceOf}} Y$	ŕ		.79 .72		
brotherOf nieceOf	⇒			.17	.12

We use rule motherOf(X, Z) \land sonOf(Z, Y) \Rightarrow wifeOf(X, Y) as an example in Table 2, where the left part of the rule is denoted as \mathbf{p}_l and the right q. This rule can be translated that if X is mother of Z and Z is son of Y, then we can infer that X is wife of Y. The macro saturation $\gamma_q^{\mathbf{p}_l} = 0.47$ means that 47% of the factual triplets whose predicate is wifeOf cover the reasoning rule motherOf \land sonOf. In Table 2, $\gamma_q^{\mathbf{p}_l}$ roughly tells the percentage of a potential rule pattern in subgraph $\mathcal{G}(q)$, whereas the micro saturation contains more detailed information focused on one triplet. $\delta_q^{\mathbf{p}_l} = 0.35$ represents that on average, among all rule paths no longer than L that could reason out the predicate daughterOf, more than one third of them follow the pattern motherOf \land sonOf, which is fairly a high proportion. Finally we heuristically propose comprehensive saturation as a global metric that combines these two factors and may individually serve as a score of a rule where higher the score indicates more obvious statistical features during inference.

Apart from this, we want to share some more heuristic opinions upon *saturations*. Firstly we can say the rule wifeOf \land fatherOf is *macro-saturated* with regard to the predicate motherOf, because of its $\gamma_q^{\mathbf{p}_l} = 1$. When saturation of a rule increases, it demonstrates that the rule is more saturated in comparison to other rules. Secondly, the rules with high saturation shown in Table 2 gain distinguished comprehensibility by human as a reasoning pattern, thus *saturation* may be a valuable complementary indicator to evaluate the performance and interpretability of a knowledge graph reasoning model. To the end, during the computation of saturations, we are seemingly in a process of performing a type of *frequent pattern mining* [16, 1, 12], which may be a future ground of research in the area of knowledge graph reasoning.

Bifurcation. Then we report on observations about *bifurcation* which is defined on a particular predicate. We choose a small group of predicates from several datasets as illustrated in Table 3. Meanwhile, models in this work are evaluated over queries in form of (h, q, ?), so that we solely calculate and show the forward bifurcation (*i.e.* f w-bif $ur^q(\lambda)$). We will put more statistics about *bifurcation* in the appendix as well.

Table 3 shows the intuitive diversity of bifurcation between predicates within each dataset in multi-target case. First we can pay attention to the predicate uncleOf in the Family dataset, whose bifurcation with $\lambda = 2$ is 84%, meaning that most of the uncles have more than two nieces (nephews). The difference between two consecutive numbers in the same row is also of great value, e.g., the bifurcation with $\lambda = 2$ and $\lambda = 3$ for the predicate daughterOf is 84% and 0 respectively, which means that 84% of the daughters in the Family dataset have two parents (84 - 0 = 84), and none of them have more than two parents (f w-bif $ur^q(3) = 0$).

Table 3

		fw -bi $fur^q(\lambda)$					
		$\lambda = 2$	$\lambda = 3$	$\lambda = 4$	$\lambda = 5$	$\lambda = 6$	$\lambda = 7$
	husbandOf	14	2	1	0	0	0
	wifeOf	8	1	0	0	0	0
F aura 11 a	sonOf	85	0	0	0	0	0
Family	daughterOf	84	0	0	0	0	0
	brotherOf	77	57	42	30	23	18
	uncleOf	84	74	64	52	44	39
	issueIn	99	0	0	0	0	0
UMLS	precede	93	93	93	93	50	0
UNILS	prevents	100	100	100	100	100	40
	associatedWith	78	64	61	58	56	53
	hasPart	38	21	15	11	9	7
\A/NL 10	${\sf memberOfDomainUsage}$	84	52	48	48	44	44
WN-18	memberOfDomainTopic	68	58	48	40	35	31
	member Of Domain Region	53	35	29	24	21	19

Bifurcation(%) of Family, UMLS and WN-18. The first column lists selected datasets and the predicates are shown on the second column.

Table 4

Knowledge graph completion performance comparison. Hit@k is in %.

	Family				Kinship		UMLS			
	MRR	Hit@1	Hit@3	MRR	Hit@1	Hit@3	MRR	Hit@1	Hit@3	
TransE	.14	4	16	.10	2	8	.13	1	10	
DistMult	.30	11	35	.20	5	18	.09	.6	3	
ComplEx	.35	15	42	.22	7	23	.13	9	2	
TuckER	.33	13	39	.18	3	15	.11	2	6	
RotatE	.41	22	48	.26	9	26	.15	4	12	
ConvE	.20	8	22	.17	2	11	.12	1	9	
RNNLogic	.27	15	32	.28	11	31	.21	8	21	
Neural LP	.50	34	57	.25	9	26	.26	11	27	
DRUM	.52	35	60	.29	12	30	.28	14	30	
MPLR	.64	54	68	.31	16	33	.36	25	36	

4.2.2. Results on knowledge graph completion

We evaluate our model in comparison with some baselines⁵ on KG completion benchmarks as stated in Section 4.1.1 and Section 4.1.2. Since Neural LP [52], DRUM [38] and ours all follow a similar framework, we ensure the same hyperparameter setting during evaluation on these models, where the maximum rule length *L* is 2 and the rank of the estimator is R = 3. Part of the results are summarized in Table 4, and more are available in the appendix.

It is clear that our MPLR achieves state-of-the-art results at all metrics on datasets listed in Table 4 among all methods, as one can see an obvious improvement on almost all datasets. Apart from this, our model outperforms Neural LP and DRUM on two real-world datasets shown in the appendix. We conjecture that this is due to the optimization that enables our model to utilize more training data at a time and the advancement in multi-target cases.

Notably, it is not fair to compare MPLR with embedding-based methods solely on the aforementioned metrics, because they are black boxes inside that do not provide interpretability, while our model has advantages in this area. We will show some of the rules mined by our model later.

To demonstrate more details about the capability of models to induce logical rules, we compare our model against

⁵The URLs we use to implement these models are listed in App. B.

	0	,		•	•				
		husbandC	Df		wifeOf			sonOf	
	MRR	Hit@1	Hit@3	MRR	Hit@1	Hit@3	MRR	Hit@1	Hit@3
Neural LP [52]	.49	21	77	.48	25	69	.76	69	80
DRUM [38]	.46	15	77	.54	27	69	.79	69	88
MPLR	.78	75	80	.72	70	73	.79	68	89
	c	laughter(Df		brotherO	f		uncleOf	
	MRR	Hit@1	Hit@3	MRR	Hit@1	Hit@3	MRR	Hit@1	Hit@3
Neural LP [52]	.70	63	71	.51	30	62	.27	10	28
DRUM [38]	.75	65	82	.54	35	64	.42	26	47
MPLR	.75	65	80	.67	55	71	.45	32	46

Results of reasoning on the Family dataset for specific predicates. Hit@k is in %.

Table 5

Table 6					
Bifurcation(%)	on	test	data	of	Family.

	fw - $bifur^q(\lambda)$						
	$\lambda = 2$	$\lambda = 3$	$\lambda = 4$				
husbandOf	2	0	0				
wifeOf	1	0	0				
sonOf	3	0	0				
daughterOf	5	0	0				
brotherOf	23	4	1				
uncleOf	40	11	2				

other two models in neural logic programming upon specific predicates. We choose the Family dataset for better visual availability and the results are shown in Table 5.

Compared with Neural LP and DRUM, our MPLR witnesses a significant improvement on almost all metrics of predicates. Moreover, during the experiment, we discover that evaluating a reasoning model simply on Hit@k lacks overallness and precision. The metric Hit@k depends not only on the performance of model, but also the indicator *bifurcation*. As analysed in Table 3, the bifurcations of predicate daughterOf shows that 16% of the daughters have only one parent and 84% of them have two. Thus, Hit@1 of any model should be at most 57% (14% + 84%/2) on the whole KG. In fact, assume all of the daughters have only two parents, *i.e.*, fw-bifur^q(2) = 100% and fw-bifur^q(3) = 0, then there should be at most one parent of each daughter ranking the first, and the other not the first, therefore the maximum of Hit@1 is 50%.

To explain the results shown in Table 5, we further compute the bifurcation on test data of Family, as shown in Table 6. The maximum Hit@1 of daughterOf on test data should be 97.5%. Meanwhile, higher f w-bi $f ur^{q}(\lambda)$ empirically means that it is harder to get a higher Hit@k for $k < \lambda$. The same procedure may be easily adapted to obtain the upper bound of Hit@k of a model at any knowledge graph completion task.

4.3. Experiment on interpretability of mined rules

Neural LP framework successfully combines structure learning and parameter learning. It not only induces multiple logical rules to capture the complex structure in the knowledge graph, but also learns to distribute confidences on rules [52]. In addition to the evolution on KG completion task in multi-target situation, our model also succeeds Neural LP on interpretability and further, becomes more interpretable to human. Throughout this section we use the Family dataset for visualization purposes as it is more tangible. Other datasets like UMLS produce similar outputs.

We sort the rules generated by MPLR according to their assigned confidences and show top rules in Table 7. To be honest, because of the constraints on expressiveness, there are logically incorrect rules mined by this model, which is highlighted by red color in the table. We will explain this in the next section. For more learned logical rules, please refer to App. E.

		Tuniny uutuset.
Rule	⇒	Predicate
$X \xrightarrow{\texttt{motherOf}} Z \xrightarrow{\texttt{daughterOf}} Y$	⇒	$X \xrightarrow{\text{wifeOf}} Y$
$X \xrightarrow{\text{motherOf}} Z \xrightarrow{\text{sonOf}} Y$	⇒	
$X \xrightarrow{\texttt{wifeOf}} Z \xrightarrow{\texttt{fatherOf}} Y$	⇒	$X \xrightarrow{\texttt{motherOf}} Y$
$X \xrightarrow{\text{motherOf}} Z \xrightarrow{\text{sisterOf}} Y$	⇒	
$X \xrightarrow{\text{wifeOf}} Z \xrightarrow{\text{wifeOf}} Y$	⇒	
$X \xrightarrow{\text{motherOf}} Z \xrightarrow{\text{brotherOf}} Y$	⇒	
$X \xrightarrow{\text{brotherOf}} Z \xrightarrow{\text{fatherOf}} Y$	⇒	$X \xrightarrow{\texttt{uncleOf}} Y$
$X \xrightarrow{\texttt{uncleOf}} Z \xrightarrow{\texttt{brotherOf}} Y$	⇒	
$X \xrightarrow{\texttt{brotherOf}} Z \xrightarrow{\texttt{motherOf}} Y$	\Rightarrow	
$X \xrightarrow{\texttt{motherOf}} Z \xrightarrow{\texttt{brotherOf}} Y$	⇒	
$X \xrightarrow{\texttt{sisterOf}} Z \xrightarrow{\texttt{brotherOf}} Y$	⇒	
$X \xrightarrow{\texttt{uncleOf}} Z \xrightarrow{\texttt{sisterOf}} Y$	⇒	

 Table 7

 Top rules learned by MPLR on the Family dataset.

We can see the rules are of high quality and of good diversity, although there are few inappropriate ones. More importantly, the mined rules shown in Table 7 reaches a great agreement with high-saturated rules in Table 2, which indeed reflects the power of *reasoning saturation* as an indicator and on the other hand depicts the strong interpretability of MPLR.

4.4. Discussion on Neural LP framework

Despite the fact that Neural LP is an end-to-end gradient-based KG reasoning framework and fills in the gap between traditional KG reasoning models (*e.g.* embedding methods) and interpretability, through close observation on datasets and analysis on formulas, we discover that there also exist some restrictions for Neural LP-based algorithms:

- 1. As proved in [38], current framework inevitably mines incorrect rules with high confidences, *i.e.*, if there are several rules sharing one or more predicates, confidences of rules would be coupled mutually. Intuitively, this is because Eq. (17) distributes the score of a rule to the predicates that constitute the rule at different hops. For instance, brotherOf ∧ sonOf and brotherOf ∧ sisterOf share brotherOf at first hop. However, in case our query is sonOf, if brotherOf wins high confidence at first hop, the score of the second rule may not be too low, which is absolutely an incorrect result. This reduces the interpretability of the output rules.
- 2. Present models are faced with the dilemma where there would be invertible relation pairs and rules of varied lengths mixing up. (i) A relation pair (R_1, R_2) is invertible if there simultaneously exist two triplets (h, R_1, t) and (t, R_2, h) in a KG. (ii) The KG example shown in Fig. 4 consists of candidate rules of length 2, 3 and 4 for query brotherOf(x, y). These two factors jointly may cause invalid induction results, under the condition that we choose an improper hyperparameter L as the maximum length of rules, e.g., if we set L = 4, the rule path sonOf(x, v) \land motherOf(v, x) \land sonOf(x, v) \land motherOf(v, y) \Rightarrow brotherOf(x, y) is possible but meaningless. This is also essentially due to the distribution of confidences brought by Eq. (17), and thus impedes the way for multi-hop reasoning over long rules.
- 3. A high ranking of an entity results not solely from a top-scored rule, but also a number of relatively low-scored rules. As formulated in Section 3.1, the product of vector-matrix multiplication is a scalar representing the number of unique paths, and the final score of the entity is computed by summing up the confidences of all paths. Again, metrics like MRR and Hit@k only assess models in terms of the ranking of the desired entity,

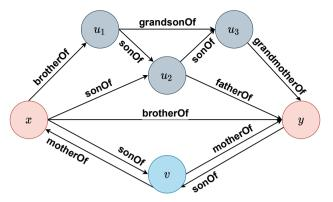


Figure 4: An example to demonstrate the dilemma of existing KG reasoning models to effectively induce among rules of different lengths. brotherOf(x, y) is the query in this example, and there are multiple rules that guide a way from x to the answer y.

rather than the quality of mined reasoning rules. Thus, models following the Neural LP framework with high MRR and Hit@k may be better suited to tasks like question answering or relation completion [18], but this may not be applied to rule mining.

5. Conclusions

In this paper, we firstly propose novel indicators that help to understand knowledge graph reasoning tasks and to serve as a supplement to the existing metrics (*e.g.* Hit@*k*) for evaluating models. The *saturation* measures the possibility of a rule being a plausible inference for a relation, which fills in the blanks of judging the interpretability of mined rules. While the *bifurcation*, computing the proportion of instances with multiple reasoning destinations, is useful for enhancing the power of MMR and Hit@*k*. Then we address the problem of learning rules from knowledge graphs in multi-target cases where a model called MPLR is proposed. MPLR improves the Neural LP framework in order to allow more queries fed in one batch, thus fits in multi-target scenarios. Experiment results have shown that our proposed method improves performance on several knowledge graph reasoning datasets and owns strong interpretability, under the evaluation of traditional metrics and our newly suggested ones. In the future, we would like to break the limitation of our current model for multi-hop reasoning where the rules are much longer.

Competing Interests

We declare no competing interests.

Acknowledgment

The work of this paper is supported by the "National Key R&D Program of China" (2020YFB2009502), "the Fundamental Research Funds for the Central Universities" (Grant No. HIT.NSRIF.2020098).

A. Extension to table 2: saturations of UMLS

Table 8

Saturations of UMLS (without sampling). The rule length is fixed to 2. $\gamma_q^{\mathbf{p}_l}$, $\delta_q^{\mathbf{p}_l}$, $\eta_q^{\mathbf{p}_l}$ are *macro*, *micro* and *comprehensive* saturations. The results are sorted by the comprehensive saturation in descending order.

	-				
Rule	\Rightarrow	Predicate	$\gamma_q^{\mathbf{p}_l}$	$\delta_q^{\mathbf{p}_l}$	$\eta_q^{\mathbf{p}_l}$
$X \xrightarrow{\text{manifestationOf}} Z \xrightarrow{\text{resultOf}} Y$	\Rightarrow	$X \xrightarrow{\text{manifestationOf}} Y$	1.	.05	.05
$X \xrightarrow{\text{manifestationOf}} Z \xrightarrow{\text{affects}} Y$	\Rightarrow		.91	.04	.04
$X \xrightarrow{\text{manifestationOf}} Z \xrightarrow{\text{processOf}} Y$	\Rightarrow		.91	.04	.04
$X \xrightarrow{\text{resultOf}} Z \xrightarrow{\text{resultOf}} Y$	⇒		.71	.05	.04
$X \xrightarrow{\text{resultOf}} Z \xrightarrow{\text{affects}} Y$	⇒		.75	.04	.03
$X \xrightarrow{\text{interactWith}} Z \xrightarrow{\text{performs}} Y$	⇒	$X \xrightarrow{\text{performs}} Y$.83	.31	.26
$X \xrightarrow{\text{isA}} Z \xrightarrow{\text{performs}} Y$	⇒		.83	.13	.11
$X \xrightarrow{\text{performs}} Z \xrightarrow{\text{isA}} Y$	\Rightarrow		.33	.16	.05
$X \xrightarrow{\text{interactWith}} Z \xrightarrow{\text{ingredientOf}} Y$	⇒	$X \xrightarrow{\texttt{ingredientOf}} Y$.96	.61	.52
$X \xrightarrow{\text{isA}} Z \xrightarrow{\text{ingredientOf}} Y$	⇒		.86	.32	.31
$X \xrightarrow{\text{interactWith}} Z \xrightarrow{\text{exhibits}} Y$	⇒	$X \xrightarrow{\text{exhibits}} Y$.87	.29	.25
$X \xrightarrow{\text{exhibits}} Z \xrightarrow{\text{affects}} Y$	⇒		1.	.21	.21
$X \xrightarrow{\text{isA}} Z \xrightarrow{\text{exhibits}} Y$	⇒		.87	.15	.13
$X \xrightarrow{\text{performs}} Z \xrightarrow{\text{affects}} Y$	⇒		.40	.07	.03

B. Model URLs

The models we use are available at the following URLs:

- TransE, DistMult and ComplEx [7] (2019)
- TuckER [2] (2019)
- RotatE [40] (2018)
- ConvE [9] (2018)
- RNNLogic [34] (2021)
- Neural LP [53] (2017)
- DRUM [37] (2019)
- MPLR (ours) [49] (2021)

C. Extension to table 3: bifurcation of all datasets

Table 9

 $\mathsf{Bifurcation}(\%)$ of all datasets. The first column lists selected datasets and the predicates are shown on the second column.

		fw -bi $fur^q(\lambda)$					
		$\lambda = 2$	$\lambda = 3$	$\lambda = 4$	$\lambda = 5$	$\lambda = 6$	$\lambda = 7$
	position	94	92	92	92	91	89
	nominatedFor	93	89	86	81	79	76
	awardWinner	74	59	48	41	33	29
FB15K-237	award	66	46	33	25	19	14
FB15K-257	list	17	11	0	0	0	0
	participant	16	6	2	1	1	0
	season	1	1	1	94	90	90
	artist	67	67	67	67	67	67
	alsoSee	48	23	11	6	2	1
WN18	hypernym	2	0	0	0	0	0
VVINIO	hyponym	56	35	24	18	14	11
	partOf	16	4	1	0	0	0
	auntOf	85	74	65	54	49	44
	fatherOf	42	26	17	12	07	05
Family	motherOf	53	35	22	14	08	06
Family	nephewOf	82	70	55	43	34	28
	nieceOf	87	73	60	49	41	36
	sisterOf	82	65	52	35	29	24
	manifestationOf	100	82	82	82	82	82
	evaluationOf	100	100	100	100	100	100
UMLS	performs	100	100	100	100	100	100
ONLS	ingredientOf	0	0	0	0	0	0
	interactWith	93	87	80	73	67	62
	resultOf	60	57	57	57	57	57
	term25	67	33	0	0	0	0
	term22	69	55	43	33	31	27
Kinship	term19	50	50	50	50	25	0
	term18	91	76	61	49	42	38
	term14	75	67	58	42	8	8

D. Extension to table 4: results on FB15K-237 and WN18

Knowledge graph completion results on FB15K-237 and WN18. Hit@k is in %.								
	FB15K-237			WN18				
	MRR	Hit@1	Hit@3	MRR	Hit@1	Hit@3		
TransE	.21	12	23	.23	2	37		
DistMult	.24	15	26	.53	39	62		
ComplEx	.23	14	25	.60	47	67		
TuckER	.25	18	26	.57	45	65		
RotatE	.11	5	11	.22	15	24		
ConvE	.27	16	23	.22	15	22		
RNNLogic	.11	8	11	.01	1	1		
Neural LP	.20	15	22	.13	2	13		
DRUM	.20	15	22	.13	4	13		
MPLR	.20	16	23	.16	9	15		

Table 10

E. Extension to table 7: more mined rules from the Family dataset

Table 11

Rules learned by MPLR on the Family dataset. Rules are sorted by their confidences in descending order.

Rule	⇒	Predicate
$X \xrightarrow{\text{sisterOf}} Z \xrightarrow{\text{sonOf}} Y$	⇒	$X \xrightarrow{\texttt{daughterOf}} Y$
$X \xrightarrow{\texttt{sisterOf}} Z \xrightarrow{\texttt{daughterOf}} Y$	\Rightarrow	
$X \xrightarrow{\text{daughterOf}} Z \xrightarrow{\text{wifeOf}} Y$	⇒	
$X \xrightarrow{\text{brotherOf}} Z \xrightarrow{\text{nephewOf}} Y$	⇒	$X \xrightarrow{\text{nephewOf}} Y$
$X \xrightarrow{\text{brotherOf}} Z \xrightarrow{\text{nieceOf}} Y$	⇒	
$X \xrightarrow{\text{sisterOf}} Z \xrightarrow{\text{sisterOf}} Y$	⇒	$X \xrightarrow{\text{sisterOf}} Y$
$X \xrightarrow{\text{daughterOf}} Z \xrightarrow{\text{motherOf}} Y$	⇒	
$X \xrightarrow{\text{sisterOf}} Z \xrightarrow{\text{brotherOf}} Y$	⇒	
$X \xrightarrow{\text{sisterOf}} Z \xrightarrow{\text{motherOf}} Y$	⇒	$X \xrightarrow{\texttt{auntOf}} Y$
$X \xrightarrow{\texttt{auntOf}} Z \xrightarrow{\texttt{sisterOf}} Y$	\Rightarrow	
$X \xrightarrow{\texttt{fatherOf}} Z \xrightarrow{\texttt{fatherOf}} Y$	⇒	
$X \xrightarrow{\text{sisterOf}} Z \xrightarrow{\text{fatherOf}} Y$	⇒	

References

- Agrawal, R., Srikant, R., et al., 1994. Fast algorithms for mining association rules, in: Proc. 20th int. conf. very large data bases, VLDB, Citeseer. pp. 487–499.
- [2] Balažević, I., Allen, C., Hospedales, T.M., 2019. Tucker. https://github.com/ibalazevic/TuckER.
- [3] Balažević, I., Allen, C., Hospedales, T.M., 2019. Tucker: Tensor factorization for knowledge graph completion. arXiv preprint arXiv:1901.09590.
- [4] Bollacker, K., Evans, C., Paritosh, P., Sturge, T., Taylor, J., 2008. Freebase: a collaboratively created graph database for structuring human knowledge, in: Proceedings of the 2008 ACM SIGMOD international conference on Management of data, pp. 1247–1250.
- [5] Bordes, A., Usunier, N., Garcia-Duran, A., Weston, J., Yakhnenko, O., 2013. Translating embeddings for modeling multi-relational data. Advances in neural information processing systems 26.
- [6] Cohen, W.W., 2016. Tensorlog: A differentiable deductive database. arXiv preprint arXiv:1605.06523 .
- [7] Costabello, L., Pai, S., Van, C.L., McGrath, R., McCarthy, N., Tabacof, P., 2019. AmpliGraph: a Library for Representation Learning on Knowledge Graphs. URL: https://doi.org/10.5281/zenodo.2595043, doi:10.5281/zenodo.2595043.
- [8] Dettmers, T., Minervini, P., Stenetorp, P., Riedel, S., 2018a. Convolutional 2d knowledge graph embeddings, in: Thirty-second AAAI conference on artificial intelligence.
- [9] Dettmers, T., Pasquale, M., Pontus, S., Riedel, S., 2018b. Conve. https://github.com/TimDettmers/ConvE.
- [10] Ding, M., Zhou, C., Chen, Q., Yang, H., Tang, J., 2019. Cognitive graph for multi-hop reading comprehension at scale. arXiv preprint arXiv:1905.05460.
- [11] Dong, X., Gabrilovich, E., Heitz, G., Horn, W., Lao, N., Murphy, K., Strohmann, T., Sun, S., Zhang, W., 2014. Knowledge vault: A web-scale approach to probabilistic knowledge fusion, in: Proceedings of the 20th ACM SIGKDD international conference on Knowledge discovery and data mining, pp. 601–610.
- [12] Dür, W., Vidal, G., Cirac, J.I., 2000. Three qubits can be entangled in two inequivalent ways. Physical Review A 62, 062314.
- [13] Faudree, J.R., Faudree, R.J., Schmitt, J.R., 2011. A survey of minimum saturated graphs. The Electronic Journal of Combinatorics 1000, DS19–Jul.
- [14] Guu, K., Miller, J., Liang, P., 2015. Traversing knowledge graphs in vector space. arXiv preprint arXiv:1506.01094 .
- [15] Hajnal, A., 1965. A theorem on k-saturated graphs. Canadian Journal of Mathematics 17, 720–724.
- [16] Han, J., Pei, J., Yin, Y., Mao, R., 2004. Mining frequent patterns without candidate generation: A frequent-pattern tree approach. Data mining and knowledge discovery 8, 53–87.
- [17] Hochreiter, S., Schmidhuber, J., 1997. Long short-term memory. Neural computation 9, 1735–1780.
- [18] Ji, S., Pan, S., Cambria, E., Marttinen, P., Philip, S.Y., 2021. A survey on knowledge graphs: Representation, acquisition, and applications. IEEE Transactions on Neural Networks and Learning Systems.
- [19] Kathryn, W.W.C.F.Y., Mazaitis, R., 2018. Tensorlog: Deep learning meets probabilistic databases. Journal of Artificial Intelligence Research 1, 1–15.
- [20] Kingma, D.P., Ba, J., 2014. Adam: A method for stochastic optimization. arXiv preprint arXiv:1412.6980.
- [21] Kok, S., Domingos, P., 2007. Statistical predicate invention, in: Proceedings of the 24th international conference on Machine learning, pp. 433–440.
- [22] Koller, D., Friedman, N., Džeroski, S., Sutton, C., McCallum, A., Pfeffer, A., Abbeel, P., Wong, M.F., Meek, C., Neville, J., et al., 2007. Introduction to statistical relational learning. MIT press.
- [23] Lao, N., Cohen, W.W., 2010. Relational retrieval using a combination of path-constrained random walks. Machine learning 81, 53–67.
- [24] Lin, B.Y., Chen, X., Chen, J., Ren, X., 2019. Kagnet: Knowledge-aware graph networks for commonsense reasoning. arXiv preprint arXiv:1909.02151.
- [25] Lin, Y., Liu, Z., Sun, M., Liu, Y., Zhu, X., 2015. Learning entity and relation embeddings for knowledge graph completion, in: Twenty-ninth AAAI conference on artificial intelligence.
- [26] Miller, G.A., 1995. Wordnet: a lexical database for english. Communications of the ACM 38, 39-41.
- [27] Miller, G.A., 1998. WordNet: An electronic lexical database. MIT press.
- [28] Muggleton, S., De Raedt, L., 1994. Inductive logic programming: Theory and methods. The Journal of Logic Programming 19, 629–679.
- [29] MYCIN, E.S., 1976. Computer-based medical consultations.
- [30] Newell, A., Shaw, J.C., Simon, H.A., 1959. Report on a general problem solving program, in: IFIP congress, Pittsburgh, PA. p. 64.
- [31] Nickel, M., Murphy, K., Tresp, V., Gabrilovich, E., 2015. A review of relational machine learning for knowledge graphs. Proceedings of the IEEE 104, 11–33.
- [32] Paszke, A., Gross, S., Massa, F., Lerer, A., Bradbury, J., Chanan, G., Killeen, T., Lin, Z., Gimelshein, N., Antiga, L., et al., 2019. Pytorch: An imperative style, high-performance deep learning library. Advances in neural information processing systems 32, 8026–8037.
- [33] Qu, M., Chen, J., Xhonneux, L.P., Bengio, Y., Tang, J., 2020. Rnnlogic: Learning logic rules for reasoning on knowledge graphs. arXiv preprint arXiv:2010.04029.
- [34] Qu, M., Chen, J., Xhonneux, L.P., Bengio, Y., Tang, J., 2021. Rnnlogic. https://github.com/DeepGraphLearning/RNNLogic.
- [35] Qu, M., Tang, J., 2019. Probabilistic logic neural networks for reasoning. arXiv preprint arXiv:1906.08495 .
- [36] Richardson, M., Domingos, P., 2006. Markov logic networks. Machine learning 62, 107-136.
- [37] Sadeghian, A., Armandpour, M., Ding, P., Wang, D.Z., 2019a. Drum. https://github.com/alisadeghian/DRUM.
- [38] Sadeghian, A., Armandpour, M., Ding, P., Wang, D.Z., 2019b. Drum: End-to-end differentiable rule mining on knowledge graphs. arXiv preprint arXiv:1911.00055.
- [39] Stokman, F.N., de Vries, P.H., 1988. Structuring knowledge in a graph, in: Human-computer interaction. Springer, pp. 186–206.
- [40] Sun, Z., Deng, Z.H., Nie, J.Y., Tang, J., 2018. Knowledgegraphembedding. https://github.com/DeepGraphLearning/ KnowledgeGraphEmbedding.

- [41] Sun, Z., Deng, Z.H., Nie, J.Y., Tang, J., 2019. Rotate: Knowledge graph embedding by relational rotation in complex space. arXiv preprint arXiv:1902.10197.
- [42] Teru, K.K., Hamilton, W.L., 2020. Inductive relation prediction on knowledge graphs. ICML, Virtual .
- [43] Toutanova, K., Chen, D., 2015. Observed versus latent features for knowledge base and text inference, in: Proceedings of the 3rd workshop on continuous vector space models and their compositionality, pp. 57–66.
- [44] Trouillon, T., Welbl, J., Riedel, S., Gaussier, É., Bouchard, G., 2016. Complex embeddings for simple link prediction, in: International conference on machine learning, PMLR. pp. 2071–2080.
- [45] Wang, P., Dou, D., Wu, F., de Silva, N., Jin, L., 2019a. Logic Rules powered knowledge graph embedding. arXiv:1903.03772 [cs] arXiv:1903.03772.
- [46] Wang, P.W., Stepanova, D., Domokos, C., Kolter, J.Z., 2019b. Differentiable learning of numerical rules in knowledge graphs, in: International Conference on Learning Representations.
- [47] Wang, W.Y., Mazaitis, K., Cohen, W.W., 2013. Programming with personalized pagerank: a locally groundable first-order probabilistic logic, in: Proceedings of the 22nd ACM international conference on Information & Knowledge Management, pp. 2129–2138.
- [48] Wang, X., He, X., Cao, Y., Liu, M., Chua, T.S., 2019c. Kgat: Knowledge graph attention network for recommendation, in: Proceedings of the 25th ACM SIGKDD International Conference on Knowledge Discovery & Data Mining, pp. 950–958.
- [49] Wei, Y., Li, H., Xin, G., Wang, Y., Wang, B., 2021. Mplr. https://github.com/lirt1231/MPLR.
- [50] Xian, Y., Fu, Z., Muthukrishnan, S., De Melo, G., Zhang, Y., 2019. Reinforcement knowledge graph reasoning for explainable recommendation, in: Proceedings of the 42nd international ACM SIGIR conference on research and development in information retrieval, pp. 285–294.
- [51] Yang, B., Yih, W.t., He, X., Gao, J., Deng, L., 2014. Embedding entities and relations for learning and inference in knowledge bases. arXiv preprint arXiv:1412.6575.
- [52] Yang, F., Yang, Z., Cohen, W.W., 2017a. Differentiable learning of logical rules for knowledge base reasoning. arXiv preprint arXiv:1702.08367.
- [53] Yang, F., Yang, Z., Cohen, W.W., 2017b. Neural-lp. https://github.com/fanyangxyz/Neural-LP.
- [54] Yang, Y., Song, L., 2019. Learn to explain efficiently via neural logic inductive learning. arXiv preprint arXiv:1910.02481.
- [55] Zhang, W., Paudel, B., Wang, L., Chen, J., Zhu, H., Zhang, W., Bernstein, A., Chen, H., 2019. Iteratively learning embeddings and rules for knowledge graph reasoning, in: The World Wide Web Conference, pp. 2366–2377.
- [56] Zhang, Y., Chen, X., Yang, Y., Ramamurthy, A., Li, B., Qi, Y., Song, L., 2020. Efficient probabilistic logic reasoning with graph neural networks. arXiv preprint arXiv:2001.11850.