Gravitational background from dynamical binaries and detectability with 2G detector

Carole Périgois,^{1, *} Filippo Santoliquido,^{2,3,4} Yann Bouffanais,^{2,3,4} Ugo N. Di Carlo,^{2,3,4}

Nicola Giacobbo,^{2, 5} Sara Rastello,^{2, 3} Michela Mapelli,^{2, 3, 4} and Tania Regimbau¹

¹LAPP, CNRS, 9 Chemin de Bellevue, 74941 Annecy-le-Vieux, France

²Physics and Astronomy Department Galileo Galilei,

University of Padova, Vicolo dell'Osservatorio 3, I-35122, Padova, Italy

⁴INAF - Osservatorio Astronomico di Padova, Vicolo dell'Osservatorio 5, I-35122 Padova, Italy

⁵School of Physics and Astronomy & Institute for Gravitational Wave Astronomy,

University of Birmingham, Birmingham, B15 2TT, UK

(Dated: May 23, 2022)

We study the impact of young clusters on the gravitational wave background from compact binary coalescence. We simulate a catalog of sources from population I/II isolated binary stars and stars born in young clusters, corresponding to one year of observations with second-generation (2G) detectors. Taking into account uncertainties on the fraction of dynamical binaries and star formation parameters, we find that the background is dominated by the population of binary black holes, and we obtain a value of $\Omega_{gw}(25\text{Hz}) = 1.2^{+1.38}_{-0.65} \times 10^{-9}$ for the energy density, in agreement with the actual upper limits derived from the latest observation run of LIGO–Virgo. We demonstrate that a large number of sources in a specific corrected mass range yields to a bump in the background. This background could be detected with 8 years of coincident data by a network of 2G detectors.

I. INTRODUCTION

Gravitational wave (GW) astronomy started in September 2015 with the first detection of the merger of a binary black hole (BBH)[1] by the two American detectors Advanced LIGO (aLIGO[2]). In August 2017, after the detector Advanced Virgo (AdVirgo [3]) joined the network, the first observation of the coalescence of a binary neutron star (BNS) [4, 5], in coincidence with electromagnetic counterparts, brought GW astronomy in the multi-messenger era. After a few years and two upgrades of the detectors, aLIGO and AdVirgo have released an updated catalog of 50 events, with 39 new events detected in the first half of the the third observation run (O3a).

The compact binary coalescences (CBCs) that we are detecting now are loud and close events, suggesting that a larger number of unresolved sources at higher redshift, too faint to be detected individually, combine to create a background of GWs. This background has been intensively investigated in the past [6–12] and predicted to be detected a few years after the second generation (2G) detectors have reached their design sensitivities. In most studies, only CBCs formed through isolated evolution of population I/II binary stars have been considered (hereafter isolated binaries). In a recent work, including population III stars, Périgois et al.(2021, [13]) have shown that isolated binaries from population I/II stars are the main contribution in 2G detectors but that population III stars could dominate the residual background, after detected sources have been removed, in 3G detectors, increasing the amplitude and modifying the shape of the spectrum at low frequencies.

One of the new events detected during O3a, the BBH merger GW190521 [14, 15], might contain a black hole with a mass within the pair-instability mass gap [16–27], suggesting that the system may have been formed by successive dynamical encounters in a dense environment, and that this channel of formation may represent a non negligible fraction of the mergers [28–47]. Here, we study the contribution to the GW background of dynamical compact binaries formed in young star clusters using the simulated population presented in [48]. Young star clusters are a common birthplace of massive stars [49, 50] and a favorable environment for the dynamical assembly of BBHs [28, 30, 51–58]. As described in [32, 59], we generated our dynamical binary catalogs with the direct N-body code NBODY6++GPU [60], interfaced with the population-synthesis code MOBSE [61, 62]. For comparison, we also consider a population of isolated binaries obtained with the same population-synthesis code. In these simulations, the merger rate takes into account the star formation history and the metallicity evolution in the Universe [48].

In Section II, we present the models used to compute realistic catalogs of compact binaries; Section III describes the spectral properties of the GW background; In Section IV, we calculate the GW background for the different models; Finally, in Section V, we discuss the possible detection scenarios.

³INFN - Padova, Via Marzolo 8, I-35131 Padova, Italy

^{*} caroleperigois@outlook.com

II. CATALOG DESCRIPTION

A. Isolated CBCs

The isolated binary mergers have been simulated with the population-synthesis code MOBSE [61–64]. MOBSE is a vigorous upgrade¹ of BSE [65, 66], including up-to-date stellar wind models and recent prescriptions for electron-capture [67], core-collapse [68] and pair instability supernovae [22]. In particular, we assume the rapid core-collapse supernova model by [68] and we draw the natal kicks from $v_k = (1 - f_{\rm fb}) v_{\rm H05}$, where $v_{\rm H05}$ is randomly drawn from a Maxwellian distribution function with one-dimensional root mean square $\sigma = 15 \text{ km s}^{-1}$ and $f_{\rm fb}$ is the fallback parameter described in [68]. These prescriptions yield a minimum black hole mass of ~ 5 M_☉ and a maximum one of ~ 65 M_☉. However, only black holes with masses up to ~ 45 M_☉ merge within a Hubble time in isolated binaries, because of envelope loss during common envelope [69]. Binary evolution is implemented as in [66]. In particular, we describe the common envelope with the α formalism, assuming a value of $\alpha = 5$.

For the results presented here, we have simulated a total of 1.2×10^8 binaries, evenly divided among 12 metallicities: Z = 0.0002, 0.0004, 0.0008, 0.0012, 0.0016, 0.002, 0.004, 0.006, 0.008, 0.012, 0.016 and 0.02. Note that Z = 0.02is approximately the solar metallicity, according to the historical definition [70]. The initial mass of the primary component is sampled from a Kroupa mass function [71], while the mass of the secondary, the orbital period and the orbital eccentricity are drawn from the distributions presented in [72]. We refer to [63] for further details.

B. Dynamical CBCs

Our catalogs of dynamically formed CBCs are the result of 106'000 direct N-body simulations of young star clusters, previously described in [32] and [59]. Young star clusters are young (≤ 100 Myr) and dense (central density $\geq 10^3$ stars pc⁻³) stellar systems. Even if they are not as massive and as long-lived as globular clusters, they represent the most common channel of formation of massive stars [49, 50]. For this reason, a large fraction of black holes might be influenced by the dynamics of their parent star cluster before it gets disrupted and releases most of its stellar content in the galaxy field. In [28] and [30], we have shown that the dynamics of a young star cluster deeply affects the properties of BBHs: about half of the BBHs form by dynamical exchanges (hereafter, exchanged binaries) and even those that come from original binaries (i.e., binary stars that were already present in the initial conditions) suffer from dynamical encounters significantly. In the following, we refer to exchanged BBHs as *Exch* and to original BBHs as *Orig*.

As a result of dynamical evolution, the mass ratios and the total masses of dynamical CBCs are significantly different from those of isolated CBCs: dynamics produces more massive mergers and with more extreme mass ratios. We even find that $\sim 1\%$ of all BBH mergers from young star clusters contain a black hole with mass in the pair instability mass gap [31].

The dynamical CBCs considered in this work originate from star clusters with mass $M_{\rm SC}$ ranging from 300 to 30'000 M_{\odot} , randomly generated according to $dN/dM_{\rm SC} \propto M_{\rm SC}^{-2}$, consistent with the mass function of young star clusters [49]. They have been simulated for 100 Myr with the direct N-body code NBODY6++GPU [60], interfaced with MOBSE to guarantee that the stellar and binary evolution are implemented in the same way as in the isolated CBCs. All stars with mass > 5 M_{\odot} are initially members of binary systems. The masses, mass ratios and orbital properties of the original binary stars are drawn as in [72], for consistency with observations and with the isolated CBCs. We simulated star clusters with three different metallicities Z = 0.0002, 0.002 and 0.02. We refer to [32] and [59] for further details.

C. Cosmological evolution

Both isolated and dynamical CBCs are evolved across cosmic time with the semi-analytic code CosmoRate [48, 73]. The basic idea of CosmoRate is that the redshift evolution of CBCs depends on the star formation rate (SFR) density evolution, on the stellar metallicity evolution and on the delay time between formation and merger of the binary star. In particular, the merger rate density $\mathcal{R}(z)$ is calculated as

$$\mathcal{R}(z) = \int_{z_{\text{max}}}^{z} \psi(z') \, \frac{dt(z')}{dz'} \left[\int_{Z_{\text{min}}}^{Z_{\text{max}}} \eta(Z) \, \mathcal{F}(z', z, Z) \, dZ \right] \, dz', \tag{1}$$

 $^{^1}$ MOBSE is publicly available for download at http://demoblack.com/catalog_codes/mobse-public-version/.

where Z_{\min} and Z_{\max} are the minimum and maximum metallicity, $\psi(z')$ is the cosmic SFR density at redshift z', $\eta(Z)$ is the merger efficiency, namely the ratio between the total number $\mathcal{N}_{\text{TOT}}(Z)$ of compact binaries (formed from a coeval population) that merge within an Hubble time $(t_{\text{H}_0} = 13.6 \text{ Gyr})$ and the total initial mass $M_*(Z)$ of the simulation with metallicity Z, and $dt(z')/dz' = \left\{H_0(1+z')\left[\Omega_{\text{M}}(1+z')^3 + \Omega_A\right]^{1/2}\right\}^{-1}$. For the cosmological parameters H_0 , Ω_{M} and Ω_A we use the values from [74]. Finally, $\mathcal{F}(z', z, Z)$ is the merger rate of compact binaries that form at redshift z' from stars with metallicity Z and merge at redshift z from our simulations:

$$\mathcal{F}(z', z, Z) = \frac{1}{\mathcal{N}_{\text{TOT}}(Z)} \frac{d\mathcal{N}(z', z, Z)}{dt(z)} p(z', Z),$$
(2)

where

$$p(z',Z) = \frac{1}{\sqrt{2\pi\sigma_Z^2}} \exp\left\{-\frac{\left[\log\left(Z/Z_{\odot}\right) - \mu(z')\right]^2}{2\sigma_Z^2}\right\}.$$
(3)

is the distribution of the logarithms of stellar metallicities $\log (Z/Z_{\odot})$ at a given redshift, assumed to be a normal distribution with mean $\mu(z')$ and standard deviation $\sigma_Z = 0.20$ [see 48, for details]. Operatively, we calculate the term $\frac{dN(z',z,Z)}{dt(z)}$ from our catalogs of isolated and dynamical CBCs by assuming that

$$\frac{d\mathcal{N}(z',z,Z)}{dt(z)} \approx \frac{\mathcal{N}(z',z,Z)}{\Delta t(z)},\tag{4}$$

where $\Delta t(z)$ is the time-step of the numerical integration of eq. 1 in CosmoRate and $\mathcal{N}(z', z, Z)$ is the number of binary compact objects that form at redshift z', from stars with metallicity Z and merge at redshift z, extracted from our catalogs of isolated and dynamical CBCs. The SFR density evolution is described with the fitting formula by [75], while for the stellar metallicity evolution we adopt the fit by [76], correcting it by the normalization from [77].

We calculate the merger rate density evolution separately for isolated and dynamical CBCs. In the dynamical (isolated) case, we assume that all the star formation happens in young star clusters (isolated binaries). Finally, we estimate the uncertainty on the merger rate density by varying the normalization of the SFR and the slope and the normalization of the metallicity evolution within one standard deviation, assuming that the observational uncertainties follow a Gaussian distribution. The local merger rates from [48] and used in the catalogue simulations are given in Table I. The optimistic and the pessimistic model that we will present in the results are obtained by considering the 50% credible interval around the fiducial merger rate density evolution.

	BBHs	BNSs	BHNSs
Dynamical	64^{+34}_{-20}	151^{+59}_{-38}	41^{+33}_{-23}
Isolated	50^{+71}_{-37}	283^{+97}_{-75}	49^{+48}_{-34}

TABLE I. Local merger rates in $\text{Gpc}^{-3}\text{yr}^{-1}$ from CosmoRate [48] used in the catalogue simulations for both dynamical and isolated channels.

III. SPECTRAL PROPERTIES OF THE BACKGROUND

The stochastic background is defined as the superposition of all sources that are not resolved by the detectors. It can be characterized at the observed frequency $f = f_s/(1+z)$, where f_s the frequency in the source domain and z the redshift, by the dimensionless quantity [78]

$$\Omega_{gw}(f) = \frac{1}{\rho_c} \frac{d\rho_{gw}}{d\ln\left(f\right)}.$$
(5)

In the above formula, $\rho_c = \frac{3H_0^2c^2}{8\pi G}$ is the critical energy density of the Universe and ρ_{gw} the gravitational energy density. For compact binaries, the gravitational energy density is given by:

$$\Omega_{gw}(f) = \frac{1}{c\rho_c} fF(f), \tag{6}$$

In this expression, the total flux is the sum:

$$F(f) = T^{-1} \sum_{k=1}^{N} \frac{1}{4\pi r^2} \frac{dE_{gw}^k}{df}(f),$$
(7)

where N is the number of sources during the observation time T. The spectral energy density of any individual source k is given by the relation :

$$\frac{1}{4\pi d_L^2} \frac{dE_{gw}^k}{df}(f) = \frac{\pi c^3}{2G} f^2 \tilde{h}_k^2(f), \tag{8}$$

where

$$\tilde{h}_{k}^{2}(f) = \tilde{h}_{+,k}^{2}(f) + \tilde{h}_{\times,k}^{2}(f),$$
(9)

is the sum of the squared Fourier domain GW amplitudes of the two polarisations $+/\times$ given by:

$$\tilde{h}_{+,k}(f) = h_{z,k} \frac{1 + \cos^2(\iota_k)}{2} \Gamma(f)$$
(10)

$$\tilde{h}_{\times,k}(f) = h_{z,k} \cos\left(\iota_k\right) \Gamma(f),\tag{11}$$

with

$$h_{z,k} = \sqrt{\frac{5}{24}} \frac{\left[G\mathcal{M}_k^{(z)}\right]^{5/6}}{\pi^{2/3} c^{3/2} d_L(z_k)} \tag{12}$$

where $\mathcal{M}^{(z)} = (m_1 m_2)^{3/5} / (m_1 + m_2)^{1/5} (1 + z)$ is the corrected chirp mass, z the redshift, d_L the luminosity distance and ι the inclination angle of the binary. Finally, the function $\Gamma(f)$ encodes the evolution of the waveform as a function of the frequency in the different phases of the coalescence.

In the case of BNSs and BHNS, we consider only the inspiral phase up to the last stable circular orbit $f_{LSO} = \frac{c^3}{6^{3/2}G\pi M}$ with $M = m_1 + m_2$, which gives $\Gamma(f) = f^{-7/6}$.

In the case of BBHs for which we consider the inspiral, merger and ringdown phases, the phenomenological waveforms of [79], calculated in the case of a circular orbit, give:

$$\Gamma(f = f_s/(1+z)) = \begin{cases} (1 + \sum_{i=2}^{3} \alpha_i \nu^i) f^{-7/6} & \text{if } f < f_{merg} \\ w_m(1 + \sum_{i=1}^{2} \epsilon_i \nu^i)^2 f^{-2/3} & \text{if } f_{merg} \le f < f_{ring} \\ w_r \mathcal{L}^2(f, f_{ring}, \sigma) & \text{if } f_{ring} \le f < f_{cut} \end{cases}$$
(13)

with

$$\nu \equiv (\pi M f)^{1/3},
\epsilon_1 = 1.4547 \chi_{eff} - 1.8897,
\epsilon_2 = -1.8153 \chi_{eff} + 1.6557,
\alpha_2 = -323/224 + 451\eta/168,
\alpha_3 = (27/8 - 11\eta/6) \chi_{eff},$$
(14)

 $\mathcal{L}(f, f_{ring}, \sigma)$ is the Lorentz function centered at f_{ring} and with width σ , w_m and w_r are normalization constants ensuring the continuity between the three phases. In the expressions above,

$$\eta = (m_1 m_2) / M^2 \tag{15}$$

is the symmetric mass ratio and

$$\chi_{eff} = \frac{(m_1 \vec{s}_1 + m_2 \vec{s}_2)}{M} \cdot \frac{\vec{L}}{L}$$
(16)

is the effective spin, a weighted combination of the projections of the individual spins \vec{s}_1 and \vec{s}_2 on the angular momentum \vec{L} .

The frequencies at the end of the different phases, inspiral, merger and ringdown, and σ ($\mu_k = f_1, f_2, \sigma, f_3$) are calculated using Eq. 2 of [80]:

$$\frac{\pi M}{c^3}\mu_k = \mu_k^0 + \sum_{i=1}^3 \sum_{j=0}^N x_k^{ij} \eta^i \chi_{eff}^j$$
(17)

where the coefficients μ_k^0 and x_k^{ij} are given in Table I of [80].

Combining the expressions above, one obtains:

$$\frac{1}{4\pi d_L^2} \frac{dE_{gw}^{k,(C)}}{df}(f) = \frac{5}{48G} f^2 \frac{\left[G\mathcal{M}_k^{(z)}\right]^{5/3}}{\pi^{1/3} d_L^2(z)} \Gamma_k^2(f) F_\iota$$
(18)

with $F_{\iota} = \left[\frac{1+\cos^2(\iota)}{2} + \cos(\iota)\right]^2$ the inclination factor.

The eccentricity should not play a significant role for isolated binaries as demonstrated in [13] but may have an impact if we consider dense environment like star clusters and should be taken into account. In this case, the spectral energy density of a binary with eccentricity e_k is given for each harmonic n by :

$$\frac{dE_{gw}^{k,n}}{df}(f_n) = \frac{dE_{gw}^{k,(C)}}{df}(f_n) \frac{g(n,e_k)}{\Psi(e)} \left(\frac{4}{n^2}\right)^{1/3}$$
(19)

where $f_n = n f_{orb}/(1+z)$ is the observed frequency for the harmonic *n*. The case n = 2 corresponds to the circular orbit. The function g(n, e) is a sum of Bessel functions:

$$g(n,e) = \frac{n^4}{32} \left\{ \left[J_{n-2}(ne) - 2eJ_{n-1}(ne) + \frac{2}{n}J_n(ne) + 2eJ_{n+1}(ne) - J_{n+2}(ne) \right]^2 + (1-e^2) \left[J_{n-2}(ne) - 2eJ_n(ne) + J_{n+2}(ne) \right]^2 + \frac{4}{3n^2} \left[J_n(ne) \right]^2 \right\}$$
(20)

and

$$\Psi(e) = \frac{1 + 73/24e^2 + 37/96e^4}{(1 - e^2)^{7/2}}$$
(21)

Combining equations 7, 8, 18 and 19, we obtain the following expression for the total gravitational wave energy density:

$$\Omega_{gw}(f) = T^{-1} \frac{5}{18} \frac{\pi^{2/3} G^{5/3}}{H_0^2 c^3} \sum_{k=1}^N \sum_n f_n^3 \frac{[\mathcal{M}_k^{(z)}]^{5/3}}{d_L(z_k)^2} \frac{g(n,e)}{\Psi(e)} \Gamma_k^2(f_n) F_\iota.$$
(22)

In this work, the energy density of a type of source $\Phi = \{BBH, BNS, BHNS, All\}$ is referred to as $\Omega_{gw}^{\Phi}(f)$ and calculated as the sum of the two populations of isolated (*Iso*) and dynamical (*Dyn*) sources.

$$\Omega_{gw}^{\Phi}(f) = (1 - f_{Dyn}) \times \Omega_{gw}^{Iso,\Phi} + f_{Dyn} \times \Omega_{gw}^{Dyn,\Phi},$$
(23)

where $\Omega_{gw}^{Iso,\Phi}$ and $\Omega_{gw}^{Dyn,\Phi}$ are derived from simulated catalogs of sources following the procedure described in section IV of [13], and where $f_{Dyn} = N_{Dyn}/(N_{Iso} + N_{Dyn})$ is the fraction of dynamical binaries.

The catalogs provide the parameters (masses, redshift, semi-major axes, eccentricity), for sources between redshifts $z \in [0, 15]$ and for one year of observations.

Compared to [13], we have changed the spin distribution and have drawn the spin magnitudes s_1 and s_2 from a Maxwellian distribution with $\sigma = 0.1$, in agreement with recent observations [81]. For isolated sources, we assume the two spins to be aligned, while we consider a uniform distribution of the spin orientations for dynamical sources. We also assume a uniform distribution of the inclination angle.

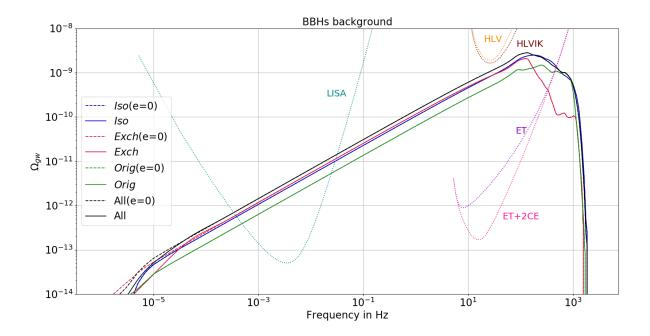


FIG. 1. Background energy density spectrum for BBHs by separating exchanged (red, *Exch*), original (green, *Orig*), isolated (blue, *Iso*) and all binaries (black, *Iso*+*Orig*+*Exch*) assuming $f_{Dyn}=0.5$.

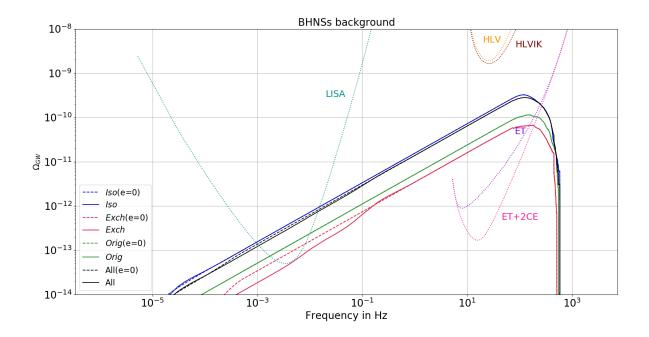


FIG. 2. Background energy density spectrum for BHNSs by separating exchanged (red, *Exch*), original (green, *Orig*), isolated (blue, *Iso*) and all binaries (black, Iso+Orig+Exch) assuming $f_{Dyn}=0.5$.

IV. TOTAL BACKGROUND

In this Section, we present what we call the total background, i.e the sum of GW signals from all the sources all over the Universe, independently of the detectors.

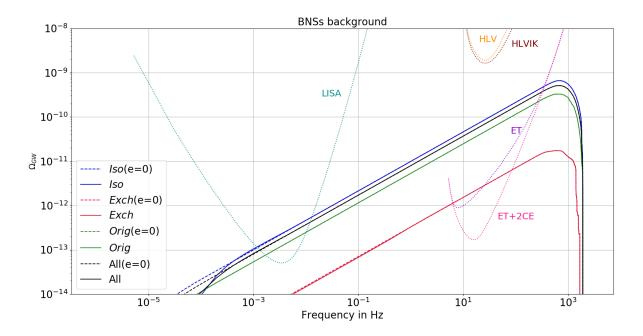


FIG. 3. Background energy density spectrum for BBHs by separating exchanged (red, *Exch*), original (green, *Orig*), isolated (blue, *Iso*) and all binaries (black, *Iso+Orig+Exch*) assuming $f_{Dyn}=0.5$.

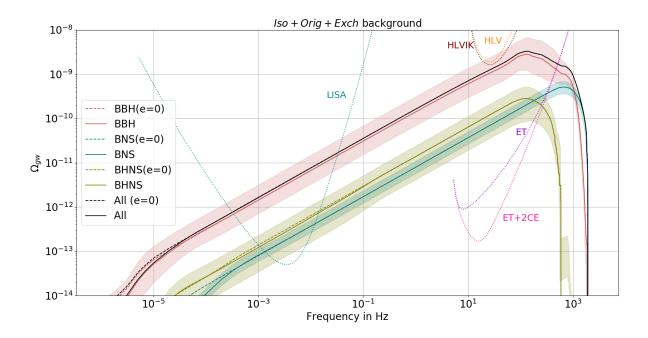


FIG. 4. Summary of the total energy density (Iso+Orig+Exch) for each type of binaries: BBHs (red), BNSs (blue), BHNSs (green) and All (black, BBHs+BNSs+BHNSs) with $f_{Dyn} = 0.5$.

In Fig. 1, 2 and 3, we present the contribution to the GW energy density $\Omega_{gw}(f)$ of the different formation channels, for each type of binaries (BBH, BNS, and BHNS). In particular, for the dynamical channel we distinguish between exchanged (*Exch*) and original (*Orig*) binaries. The relative fraction between exchanged and original binaries comes directly from the N-body simulations and depends on, e.g., the metallicity [32]. In order to highlight the impact of

	Iso	Orig	Exch	Dyn(Orig+Exch)	All $(f_{Dyn}=0.5)$
	8.0×10^{-10}				1.0×10^{-9}
BNS	8.5×10^{-11}	4.6×10^{-11}	2.8×10^{-12}	4.8×10^{-11}	6.7×10^{-11}
BHNS	1.3×10^{-10}	4.4×10^{-11}	2.9×10^{-11}	7.3×10^{-11}	1.0×10^{-10}
All	1.0×10^{-9}	5.6×10^{-10}	8.4×10^{-10}	1.4×10^{-9}	1.2×10^{-9}

TABLE II. Energy density (Ω_{qw} at 25 Hz) of the total background for isolated, dynamical exchanged and original binaries (separately and the sum), and the sum of isolated and dynamical binaries, assuming an equal fraction of each.

the eccentricity, we show the case of circular orbits (e = 0) for comparison. Fig. 4 shows the contribution of the different types of binaries and their sum. Here, we assume that dynamical binaries represent half of the population, i.e. $f_{Dyn} = 0.5.$

In all the plots, the dotted lines indicate the projected sensitivities, the so-called power integrated (PI) curves as defined in [82], for the space antenna LISA and for different terrestrial detector networks:

- HLV: Advanced LIGO Hanford (H) and Livingston (L, [2]), and Advanced Virgo (V, [3]) at design sensitivity.
- HLVIK: HLV with in addition LIGO India (I, [83]), whose sensitivity will be similar to the two LIGO detectors, and the Japanese detector Kagra (K, [84]), also at design sensitivity.

For comparison, we also show the 3G designed power integrated curves of Einstein Telescope (ET[85]) and ET+2CE by adding two Cosmic Explorers (CE[86]). A power-law stochastic background that is tangent to a PI curve is detectable with a signal-to-noise-ratio of 2. For LISA, we assume an effective integration time of 5 years (corresponding to the 10 years mission with a duty cycle of about 50%) and for terrestrial detectors we assume an effective integration time of 1 year following [87]. The error bands shown in Figure 4 (lower panel) represent the uncertainty of about a factor of two computed by combining the top and upper quartiles of the star formation rate SFR(z) and the metallicity-redshift relation function described in the catalog section.

For all types of binaries and formation channels, we can recognize the evolution as $\Omega_{qw}(f) \sim f^{2/3}$ coming from the inspiral stage, followed by a maximum and a sharp decrease. For BBHs, for which we include merger and ringdown, we observe a change of slope before the maximum due to the merger phase $(\Omega_{qw}(f) \sim f^{5/3})$. The cutoff corresponds to the frequency when all the sources have stopped emitting, which is around 1500 Hz for BBHs, 600 Hz for BHNSs and as high as 2000 Hz for BNSs because of their low masses. The background is thus dominated by BBHs below 1000 Hz. and then by BNSs, which remain the only sources at higher frequencies.

The eccentricity does not play a significant role and the effects are only visible at the lowest frequencies, except for the case of exchanged BHNSs, where the difference with the circular case is noticeable up to about 0.1 Hz. However the background from BHNSs is low compared to the one from BBHs and the effect of the eccentricity does not appear in the total background. The values of Ω_{gw} at a reference frequency of 25 Hz are given in Table II.

For isolated BBHs, we find an amplitude $\Omega_{gw}^{BBH,Iso}(25 \text{ Hz}) = 8.0^{+14.01}_{-6.31} \times 10^{-10}$, which is very close to the **StarTrack** (ST) pop I/II predictions of $\Omega_{gw}^{ST,BBH}(25 \text{ Hz}) = 7.3 \times 10^{-10}$ [13]. Our results are also in agreement with the recent predictions by the LIGO-Virgo-Kagra (LVK) collaboration of $\Omega_{gw}^{BBH,LVK}(25 \text{ Hz}) = 5.0^{+1.7}_{-1.4} \times 10^{-10}$ [88]. The LVK error bars correspond to the standard Poisson uncertainty on the local merger rate and on the uncertainty on the parameters of the mass distribution, assumed to be a broken power law derived from 50 events observed in the second GW transient catalog [89].

Gw transient catalog [89]. For isolated BNSs, we obtain $\Omega_{gw}^{BNS,Iso}(25 \,\mathrm{Hz}) = 8.5^{+3.35}_{-2.49} \times 10^{-11}$, which is within the error bars of the LVK prediction of $\Omega_{gw}^{BNS,LVK}(25\mathrm{Hz}) = 2.1^{+2.9}_{-1.6} \times 10^{-10}$, calculated assuming a local rate derived from the observation of two events and a uniform distribution of the component masses between 1 - 2.5. On the other hand, our prediction is a factor ~ 8 higher than the one derived from ST $(\Omega_{gw}^{BNS,ST}(25 \,\mathrm{Hz}) = 1.0 \times 10^{-11}, [13])$. Regarding BHNSs, we find an amplitude of $\Omega_{gw}^{BHNS,Iso}(25 \,\mathrm{Hz}) = 1.3^{+1.38}_{-1.01} \times 10^{-10}$, which is in agreement with the LVK upper limit [88] $\Omega_{gw}^{BHNS,LVK}(25 \,\mathrm{Hz}) < 8.4 \times 10^{-10}$, but one order of magnitude larger than the ST pop. I/II prediction of $\Omega_{gw}^{BHNS,ST}(25 \,\mathrm{Hz}) = 1.4 \times 10^{-11}$ [13]. This difference with respect to ST is expected, because our isolated BNS and BHNS merger rate density (see [48]) is about one order of magnitude higher than the one obtained from the

BNS and BHNS merger rate density (see [48]) is about one order of magnitude higher than the one obtained from the ST simulations adopted in [13]. The main reason for this is the different natal kick prescription.

Including the dynamical population, and assuming $f_{Dyn} = 0.5$, the background increases by a factor of 1.6 for BBHs, and sligthly decreases for BHNSs and BNSs by factors of 1.3 and 1.2, respectively.

Adding together the isolated and dynamical populations and all types of binaries (BNS + BBH + BHNS), we find $\Omega_{gw}^{All,All}(25 \,\text{Hz}) = 1.2^{+1.38}_{-0.65} \times 10^{-9}$, which is below the most stringent upper limit of $\Omega_{gw}^{UL}(25 \,\text{Hz}) = 3.4 \times 10^{-9}$ (log-uniform prior), derived from the data of the three first science runs of LVK [88], for $\Omega_{gw} \sim f^{2/3}$.

V. THE BACKGROUND FROM BBHS

As seen in the previous Section, the background from BBHs dominates in the frequency band where the detectors are the most sensitive. Here, we study in more details the impact of the different parameters and the model uncertainties on the BBHs energy density spectrum.

a. Impact of the mass distribution For BBHs, the contributions from *Exch* and *Orig* exhibit some bumps above 80 Hz (see Fig. 1) which are related to the mass and redshift distributions. We investigate this effect by plotting the contributions from different redshifted chirp mass ranges separately.

In Figs. 5 and 6, the left-hand panels show the histograms of the redshifted chirp mass for original and exchanged BBHs, with different colors for three different ranges and for the total distribution. The right-hand panels show the corresponding spectra. We highlight the strong impact of the redshifted chirp mass on the shape of the spectrum. For example, in Fig. 5 the orange sub-population $([\mathcal{M}_c(1+z_m)]^{5/3}$ in the range 0–65 $M_{\odot}^{5/3})$ is clearly responsible for the last bump at 660 Hz. In the case of exchanged binaries in Fig. 6, separating the contributions from the different redshifted chirp mass ranges does not allow us to separate the two high frequency bumps at 680 Hz and 1060 Hz (orange sub-population). This irregular shape springs mainly from the convolution of the distribution of chirp masses with the distribution of redshift. We discuss this in detail in Appendix A.

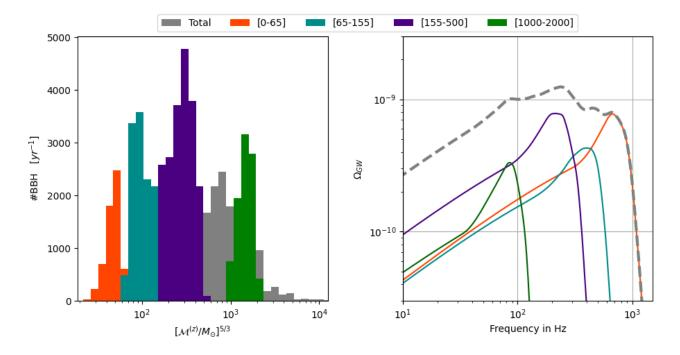


FIG. 5. Sub-populations of the redshifted chirp mass for original (*Orig*) BBHs: [0-65] in orange, [65-155] in blue, [155-500] in purple, [1000-2000] in green and the total in grey (the ranges are given in units of $M_{\odot}^{5/3}$). Left: truncated histograms of the redshifted chirp mass for the 4 sub-populations and the total. Right: Corresponding energy density spectra.

b. Impact of star formation and metallicity The shape of the background from BBHs reflects the distribution of the redshifted masses, and this distribution strongly depends on both the relations redshift-metallicity and redshift-star formation rate [75]. The uncertainties on the star formation model result in variations of a factor two of the spectrum amplitude (see Fig. 1). For this calculation, we use the lower and upper quartiles of the merger rate density obtained with the code CosmoRate by changing both the star formation rate density and the metallicity slope and normalization within 1σ [48, 73]. This allows us to build a pessimistic and an optimistic catalog (see Section II C) from which we derive the corresponding energy density spectra. The top left (right) panel of Fig. 7 shows the energy density for the pessimistic (optimistic) model in solid lines. For comparison, the dashed lines indicate the fiducial model. The lower panel shows the proportion of every type of BBHs (*Iso, Exch, Orig*) in terms of contribution to the BBHs energy density.

The spectrum for the first quartile on the left panel of Fig. 7 is dominated by the dynamical population (*Exch* below 200 Hz and *Orig* above). The uncertainties affect more the isolated population, yielding to a reduction of $\Omega_{gw}^{BBH,Iso}$ by a factor 5, while it is a factor 2 for original binaries and 1.5 for exchanged binaries.

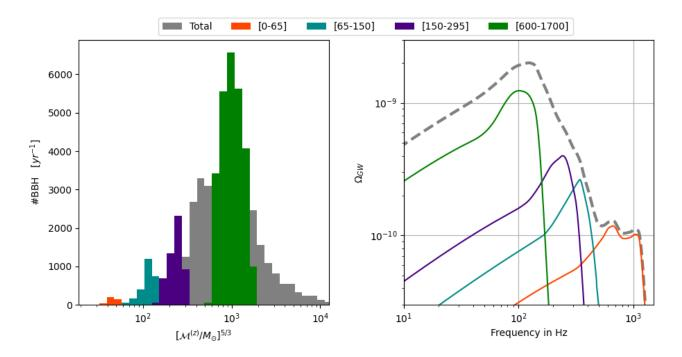


FIG. 6. Sub-populations of the redshifted chirp mass for exchanged (*Exch*) BBHs: [0-65] in orange, [65-155] in blue, [155-295] in purple, [600-1700] in green and the total in grey (the ranges are given in units of $M_{\odot}^{5/3}$). Left: histograms of the redshifted chirp mass for the 3 sub-populations and the total. Right: Corresponding energy density spectra.

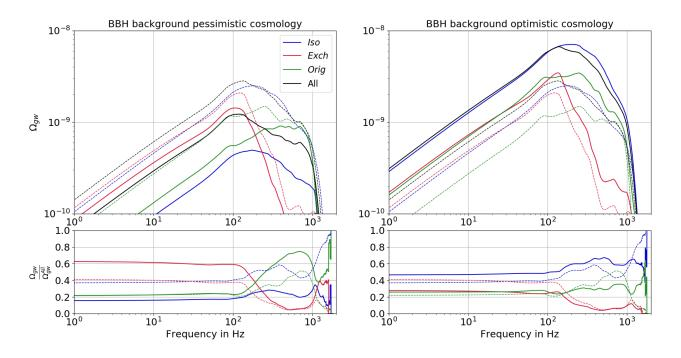


FIG. 7. Total BBH background (top). The total BBHs energy density is shown in black (assuming $f_{Dyn}=0.5$). The blue, red and green curves represent the energy density for isolated, dynamical exchanged and dynamical original binaries, respectively. The left (right) panel shows the pessimistic (optimistic) catalog. For the two cases, we have plot the ratio $\Omega_{gw}^{subtype}/\Omega_{gw}^{All}$ in the bottom panel, representing a predominance diagram between the different sub-types of BBHs. In all panels the dashed lines indicate the fiducial model, for comparison.

f_{Dyn}/f_{Iso}	0.25/0.75	0.5/0.5	0.93/0.07
	$0.9^{+1.33}_{-0.59} \times 10^{-9}$	$1.0^{+1.26}_{-0.54} \times 10^{-9}$	$1.3^{+1.15}_{-0.47} \times 10^{-9}$

TABLE III. Energy density (Ω_{gw} at 25 Hz) of the sum of isolated and dynamical binaries assuming an equal proportion of the two populations, and for the two extreme fractions of dynamical binaries ($f_{Dyn} = 0.25$ and 0.93) inferred from the LIGO–Virgo catalog [81].

For the upper quartile, on the opposite, the dynamical population is buried below the isolated population that strongly dominates the background shape. This comes from the large uncertainties affecting the isolated population, giving $\Omega_{gw}^{Iso}(25 \text{ Hz}) = 1.4 \times 10^{-9}$ for the upper quartile, compared to $\Omega_{gw}^{Orig}(25 \text{ Hz}) = 7.3 \times 10^{-10}$ and $\Omega_{gw}^{Exch}(25 \text{ Hz}) = 4.0 \times 10^{-10}$ for dynamical original and exchanged binaries, respectively. The main reason for this large difference is that dynamical binaries are less affected by the metallicity of the progenitor stars than the isolated binaries, as already discussed by [48]. In the pessimistic case, metal-rich stars are more common than in the optimistic case, leading to a much lower merger rate of isolated BBHs.

c. Implication of dynamical BBH rate proportions on the CBC backgrounds As seen previously, the dynamical population can play a significant role in the energy density spectrum from BBHs, but we still know little about the fraction of the population they represent. From the second LIGO–Virgo catalog [81], one can infer a fraction of dynamical binaries f_{Dyn} between 0.25 – 0.93 assuming χ_{eff} as an indicator of dynamical formation ². Fig. 8 shows the two extreme scenarios with $f_{Dyn} = 0.25$ (left-hand panel) and $f_{Dyn} = 0.93$ (right-hand panel). The error band corresponds to the star formation/metallicity uncertainty detailed in the previous paragraph.

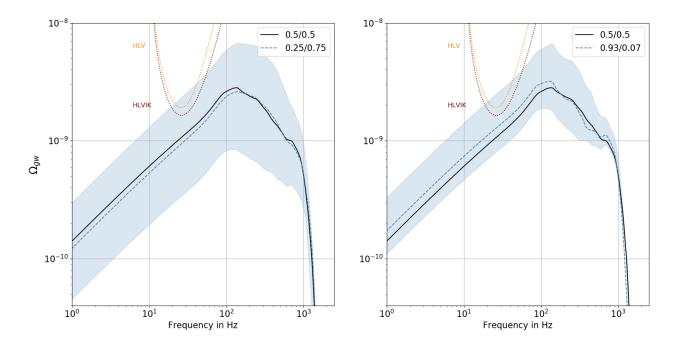


FIG. 8. Energy density for the population of BBHs considering the two extreme fractions (f_{Dyn}/f_{Iso}) of dynamical binaries inferred from the LIGO–Virgo catalog [81] (Left: $f_{Dyn} = 0.25$, right: $f_{Dyn} = 0.93$), compared with the assumption of $f_{Dyn} = 0.5$ (black line). The blue filled area corresponds to the uncertainties on star formation and metallicity, as discussed in the text.

The resulting values of Ω_{gw} at 25 Hz for the different scenarios are shown in Table III. The proportion between the two formation channels does not have a huge impact on the background amplitude. Considering the sole proportion uncertainty, we have a deviation of only several percents $\Omega_{gw}(25 \text{ Hz}) = 1.0^{+0.21}_{-0.12} \times 10^{-9}$. However, the shape changes slightly depending on f_{Dyn} , in particular around the bump (at 100 Hz).

As already demonstrated, the uncertainties due to star formation and metallicity evolution are larger for the isolated population than for the dynamical one, and thus larger for a smaller dynamical fraction f_{Dyn} .

² This assume a systematic positive χ_{eff} for isolated binaries instead dynamical ones would lead to an asymmetric distribution around 0.

VI. RESIDUAL BACKGROUNDS AND DETECTABILITY

The residual background, as opposed to the total background, is the sum of all the sources that cannot be resolved, either because they overlap or because they are too faint to be detected. In this Section, estimate the residual background for two 2G detector networks, HLV and HLVIK, and calculate its detectability.

A. Residual backgrounds for 2G detectors

Following the procedure described in section IV of [13], we compute the residual background by removing all detected sources from the total population. We consider a source as detected when its signal-to-noise ratio ρ (eq. 26 from [13]) is larger than a threshold $\rho_T = 12$. The overlap of detectable sources is very unlikely for 2G detectors and is ignored in this study. Fig. 9 shows the residual background for HLV (dash-dotted line) and HLVIK (dashed line). The solid lines represent the total background. For this study we consider an equal fraction of isolated and dynamical binaries, i.e $f_{Dyn} = f_{Iso} = 0.5$. As the sensitivity of the detectors will improve in the future, they will be able to detect more

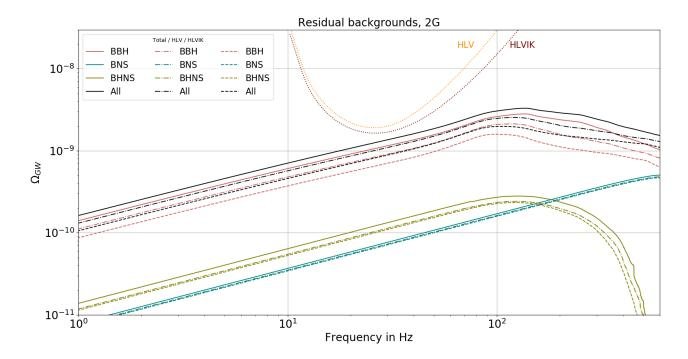


FIG. 9. Residual background for 2G detector networks HLV(dash-dotted line) and HLVIK (dashed line). The total background is indicated for comparison (solid line). The different network sensitivities are represented by dotted lines (see previous Section).

sources, which will decrease the level of the residual background, assuming one can successfully subtract individual signals from the data [90].

Table IV compares the value of Ω_{gw} at the reference frequency of 25 Hz for the total and the residual backgrounds, as well as the number of detected sources considering one year of observation.

In order to quantify the reduction of the background, we calculate the ratio r_{Ω} between the energy densities of the residual background and the total background at the most sensitive frequency $f_{ref} = 25$ Hz:

$$r_{\Omega} = \frac{\Omega_{GW,res}(f_{ref})}{\Omega_{GW,tot}(f_{ref})}.$$
(24)

For comparison, we also calculate the ratio between the number of sources contributing to the residual background and the total number of sources:

$$r_{count} = \frac{N_{res}}{N_{tot}}.$$
(25)

The ratios r_{Ω} and r_{count} are also reported in percentages in Table IV.

		BBHs	BNSs	BHNSs	All
Total	Ω_{gw}	1.0×10^{-9}	6.7×10^{-11}	1.0×10^{-10}	1.2×10^{-9}
Total	N _{tot}	106136	275337	151525	532898
HLV	$\Omega_{gw}(r_{\Omega})$	$8.2 \times 10^{-10} (78\%)$	$6.5 \times 10^{-11} (97\%)$	$1.0 \times 10^{-10} (97\%)$	$9.9 \times 10^{-10} (80\%)$
11111	$\# N_{det}(1-r_{count})$		$5 (\sim 0\%)$	$6 (\sim 0\%)$	$628~(\sim 0\%)$
HLVIK	$\Omega_{gw}(r_{\Omega})$	$6.4 \times 10^{-10} (61\%)$	$6.3 \times 10^{-11}(95\%)$	$9.7 \times 10^{-11}(94\%)$	$8.0 \times 10^{-10} (65\%)$
	$\# N_{det}(1-r_{count})$	$3051~(\sim 3\%)$	$20 ~(\sim 0\%)$	$37~(\sim 0\%)$	3108(<1%)

TABLE IV. Energy density Ω_{GW} at the reference frequency of 25 Hz, and number of detected sources N_{det} , with HLV and HLVIK, assuming $f_{Dyn} = f_{Iso} = 0.5$ and one year of observation. Within the round brackets, we show the ratio r_{Ω} and 1- r_{count} as defined in the text.

	HLV	HLVIK
Total	1.31	1.57
Residual	1.07	1.03

TABLE V. Signal-to-noise ratios for HLV and HLVIK at design sensitivity, for the total background and the residuals assuming one year of observations.

As expected, the detected sources are the closest and the loudest and then the ones that give the largest contribution to Ω_{GW} . For instance, only 0.6% of BBHs are detected with HLV, but their subtraction reduces the energy density by 22%. For BNSs and BHNSs number of detection rate is about 5–6 per year and it corresponds to a reduction of 3% of Ω_{GW} . When adding LIGO–India and Kagra in the network, the fraction of detected sources increases to 3% for BBHs, which corresponds to a reduction of 39% of Ω_{GW} at 25 Hz. For BNSs and BHNSs about 20 and 37 sources are detected, leading to a reduction of 5% and 6% of Ω_{GW} . The fraction of detected sources and the reduction of the energy density are not impacted by the formation channels (*Iso* and *Dyn*), as shown in Appendix B. Finally, combining BBHs, BHNSs and BNSs, we find $\Omega_{GW,res}$ at 25 Hz of 9.9×10^{-10} for HLV and 8.0×10^{-10} for HLVIK.

B. Detectability

We now evaluate the detectability of the residual background, and we study a realistic detection scenario for the near future.

The optimal strategy to search for a stochastic background which can be confounded with the noise of a single detector is to cross correlate two (or several) detectors, in order to eliminate the noise and recover the common signal. For a pair of detectors i and j, the signal-to-noise ratio (SNR) of the cross correlation statistic [91], assuming independent uncorrelated noise in each detector, is given by

$$\operatorname{SNR}_{ij} = \frac{3H_0^2}{10\pi^2} \sqrt{2T} \left[\int_0^\infty df \frac{\gamma_{ij}^2(f) \,\Omega_{gw}^2(f)}{f^6 \,P_i(f) \,P_j(f)} \right]^{1/2} \,, \tag{26}$$

where $\gamma_{ij}(f)$ is the normalized isotropic overlap reduction function (ORF), used to account for the reduction in sensitivity due to the separation and relative orientation of the two detectors [92, 93]. $P_i(f)$ and $P_j(f)$ are the one sided power spectral noise densities for detectors i and j, and T is the effective observation time.

Combining different detector pairs for a n-detectors network [92, 93] we obtain:

$$SNR = \left[\sum_{i=1}^{n} \sum_{j>i} SNR_{ij}^{2}\right]^{1/2}$$
(27)

As an example, for the HLV case we can write

$$SNR_{HLV} = [SNR_{HL}^2 + SNR_{HV}^2 + SNR_{LV}^2]^{1/2}$$
(28)

The SNR for the two networks HLV and HLVIK at design sensitivity and for one year of observations are given in Table V. For comparison, we provide the results for both the total and the residual backgrounds.

Adding Kagra and LIGO India to the network, more sources are detected. The reduction of the background is not completely compensated by the improvement of the sensitivity and we observe a small reduction of the SNR: $SNR_{HLV} = 1.07$ and $SNR_{HLVIK} = 1.03$.

Assuming we can confidently claim a detection with SNR = 3 (at the level of 3 σ), we estimate the needed observation time to be 8 (5) years with HLV and its corresponding residual (total) and 8.5 (4) years for HLVIK at design sensitivity. A more conservative SNR = 5 will require 29(14.5) years with HLV and 23.5(10) years with HLVIK. At that time 3G detectors may be already in operation.

VII. CONCLUSIONS

We have investigated the CBC background derived from a population of isolated binaries and from a population of young cluster binaries, including original (*Orig*) and exchanged (*Exch*) binaries. Assuming a fraction of dynamical binaries $f_{Dyn} = 0.5$, we find a total background $\Omega_{gw}^{Tot} = 1.2 \times 10^{-9}$, in agreement with previous studies [13] and with the most recent upper limits derived from GW data [88]. Modelling uncertainties related to star formation and metallicity evolution across cosmic time, we find a possible error of a factor ~ 2.

The presence of a population of dynamical binaries in young clusters has little effect on the shape of the energy density spectrum in the case of BNSs and BHNSs, but it affects the background from BBHs, adding an extra bump at 100 Hz. This bump, that comes from a specific range of redshifted chirp mass (see Fig.5 and 6), is the signature of the population of BBHs from young clusters and depends on the star formation parameters (see Fig.7) and the fraction of dynamical binaries (see Fig.8).

The residual background is composed of all the sources that are not detected individually. In the case of 2G detectors, the fraction of detected binaries is small (negligible for BNSs and BHNSs and up to 3% for BBHs in HLVIK). We have shown that the detected sources, because they are at the lowest redshifts, contribute the most to the total energy density (up to 39% for BBHs with HLVIK) and subtracting them can significantly reduce the background amplitude and then affect its detectability.

We predict that an effective observation time of $\sim 8-8.5$ years will be necessary to reach a 3 σ confidence level with HLV – HLVIK at design sensitivity.

a. Discussion The CBC background, when detected, can provide valuable information about the star formation history, the metallicity evolution, the mass distribution and the different formation channels. In this study, we explored the impact of adding a population of binaries from young clusters, continuing the work started by [13] for isolated binaries. Other formation channels have been investigated in [94] and confirm that the background shape is deeply affected by the formation/evolution channel of compact binaries.

Our results are affected by model uncertainties and parameter choices, which may have an impact on the population [e.g., 95, 96]. For example, we adopted a model in which the natal kicks are generally low ($\sigma = 15 \text{ km s}^{-1}$) and depend on the fallback mass [63]. Larger kicks ($\sigma > 100 \text{ km s}^{-1}$) are expected to reduce the number of BNS and BHNS mergers by a factor of ten or more [see 73, for a discussion]. Alternatively, models in which the kick does not depend on the fallback lead to a quenching of high-mass BBH mergers. Our models assume a high accretion efficiency [66]: during stable mass transfer nearly all the mass lost by the donor is accreted by the companion, unless the latter is a compact object. This assumption is known to have a large impact on the final chirp mass and delay time distribution [e.g., 97].

We assume a common envelope efficiency $\alpha = 5$. This corresponds to an easy ejection of the common envelope with a mild shrinking of the binary semi-major axis. This large value of α is suggested by recent hydrodynamical simulations [e.g., 98] and by a study of the merger rate [e.g., 73], while other works indicate a preference for lower values of α [99]. Common envelope is certainly one of the main uncertainties in binary evolution models and deserves further consideration.

The evolution of dynamical binaries, especially exchanged systems, is less affected by binary evolution processes (natal kicks, stable mass transfer and common envelope). However, here we consider only one of the possible dynamical formation channels: the evolution of young star clusters. Other families of star clusters are expected to contribute to the overall population of BBHs: globular clusters [e.g., 100–104] and nuclear star clusters [e.g., 46, 105–107]. Furthermore, binary compact objects evolving in active galactic nuclei undergo a completely different evolutionary path [e.g., 108–114]. Also, we neglected the fate of binary compact objects in triple systems, which are characterized by a high-eccentricity sub-population [e.g., 115, 116]. We will include the impact of these additional dynamical channels in a follow-up study. Nevertheless, the metallicity evolution of the Universe is one of the main uncertainties, because it has a dramatic impact on the population of BBHs (Figure 7). Hopefully, the increasing number of observations will allow a better understanding and better predictions in the next few years.

b. Acknowledgments We thank the anonymous referee for their useful comments and critical reading of this work. MM, YB, UNDC, NG, CP, SR and FS acknowledge financial support from the European Research Council for the ERC Consolidator grant DEMOBLACK, under contract no. 770017. NG is supported by Leverhulme Trust Grant No. RPG-2019-350 and Royal Society Grant No. RGS-R2-202004.

- B.P. Abbott et al. GW150914: The Advanced LIGO Detectors in the Era of First Discoveries. <u>Phys. Rev. Lett.</u>, 116(13):131103, 2016.
- [2] J. Aasi et al. Advanced LIGO. Class. Quant. Grav., 32:074001, 2015.
- [3] F. Acernese et al. Advanced Virgo: a second-generation interferometric gravitational wave detector. <u>Class. Quant. Grav.</u>, 32(2):024001, 2015.
- B.P. Abbott et al. GW170817: Observation of Gravitational Waves from a Binary Neutron Star Inspiral. <u>Phys. Rev. Lett.</u>, 119(16):161101, 2017.
- [5] B.P. Abbott et al. Multi-messenger Observations of a Binary Neutron Star Merger. Astrophys. J. Lett., 848(2):L12, 2017.
- [6] Tania Regimbau. The astrophysical gravitational wave stochastic background. Res. Astron. Astrophys., 11:369–390, 2011.
- [7] Xing-Jiang Zhu, E. Howell, T. Regimbau, D. Blair, and Zong-Hong Zhu. Stochastic Gravitational Wave Background from Coalescing Binary Black Holes. Astrophys. J., 739:86, 2011.
- [8] Pablo A. Rosado. Gravitational wave background from binary systems. Phys. Rev. D, 84:084004, 2011.
- [9] S. Marassi, R. Schneider, G. Corvino, V. Ferrari, and S. Portegies Zwart. Imprint of the merger and ring-down on the gravitational wave background from black hole binaries coalescence. Phys. Rev. D, 84:124037, 2011.
- [10] C. Wu, V. Mandic, and T. Regimbau. Accessibility of the Gravitational-Wave Background due to Binary Coalescences to Second and Third Generation Gravitational-Wave Detectors. Phys. Rev. D, 85:104024, 2012.
- [11] Xing-Jiang Zhu, Eric J. Howell, David G. Blair, and Zong-Hong Zhu. On the gravitational wave background from compact binary coalescences in the band of ground-based interferometers. Mon. Not. Roy. Astron. Soc., 431(1):882–899, 2013.
- [12] I. Kowalska-Leszczynska, T. Regimbau, T. Bulik, M. Dominik, and K. Belczynski. Effect of metallicity on the gravitationalwave signal from the cosmological population of compact binary coalescences. <u>Astronomy and Astrophysics</u>, 574:A58, Feb 2015.
- [13] C. Périgois, C. Belczynski, T. Bulik, and T. Regimbau. StarTrack predictions of the stochastic gravitational-wave background from compact binary mergers. 8 2020.
- [14] R. Abbott, T. D. Abbott, S. Abraham, F. Acernese, K. Ackley, C. Adams, R. X. Adhikari, V. B. Adya, C. Affeldt, M. Agathos, K. Agatsuma, N. Aggarwal, O. D. Aguiar, A. Aich, L. Aiello, A. Ain, P. Ajith, and et al. GW190521: A Binary Black Hole Merger with a Total Mass of 150 M_☉. Phys. Rev. Lett., 125(10):101102, September 2020.
- [15] R. Abbott, T. D. Abbott, S. Abraham, F. Acernese, K. Ackley, C. Adams, R. X. Adhikari, V. B. Adya, C. Affeldt, M. Agathos, K. Agatsuma, N. Aggarwal, O. D. Aguiar, A. Aich, L. Aiello, A. Ain, P. Ajith, S. Akcay, G. Allen, A. Allocca, P. A. Altin, A. Amato, S. Anand, A. Ananyeva, S. B. Anderson, W. G. Anderson, S. V. Angelova, S. Ansoldi, S. Antier, S. Appert, K. Arai, M. C. Araya, J. S. Areeda, M. Arène, N. Arnaud, S. M. Aronson, K. G. Arun, Y. Asali, S. Ascenzi, G. Ashton, S. M. Aston, P. Astone, and et al. Properties and Astrophysical Implications of the 150 M_☉ Binary Black Hole Merger GW190521. Astrophys. J. Lett., 900(1):L13, September 2020.
- [16] K. Belczynski, A. Heger, W. Gladysz, A. J. Ruiter, S. Woosley, G. Wiktorowicz, H.-Y. Chen, T. Bulik, R. O'Shaughnessy, D. E. Holz, C. L. Fryer, and E. Berti. The effect of pair-instability mass loss on black-hole mergers. <u>A&A</u>, 594:A97, October 2016.
- [17] M. Spera and M. Mapelli. Very massive stars, pair-instability supernovae and intermediate-mass black holes with the sevn code. MNRAS, 470:4739–4749, October 2017.
- [18] S. E. Woosley. Pulsational Pair-instability Supernovae. Astrophys. J., 836:244, February 2017.
- [19] S. E. Woosley. The Evolution of Massive Helium Stars, Including Mass Loss. Astrophys. J., 878(1):49, Jun 2019.
- [20] R. Farmer, M. Renzo, S. E. de Mink, P. Marchant, and S. Justham. Mind the Gap: The Location of the Lower Edge of the Pair-instability Supernova Black Hole Mass Gap. Astrophys. J., 887(1):53, Dec 2019.
- [21] R. Farmer, M. Renzo, S. E. de Mink, M. Fishbach, and S. Justham. Constraints from Gravitational-wave Detections of Binary Black Hole Mergers on the ${}^{12}C(\alpha, \gamma){}^{16}O$ Rate. Astrophys. J. Lett., 902(2):L36, October 2020.
- [22] Michela Mapelli, Mario Spera, Enrico Montanari, Marco Limongi, Alessandro Chieffi, Nicola Giacobbo, Alessandro Bressan, and Yann Bouffanais. Impact of the Rotation and Compactness of Progenitors on the Mass of Black Holes. <u>Astrophys. J.</u>, 888(2):76, January 2020.
- [23] Eoin Farrell, Jose H. Groh, Raphael Hirschi, Laura Murphy, Etienne Kaiser, Sylvia Ekström, Cyril Georgy, and Georges Meynet. Is GW190521 the merger of black holes from the first stellar generations? MNRAS, 502(1):L40–L44, March 2021.
- [24] Ataru Tanikawa, Tomoya Kinugawa, Takashi Yoshida, Kotaro Hijikawa, and Hideyuki Umeda. Population III Binary Black Holes: Effects of Convective Overshooting on Formation of GW190521. <u>arXiv e-prints</u>, page arXiv:2010.07616, October 2020.
- [25] M. Renzo, R. J. Farmer, S. Justham, S. E. de Mink, Y. Götberg, and P. Marchant. Sensitivity of the lower-edge of the pair instability black hole mass gap to the treatment of time dependent convection. MNRAS, March 2020.
- [26] L. A. C. van Son, S. E. De Mink, F. S. Broekgaarden, M. Renzo, S. Justham, E. Laplace, J. Morán-Fraile, D. D. Hendriks, and R. Farmer. Polluting the Pair-instability Mass Gap for Binary Black Holes through Super-Eddington Accretion in Isolated Binaries. Astrophys. J., 897(1):100, July 2020.
- [27] Guglielmo Costa, Alessandro Bressan, Michela Mapelli, Paola Marigo, Giuliano Iorio, and Mario Spera. Formation of GW190521 from stellar evolution: the impact of the hydrogen-rich envelope, dredge-up, and ${}^{12}C(\alpha, \gamma){}^{16}O$ rate on the

pair-instability black hole mass gap. MNRAS, 501(3):4514-4533, March 2021.

- [28] Michela Mapelli. Massive black hole binaries from runaway collisions: the impact of metallicity. <u>MNRAS</u>, 459(4):3432–3446, July 2016.
- [29] Carl L. Rodriguez, Michael Zevin, Pau Amaro-Seoane, Sourav Chatterjee, Kyle Kremer, Frederic A. Rasio, and Claire S. Ye. Black holes: The next generation—repeated mergers in dense star clusters and their gravitational-wave properties. Phys. Rev. D, 100(4):043027, August 2019.
- [30] Ugo N. Di Carlo, Michela Mapelli, Yann Bouffanais, Nicola Giacobbo, Filippo Santoliquido, Alessandro Bressan, Mario Spera, and Francesco Haardt. Binary black holes in the pair-instability mass gap. <u>Mon. Not. Roy. Astron. Soc.</u>, 497(1):1043–1049, 2020.
- [31] Ugo N. Di Carlo, Michela Mapelli, Yann Bouffanais, Nicola Giacobbo, Filippo Santoliquido, Alessandro Bressan, Mario Spera, and Francesco Haardt. Binary black holes in the pair instability mass gap. MNRAS, 497(1):1043–1049, July 2020.
- [32] Ugo N. Di Carlo, Michela Mapelli, Nicola Giacobbo, Mario Spera, Yann Bouffanais, Sara Rastello, Filippo Santoliquido, Mario Pasquato, Alessandro Ballone, Alessandro A. Trani, Stefano Torniamenti, and Francesco Haardt. Binary black holes in young star clusters: the impact of metallicity. <u>MNRAS</u>, 498(1):495–506, August 2020.
- [33] Giacomo Fragione, Abraham Loeb, and Frederic A. Rasio. Merging Black Holes in the Low-mass and High-mass Gaps from 2 + 2 Quadruple Systems. Astrophys. J. Lett., 895(1):L15, May 2020.
- [34] Giacomo Fragione, Abraham Loeb, and Frederic A. Rasio. On the Origin of GW190521-like Events from Repeated Black Hole Mergers in Star Clusters. Astrophys. J. Lett., 902(1):L26, October 2020.
- [35] Francesco Paolo Rizzuto, Thorsten Naab, Rainer Spurzem, Mirek Giersz, J. P. Ostriker, N. C. Stone, Long Wang, Peter Berczik, and M. Rampp. Intermediate mass black hole formation in compact young massive star clusters. <u>MNRAS</u>, 501(4):5257–5273, March 2021.
- [36] Maya Fishbach and Daniel E. Holz. Minding the Gap: GW190521 as a Straddling Binary. <u>Astrophys. J. Lett.</u>, 904(2):L26, December 2020.
- [37] V. Gayathri, J. Healy, J. Lange, B. O'Brien, M. Szczepanczyk, I. Bartos, M. Campanelli, S. Klimenko, C. Lousto, and R. O'Shaughnessy. GW190521 as a Highly Eccentric Black Hole Merger. <u>arXiv e-prints</u>, page arXiv:2009.05461, September 2020.
- [38] Bin Liu and Dong Lai. Hierarchical Black-Hole Mergers in Multiple Systems: Constrain the Formation of GW190412, GW190814 and GW190521-like events. <u>MNRAS</u>, January 2021.
- [39] Jared R. Rice and Bing Zhang. Growth of Stellar-mass Black Holes in Dense Molecular Clouds and GW190521. <u>Astrophys.</u> J., 908(1):59, February 2021.
- [40] Isobel Romero-Shaw, Paul D. Lasky, Eric Thrane, and Juan Calderón Bustillo. GW190521: Orbital Eccentricity and Signatures of Dynamical Formation in a Binary Black Hole Merger Signal. Astrophys. J. Lett., 903(1):L5, November 2020.
- [41] Antonella Palmese and Christopher J. Conselice. GW190521 from the Merger of Ultra-Dwarf Galaxies. <u>arXiv e-prints</u>, page arXiv:2009.10688, September 2020.
- [42] Mohammadtaher Safarzadeh and Zoltán Haiman. Formation of GW190521 via Gas Accretion onto Population III Stellar Black Hole Remnants Born in High-redshift Minihalos. Astrophys. J. Lett., 903(1):L21, November 2020.
- [43] Johan Samsing and Kenta Hotokezaka. Populating the Black Hole Mass Gaps In Stellar Clusters: General Relations and Upper Limits. arXiv e-prints, page arXiv:2006.09744, June 2020.
- [44] Z. Doctor, D. Wysocki, R. O'Shaughnessy, D. E. Holz, and B. Farr. Black Hole Coagulation: Modeling Hierarchical Mergers in Black Hole Populations. Astrophys. J., 893(1):35, April 2020.
- [45] Chase Kimball, Colm Talbot, Christopher P. L. Berry, Michael Zevin, Eric Thrane, Vicky Kalogera, Riccardo Buscicchio, Matthew Carney, Thomas Dent, Hannah Middleton, Ethan Payne, John Veitch, and Daniel Williams. Evidence for hierarchical black hole mergers in the second LIGO–Virgo gravitational-wave catalog. <u>arXiv e-prints</u>, page arXiv:2011.05332, November 2020.
- [46] Michela Mapelli, Marco Dall'Amico, Yann Bouffanais, Nicola Giacobbo, Manuel Arca Sedda, M. Celeste Artale, Alessandro Ballone, Ugo N. Di Carlo, Giuliano Iorio, Filippo Santoliquido, and Stefano Torniamenti. Hierarchical black hole mergers in young, globular and nuclear star clusters: the effect of metallicity, spin and cluster properties. <u>arXiv e-prints</u>, page arXiv:2103.05016, March 2021.
- [47] Alejandro Vigna-Gómez, Silvia Toonen, Enrico Ramirez-Ruiz, Nathan W. C. Leigh, Jeff Riley, and Carl-Johan Haster. Massive Stellar Triples Leading to Sequential Binary Black Hole Mergers in the Field. <u>Astrophys. J. Lett.</u>, 907(1):L19, January 2021.
- [48] Filippo Santoliquido, Michela Mapelli, Yann Bouffanais, Nicola Giacobbo, Ugo N. Di Carlo, Sara Rastello, M. Celeste Artale, and Alessandro Ballone. The cosmic merger rate density evolution of compact binaries formed in young star clusters and in isolated binaries. Astrophys. J., 898(2):152, 2020.
- [49] Charles J. Lada and Elizabeth A. Lada. Embedded Clusters in Molecular Clouds. AARA, 41:57–115, January 2003.
- [50] Simon F. Portegies Zwart, Stephen L. W. McMillan, and Mark Gieles. Young Massive Star Clusters. <u>AARA</u>, 48:431–493, September 2010.
- [51] S. Banerjee, H. Baumgardt, and P. Kroupa. Stellar-mass black holes in star clusters: implications for gravitational wave radiation. MNRAS, 402:371–380, February 2010.
- [52] B. M. Ziosi, M. Mapelli, M. Branchesi, and G. Tormen. Dynamics of stellar black holes in young star clusters with different metallicities - II. Black hole-black hole binaries. MNRAS, 441:3703–3717, July 2014.
- [53] S. Banerjee. Stellar-mass black holes in young massive and open stellar clusters and their role in gravitational-wave generation. MNRAS, 467:524–539, May 2017.

- [54] S. Banerjee. Stellar-mass black holes in young massive and open stellar clusters and their role in gravitational-wave generation - II. MNRAS, 473:909–926, January 2018.
- [55] Sambaran Banerjee. Stellar-mass black holes in young massive and open stellar clusters IV. Updated stellar-evolutionary and black hole spin models and comparisons with the LIGO-Virgo O1/O2 merger-event data. <u>MNRAS</u>, 500(3):3002–3026, January 2021.
- [56] Jun Kumamoto, Michiko S. Fujii, and Ataru Tanikawa. Gravitational-wave emission from binary black holes formed in open clusters. MNRAS, 486(3):3942–3950, Jul 2019.
- [57] S. Rastello, P. Amaro-Seoane, M. Arca-Sedda, R. Capuzzo-Dolcetta, G. Fragione, and I. Tosta e Melo. Stellar black hole binary mergers in open clusters. MNRAS, 483(1):1233–1246, February 2019.
- [58] Jun Kumamoto, Michiko S. Fujii, and Ataru Tanikawa. Merger rate density of binary black holes formed in open clusters. MNRAS, 495(4):4268–4278, July 2020.
- [59] Sara Rastello, Michela Mapelli, Ugo N. Di Carlo, Nicola Giacobbo, Filippo Santoliquido, Mario Spera, Alessandro Ballone, and Giuliano Iorio. Dynamics of black hole–neutron star binaries in young star clusters. <u>Mon. Not. Roy. Astron. Soc.</u>, 497(2):1563–1570, 2020.
- [60] Long Wang, Rainer Spurzem, Sverre Aarseth, Keigo Nitadori, Peter Berczik, M. B. N. Kouwenhoven, and Thorsten Naab. NBODY6++GPU: ready for the gravitational million-body problem. MNRAS, 450(4):4070–4080, July 2015.
- [61] Michela Mapelli, Nicola Giacobbo, Emanuele Ripamonti, and Mario Spera. The cosmic merger rate of stellar black hole binaries from the Illustris simulation. MNRAS, 472(2):2422–2435, December 2017.
- [62] Nicola Giacobbo, Michela Mapelli, and Mario Spera. Merging black hole binaries: the effects of progenitor's metallicity, mass-loss rate and Eddington factor. Mon. Not. Roy. Astron. Soc., 474(3):2959–2974, 2018.
- [63] Nicola Giacobbo and Michela Mapelli. The progenitors of compact-object binaries: impact of metallicity, common envelope and natal kicks. Mon. Not. Roy. Astron. Soc., 480(2):2011–2030, 2018.
- [64] Nicola Giacobbo and Michela Mapelli. Revising Natal Kick Prescriptions in Population Synthesis Simulations. <u>Astrophys.</u> J., 891(2):141, March 2020.
- [65] Jarrod R. Hurley, Onno R. Pols, and Christopher A. Tout. Comprehensive analytic formulae for stellar evolution as a function of mass and metallicity. MNRAS, 315(3):543–569, July 2000.
- [66] Jarrod R. Hurley, Christopher A. Tout, and Onno R. Pols. Evolution of binary stars and the effect of tides on binary populations. <u>MNRAS</u>, 329(4):897–928, February 2002.
- [67] Nicola Giacobbo and Michela Mapelli. The impact of electron-capture supernovae on merging double neutron stars. MNRAS, 482(2):2234–2243, January 2019.
- [68] Chris L. Fryer, Krzysztof Belczynski, Grzegorz Wiktorowicz, Michal Dominik, Vicky Kalogera, and Daniel E. Holz. Compact Remnant Mass Function: Dependence on the Explosion Mechanism and Metallicity. Astrophys. J., 749(1):91, April 2012.
- [69] Yann Bouffanais, Michela Mapelli, Davide Gerosa, Ugo N. Di Carlo, Nicola Giacobbo, Emanuele Berti, and Vishal Baibhav. Constraining the fraction of binary black holes formed in isolation and young star clusters with gravitational-wave data. <u>Astrophys. J.</u>, 886(1), 2019.
- [70] E. Anders and N. Grevesse. Abundances of the elements: Meteoritic and solar. GeCoA, 53(1):197–214, January 1989.
- [71] Pavel Kroupa. On the variation of the initial mass function. MNRAS, 322(2):231–246, April 2001.
- [72] H. Sana, S. E. de Mink, A. de Koter, N. Langer, C. J. Evans, M. Gieles, E. Gosset, R. G. Izzard, J. B. Le Bouquin, and F. R. N. Schneider. Binary Interaction Dominates the Evolution of Massive Stars. Science, 337(6093):444, July 2012.
- [73] Filippo Santoliquido, Michela Mapelli, Nicola Giacobbo, Yann Bouffanais, and M. Celeste Artale. The cosmic merger rate density of compact objects: impact of star formation, metallicity, initial mass function and binary evolution. 9 2020.
- [74] P. A. R. et al. Ade. Planck 2015 results. XIII. Cosmological parameters. A&A, 594:A13, September 2016.
- [75] Piero Madau and Tassos Fragos. Radiation Backgrounds at Cosmic Dawn: X-Rays from Compact Binaries. <u>Astrophys. J.</u>, 840(1):39, May 2017.
- [76] Annalisa De Cia, Cédric Ledoux, Patrick Petitjean, and Sandra Savaglio. The cosmic evolution of dust-corrected metallicity in the neutral gas. <u>A&A</u>, 611:A76, April 2018.
- [77] Anna Gallazzi, Jarle Brinchmann, Stephane Charlot, and Simon D.M. White. A census of metals and baryons in stars in the local Universe. Mon. Not. Roy. Astron. Soc., 383:1439, 2008.
- [78] Bruce Allen and Joseph D. Romano. Detecting a stochastic background of gravitational radiation: Signal processing strategies and sensitivities. Phys. Rev. D, 59:102001, Mar 1999.
- [79] P. Ajith et al. A Template bank for gravitational waveforms from coalescing binary black holes. I. Non-spinning binaries. Phys. Rev. D, 77:104017, 2008. [Erratum: Phys.Rev.D 79, 129901 (2009)].
- [80] P. Ajith, M. Hannam, S. Husa, Y. Chen, B. Brügmann, N. Dorband, D. Müller, F. Ohme, D. Pollney, C. Reisswig, L. Santamaría, and J. Seiler. Inspiral-Merger-Ringdown Waveforms for Black-Hole Binaries with Nonprecessing Spins. Phys. Rev. Lett., 106(24):241101, Jun 2011.
- [81] R. Abbott et al. Population Properties of Compact Objects from the Second LIGO-Virgo Gravitational-Wave Transient Catalog. 10 2020.
- [82] Eric Thrane and Joseph D. Romano. Sensitivity curves for searches for gravitational-wave backgrounds. <u>Phys. Rev. D</u>, 88(12):124032, 2013.
- [83] C.S. Unnikrishnan. IndIGO and LIGO-India: Scope and plans for gravitational wave research and precision metrology in India. Int. J. Mod. Phys. D, 22:1341010, 2013.
- [84] Yoichi Aso, Yuta Michimura, Kentaro Somiya, Masaki Ando, Osamu Miyakawa, Takanori Sekiguchi, Daisuke Tatsumi, and Hiroaki Yamamoto. Interferometer design of the KAGRA gravitational wave detector. Phys. Rev., D88(4):043007, 2013.

- [85] M Punturo et al. The einstein telescope: a third-generation gravitational wave observatory. <u>Classical Quantum Gravity</u>, 27:194002, 2010.
- [86] David Reitze et al. Cosmic Explorer: The U.S. Contribution to Gravitational-Wave Astronomy beyond LIGO. 2019.
- [87] LIGO Scientific Collaboration and Virgo Collaboration. GW170817: Implications for the Stochastic Gravitational-Wave Background from Compact Binary Coalescences. Phys. Rev. Lett., 120(9):091101, Mar 2018.
- [88] R. Abbott et al. Upper Limits on the Isotropic Gravitational-Wave Background from Advanced LIGO's and Advanced Virgo's Third Observing Run. 1 2021.
- [89] R. Abbott et al. GWTC-2: Compact Binary Coalescences Observed by LIGO and Virgo During the First Half of the Third Observing Run. 10 2020.
- [90] T. Regimbau, M. Evans, N. Christensen, E. Katsavounidis, B. Sathyaprakash, and S. Vitale. Digging Deeper: Observing Primordial Gravitational Waves below the Binary-Black-Hole-Produced Stochastic Background. <u>Phys. Rev. Lett.</u>, 118(15):151105, Apr 2017.
- [91] Bruce Allen and Joseph D. Romano. Detecting a stochastic background of gravitational radiation: Signal processing strategies and sensitivities. Phys. Rev. D, 59:102001, 1999.
- [92] E. E. Flanagan. Sensitivity of the Laser Interferometer Gravitational Wave Observatory to a stochastic background, and its dependence on the detector orientations. Phys. Rev. D, 48:2389–2407, September 1993.
- [93] N. Christensen. Measuring the stochastic gravitational-radiation background with laser-interferometric antennas. <u>Phys.</u> <u>Rev. D</u>, 46:5250–5266, December 1992.
- [94] Simone S. Bavera, Gabriele Franciolini, Giulia Cusin, Antonio Riotto, Michael Zevin, and Tassos Fragos. Stochastic gravitational-wave background as a tool to investigate multi-channel astrophysical and primordial black-hole mergers. arXiv e-prints, page arXiv:2109.05836, September 2021.
- [95] K. Belczynski, A. Romagnolo, A. Olejak, J. Klencki, D. Chattopadhyay, S. Stevenson, M. Coleman Miller, J. P. Lasota, and Paul A. Crowther. The Uncertain Future of Massive Binaries Obscures the Origin of LIGO/Virgo Sources. <u>"Astrophys.</u> J.", 925(1):69, January 2022.
- [96] Michela Mapelli, Yann Bouffanais, Filippo Santoliquido, Manuel Arca Sedda, and M. Celeste Artale. The Cosmic Evolution of Binary Black Holes in Young, Globular and Nuclear Star Clusters: Rates, Masses, Spins and Mixing Fractions. <u>arXiv</u> e-prints, page arXiv:2109.06222, September 2021.
- [97] Yann Bouffanais, Michela Mapelli, Filippo Santoliquido, Nicola Giacobbo, Giuliano Iorio, and Guglielmo Costa. Constraining accretion efficiency in massive binary stars with LIGO -Virgo black holes. <u>MNRAS</u>, 505(3):3873–3882, August 2021.
- [98] Tassos Fragos, Jeff J. Andrews, Enrico Ramirez-Ruiz, Georges Meynet, Vicky Kalogera, Ronald E. Taam, and Andreas Zezas. The Complete Evolution of a Neutron-star Binary through a Common Envelope Phase Using 1D Hydrodynamic Simulations. "Astrophys. J. Supp.", 883(2):L45, October 2019.
- [99] Simone S. Bavera, Tassos Fragos, Michael Zevin, Christopher P. L. Berry, Pablo Marchant, Jeff J. Andrews, Scott Coughlin, Aaron Dotter, Konstantinos Kovlakas, Devina Misra, Juan G. Serra-Perez, Ying Qin, Kyle A. Rocha, Jaime Román-Garza, Nam H. Tran, and Emmanouil Zapartas. The impact of mass-transfer physics on the observable properties of field binary black hole populations. "A&A", 647:A153, March 2021.
- [100] Simon F. Portegies Zwart and Stephen L. W. McMillan. Black Hole Mergers in the Universe. <u>"Astrophys. J. Supp."</u>, 528(1):L17–L20, January 2000.
- [101] Carl L. Rodriguez, Sourav Chatterjee, and Frederic A. Rasio. Binary black hole mergers from globular clusters: Masses, merger rates, and the impact of stellar evolution. <u>Phys. Rev. D</u>, 93(8):084029, April 2016.
- [102] Abbas Askar, Magdalena Szkudlarek, Dorota Gondek-Rosińska, Mirek Giersz, and Tomasz Bulik. MOCCA-SURVEY Database - I. Coalescing binary black holes originating from globular clusters. MNRAS, 464(1):L36–L40, January 2017.
- [103] Carl L. Rodriguez and Abraham Loeb. Redshift Evolution of the Black Hole Merger Rate from Globular Clusters. "Astrophys. J. Supp.", 866(1):L5, October 2018.
- [104] Kyle Kremer, Claire S. Ye, Nicholas Z. Rui, Newlin C. Weatherford, Sourav Chatterjee, Giacomo Fragione, Carl L. Rodriguez, Mario Spera, and Frederic A. Rasio. Modeling Dense Star Clusters in the Milky Way and Beyond with the CMC Cluster Catalog. "Astrophys. J. Supp.", 247(2):48, April 2020.
- [105] Fabio Antonini and Frederic A. Rasio. Merging Black Hole Binaries in Galactic Nuclei: Implications for Advanced-LIGO Detections. "Astrophys. J.", 831(2):187, November 2016.
- [106] Fabio Antonini, Mark Gieles, and Alessia Gualandris. Black hole growth through hierarchical black hole mergers in dense star clusters: implications for gravitational wave detections. MNRAS, 486(4):5008–5021, July 2019.
- [107] Giacomo Fragione and Joseph Silk. Repeated mergers and ejection of black holes within nuclear star clusters. <u>MNRAS</u>, 498(4):4591–4604, November 2020.
- [108] B. McKernan, K. E. S. Ford, W. Lyra, and H. B. Perets. Intermediate mass black holes in AGN discs I. Production and growth. MNRAS, 425(1):460–469, September 2012.
- [109] Barry McKernan, K. E. Saavik Ford, J. Bellovary, N. W. C. Leigh, Z. Haiman, B. Kocsis, W. Lyra, M. M. Mac Low, B. Metzger, M. O'Dowd, S. Endlich, and D. J. Rosen. Constraining Stellar-mass Black Hole Mergers in AGN Disks Detectable with LIGO. "Astrophys. J.", 866(1):66, October 2018.
- [110] Imre Bartos, Bence Kocsis, Zoltán Haiman, and Szabolcs Márka. Rapid and Bright Stellar-mass Binary Black Hole Mergers in Active Galactic Nuclei. "Astrophys. J.", 835(2):165, February 2017.
- [111] Y. Yang, I. Bartos, V. Gayathri, K. E. S. Ford, Z. Haiman, S. Klimenko, B. Kocsis, S. Márka, Z. Márka, B. McKernan, and R. O'Shaughnessy. Hierarchical Black Hole Mergers in Active Galactic Nuclei. <u>Phys. Rev. Lett.</u>, 123(18):181101, November 2019.

- [112] Hiromichi Tagawa, Zoltán Haiman, and Bence Kocsis. Formation and Evolution of Compact-object Binaries in AGN Disks. <u>"Astrophys. J."</u>, 898(1):25, July 2020.
- [113] Hiromichi Tagawa, Bence Kocsis, Zoltán Haiman, Imre Bartos, Kazuyuki Omukai, and Johan Samsing. Eccentric Black Hole Mergers in Active Galactic Nuclei. "Astrophys. J. Supp.", 907(1):L20, January 2021.
- [114] W. Ishibashi and M. Gröbner. Evolution of binary black holes in AGN accretion discs: Disc-binary interaction and gravitational wave emission. "A&A", 639:A108, July 2020.
- [115] Fabio Antonini, Silvia Toonen, and Adrian S. Hamers. Binary Black Hole Mergers from Field Triples: Properties, Rates, and the Impact of Stellar Evolution. "Astrophys. J.", 841(2):77, June 2017.
- [116] Jakob Stegmann, Fabio Antonini, and Maxwell Moe. Evolution of massive stellar triples and implications for compact object binary formation. arXiv e-prints, page arXiv:2112.10786, December 2021.

TABLE VI. Quartiles values for the exchanged sub, populations presented in the main text. ([0.25, 0.5, 0.75])

	All	$[0-65] M_{\odot}^{5/3}$	$[65 - 150] M_{\odot}^{5/3}$	$[150 - 295] M_{\odot}^{5/3}$	$[600 - 1700] M_{\odot}^{5/3}$
		$[0-12]M_{\odot}$	$[12-20]M_{\odot}$	$[20-30]M_{\odot}$	$[46-87]M_{\odot}$
					[20.9, 21.7, 25.0]
					[50.0, 50.0, 64.0]
$z_{ m merg}$	[1.55, 2.05, 5.90]	[0.60, 0.70, 0.72]	[1.15, 1.54, 1.76]	[1.53, 2.54, 2.92]	[1.60, 1.96, 2.51]

TABLE VII. Same as Table VI, but for original binaries.

	All	$[0-65] M_{\odot}^{5/3}$	$[65 - 155] M_{\odot}^{5/3}$	$[155 - 500] M_{\odot}^{5/3}$	$[1000 - 2000] M_{\odot}^{5/3}$
		$[0-12]M_{\odot}$	$[12 - 21]$ M $_{\odot}$	$[21-42]M_{\odot}$	$[63 - 96] M_{\odot}$
					[14.7, 20.2, 25.2]
$M [M_{\odot}]$	[14.3, 16.7, 34.5]	[11.4, 11.8, 15.2]	[12.9, 14.3, 15.5]	[15.2, 16.0, 22.3]	[34.4, 48.7, 57.8]
$z_{ m merg}$	[1.33, 2.32, 3.37]	[0.58, 0.87, 1.07]	[1.21, 1.49, 2.01]	[2.12, 2.97, 3.62]	[2.23, 2.79, 4.19]

Appendix A: Masses distributions histograms

In this Section, we discuss the origin of the bumps in the BBH background we reported in Section V.a). Tables VII and VI focus on the main properties of the sub-populations we show in Figures 5 and 6 for the *Orig* and *Exch* channels, respectively. These Tables show that the sub-populations in Figures 5 and 6 are the result of the interplay between merger redshift and chirp mass.

Figure 10 and 11 shows the distributions of chirp mass \mathcal{M}_{c} (left) and merger redshift z_{merg} (right) for the three different channels studied here (*Iso*, *Orig* and *Exch*).

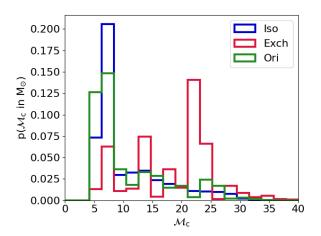


FIG. 10. Normalized histogram of the chirp mass for *Iso* (Blue), *Exch* (Red) and *Oriq* (Green).

By looking at Fig. 10, 11 and at Tables VII and VI, we can reconstruct the nature of the sub-populaions. For *Exch* binaries we extract 4 sub-populations:

- $[0-65]M_{\odot}^{5/3}([0-20]M_{\odot})$: This sub-population merges at low redshift ($z \sim 0.7$) from exchanged BBHs with chirp mass $\mathcal{M}_c \sim 6 M_{\odot}$, which are particularly common in the dynamical simulation [see 32].
- $[65 150] M_{\odot}^{5/3}([12 20] M_{\odot})$: This sub-population has the same chirp mass range as the previous one, but merges at higher redshift ($z \sim 1.5$), close to the peak of cosmic star formation.
- $[150 295] M_{\odot}^{5/3}([20 30] M_{\odot})$: This sub-population comes mainly from a population with $\mathcal{M}_{c} \sim 7 12 M_{\odot}$ and $z_{merg} > 2$. It is a metal-poor population in the dynamical simulations [32].
- $[600 1700] M_{\odot}^{5/3}([46 87] M_{\odot})$: This sub-population is associated with the high-mass systems in Fig. 10 $(\mathcal{M}_{c} \sim 20 25 M_{\odot})$. These systems form from metal-poor binaries $(Z \sim 0.008)$ at redshift $z \sim 2$ and have a short delay time $(t_{del} < 1 \text{ Gyr})$ in the dynamical simulations.

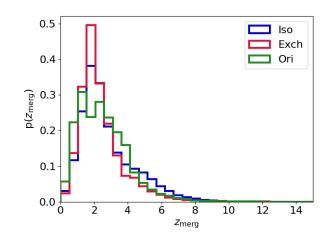


FIG. 11. Normalized histogram of the redshift for *Iso* (Blue), *Exch* (Red) and *Orig* (Green).

The granularity of the \mathcal{M}_c distribution comes from the combination of two factors: the small size of the sample for dynamical binaries (3416 BBH mergers, including exchanged and original binaries) and the fact that CosmoRate tends to pick up preferentially the binary systems with a combination of the shortest delay time and the most common metallicity at a given redshift. The combination of these effects results in sharp features in the distribution. The limit to the number of dynamical simulations mainly comes from the computational cost of these simulations: we need ~ 250 k GPU hours to obtain a sample of ~ 200 BBH mergers [32].

For Orig binaries we extracted 4 sub-populations:

- $[0-65]M_{\odot}^{5/3}([0-12]M_{\odot})$: This sub-population is composed of low-redshift mergers ($z_{merg} < 1.5$) with chirp mass $\mathcal{M}_c \sim 5-7 M_{\odot}$ from the peak of the distribution in Fig. 10.
- $[65 155] M_{\odot}^{5/3}([12 21] M_{\odot})$: This sub-population comes from the first peak in the redshift distribution $(z_{merg} \sim 1.5, \text{ Fig. 11})$ and chirp mass $\mathcal{M}_c \sim 5 7 M_{\odot}$, Fig. 10.
- $[155 500] M_{\odot}^{5/3}([21 42] M_{\odot})$: This sub-population corresponds to the second peak of the redshift distribution $(4 > z_{merg} > 2, \text{ Fig. 11})$ and chirp mass $\mathcal{M}_c \lesssim 10 M_{\odot}$, Fig. 10.
- $[1000 2000] M_{\odot}^{5/3}([63 96] M_{\odot})$: This last sub-population comes from high mass ($\mathcal{M}_{c} > 10 M_{\odot}$) and high redshift mergers ($z_{merg} > 2$).

The peculiar shape of the redshift distribution is mainly due to the relation between metallicity and redshift. In fact, the *Orig* sub-population with merger redshift $z_{merg} < 2$ mainly originates from stars with metallicity $Z \sim 0.008$, while the one with $z_{merg} > 2$ comes from progenitors with lower metallicity ($Z \leq 0.002$).

Appendix B: Shared number of sources and energy density proportions in residual background

This complementary Section shows the detailed ratios between residual and total backgrounds (HLV, Fig. 12, and HLVIK, Fig.13) for the different formation channels studied here (*Iso, Exch* and *Orig*).

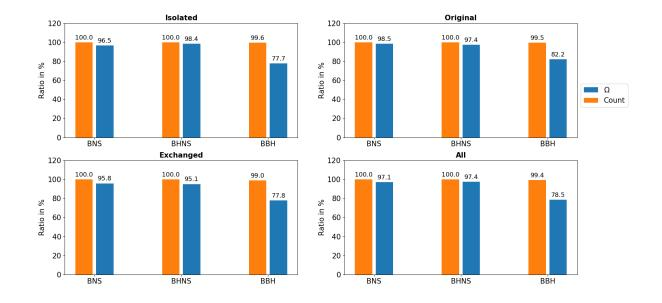


FIG. 12. For HLV, ratio of the energy densities of the residual background and the total background (blue), and ratio of the number of sources contributing to the residual background and to the total background (orange), for the different populations (isolated, original, exchanged binaries and the total), from top left to bottom right.

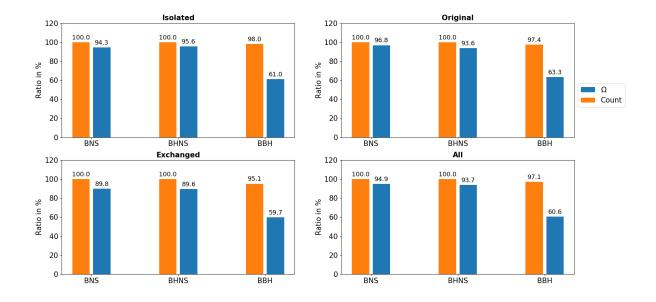


FIG. 13. The same as Fig. 12, but for HLVIK.