arXiv:2112.01028v1 [quant-ph] 2 Dec 2021

Parallel-Electromagnetically-Induced-Transparency Near Ground-State Cooling of a Trapped-ion Crystal

Jie Zhang,^{1, 2, 3, *} Man-Chao Zhang,^{1, 2, 3, *} Yi Xie,^{1, 2, 3} Chun-Wang Wu,^{1, 2, 3} Bao-Quan Ou,^{1, 2, 3} Ting

Chen,^{1,2,3} Wan-Su Bao,⁴ Paul Haljan,⁵ Wei Wu,^{1,2,3} Shuo Zhang,^{4,†} and Ping-Xing Chen^{1,2,3,‡}

¹Department of Physics, College of Liberal Arts and Sciences,

National University of Defense Technology, Changsha 410073, Hunan, China.

²Interdisciplinary Center for Quantum Information,

National University of Defense Technology, Changsha 410073, Hunan, China.

 3 Hunan Key Laboratory of Quantum Information Mechanism and Technology,

National University of Defense Technology, Changsha 410073, Hunan, China.

⁴Henan Key Laboratory of Quantum Information and Cryptography,

Zhengzhou Information Science and Technology Institute, Zhengzhou 450001, China

⁵Department of physics, Simon Fraser University, Burnaby, BC, Canada, V5A 1S6

(Dated: December 3, 2021)

We theoretically propose and experimentally demonstrate a parallel-electromagnetically-inducedtransparency (parallel-EIT) cooling technique for ion crystals in the Paul trap. It has less stringent requirements on the cooling resonance condition than the standard electromagnetically-inducedtransparency (EIT) cooling, thus allowing, in principle, to simultaneously cool the motional mode spectrum with an arbitrary range. A proof-of-principle validation for this cooling scheme is experimentally demonstrated with up to 4 trapped 40 Ca⁺ ions. We observe simultaneous near-ground-state cooling for all motional modes with best average phonon number about 0.2. By tuning the trap frequency in a large range to imitate a broadband motional mode spectrum, we can still reach almost the same cooling limit for all the modes while standard EIT cooling shows limited cooling range. Our method has a simple experimental configuration, requiring only appropriate modulation of the probe beam of standard EIT cooling, and can be applied to various types of ions (e.g., 171 Yb⁺, 40 Ca⁺). This cooling scheme provides a powerful tool for the initialization of the trapped-ion quantum computers and simulators.

Cooling the motional degree of freedom to the ground state is an essential step for the initialization of trappedion based quantum computers and simulators [1-7], where the ground-state cooled motional mode acts as the bus for establishing the quantum entanglement between qubits. In particular, high fidelity quantum operations [8–11] of ion qubits require cooling the motional modes to the Lamb-Dicke (LD) regime, in which the vibrational amplitude of each ion is much less than the optical wavelength. With increasing size of trapped-ion crystals, cooling a large number of motional modes in one process to near ground state is required to reduce the heating effects from the environment [12, 13] and the mutual mode coupling [12, 14]. Particularly the fidelity of quantum operations using transverse mode of a long ion string benifits from the sufficiently cooled axial mode [15]. Therefore it is necessary to exploit an efficient cooling with high bandwidth to bring all motional modes down to near ground state.

A typical laser cooling of the trapped ions begins with Doppler cooling [16–19], followed by a ground-state cooling technique, including Sisyphus cooling [20, 21], resolved sideband cooling [22–24], and electromagneticallyinduced-transparency (EIT) cooling [25–34]. While Sisyphus cooling is efficient for simultaneous cooling of all motional modes, its cooling limit is not low enough for ground state preparation [20, 21] and it suffers from low cooling rate for hyperfine qubits [21]. Resolved sideband cooling (RSC) is a standard ground-state cooling method on a narrow optical transition. The cooling process takes place for each mode sequentially, hence the cooling time scales up with numbers of ions. A further improvement using parallel RSC shows a quadratic speedup for the conventional RSC cooling rate and a considerable extension for the cooling bandwidth [35]. However, it requires simultaneous single ion addressing technique, which is very challenging for large-size ion crystals.

EIT cooling is another widely used ground-state cooling technique. It employs a two-photon interference in a Λ configuration ion to tailor the absorption profile, which povides a faster method with a larger cooling bandwidth than RSC [36, 37], such that several modes within a certain range can be simultaneously cooled. The state-ofthe-art experiment showed that the EIT cooling bandwidth can be extended up to more than 3 MHz by reducing the detunings of cooling beams [31]. However, the cooling bandwidth is still limited for cooling a large-size ion crystals. To further extend the cooling bandwidth, one can use more energy levels than the Λ structure (e.g., double EIT (ref.[28, 30]), but this scheme depends on the atomic structure and may still not be able to cover all the mode spectrum.

In this work, we theoretically propose and experimen-

^{*} These authors contributed equally to this work.

 $^{^\}dagger$ Corresponding author: shuoshuo19851115@163.com

[‡] Corresponding author: pxchen@nudt.edu.cn

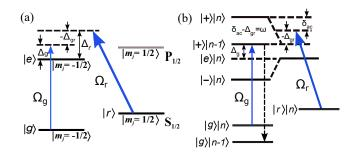


FIG. 1. (a) The relevant energy levels of ${}^{40}\text{Ca}^+$ ion for implementing the parallel-EIT cooling and EIT cooling. The ion has a dissipative excited state $|e\rangle$ and two ground states $|g\rangle$ and $|r\rangle$, transitions $|e\rangle \leftrightarrow |g\rangle$ and $|e\rangle \leftrightarrow |r\rangle$ are driven by a probe laser and a driving laser, respectively. When $\Delta_{gr} = 0$, the setup is for standard EIT cooling. (b) The cooling mechanism of parallel-EIT cooling. Under the optimal cooling condition that $\Delta_{gr} - \delta_{ac} = -\omega$, the red sideband transition $|g, n\rangle \leftrightarrow |+, n-1\rangle$ is resonant.

tally demonstrate a new EIT-like cooling method with arbitrary cooling bandwidth for trapped ions, which we refer as parallel-EIT cooling method. The level structure and cooling mechanism is similar to standard EIT cooling. However, different from EIT cooling, the cooling resonance can be adjusted by not only the ac Stark shift, but also the detuning difference between the driving beam and probe beam. This allows us to apply a range of probe laser beams with different detunings for multimode cooling. In this way, all the motional modes can be simultaneously cooled to ground state, regardless of their mode separations. Compared with double-EIT cooling [28, 30], our scheme provides a broader cooling bandwidth and does not require additional energy levels. We experimentally demonstrate the scheme by cooling all motional modes of 1, 2 and 4 trapped ${}^{40}Ca^+$ ions to near ground state. We prove that our method has much wider cooling bandwidth than the EIT cooling by tuning the single mode frequency in a large range to simulate a broadband motional spectrum. Moreover, our method shows no selectivity to the ion species since it only requires modulations of the probe beam compared to the EIT cooling.

The relevant levels in parallel-EIT scheme is same as those in EIT cooling, as it is shown in Fig. 1(a). An ion with Λ configuration confined in an ion trap has oscillation frequency ω . The probe laser and driving laser couple to transitions $|g\rangle \longleftrightarrow |e\rangle$ and $|r\rangle \longleftrightarrow |e\rangle$ with blue detunings Δ_g and Δ_r , Rabi frequencies Ω_g and Ω_r , respectively. When $\Omega_g \ll \Omega_r$, a narrow-line dressed state $|+\rangle \approx \frac{\Omega_r |r\rangle + 2\delta_{ac} |e\rangle}{\sqrt{\Omega_r^2 + 4\delta_{ac}^2}}$ is generated by the strong coupling between $|r\rangle$ and $|e\rangle$, with $\delta_{ac} = \frac{1}{2} \left(\sqrt{\Omega_r^2 + \Delta_r^2} - |\Delta_r| \right) \approx$ $\Omega_r^2 / (4 |\Delta_r|)$ being the ac Stark shift created by driving laser. The effective coupling $|g\rangle \longleftrightarrow |+\rangle$ creates a Fanolike absorption profile around Δ_r , where the absorption null and the narrow peak are at Δ_r and $\Delta_r + \delta_{ac}$, respectively.

The standard EIT cooling is inspired by the concept "coherent population trapping", which is achieved by setting $\Delta_g = \Delta_r$ and the atomic excitation vanishes. Meanwhile, by tuning $\delta_{ac} = \omega$, such that the red sideband aborsption $|g\rangle |n\rangle \longrightarrow |+\rangle |n-1\rangle$ falls at the peak of the profile, while the off-resonant blue sideband heating is suppressed. As a result, the ion is cooled to the ground state. However, note that it is not quite necessary to completely eliminate the off-resonant carrier excitation $|g\rangle |n\rangle \longrightarrow |+\rangle |n\rangle$, for its transition amplitude is negligible compared to that of red sideband transition. Hence we drop the constraint of EIT condition that $\Delta_g = \Delta_r$, and obtain a more generalized the cooling condition

$$\Delta_{gr} - \delta_{ac} = -\omega, \tag{1}$$

with detuning difference $\Delta_{gr} = \Delta_g - \Delta_r$, where the red sideband transition is resonant as shown in Fig. 1(b). The analytical calculation for parallel-EIT cooling with single probe beam shows that, for an effective Lamb-Dicke (LD) parameter η and natural linewidth γ of state $|e\rangle$, the optimal cooling rate is $W = \eta^2 \frac{\Omega_g^2}{\gamma}$, which is the same as that of standard EIT cooling. Meanwhile, the final mean phonon occupation of parallel EIT $n_{\rm st} = Rn_{\rm EIT}$, where $R = \left[1 + 4\alpha \left(1 - \frac{\delta_{ac}}{\omega}\right)^2\right]$ is the ratio of $n_{\rm st}$ to EIT cooling $n_{\rm EIT} = \frac{\gamma^2}{16\Delta_g^2}$ under the same detuning Δ_g (see supplement).

Compared with EIT cooling, parallel-EIT cooling scheme provides a more flexible cooling resonance. In Fig. 2 (a) and (b), we numerically compare the steady phonon occupations and cooling rates of parallel-EIT cooling and standard EIT cooling for fixed Fano-like profile. In EIT cooling, detuning Δ_g has to be tuned equal to Δ_r , hence only the motional mode frequencies around δ_{ac} can be efficiently cooled. On the other hand, in parallel-EIT cooling, by tuning Δ_{gr} to satisfy cooling condition (1), the position of carrier transition can be adjusted, hence one can optimally cool the motional mode at arbitary frequency. The results also show that parallel-EIT cooling has a robust cooling over a large range of mode frequencies, which is especially useful for multimode cooling. Since each mode of an ion string can be cooled independently from the others in LD regime [38], cooling of multiple motional modes can be realized by applying a series of probe beams and one driving beam to cover the whole mode spectrum. The frequency of each probe beam is tuned to meet the optimal condition (1) to address one single mode or a range of nearby modes. In this way, all the modes can be optimally cooled. Fig. 2(c) shows an example of cooling the axial collective motions of a 3-ion chain using parallel EIT cooling. One tune the frequencies of 3 probe beams such that the red sideband absorption of each mode is around the peak of the profile. To further highlight the cooling bandwidth, we align the positions of carrier absorptions, as shown in Fig. 2(d). There are three maxima, corresponding to red sideband resonance of the 3 modes.

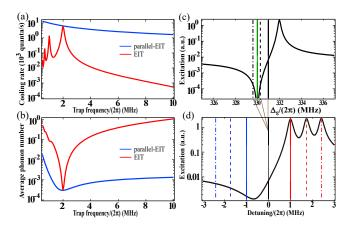


FIG. 2. (a) and (b) are the simulated final mean phonon numbers and cooling rate for cooling a single mode ω with parallel-EIT cooling and EIT cooling (calculation see supplement). The varied mode frequency simulates the mode spectrum for multiple ions. The simulation parameters are $\Delta_r/(2\pi) = 330$ MHz, $\Omega_g/(2\pi) = 3$ MHz, and the effective LD parameter $\eta = 0.29/\sqrt{\omega/(2\pi)}$. The ac Stark shift is fixed at $\delta_{ac}/(2\pi) = 2$ MHz. The probe beam has a constant detuning $\Delta_q = \Delta_r$ for the EIT cooling, while it is adjusted according to the conditon (1) for parallel-EIT cooling. (c) The Fanolike profile around EIT resonance. To simultaneous cool 3 separated modes at $\omega_1/(2\pi) = 1.0$ MHz, $\omega_2 = \sqrt{3}$ MHz and $\omega_3 = \sqrt{29/5}$ MHz, one can apply 3 probe beams. Each beam is tuned to address one individual mode. The black vertical lines mark the probe laser detunings for the parallel-EIT cooling and the green vertical line indicates the detuning for the EIT cooling. We further align the absorption spectrums of the 3 beams at the carrier transition in (d). The 3 blue (red) vertical lines mark the positions of the blue (red) sidebands.

We experimentally investigate parallel-EIT cooling method on the dipole transition $S_{1/2} \leftrightarrow P_{1/2}$ of the ${}^{40}\text{Ca}^+$ ions at the wavelength of 397 nm and a natural linewidth of $\Gamma = 2\pi \times 20.7$ MHz. The ions are confined in a blade-shaped Paul trap with trap frequencies $2\pi \times (0.6 - 1.4)$ MHz along the axial direction and $2\pi \times (1.8 - 4.02)$ MHz for the transverse direction depending on the experiments. The relevant energy levels are formed by introducing a constant magnetic field $B_0 = 5.49$ G, which is at 45° with respect to the trap axis and results in a Zeeman shift of $\pm \Delta_B/2\pi = 15.36$ MHz between the states $|q\rangle$ and $|r\rangle$. The Λ system for one cooling resonance can be formed by using one of the probe beams and the driving beam, which are tuned near the two-photon resonance as depicted in Fig. 1(a). The strong σ^- light couples the transition $|r\rangle \longleftrightarrow |e\rangle$ with blue detuned $\Delta_r = 2\pi \times 330$ MHz and the weak π polarized light couples the $|g\rangle \longleftrightarrow |e\rangle$ with a detuning difference Δ_{qr} to the σ^- light. Multiple cooling resonances can be realized by adding more probe beams, which can be created by modulating probe beam with AOM driven by multiple frequencies (see supplement). In this setup, the wavevector difference $\Delta \vec{k}$ between the driving and probe beams has components along all motional direc-

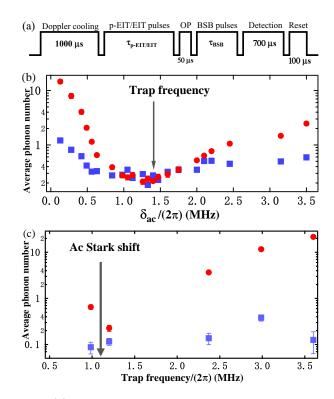


FIG. 3. (a) Experimental sequence to compare the EIT cooling and parallel-EIT cooling method by using a single trapped ion. (b) Cooling axial motional mode with frequency fixed at $\omega_z/2\pi = 1.4$ MHz. The blue square and red dots show the cooling results for the parallel-EIT cooling and EIT cooling respectively. (c) The cooling results for a fixed ac Stark shift at $\delta_{ac}/2\pi = 1.2$ MHz with variable motional frequencies. The parallel-EIT cooling method shows almost same cooling limit for the varying trap frequencies with best average phonon number about 0.1, however the EIT cooling limit goes higher as the the trap frequency deviates from the ac Stark shift.

tions, therefore our setup can be used for cooling of all motional modes at the same time.

We perform proof of principle experiment on a single ion to study the optimal condition of the parallel-EIT cooling method and make a comparison for the cooling limit and bandwidth of the parallel-EIT cooling and EIT cooling. As shown in Fig. 3(a), we firstly use Doppler cooling to bring down the average phonon number of the ion to be around 10, then we switch on the cooling beams simultaneously for a duration $\tau_{\text{parallel}-\text{EIT}/\text{EIT}}$ to cool down the motional mode. Finally we apply a 50 µs optical pumping pulse to prepare the ion in the state $S_{1/2}(m_j = -1/2)$ and apply blue sideband pulses to measure the sideband spectroscopy of quadrupole transition $S_{1/2} \leftrightarrow D_{5/2}$ at 729 nm for thermometry. The final average phonon number \bar{n} can be obtained by fitting experimental data points with the analytical solution of sideband Rabi oscillation [39, 40]. In Fig. 3(b), we measure the average phonon number of parallel-EIT cooling for different ac Stark shift δ_{ac} . The axial mode to be cooled has frequency $2\pi \times 1.4$ MHz and the opti-

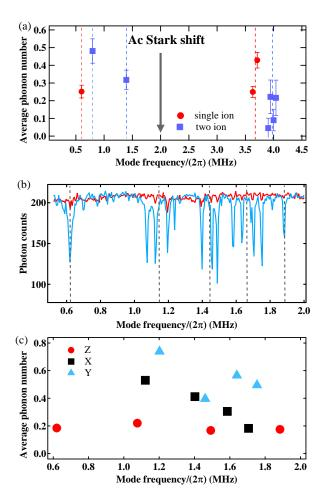


FIG. 4. (a) Mean phonon numbers for all motional modes of one and two ${}^{40}Ca^+$ ions after applying a cooling pulse of 1.5 ms. The vertical arrow shows the ac Stark shift at around $2\pi \times 2$ MHz. The red dots and blue squares show the average phonon numbers for the one- and two-ion cases respectively. The vertical dash lines mark the cooling resonances. (b) Blue and red sideband spectrum after applying the cooling pulses for a 4-ion chain. The horizontal axis indicates the absolute detuning between the 729 nm laser and the carrier transition $S_{1/2}(m_j = -1/2) \leftrightarrow D_{5/2}(m_j = -3/2)$. The strong suppression of the red sideband transition indicates near ground state cooling for all the motional modes. The dash lines denote the position of the cooling resonant frequencies. (c) The average phonon numbers for the 12 motional modes of the 4-ion chain, thermometry for each motional mode is estimated using the sideband asymmetry and corresponding correction factor (see supplement).

mal ac Stark shift for standard EIT cooling is $2\pi \times 1.4$ MHz. For parallel-EIT cooling method δ_{ac} is adjusted by tuning the Ω_r and the detuning Δ_g is chosen according to the optimal condition (1). For each δ_{ac} , we compare the cooling result with EIT cooling. The parallel-EIT cooling method shows a slight dependence on the mode frequency and a wide cooling bandwidth with best final phonon number around 0.2, while EIT cooling shows a limited cooling range as expected. We further investigate

the cooling bandwidth of our method and EIT cooling by using fixed ac Stark shift and widely tuned mode frequencies, which simulate the mode spectrum of a string of ions. The motional mode frequencies are varied between $2\pi \times 0.98$ MHz and $2\pi \times 3.6$ MHz and corresponding Δ_g is adjusted according to the optimal cooling requirement. The cooling results in Fig. 3(c) show that the motional modes under different frequencies can always be cooled down to near ground state with best average phonon number around 0.1, while the EIT cooling shows worse cooling limit as the mode frequency deviates from the fixed ac Stark shift.

We then investigate simultaneous cooling performance of parallel-EIT cooling method by cooling all the modes of a single and two ions. For 3D cooling of a single ion, the σ^- light, which inducing an ac Stark shift about $2\pi \times$ 2.0 MHz, together with the π polarized beam with two frequency components creates optimal cooling for trap frequencies $\{\omega_z, \omega_x, \omega_y\}/2\pi = \{0.6, 3.63, 3.71\}$ MHz. Fig. 4(a) shows the cooling results for the 3 motional modes by applying a cooling pulse time of 1.5 ms. The average phonon numbers for all the motional modes are below 0.5. We also apply this method for cooling a 2-ion chain with trap frequencies $\{\omega_z, \omega_x, \omega_y\}/2\pi = \{0.8, 3.98, 4.02\}$ MHz, where 3 frequency components are added to the probe beam. The cooling results for 2 ions are also shown in Fig. 4(a), all the 6 motional modes are cooled down to near ground state with cooling time of 1.5 ms as the single ion case. Note that the trap frequency difference for 1 and 2 ions is over 3 MHz, which is far beyond the cooling bandwidth of EIT cooling as indicated in Fig. 3(c), nevertheless, parallel-EIT cooling method can cover all the motional modes.

We finally study the multimode cooling performance of our method by using a 4-ion chain. To maintain the ion crystals in the trap, the trap frequencies are reduced to $\{\omega_z, \omega_x, \omega_y\}/2\pi = \{0.6, 1.706, 1.754\}$ MHz. To cover the whole mode spectrum, 5 frequency components are used for generating the probe beam. With a cooling time of 1.5 ms, we observe an efficient simultaneous near ground state cooling for all motional modes as indicated in Fig. 4(b) and more accurate average phonon numbers are shown in Fig. 4(c). The performance of parallel-EIT cooling method is found to be the same for various ion numbers under the assumption that the probe beam has enough power for each frequency components. This experiment proves the feasibility for cooling all motional modes of a large ion chain. However, we note that the cooling bandwidth is restricted by the Doppler cooling limit in practice since our method works near the LD regime. Therefore we need to apply sub-Doppler cooling to bring the axial motional modes with low frequencies to LD regime before implementing our method to a largesize ion string (see supplement).

In summary, we proposed a new cooling method with arbitrarily tunable cooling bandwidth. Experimentally we proved that the new cooling method is efficient for the simultaneous cooling of multiple ions by using up to 4^{40} Ca⁺ ions and thoe retically showed the feasibility for simultaneous cooling for a large number of atoms and ions. Since realization of our method only requires modification on the probe beam compared to the standard EIT cooling, our scheme works as long as EIT works and therefore it is applicable for ions with hyperfine level structures, such as 171 Yb⁺ ions.

- D. Porras and J. I. Cirac, Phys. Rev. Lett. 92, 207901 (2004).
- [2] R. Blatt and C. F. Roos, Nature Physics 8, 277 (2012).
- [3] A. Ruiz, D. Alonso, M. B. Plenio, and A. del Campo, Phys. Rev. B 89, 214305 (2014).
- [4] D. J. Wineland, Rev. Mod. Phys. 85, 1103 (2013).
- [5] Y. Pan, J. Zhang, E. Cohen, C.-w. Wu, P.-X. Chen, and D. Nir, Nature Physics 16, 1206 (2020).
- [6] J. I. Cirac and P. Zoller, Phys. Rev. Lett. 74, 4091 (1995).
- [7] C.-W. Wu, J. Zhang, Y. Xie, B.-Q. Ou, T. Chen, W. Wu, and P.-X. Chen, Phys. Rev. A 100, 062111 (2019).
- [8] C. J. Ballance, T. P. Harty, N. M. Linke, M. A. Sepiol, and D. M. Lucas, Phys. Rev. Lett. **117**, 060504 (2016).
- [9] T. P. Harty, M. A. Sepiol, D. T. C. Allcock, C. J. Ballance, J. E. Tarlton, and D. M. Lucas, Phys. Rev. Lett. 117, 140501 (2016).
- [10] B. E. King, C. S. Wood, C. J. Myatt, Q. A. Turchette, D. Leibfried, W. M. Itano, C. Monroe, and D. J. Wineland, Phys. Rev. Lett. 81, 1525 (1998).
- [11] T. P. Harty, D. T. C. Allcock, C. J. Ballance, L. Guidoni, H. A. Janacek, N. M. Linke, D. N. Stacey, and D. M. Lucas, Phys. Rev. Lett. **113**, 220501 (2014).
- [12] M. Brownnutt, M. Kumph, P. Rabl, and R. Blatt, Rev. Mod. Phys. 87, 1419 (2015).
- [13] Q. A. Turchette, C. J. Myatt, B. E. King, C. A. Sackett, D. Kielpinski, W. M. Itano, C. Monroe, and D. J. Wineland, Phys. Rev. A 62, 053807 (2000).
- [14] S. Ejtemaee, Dynamics of Trapped Ions Near the Linear-Zigzag Structural Phase Transition (Simon Fraser University, 2015).
- [15] M. Cetina, L. Egan, C. Noel, M. Goldman, A. Risinger, D. Zhu, D. Biswas, and C. Monroe, arXiv preprint arXiv:2007.06768 (2020).
- [16] D. J. Wineland and W. M. Itano, Phys. Rev. A 20, 1521 (1979).
- [17] S. Stenholm, Rev. Mod. Phys. 58, 699 (1986).
- [18] J. Dalibard and C. Cohen-Tannoudji, J. Opt. Soc. Am. B 6, 2023 (1989).
- [19] Z.-C. Mao, Y.-Z. Xu, Q.-X. Mei, W.-D. Zhao, Y. Jiang, Y. Wang, X.-Y. Chang, L. He, L. Yao, Z.-C. Zhou, Y.-K. Wu, and L.-M. Duan, Phys. Rev. Lett. **127**, 143201 (2021).
- [20] M. Joshi, A. Fabre, C. Maier, T. Brydges, D. Kiesenhofer, H. Hainzer, R. Blatt, and C. Roos, New Journal of Physics 22, 103013 (2020).
- [21] S. Ejtemaee and P. C. Haljan, Phys. Rev. Lett. 119, 043001 (2017).
- [22] F. Diedrich, J. C. Bergquist, W. M. Itano, and D. J. Wineland, Phys. Rev. Lett. 62, 403 (1989).

We thank Kihwan Kim, Yiheng Lin for their helpful discussion. We acknowledge the use of the Quantum Toolbox in PYTHON (QuTiP) [41]. This work is supported by the National Basic Research Program of China (Grant No. 2016YFA0301903), the National Natural Science Foundation of China (Grant Nos. 12004430, 11904402,12074433, 12174447, 12174448, 61632021).

- [23] C. Roos, T. Zeiger, H. Rohde, H. C. Nägerl, J. Eschner, D. Leibfried, F. Schmidt-Kaler, and R. Blatt, Phys. Rev. Lett. 83, 4713 (1999).
- [24] C. Monroe, D. M. Meekhof, B. E. King, S. R. Jefferts, W. M. Itano, D. J. Wineland, and P. Gould, Phys. Rev. Lett. 75, 4011 (1995).
- [25] G. Morigi, J. Eschner, and C. H. Keitel, Phys. Rev. Lett. 85, 4458 (2000).
- [26] C. F. Roos, D. Leibfried, A. Mundt, F. Schmidt-Kaler, J. Eschner, and R. Blatt, Phys. Rev. Lett. 85, 5547 (2000).
- [27] R. Lechner, C. Maier, C. Hempel, P. Jurcevic, B. P. Lanyon, T. Monz, M. Brownnutt, R. Blatt, and C. F. Roos, Phys. Rev. A 93, 053401 (2016).
- [28] M. Qiao, Y. Wang, Z. Cai, B. Du, P. Wang, C. Luan, W. Chen, H.-R. Noh, and K. Kim, Phys. Rev. Lett. 126, 023604 (2021).
- [29] E. Jordan, K. A. Gilmore, A. Shankar, A. Safavi-Naini, J. G. Bohnet, M. J. Holland, and J. J. Bollinger, Phys. Rev. Lett. **122**, 053603 (2019).
- [30] N. Scharnhorst, J. Cerrillo, J. Kramer, I. D. Leroux, J. B. Wübbena, A. Retzker, and P. O. Schmidt, Phys. Rev. A 98, 023424 (2018).
- [31] L. Feng, W. L. Tan, A. De, A. Menon, A. Chu, G. Pagano, and C. Monroe, Phys. Rev. Lett. 125, 053001 (2020).
- [32] Y. Lin, J. P. Gaebler, T. R. Tan, R. Bowler, J. D. Jost, D. Leibfried, and D. J. Wineland, Phys. Rev. Lett. 110, 153002 (2013).
- [33] S. Webster, Raman Sideband Cooling and Coherent manipulation of trapped ions (University of Oxford, 2005).
- [34] T. Kampschulte, W. Alt, S. Manz, M. Martinez-Dorantes, R. Reimann, S. Yoon, D. Meschede, M. Bienert, and G. Morigi, Phys. Rev. A 89, 033404 (2014).
- [35] J.-S. Chen, K. Wright, N. C. Pisenti, D. Murphy, K. M. Beck, K. Landsman, J. M. Amini, and Y. Nam, Phys. Rev. A **102**, 043110 (2020).
- [36] S. Zhang, J.-Q. Zhang, W. Wu, W.-S. Bao, and C. Guo, New Journal of Physics 23, 023018 (2021).
- [37] X.-Q. Li, S. Zhang, J. Zhang, W. Wu, C. Guo, and P.-X. Chen, Phys. Rev. A **104**, 043106 (2021).
- [38] G. Morigi and J. Eschner, Journal of Physics B: Atomic, Molecular and Optical Physics 36, 1041 (2003).
- [39] B. E. King, C. S. Wood, C. J. Myatt, Q. A. Turchette, D. Leibfried, W. M. Itano, C. Monroe, and D. J. Wineland, Phys. Rev. Lett. 81, 1525 (1998).
- [40] D. Leibfried, R. Blatt, C. Monroe, and D. Wineland, Rev. Mod. Phys. 75, 281 (2003).
- [41] J. Johansson, P. Nation, and F. Nori, Computer Physics Communications 184, 1234 (2013)

SUPPLEMENT

A. Theoretical model of parallel-EIT cooling

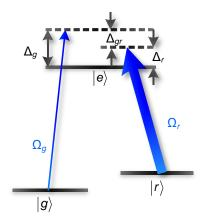


FIG. S.1. The level diagram of the ion. The ion has a dissipative excited state $|e\rangle$ and two ground states $|g\rangle$ and $|r\rangle$, transitions $|e\rangle \leftrightarrow |g\rangle$ and $|e\rangle \leftrightarrow |r\rangle$ are driven by two external laser fields.

We consider that an ion of mass M is confined in a harmonic trap with trap frequency ω . The level configuration of the trapped ion can be treated as a three-level atom (see Fig. S.1), with a dissipative excited state $|e\rangle$ and two ground states $|g\rangle$ and $|r\rangle$, whose level frequencies are ω_e , ω_g and ω_r , respectively. States $|e\rangle$ and $|g\rangle$ couple to a cooling laser with frequency ω_{L1} and Rabi frequency Ω_g , while states $|e\rangle$ and $|r\rangle$ couple to a driving laser with frequency ω_{L2} and Rabi frequency Ω_r .

The Hamiltonian of the whole system takes the form

$$H = H_0 + V_{qe} + V_{re},\tag{S.1}$$

where H_0 is the free Hamiltonian of atomic degrees of freedom (d.o.f) and motional d.o.f, V_{ge} (V_{re}) is the coupling between states $|g\rangle$ and $|e\rangle$ ($|e\rangle$ and $|r\rangle$), (we have set $\hbar = 1$)

$$H_{0} = -\Delta_{g} |e\rangle \langle e| - \Delta_{gr} |r\rangle \langle r| + \omega b^{\dagger} b,$$

$$V_{ge} = \frac{\Omega_{g}}{2} |e\rangle \langle g| e^{ik_{L1}x \cos\varphi_{g}} + \text{h.c.},$$

$$V_{re} = \frac{\Omega_{r}}{2} |e\rangle \langle r| e^{ik_{L2}x \cos\varphi_{r}} + \text{h.c.}.$$
(S.2)

Here $b(b^{\dagger})$ is the annihilation (creation) operator of the ion's vibrational state; the detunings are defined by

$$\Delta_g = \omega_{L1} - (\omega_e - \omega_g),$$

$$\Delta_r = \omega_{L2} - (\omega_e - \omega_r),$$

$$\Delta_{gr} = \Delta_g - \Delta_r;$$
(S.3)

the wave numbers are $k_{L1} = \frac{\omega_{L1}}{c}$, $k_{L2} = \frac{\omega_{L2}}{c}$; and $\varphi_g(\varphi_r)$ denote the angle between the motional axis and cooling (driving) laser.

In the Lamb-Dicke (LD) regime, V_{ge} and V_{re} can be expanded to $V_{ge} = V_{ge}^0 + V_{ge}^1$ and $V_{re} = V_{re}^0 + V_{re}^1$, which are

$$V_{ge}^{0} = \frac{\Omega_{g}}{2} |e\rangle \langle g| + \text{h.c.},$$

$$V_{re}^{0} = \frac{\Omega_{r}}{2} |e\rangle \langle r| + \text{h.c.},$$

$$V_{ge}^{1} = i\eta_{g} \cos \varphi_{g} \frac{\Omega_{g}}{2} |e\rangle \langle g| (b^{\dagger} + b) + \text{h.c.},$$

$$V_{re}^{1} = i\eta_{r} \cos \varphi_{r} \frac{\Omega_{r}}{2} |e\rangle \langle r| (b^{\dagger} + b) + \text{h.c.},$$
(S.4)

where the superscript indicates the order in LD parameters, and

$$\eta_g = k_{L1} \sqrt{\frac{1}{2M\omega}}, \eta_r = k_{L2} \sqrt{\frac{1}{2M\omega}}.$$
(S.5)

Then the Hamiltonian in LD regime reads

$$H_{\rm LD} = H_0 + V_{ge}^0 + V_{re}^0 + V_{ge}^1 + V_{re}^1.$$
(S.6)

By considering the dissipations, the master equation of the system is

$$\frac{d}{dt}\rho = -i\left[H,\rho\right] + \sum_{j=g,r} \frac{\gamma_j}{2} (2\left|j\right\rangle \left\langle e\right|\widetilde{\rho}\left|e\right\rangle \left\langle j\right| - \left|e\right\rangle \left\langle e\right|\rho - \rho\left|e\right\rangle \left\langle e\right|\right),\tag{S.7}$$

where

$$|j\rangle \langle e|\tilde{\rho}|e\rangle \langle j| = \frac{1}{2} \int_{-1}^{+1} \mathrm{d}\left(\cos\theta_{j}\right) \mathcal{N}_{j}\left(\cos\theta_{j}\right) |j\rangle \langle e| \,\mathrm{e}^{ik_{ej}x} \rho \mathrm{e}^{-ik_{ej}x} |e\rangle \langle j| \,, \tag{S.8}$$

with $\mathcal{N}_j(\cos\theta_j)$ being the angular distribution, and $\gamma_j(j=g,r)$ denotes the spontaneous dissipation rate from state $|e\rangle$ to $|j\rangle$.

Here, we concern the regime that $\Omega_g \ll \Omega_r$, so that the atomic steady population is almost at state $|g\rangle$. In LD regime, from the steady state of *n*th phonon $|g,n\rangle$, possible heating (cooling) transitions are

$$\begin{array}{ll}
\text{(a)} & |g\rangle \left|n\right\rangle \xrightarrow{V_{ge}^{0}} \left|e\right\rangle \left|n\right\rangle \xrightarrow{\text{dissipation}} \left|g\right\rangle \left|n \pm 1\right\rangle \\
\text{(b)} & |g\rangle \left|n\right\rangle \xrightarrow{V_{ge}^{1}} \left|e\right\rangle \left|n \pm 1\right\rangle \xrightarrow{\text{dissipation}} \left|g\right\rangle \left|n \pm 1\right\rangle \\
\text{(c)} & |g\rangle \left|n\right\rangle \xrightarrow{V_{ge}^{0}} \left|e\right\rangle \left|n\right\rangle \xrightarrow{V_{re}^{0}} \left|r\right\rangle \left|n\right\rangle \xrightarrow{V_{re}^{1}} \left|e\right\rangle \left|n \pm 1\right\rangle \xrightarrow{\text{dissipation}} \left|g\right\rangle \left|n \pm 1\right\rangle \\
\text{(d)} & |g\rangle \left|n\right\rangle \xrightarrow{V_{ge}^{0}} \left|e\right\rangle \left|n\right\rangle \xrightarrow{V_{re}^{1}} \left|r\right\rangle \left|n \pm 1\right\rangle \xrightarrow{V_{re}^{0}} \left|e\right\rangle \left|n \pm 1\right\rangle \xrightarrow{\text{dissipation}} \left|g\right\rangle \left|n \pm 1\right\rangle \\
\text{(S.9)}
\end{array}$$

as it is depicted in Fig. S.2(a)-(d), respectively.

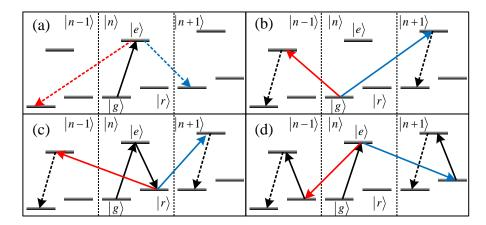


FIG. S.2. The possible cooling and heating transitions. (a)-(d) correspond to transitions (a)-(d) in Eqs.(S.9)

The cooling dynamics can be described by the rate equation for mean phonon number

$$\frac{d}{dt}\langle n\rangle = -\left(A_{-} - A_{+}\right)\langle n\rangle + A_{+}.$$
(S.10)

where A_+ and A_- are the heating and cooling transition rates. For $A_- > A_+$, the solution of the rate equation is

$$\langle n(t) \rangle = n_{ss} + (n_0 - n_{ss}) e^{-Wt},$$
 (S.11)

where n_0 is the initial phonon number, $W = A_- - A_+$ is the cooling rate, and $n_{ss} = \frac{A_+}{W}$ is the steady mean phonon number.

In weak sideband coupling regime, we can obtain A_{\pm} by calculating all possible heating and cooling transitions [1-3] (S.9), yielding

$$A_{-} = \alpha \gamma |\mathcal{T}_{s}|^{2} + \gamma |\mathcal{T}_{1,-} + \mathcal{T}_{2,-} + \mathcal{T}_{3,-}|^{2},$$

$$A_{+} = \alpha \gamma |\mathcal{T}_{s}|^{2} + \gamma |\mathcal{T}_{1,+} + \mathcal{T}_{2,+} + \mathcal{T}_{3,+}|^{2}.$$
(S.12)

The first term of $A_{-}(A_{+})$ denotes the cooling (heating) process caused by diffusion process (see Fig. S.1(a)), and the second term corresponds to cooling (heating) process by three cooling (heating) sideband transitions (see Fig. S.2 (b)-(d)). Here,

$$\mathcal{T}_{s} = \frac{\eta_{g}\Omega_{g}}{2} \frac{\Delta_{gr}}{f(0)},$$

$$\mathcal{T}_{1,\pm} = -i\eta_{g}\cos\varphi_{g}\frac{\Omega_{g}}{2} \frac{\mp\omega + \Delta_{gr}}{f(\mp\omega)},$$

$$\mathcal{T}_{2,\pm} = -i\eta_{r}\cos\varphi_{r}\frac{\Omega_{r}\Omega_{g}}{4} \frac{\frac{\Omega_{r}}{2}}{f(0)} \frac{\mp\omega + \Delta_{gr}}{f(\mp\omega)},$$

$$\mathcal{T}_{3,\pm} = i\eta_{r}\cos\varphi_{r}\frac{\Omega_{r}\Omega_{g}}{4} \frac{\Delta_{gr}}{f(0)} \frac{\frac{\Omega_{r}}{2}}{f(\mp\omega)}.$$
(S.13)

with

$$f(x) = (\Delta_g + x) (\Delta_{gr} + x) - \frac{\Omega_r^2}{4} + i \frac{(\Delta_{gr} + x) \gamma}{2},$$
(S.14)

and $\alpha = \int_{-1}^{+1} d(\cos \theta_j) \cos^2 \theta_j \mathcal{N}_j (\cos \theta_j).$

Efficient cooling is achieved by enhancing cooling transition rate A_{-} while suppressing A_{+} . For a sufficiently strong coupling Ω_r , cooling transition rate A_- reaches its maximum value at

$$\operatorname{Re}f\left(\nu\right) = \left(\Delta_g + \omega\right)\left(\Delta_{gr} + \omega\right) - \frac{\Omega_r^2}{4} = 0, \qquad (S.15)$$

where the denominator of A_{-} is minimum. This can be understood in dressed state representation. As $\Omega_{g} \ll \Omega_{r}$, dressed states $|+\rangle$ and $|-\rangle$ are created by driving beam, which are

$$|+\rangle = \sin \phi |e\rangle - \cos \phi |r\rangle, |-\rangle = \cos \phi |e\rangle + \sin \phi |r\rangle,$$
 (S.16)

with $\phi = \frac{1}{2} \arctan \frac{|\Omega_r|}{\Delta_r}$. The corresponding energies of $|+\rangle$ and $|-\rangle$ are

$$E_{\pm} = \frac{1}{2} \left(-\Delta_r \pm \sqrt{\Omega_r^2 + \Delta_r^2} \right), \tag{S.17}$$

By tuning the cooling laser in resonance with red sideband transition of the narrow-line dressed state $|+\rangle$, i.e., $|g\rangle |n\rangle \longrightarrow |+\rangle |n-1\rangle$, detunings should satisfy

$$|\Delta_{gr} + \omega| = \delta_{ac},\tag{S.18}$$

One can verify that the red sideband resonance condition is precisely the same as optimal condition (S.15).

Assuming that $|\Delta_g| \gg \omega$, $|\Delta_{gr}|$, δ_{ac} , we obtain

$$\begin{split} A_{-} \simeq \eta_{1}^{2} \frac{\Omega_{g}^{2}}{\gamma} \\ A_{+} \simeq \eta_{2}^{2} \left(\frac{\gamma \Omega_{g}^{2}}{16 \Delta_{g}^{2}} \right) \end{split}$$

with the effective Lamb-Dicke parameters η_1 and η_2 defined by

$$\begin{split} \eta_1^2 &= \eta^2, \\ \eta_2^2 &= \begin{cases} \eta^2 \left(1 + 4\alpha \left(1 - \frac{\delta_{ac}}{\omega} \right)^2 \right) & \Delta_g > 0, \\ \eta^2 \left(1 + 4\alpha \left(1 + \frac{\delta_{ac}}{\omega} \right)^2 \right) & \Delta_g < 0. \end{cases} \end{split}$$

Here, we have defined that $\eta_g \approx \eta_r = \frac{\eta}{2}$, and assumed $\varphi_g = 0, \varphi_r = \pi$ for simplicity. The corresponding final mean phonon number is

$$n_{st} = Rn_{\rm EIT},$$

where R is the ratio of parallel-EIT cooling's $n_{\rm st}$ to EIT cooling $n_{\rm EIT} = \frac{\gamma^2}{16\Delta_q^2}$, that is

$$R = \begin{cases} 1 + 4\alpha \left(1 - \frac{\delta_{ac}}{\omega}\right)^2 & \Delta_g > 0, \\ 1 + 4\alpha \left(1 + \frac{\delta_{ac}}{\omega}\right)^2 & \Delta_g < 0. \end{cases}$$

B. Multimode cooling via parallel-EIT cooling

To theoretical analysis of multimode cooling via parallel-EIT cooling, we first consider the simplest case that cooling of a single ion's two-dimensional (2D) motion with two separated motional modes. We apply two probe laser beams and one driving beam. The interaction Hamiltonian takes the form

$$H = H_0 + V$$

Here, H_0 is the free Hamiltonian for atomic degree of freedom (d.o.f) and motional d.o.f

$$H_{0} = \omega_{z} a_{z}^{\dagger} a_{z} + \omega_{x} a_{x}^{\dagger} a_{x} - \Delta_{g1} \left| e \right\rangle \left\langle e \right| - \Delta_{g1r} \left| r \right\rangle \left\langle r \right|$$

where Δ_{g1} is the detuning of the first probe laser, $\Delta_{g1r} = \Delta_{g1} - \Delta_r$, and ω_z and ω_x are the trap frequencies of axial and radial modes.

The laser-ion interaction term \boldsymbol{V} is

$$V = \frac{\Omega_{g1}}{2} |e\rangle \langle g| \exp\left[i \sum_{k=x,z} \eta_{gk} \left(a_k + a_k^{\dagger}\right) \cos \theta_{k1}\right] + \frac{\Omega_{g2}}{2} |e\rangle \langle g| \exp\left[i \sum_{k=x,z} \eta_{gk} \left(a_k + a_k^{\dagger}\right) \cos \theta_{k2} + i\Delta_{g12}t\right] (S.19) + \frac{\Omega_r}{2} |e\rangle \langle r| + \text{h.c.},$$

where $\Delta_{g12} = \Delta_{g1} - \Delta_{g2}$ is the frequency difference between the detunings of two probe lasers, Δ_{g2} is the detuning of the second probe laser; $\eta_{gk} = k_L \sqrt{\frac{1}{2M\omega_k}} \ (k = x, z)$; θ_{kl} is the angle between the *l*-th probe laser and *k*-axis. For simplicity, we assume that the driving laser is perpendicular to the two axes. In dressed state basis and the interaction picture, the Hamiltonian takes the form

$$H = \frac{\Omega_{+1}}{2} |+\rangle \langle g| \exp\left[i \sum_{k=x,z} \eta_{gk} \left(a_k e^{-i\omega_k t} + a_k^{\dagger} e^{i\omega_k t}\right) \cos \theta_{k1}\right] e^{i(-\Delta_{g1r} + \delta_{ac})t} + \text{h.c.}$$

$$+ \frac{\Omega_{+2}}{2} |+\rangle \langle g| \exp\left[i \sum_{k=x,z} \eta_{gk} \left(a_k e^{-i\omega_k t} + a_k^{\dagger} e^{i\omega_k t}\right) \cos \theta_{k2}\right] e^{i(-\Delta_{g2r} + \delta_{ac})t} + \text{h.c.},$$
(S.20)

where we have neglected the far-off resonant state $|-\rangle$.

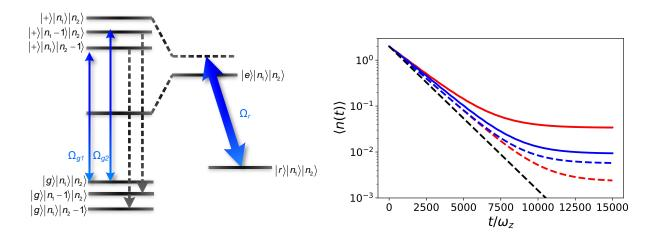


FIG. S.3. (a) Cooling principle for simultaneously cooling 2D motional modes of a single ion. Two probe laser beams and one driving beam create cooling resonances for the widely separated axial mode (ω_z) and radial mode (ω_x). (b) The average photon number $\langle n(t) \rangle$ as a function of t for multimode parallel-EIT cooling. The red and blue solid lines are simultaneously cooling dynamics for axial mode and radial mode, respectively. The red and blue dashed lines correpond to the cooling dynamics of single mode cooling at the same parameters. The black dashed line is the analytical prediction. The simulation parameters are $\omega_x = 10\omega_z$, $\delta_{ac} = 2\omega_z$, $\Delta_r = 330\omega_z$, $\gamma = 20\omega_z$, $\Omega_{g1} = \omega_z$, $\Delta_{g1} = (331 + 0.005)\omega_z$, $\Omega_{g2} = 3.16\omega_z$, $\Delta_{g2} = (322 - 0.005)\omega_z$, $\eta_{gz} = 0.17$, $\theta_{k1} = \theta_{k2} = \pi/4$.

In LD regime, by tuning that

$$\Delta_{g1r} + \omega_z = \Delta_{g2r} + \omega_x = \delta_{ac} \tag{S.21}$$

and neglect off-resonant transitions, we obtain the effective Hamiltonian

$$H_{\text{eff}} = i\eta_{gz} \frac{\Omega_{+1}}{2} \left|+\right\rangle \left\langle g\right| a_z + \text{h.c.} + i\eta_{gx} \frac{\Omega_{+2}}{2} \left|+\right\rangle \left\langle g\right| a_x + \text{h.c.}.$$
(S.22)

In weak coupling regime, either mode is cooled independently from the other (Fig. S.3 (a)). However, due to the multiphonon resonances, the whole system may evolve into some dark states, e.g. $\alpha_1 |g, 2_x, 0_z\rangle + \alpha_2 |g, 1_x, 1_z\rangle + \alpha_3 |g, 0_x, 2_z\rangle$, which decouples from the H_{eff} . To avoid the dark resonance, we can set the detunings such that conditions (S.21) are slightly mismatched, i.e.,

$$\Delta_{g1r} + \omega_z + \varepsilon = \Delta_{g2r} + \omega_x - \varepsilon = \delta_{ac}.$$

where $|\varepsilon| \ll \omega_{x,z}$. This way, the 2D motion can be cooled at the same time.

In Fig. S.3 (b), we numerically simulate the simultaneous 2D cooling. To highlight the advantage of our scheme, we consider an extreme case that $\omega_x = 10\omega_z$, where standard EIT cooling have to sequentially cool the two modes. We also plot parallel-EIT cooling of single mode for comparison. The simulation shows that the simultaneous 2D cooling has the same cooling rates as those of single mode cooling.

We further consider that an N-ion chain with 3N collective modes are globally coupled by m probe lasers and one driving laser. The Hamiltonian takes the form

$$H = \sum_{j=1}^{N} \sum_{l=1}^{m} \frac{\Omega_{+l}}{2} \left| + \right\rangle_{jj} \left\langle g \right| \exp\left[i \sum_{k=1}^{3N} \eta_{jk} \left(a_k e^{-i\omega_k t} + a_k^{\dagger} e^{i\omega_k t}\right)\right] e^{i(-\Delta_{glr} + \delta_{ac})t} + \text{h.c.},\tag{S.23}$$

where the indices j, k, l indicate the j-th ion, k-th collective mode and l-th probe laser, $\eta_{jk} = k_L \sqrt{\frac{1}{2M\omega_k} b_{jk}}$ with b_{jk} being the eigenvectors for the mode k. One can tune the frequencies of probe lasers, such that each probe laser is tuned to near resonace with the red sideband transition for a range of nearby modes. As a result, all the motional modes can be cooled near the ground state. However, each of the modes may be affected by heating effects from all

probe lasers. The heating coefficient of the mode at frequency ω is $A_{+}(\omega) = \sum_{l=1}^{m} A_{+l}(\omega)$, where

$$A_{+l} \sim \gamma_{+} \eta^{2} \left(\frac{\Omega_{l+}}{2}\right)^{2} \left[\frac{\alpha \left(\frac{\Delta_{glr}}{\omega}\right)^{2}}{\left(\Delta_{glr} - \delta_{ac}\right)^{2} + \frac{\gamma_{+}^{2}}{4} \left(\frac{\Delta_{glr}}{\omega}\right)^{2}} + \frac{\left(\frac{\Delta_{glr} - \omega}{\omega}\right)^{2}}{\left(\Delta_{glr} - \delta_{ac} - \omega\right)^{2} + \frac{\gamma_{+}^{2}}{4} \left(\frac{\Delta_{glr} - \omega}{\omega}\right)^{2}}\right].$$

Therefore, the final mean phonon number roughly scales linearly with the number of the probe beams.

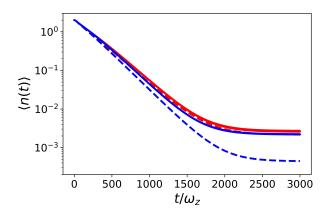


FIG. S.4. The average photon number $\langle n(t) \rangle$ as a function of t for simultaneous cooling two axial modes of a two-ion crystal. The red and blue solid lines stand for center-of-mass mode (ω_z) and stretch mode $(\sqrt{3}\omega_z)$. The dashed lines correpond to the cooling dynamics of single mode cooling at the same parameters. The simulation parameters are $\delta_{ac} = 2\omega$, $\Delta_r = 330\omega$, $\gamma = 20\omega_z$, $\Omega_{g1} = \omega_z$, $\Delta_{g1} = (331 + 0.005)\omega_z$, $\Omega_{g2} = 1.32\omega_z$, $\Delta_{g2} = (330.27 - 0.005)\omega_z$, $\eta_{\rm COM} = 0.24$, $\eta_{\rm strech} = 0.18$.

In Fig. S.4, we demonstrate the numerical simulation of the simultaneous cooling two axial modes of a two-ion crystal. The two ions are globally coupled by two probe lasers. For both of the probe lasers illuminate the two ions, the cooling rate of the ion string is the same as that of cooling a single ion.

For cooling all motional modes of a long ion-string, we need to consider the size of the ion-crystal since our method works in LD regime. Assuming cooling of a linear string of 40 ion with transverse trap frequency about 4.5 MHz as in Ref. [7], the maximum axial COM mode frequency to keep the linear string is about 280 kHz according to the theory in Ref. [8], in this case the average phonon number would be quite high after Doppler cooling, our method cannot be applied since the ions are far from LD regime, therefore the cooling mode frequency of our method cannot be arbitrarily low. Experimentally the cooling bandwidth of our method can be further extended with the help of sub-Doppler cooling method such as Sisyphus cooling.

C. Experimental setup for parallel-EIT cooling

In the coherent cooling method, two 397 nm laser beams are used to stimulate the transition $S_{1/2} \leftrightarrow P_{1/2}$ of ⁴⁰Ca⁺ ions as shown in Fig. S.5(a). The beam with π polarization goes along the trap axis working as the probe beam, while the σ^- beam having a 45° with respect to the trap axis is the driving beam. The wavevector difference $\Delta \vec{k}$ for the two beams has components along both transverse and axial direction of the ion chain, therefore this setup can realize simultaneous cooling on all motional modes. The frequency difference $2\pi \times 15.36$ MHz between the two beams is created by the acousto-optic-modulators (AOM), and the driving beam has a blue detuning $\Delta_r = 2\pi \times 330$ MHz from the $|r\rangle \leftrightarrow |e\rangle$ transition. The frequency of π beam in the experiment is determined by using the optimal condition depending on the motional frequency. For simultaneous cooling of multiple mode, several RF signals with predetermined frequencies are combined with a RF frequency combiner/splitter and added to a single pass AOM on the probe beam path as shown in Fig. S.5(a).

The ac Stark shift of the driving beam is determined by the spectroscopy of the quadrupole transition $S_{1/2} \leftrightarrow D_{5/2}$ [4]. As the fact that the driving beam induces same amount of ac Stark shift for states $|r\rangle$ and $|e\rangle$, the quadrupole transition frequency difference with and without driving beam is the ac Stark shift. Experimentally the measurement of σ^- beam induced ac Stark shift starts with preparing the ion in the state $|S_{1/2}, m_j = -1/2\rangle$, next the 729 nm π pulse flips the state to $|D_{5/2}, m_j = -3/2\rangle$, finally the driving beam and the 729 nm laser beam addressing the $|D_{5/2}, m_j = -3/2\rangle \leftrightarrow |S_{1/2}, m_j = 1/2\rangle$ are switched on simultaneously. The following measurement on the D state

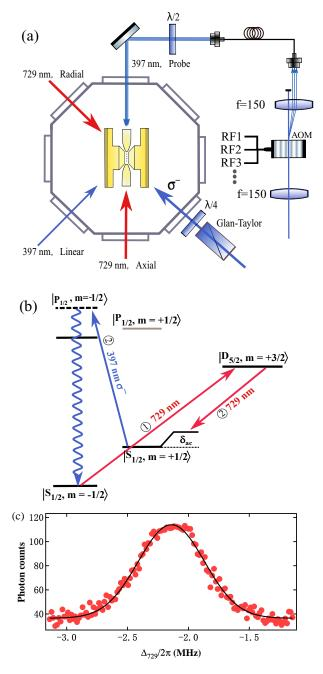


FIG. S.5. (a) Geometric laser configurations for parallel-EIT cooling experiments. The coherent cooling requires both the σ^- beam and the probe beam, which is generated by injecting multiple RF frequencies to the single pass AOM. 397 linear beam is used for the Doppler cooling and fluorescence detection. The two 729 nm laser beams are used for the thermometry. (b) The setup for the measurement of the ac Stark shift. One 729 laser beam stimulates the ion from $|S_{1/2}, m_j = -1/2\rangle$ to $|D_{5/2}, m_j = -3/2\rangle$ in the first step, then the driving beam are switched on while scanning the second 729 nm laser beam in second step, the ac Stark shift can be obtained by comparing the 729 nm laser frequency with and without driving beam. (c) shows the measured ac Stark shift to be 2.14 MHz, which is extract from the Gaussian fitting.

population is recorded as a function of the 729 nm laser frequency, the position with maximum absorption is the resonant frequency of the transition and the frequency shift from the case without pumping beam is the ac Stark shift.

Since the motional mode frequency ranges from $2\pi \times 0.6 - 4.0$ MHz, We set the ac Stark shift at $2\pi \times 2$ MHz to cover the cooling bandwidth. The parameters for the probe beam is not calibrated, we search the optimal working parameters according to the cooling results. For simultaneous cooling of multiple ions, the probe beam has several

Mode	Correction factor		
	Υ	Х	Z
COM	2.10(4)	2.10(4)	2.11(4)
Sym	2.471(6)	2.471(6)	2.363(9)
Asym	2.06(3)	2.06(3)	2.04(3)
ZZ	2.484(8)	2.484(8)	2.463(6)

TABLE S.1. Mode dependent correction factor

frequency components and their parameters for each component is adjusted based the cooling results. The cooling pulses include a Doppler cooling pulse of 1.0 ms and a coherent cooling pulse time of 1.5 ms.

D. Thermometry thoery for multiple ions

For 1 and 2 ions, the average phonon number after cooling can be found by using the motional sensitive Rabi oscillation since the analytical solution of the blue sideband Rabi oscillation can be found [5] by the laser-atom interaction Hamiltionian. Alternatively the cooling results for a motional mode can also be measured by using the sideband spectroscopy, which includes the measurement on the blue and red-sideband. Under the assumption of thermal distribution, the average phonon number \bar{n} for a single ion can be extracted by using the sideband asymmetry $p_r/(p_b - p_r)$, where $\bar{n} = p_r/(p_b - p_r)$, p_b and p_r are the probability of blue and red-sideband Rabi oscillations [6]. For an ion-chain with more than 2 ions, there is only numerical solutions for the Rabi oscillation. Instead of fitting to the sideband Rabi oscillation, we use numerical simulations to find the correction factor for sideband thermometry method such that the average phonon number is estimated to be product of the sideband asymmetry and the correction factor.

In our experiment, we chose $|S_{1/2}(m_j = -1/2)\rangle(|\downarrow\rangle)$ and $|D_{5/2}, m_j = -3/2\rangle(|\uparrow\rangle)$ as the qubit states. A 729 nm laser beam shining the ions globally with same intensity is used to drive the quadrupole transition. The detuning δ is the frequency difference between the 729 nm laser and qubit transition.

In the Lamb-Dicke regime, which is always the case after the pre-cooling, the laser-atom interaction Hamiltonian can be expressed as

$$H_{I} = \frac{\hbar\Omega}{2} \sum_{j=1}^{N} \sigma_{+j} \exp\left[i \sum_{k=1}^{3N} \eta_{jk} (a_{k} e^{-i\omega_{k}t} + a_{k}^{\dagger} e^{i\omega_{k}t}) - i(\Delta t - \phi_{j})\right] + h.c.,$$
(S.24)

where k and j indicate the colletive mode and ion number respectively. Ω is the Rabi frequency, $\eta_{jk} = \frac{2\pi}{\lambda} \sqrt{\frac{\hbar}{2m\omega_k}} b_{jk}$ is the Lamb-Dicke parameter, where m is the mass of ⁴⁰Ca⁺ ion, ω_k is the mode frequency, λ is the wavelength of 729 nm laser and b_{jk} is the eigenvectors for the mode k. σ is the operator for qubit and $a(a^{\dagger})$ is the annihilation (creation) operator.

When the detuning Δ is set at the frequency of a motional mode ω_k $(-\omega_k)$, the Hamiltionian H_I can be simplified to

$$H_{r,k} = \frac{i\hbar\Omega}{2} \sum_{j=1}^{N} \sigma_{+j} \eta_{jk} a_k + h.c., \qquad (S.25)$$

$$H_{b,k} = \frac{i\hbar\Omega}{2} \sum_{j=1}^{N} \sigma_{+j} \eta_{jk} a_k^{\dagger} + h.c., \qquad (S.26)$$

where $H_{r,k}$ and $H_{b,k}$ are Hamiltonians for the red and blue sideband transitions.

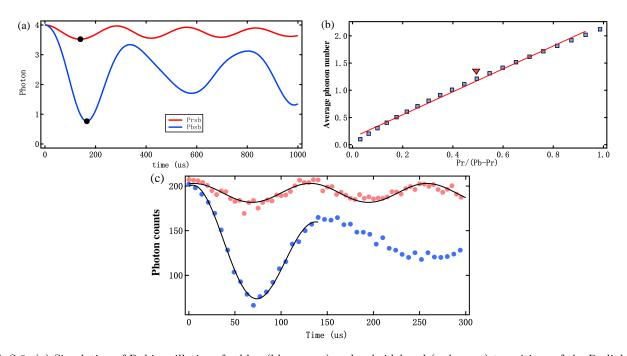


FIG. S.6. (a) Simulation of Rabi oscillations for blue (blue curve) and red-sideband (red curve) transitions of the Radial COM mode with average phonon number of 0.5. The black dots show the π pulse positions of the Rabi oscillations, which is used to calculated the sideband asymmetry $p_r/(p_b - p_r)$. (b) Simulated average phonon number as a function of the sideband asymmetry. The blue squares are the simulation rusults and the red line shows the linear fit for extracting the correction factor. (c) Experimental results for Rabi oscillation of the radial asymmetry mode. The transition amplitude for blue-and red-sideband cooling is found to be 129 and 21 from the fitting and the average phonon number is calculated to be 0.40 based the correction factor found in Table. S.1.

By numerically solving the Schrödinger equations of red and blue sideband transitions under the initial state $|\downarrow\downarrow\dots\downarrow,n_k\rangle$, where $|n_k\rangle$ is the Fock state of mode k, we can obtain the time evolution of the upstate of the ions $P_{\uparrow,n_k}(t)$ [8, 9]. Assuming the thermal state distribution for the phonons, we can find the time evolution of $P_{\uparrow,n_k}(t)$ as a function of the average phonon number \bar{n}_k . Similar to the single ion case, we can use the sideband spectroscopy and a mode dependent factor to get the approximate evaluation of average phonon number \bar{n}_k . The factor can be extracted by fitting the numerical found $p_r/(p_b - p_r)$ versus \bar{n}_k . Considering 4 ions with trap frequencies $\{\omega_z, \omega_x, \omega_y\}/2\pi = \{0.6, 1.706, 1.754\}$ MHz, the mode dependent factor is found as shown in table.S.1, Fig. S.6(b) is the simulated Rabi oscillation for the red and blue sideband transition of radial COM mode, and the correction factor is found to be 2.10. As an example we extract the phonon number of the radial asymmetry mode by fitting the blue- and red-sideband Rabi oscillation as shown in Fig. S.6(c). Based on the amplitude of the fitting function and correction factor above, the final phonon number is calculated to be 0.4.

- [1] J. I. Cirac, R. Blatt, P. Zoller, and W. D. Phillips, Phys. Rev. A 46, 2668 (1992)
- [2] C. Cohen-Tannoudji, J. Dupont-Roc, and G. Grynberg, Atom-Photon Interactions: Basic Processes and Applications (Wiley, New York, 1998).
- [3] S. Zippilli and G. Morigi, Phys. Rev. A 72, 053408 (2005).
- [4] R. Lechner, C. Maier, C. Hempel, P. Jurcevic, B. P. Lanyon, T. Monz, M. Brownnutt, R. Blatt, and C. F. Roos, Phys. Rev. A 93, 053401 (2016).
- [5] B. E. King, C. S. Wood, C. J. Myatt, Q. A. Turchette, D. Leibfried, W. M. Itano, C. Monroe, and D. J. Wineland, Phys. Rev. Lett. 81, 1525 (1998).
- [6] D. Leibfried, R. Blatt, C. Monroe, and D. Wineland, Rev. Mod. Phys. 75, 281 (2003).
- [7] L. Feng, W. L. Tan, A. De, A. Menon, A. Chu, G. Pagano, and C. Monroe, Phys. Rev. Lett. 125, 053001 (2020).
- [8] S. Ejtemaee, Dynamics of trapped ions near the linearzigzag structural phase transition," (2015).
- [9] M. Qiao, Y. Wang, Z. Cai, B. Du, P. Wang, C. Luan, W. Chen, H.-R. Noh, and K. Kim, Phys. Rev. Lett. 126, 023604 (2021).