Combined searches for dark matter in dwarf spheroidal galaxies observed with the MAGIC telescopes, including new data from Coma Berenices and Draco

```
V. A. Acciari<sup>a</sup>, S. Ansoldi<sup>b,al</sup>, L. A. Antonelli<sup>c</sup>, A. Arbet Engels<sup>d</sup>, M. Artero<sup>e</sup>, K. Asano<sup>f</sup>,
D. Baack<sup>g</sup>, A. Babić<sup>h</sup>, A. Baquero<sup>i</sup>, U. Barres de Almeida<sup>j</sup>, J. A. Barrio<sup>i</sup>, I. Batković<sup>k</sup>, J. Becerra
González<sup>a</sup>, W. Bednarek<sup>l</sup>, L. Bellizzi<sup>m</sup>, E. Bernardini<sup>n</sup>, M. Bernardos<sup>k</sup>, A. Berti<sup>o</sup>, J. Besenrieder<sup>o</sup>,
      W. Bhattacharyya<sup>n</sup>, C. Bigongiari<sup>c</sup>, A. Biland<sup>d</sup>, O. Blanch<sup>e</sup>, H. Bökenkamp<sup>g</sup>, G. Bonnoli<sup>m</sup>,
    Ž. Bošnjak<sup>h</sup>, G. Busetto<sup>k</sup>, R. Carosi<sup>p</sup>, G. Ceribella<sup>o</sup>, M. Cerruti<sup>q</sup>, Y. Chai<sup>o</sup>, A. Chilingarian<sup>r</sup>,
S. Cikota<sup>h</sup>, S. M. Colak<sup>e</sup>, E. Colombo<sup>a</sup>, J. L. Contreras<sup>i</sup>, J. Cortina<sup>s</sup>, S. Covino<sup>c</sup>, G. D'Amico<sup>o,am</sup>
V. D'Elia<sup>c</sup>, P. Da Vela<sup>p,an</sup>, F. Dazzi<sup>c</sup>, A. De Angelis<sup>k</sup>, B. De Lotto<sup>b</sup>, M. Delfino<sup>e,ao</sup>, J. Delgado<sup>e,ao</sup>,
         C. Delgado Mendez<sup>s</sup>, D. Depaoli<sup>t</sup>, F. Di Pierro<sup>t</sup>, L. Di Venere<sup>u</sup>, E. Do Souto Espiñeira<sup>e</sup>,
 D. Dominis Prester<sup>v</sup>, A. Donini<sup>b</sup>, D. Dorner<sup>w</sup>, M. Doro<sup>k</sup>, D. Elsaesser<sup>g</sup>, V. Fallah Ramazani<sup>x,ap</sup>,
            A. Fattorini<sup>g</sup>, M. V. Fonseca<sup>i</sup>, L. Font<sup>y</sup>, C. Fruck<sup>o</sup>, S. Fukami<sup>f</sup>, R. J. García López<sup>a</sup>,
           M. Garczarczyk<sup>n</sup>, S. Gasparyan<sup>z</sup>, M. Gaug<sup>y</sup>, N. Giglietto<sup>u</sup>, F. Giordano<sup>u</sup>, P. Gliwny<sup>l</sup>,
   N. Godinović<sup>aa</sup>, J. G. Green<sup>c</sup>, D. Green<sup>o</sup>, D. Hadasch<sup>f</sup>, A. Hahn<sup>o</sup>, L. Heckmann<sup>o</sup>, J. Herrera<sup>a</sup>,
          J. Hoang<sup>i,aq</sup>, D. Hrupec<sup>ab</sup>, M. Hütten<sup>o</sup>, T. Inada<sup>f</sup>, K. Ishio<sup>o</sup>, Y. Iwamura<sup>f</sup>, I. Jiménez<sup>s</sup>,
       J. Jormanainen<sup>x</sup>, L. Jouvin<sup>e</sup>, M. Karjalainen<sup>a</sup>, D. Kerszberg<sup>e,*</sup>, Y. Kobayashi<sup>f</sup>, H. Kubo<sup>ac</sup>,
     J. Kushida<sup>ad</sup>, A. Lamastra<sup>c</sup>, D. Lelas<sup>aa</sup>, F. Leone<sup>c</sup>, E. Lindfors<sup>x</sup>, L. Linhoff<sup>g</sup>, S. Lombardi<sup>c</sup>,
F. Longo<sup>b,ar</sup>, R. López-Coto<sup>k</sup>, M. López-Moya<sup>i</sup>, A. López-Oramas<sup>a</sup>, S. Loporchio<sup>u</sup>, B. Machado de
     Oliveira Fraga<sup>j</sup>, C. Maggio<sup>y,*</sup>, P. Majumdar<sup>ae</sup>, M. Makariev<sup>af</sup>, M. Mallamaci<sup>k</sup>, G. Maneva<sup>af</sup>,
        M. Manganaro<sup>v</sup>, K. Mannheim<sup>w</sup>, L. Maraschi<sup>c</sup>, M. Mariotti<sup>k</sup>, M. Martínez<sup>e</sup>, D. Mazin<sup>f,o</sup>,
          S. Menchiari<sup>m</sup>, S. Mender<sup>g</sup>, S. Mićanović<sup>v</sup>, D. Miceli<sup>b,as</sup>, T. Miener<sup>i</sup>, J. M. Miranda<sup>m</sup>,
             R. Mirzoyan<sup>o</sup>, E. Molina<sup>q</sup>, A. Moralejo<sup>e</sup>, D. Morcuende<sup>i</sup>, V. Moreno<sup>y</sup>, E. Moretti<sup>e</sup>,
      V. Neustroev<sup>ag</sup>, C. Nigro<sup>e</sup>, K. Nilsson<sup>x</sup>, D. Ninci<sup>e</sup>, K. Nishijima<sup>ad</sup>, K. Noda<sup>f</sup>, S. Nozaki<sup>ac</sup>,
   Y. Ohtani<sup>f</sup>, T. Oka<sup>ac</sup>, J. Otero-Santos<sup>a</sup>, S. Paiano<sup>c</sup>, M. Palatiello<sup>b</sup>, D. Paneque<sup>o</sup>, R. Paoletti<sup>m</sup>,
          J. M. Paredes<sup>q</sup>, L. Pavletić<sup>v</sup>, P. Peñil<sup>i</sup>, M. Persic<sup>b,at</sup>, M. Pihet<sup>o</sup>, P. G. Prada Moroni<sup>p</sup>,
           E. Prandini<sup>k</sup>, C. Priyadarshi<sup>e</sup>, I. Puljak<sup>aa</sup>, W. Rhode<sup>g</sup>, M. Ribó<sup>q</sup>, J. Rico<sup>e</sup>, C. Righi<sup>c</sup>,
   A. Rugliancich<sup>p</sup>, L. Saha<sup>i</sup>, N. Sahakyan<sup>z</sup>, T. Saito<sup>f</sup>, S. Sakurai<sup>f</sup>, K. Satalecka<sup>n</sup>, F. G. Saturni<sup>c</sup>,
B. Schleicher<sup>w</sup>, K. Schmidt<sup>g</sup>, T. Schweizer<sup>o</sup>, J. Sitarek<sup>l</sup>, I. Šnidarić<sup>ah</sup>, D. Sobczynska<sup>l</sup>, A. Spolon<sup>k</sup>,
      A. Stamerra<sup>c</sup>, J. Strišković<sup>ab</sup>, D. Strom<sup>o</sup>, M. Strzys<sup>f</sup>, Y. Suda<sup>ai</sup>, T. Surić<sup>ah</sup>, M. Takahashi<sup>f</sup>,
     R. Takeishi<sup>f</sup>, F. Tavecchio<sup>c</sup>, P. Temnikov<sup>af</sup>, T. Terzić<sup>v</sup>, M. Teshima<sup>o,f</sup>, L. Tosti<sup>aj</sup>, S. Truzzi<sup>m</sup>,
     A. Tutone<sup>c</sup>, S. Ubach<sup>y</sup>, J. van Scherpenberg<sup>o</sup>, G. Vanzo<sup>a</sup>, M. Vazquez Acosta<sup>a</sup>, S. Ventura<sup>m</sup>,
     V. Verguilov<sup>af</sup>, C. F. Vigorito<sup>t</sup>, V. Vitale<sup>ak,*</sup>, I. Vovk<sup>f</sup>, M. Will<sup>o</sup>, C. Wunderlich<sup>m</sup>, D. Zarić<sup>aa</sup>
```

^b Università di Udine and INFN Trieste, I-33100 Udine, Italy ^cNational Institute for Astrophysics (INAF), I-00136 Rome, Italy ^dETH Zürich, CH-8093 Zürich, Switzerland

^aInstituto de Astrofísica de Canarias and Dpto. de Astrofísica, Universidad de La Laguna, E-38200, La Laguna, Tenerife, Spain

^eInstitut de Física d'Altes Energies (IFAE), The Barcelona Institute of Science and Technology (BIST), E-08193 Bellaterra (Barcelona), Spain

^fJapanese MAGIC Group: Institute for Cosmic Ray Research (ICRR), The University of Tokyo, Kashiwa, 277-8582 Chiba, Japan

^g Technische Universität Dortmund, D-44221 Dortmund, Germany

^hCroatian MAGIC Group: University of Zagreb, Faculty of Electrical Engineering and Computing (FER), 10000 Zagreb, Croatia

ⁱIPARCOS Institute and EMFTEL Department, Universidad Complutense de Madrid, E-28040 Madrid, Spain ^jCentro Brasileiro de Pesquisas Físicas (CBPF), 22290-180 URCA, Rio de Janeiro (RJ), Brazil

```
<sup>k</sup> Università di Padova and INFN, I-35131 Padova, Italy
<sup>1</sup>University of Lodz, Faculty of Physics and Applied Informatics, Department of Astrophysics, 90-236 Lodz, Poland
                             <sup>m</sup> Università di Siena and INFN Pisa, I-53100 Siena, Italy
                     <sup>n</sup>Deutsches Elektronen-Synchrotron (DESY), D-15738 Zeuthen, Germany
                            <sup>o</sup> Max-Planck-Institut für Physik, D-80805 München, Germany
                               <sup>p</sup> Università di Pisa and INFN Pisa, I-56126 Pisa, Italy
                     <sup>q</sup>Universitat de Barcelona, ICCUB, IEEC-UB, E-08028 Barcelona, Spain
         <sup>*</sup>Armenian MAGIC Group: A. Alikhanyan National Science Laboratory, 0036 Yerevan, Armenia
         <sup>s</sup> Centro de Investigaciones Energéticas, Medioambientales y Tecnológicas, E-28040 Madrid, Spain
   <sup>t</sup>INFN MAGIC Group: INFN Sezione di Torino and Università degli Studi di Torino, I-10125 Torino, Italy
    "INFN MAGIC Group: INFN Sezione di Bari and Dipartimento Interateneo di Fisica dell'Università e del
                                       Politecnico di Bari, I-70125 Bari, Italy
          <sup>v</sup>Croatian MAGIC Group: University of Rijeka, Department of Physics, 51000 Rijeka, Croatia
                                WUniversität Würzburg, D-97074 Würzburg, Germany
Finnish MAGIC Group: Finnish Centre for Astronomy with ESO, University of Turku, FI-20014 Turku, Finland
   <sup>y</sup>Departament de Física, and CERES-IEEC, Universitat Autònoma de Barcelona, E-08193 Bellaterra, Spain
               <sup>z</sup>Armenian MAGIC Group: ICRANet-Armenia at NAS RA, 0019 Yerevan, Armenia
  <sup>aa</sup>Croatian MAGIC Group: University of Split, Faculty of Electrical Engineering, Mechanical Engineering and
                                  Naval Architecture (FESB), 21000 Split, Croatia
 <sup>ab</sup>Croatian MAGIC Group: Josip Juraj Strossmayer University of Osijek, Department of Physics, 31000 Osijek,
                                                        Croatia
           <sup>ac</sup> Japanese MAGIC Group: Department of Physics, Kyoto University, 606-8502 Kyoto, Japan
   <sup>ad</sup> Japanese MAGIC Group: Department of Physics, Tokai University, Hiratsuka, 259-1292 Kanagawa, Japan
    <sup>ae</sup> Saha Institute of Nuclear Physics, HBNI, 1/AF Bidhannagar, Salt Lake, Sector-1, Kolkata 700064, India
      <sup>af</sup>Inst. for Nucl. Research and Nucl. Energy, Bulgarian Academy of Sciences, BG-1784 Sofia, Bulgaria
        <sup>ag</sup> Finnish MAGIC Group: Astronomy Research Unit. University of Oulu, FI-90014 Oulu, Finland
                    <sup>ah</sup> Croatian MAGIC Group: Ruder Bošković Institute, 10000 Zagreb, Croatia
 ai Japanese MAGIC Group: Physics Program, Graduate School of Advanced Science and Engineering, Hiroshima
                                        University, 739-8526 Hiroshima, Japan
                     <sup>aj</sup>INFN MAGIC Group: INFN Sezione di Perugia, I-06123 Perugia, Italy
                      <sup>ak</sup>INFN MAGIC Group: INFN Roma Tor Vergata, I-00133 Roma, Italy
                  <sup>al</sup> also at International Center for Relativistic Astrophysics (ICRA), Rome, Italy
            <sup>am</sup>now at Department for Physics and Technology, University of Bergen, NO-5020, Norway
                                          <sup>an</sup>now at University of Innsbruck
                ao also at Port d'Informació Científica (PIC) E-08193 Bellaterra (Barcelona) Spain
<sup>ap</sup>now at Ruhr-Universität Bochum, Fakultät für Physik und Astronomie, Astronomisches Institut (AIRUB), 44801
                                                  Bochum, Germany
            <sup>aq</sup>now at Department of Astronomy, University of California Berkeley, Berkeley CA 94720
                    <sup>ar</sup>also at Dipartimento di Fisica, Università di Trieste, I-34127 Trieste, Italy
<sup>as</sup>now at Laboratoire d'Annecy de Physique des Particules (LAPP), CNRS-IN2P3, 9 Chemin de Bellevue - BP 110,
                                             74941 Annecy Cedex, France
```

Abstract

Milky Way dwarf spheroidal galaxies (dSphs) are among the best candidates to search for signals of dark matter annihilation with Imaging Atmospheric Cherenkov Telescopes, given their high mass-to-light ratios and the fact that they are free of astrophysical gamma-ray emitting sources. Since 2011, MAGIC has performed a multi-year observation program in search for Weakly Interacting Massive Particles (WIMPs) in dSphs. Results on the observations of Segue 1 and Ursa Major II dSphs have already been published and include some of the most stringent upper limits (ULs) on the velocity-averaged cross-section $\langle \sigma_{\rm ann} v \rangle$ of WIMP annihilation from observations of dSphs. In

at also at INAF Trieste and Dept. of Physics and Astronomy, University of Bologna

this work, we report on the analyses of 52.1 h of data of Draco dSph and 49.5 h of Coma Berenices dSph observed with the MAGIC telescopes in 2018 and in 2019 respectively. No hint of a signal has been detected from either of these targets and new constraints on the $\langle \sigma_{\rm ann} v \rangle$ of WIMP candidates have been derived. In order to improve the sensitivity of the search and reduce the effect of the systematic uncertainties due to the *J*-factor estimates, we have combined the data of all dSphs observed with the MAGIC telescopes. Using 354.3 h of dSphs good quality data, 95 % CL ULs on $\langle \sigma_{\rm ann} v \rangle$ have been obtained for 9 annihilation channels. For most of the channels, these results reach values of the order of $10^{-24}\,{\rm cm}^3/{\rm s}$ at ~ 1 TeV and are the most stringent limits obtained with the MAGIC telescopes so far.

1. Introduction

The concept of dark matter (DM) started to gain ground thanks to the work of F. Zwicky on the galaxies in the Coma galaxy cluster [1]. After this initial evidence of the existence of DM, several other probes followed, successfully identifying a new, massive, non-luminous, and gravitationally interacting category of matter on galactic, extra-galactic, and cosmological scales [2]. Among the large number of theories and models that have been proposed along the years to describe its nature [3], particle DM within a Λ -Cold Dark Matter (Λ CDM) Universe [4] has been one of the most investigated scenarios. A generic Weakly Interacting Massive Particle (WIMP) is found in super-symmetric extensions of the Standard Model (SM) or extra dimension theories, for instance, and can successfully explain many observational properties of DM on various scales. It is expected to have a mass in the range from a few GeV [5] to a few hundred TeV [6], and an interaction cross-section to SM particles typical of the weak scale. Because of their properties and the fact that they are expected to solve the unrelated hierarchy problem, WIMPs have acquired a great popularity in the particular case of indirect DM searches.

Depending on the different sensitivities to relevant DM mass ranges, current space-borne gammaray telescopes, i.e. Fermi-LAT [7], ground-based Imaging Atmospheric Cherenkov Telescopes (IACTs), i.e. MAGIC [8], H.E.S.S. [9], and VERITAS [10], and water Cherenkov detectors, i.e. HAWC [11], provide overlapping and complementary results. The characteristic way to indirectly study the nature of DM particles with these detectors is to look for the secondary products of their annihilation or their decay into SM particles. Gamma rays are among the most investigated products because, being stable neutral particles, they can travel straight from their production sites to Earth, thus pointing to their place of origin and giving information about the DM spatial distribution. The most obvious targets where to search for DM are those with high predicted DM densities in the local Universe, such as the Galactic Center and its halo, Galactic DM sub-halos, in which the dwarf spheroidal galaxies (dSphs) of the Milky Way reside, and galaxy clusters [12]. When selecting targets of observations, the main points to evaluate are their total expected DM amount and concentration, their distance to Earth, and whether they contain sources of background gamma-ray emission. Due to their high mass-to-light ratio, their proximity to the Earth, and being free of gamma-ray emission from known astrophysical sources, Galactic dSphs are among the most intensively investigated targets. In particular, dSphs are prime targets for IACTs as the extension of their DM halos¹ is typically of the order of the field of view of the telescopes, a fact that simplifies

^{*}Corresponding authors: C. Maggio, D. Kerszberg, D. Ninci, V. Vitale. Email: contact.magic@mpp.mpg.de

¹Please note that we use dSph in the following to denote the DM halo of dSphs.

the analysis with respect to that for more extended sources such as e.g. the Galactic halo. Additionally, their existence as a part of the population of Galactic DM sub-halos is clearly predicted by the Λ CDM hierarchical structure formation scenario. Despite numerous observation campaigns and sophisticated analyses, no hint of DM signatures has been observed from these targets so far and only constraints on DM particle cross-section have been set [13].

MAGIC has observed various Milky Way dSphs in search for a DM signal since the very beginning of the telescopes' operation. In this paper, the latest individual and combined results of the indirect DM search program in dSphs performed by MAGIC are presented. The concept of indirect DM searches with IACTs is introduced in Section 2, followed in Section 3 by a description of the MAGIC telescopes and the dSphs data samples considered for this work. The details of the selection and low level treatment of the data from the newly observed Draco and Coma Berenices dSphs are presented in Section 4. The high-level DM analysis, the so-called *full likelihood* analysis, is described in Section 5. The individual results of this analysis for the Draco and Coma Berenices dSphs are presented in Section 6, while in Section 7 the results from Ursa Major II and Segue 1 dSphs are recalled. The combined analysis and subsequent limits are shown in Section 8, followed by a discussion and a comparison with previous results provided by MAGIC and other experiments. In Section 9, the content of the paper is summarized and conclusions are drawn.

2. Gamma-ray signal from annihilating DM

Indirect DM searches with IACTs aim at detecting gamma-ray fluxes produced by the annihilation or decay of WIMPs in regions of the sky where a sizeable concentration of DM is expected, the so-called DM over-densities. The differential gamma-ray flux, integrated in a certain aperture $\Delta\Omega$, can be expressed as the product of a *Particle Physics* (*PP*) factor and an *Astrophysical* (or J-) factor. In case of DM annihilation, it can be written as:

$$\frac{d\Phi(\Delta\Omega)}{dE} = \frac{1}{4\pi} \frac{\langle \sigma_{\rm ann} v \rangle}{2m_{\rm DM}^2} \frac{dN}{dE} \times J(\Delta\Omega). \tag{2.1}$$

The first three factors on the right hand side of the equation compose the PP-factor. It contains all the information regarding the DM model under consideration: the DM particle mass $m_{\rm DM}$, the gamma-ray spectrum $\frac{dN}{dE} = \sum_{i=1}^{n} {\rm Br}_i \frac{dN_i}{dE}$ produced per annihilation in n possible channels and weighted by the corresponding branching ratios ${\rm Br}_i$, and the velocity-averaged annihilation cross-section $\langle \sigma_{\rm ann} v \rangle$. This last quantity is the one that is either measured (in case of detection of a DM signal) or constrained (in case of a non-detection) in indirect DM annihilation searches.

Whereas the PP term is determined only by the nature of DM, and hence is the same for every source², the J-factor $J(\Delta\Omega)$ incorporates the specific source's DM distribution and its distance from the observer. It is expressed as the integral of the DM density (ρ) squared along the line-of-sight (l.o.s.) and over the solid angle $\Delta\Omega$ under which the target is observed:

$$J(\Delta\Omega) = \int_{\Delta\Omega} d\Omega' \int_{los} dl \rho^2(l, \Omega'). \tag{2.2}$$

²This is true under the assumption that there is only one kind of DM particle, or that the relative abundance of more than one kind of DM particle is the same in all investigated targets, which is not necessarily the case. Nevertheless, this assumption is reasonable until a DM signal detection allows us to investigate it.

In this work, the spectral and morphological templates for the gamma-ray emission of the observed dSphs were, thus, estimated from the gamma-ray spectra expected from WIMP annihilation and the estimated DM distribution, following Equation 2.1. DM particles in the mass range 0.07–100 TeV and annihilating into the SM particle pairs e^+e^- , $\mu^+\mu^-$, $\tau^+\tau^-$, W^+W^- , ZZ, HH, $b\bar{b}$, $t\bar{t}$ and $\gamma\gamma$ have been considered. The expected average gamma-ray spectrum per annihilation process dN_i/dE was taken from [14], while the emission morphology of the source has been modeled with the J-factor differential values, i.e. the J-factor distribution with respect to the angular distance from the center of the target, provided in [15] (see Section 3 for details).

3. The MAGIC telescopes and the dSphs data samples

The Florian Göbel Major Atmospheric Gamma Imaging Cherenkov (MAGIC) telescopes are a system of two 17 m diameter IACTs operated in coincidence in the so-called stereoscopic mode. The telescopes are located at the Observatorio del Roque de los Muchachos (ORM) on the Canary Island of La Palma (Spain), at an altitude of \sim 2200 m above sea level. Thanks to their large reflector surfaces, the new trigger systems [16] and the wide alt-azimuth movement, the MAGIC telescopes can detect gamma rays in the energy interval ranging from \sim 30 GeV to \sim 100 TeV [17], with an angular resolution of \sim 0.08° at the 68% containment radius of the point spread function for energies above 200 GeV [8].

After the observation campaigns on Segue 1 [18] and Ursa Major II [19] dSphs, MAGIC started a new multi-year DM program for the study of two additional dSphs, namely, Draco and Coma Berenices. The classical dSph Draco was discovered in 1954 by the Palomar Observatory Sky Survey [20]. Coma Berenices dSph belongs to the so-called ultrafaint dSphs discovered in the Sloan Digital Sky Survey [21] in 2006. Both targets have been observed with the MAGIC telescopes for ~ 50 h each, for a total scheduled amount of ~ 100 h. The observations were carried out in wobble mode [22] and only one pair of wobble positions was adopted, which reduces systematic differences in the acceptance of signal (also called ON) and background-control (also called OFF) regions [18].

The aim of the project was to enlarge and diversify the pool of dSphs observed with the MAGIC telescopes, with the goal of increasing the chances of detection of a DM signal from new unexplored regions, of mitigating the effect of the systematic uncertainties related to the expected DM content of the selected target and, in case of no detection, of improving the constraints on $\langle \sigma_{\rm ann} v \rangle$. The targets considered for the observations were selected among the dSphs presented in [15]. The selection criteria combined observability from the MAGIC site, as large as possible estimated J-factor values and as small as possible related statistical uncertainties. Table 1 presents several relevant quantities for the two newly selected targets, Draco and Coma Berenices dSphs, and for the two ultrafaint dSphs previously observed by MAGIC, Segue 1 and Ursa Major II (which are part of the combined analysis). The MAGIC observations on Triangulum II [23] have not been included in this list, nor in the subsequent combined analysis, due to the present uncertainty on the dynamical equilibrium of the object [24] and, thus, the lower reliability of its J-factor estimate.

As shown in Table 1, both previously and newly selected dSphs present J-factor values above $10^{19} \,\mathrm{GeV^2cm^{-5}}$. Note that for Ursa Major II, the previous analysis [19] already used the J-factor value from [15], while for the analysis of Segue 1 [18] a previous J-factor estimation was adopted [18, 26]. Also, the limits on the WIMP annihilation cross-section obtained on Segue 1 in [18] were later used in a combined analysis with Fermi-LAT results [27]. In the latter work, another different J-factor was used, namely the value used by Fermi-LAT previously in [28]. Since the study by [15], the DM content of Segue 1 has been re-evaluated multiple times [28, 29, 30, 31, 32], with the value

Table 1: List of the dSphs investigated in the MAGIC multi-year dSph DM project. For each dSph, we report: the logarithm of its total J-factor and its respective uncertainty, the maximum angular distance θ_{max} and the one containing 50% of the assumed DM emission $\theta_{0.5}$ (i.e. $J(\theta_{0.5}) = 0.5 \times J(\theta_{\text{max}})$) taken from [15], as well as the effective observation time T_{eff} and the year of data taking by MAGIC. The maximum angular distance is the angular distance of the outermost member star used to evaluate the velocity dispersion profile. It coincides with the most conservative truncation radius of the assumed DM annihilation emission.

Target	$egin{aligned} \log_{10} J(heta_{ m max}) \ [{ m GeV^2cm^{-5}}] \end{aligned}$	$ heta_{ m max} \ [m deg]$	$ heta_{0.5} \ [ext{deg}]$	$T_{ m eff} \ [m h]$	Year
Coma Berenices	$19.02^{+0.37}_{-0.41}$	0.31	$0.16^{+0.02}_{-0.05}$	49.5	2019
Draco	$19.05^{+0.22}_{-0.21}$	1.30	$0.40^{+0.16}_{-0.15}$	52.1	2018
Ursa Major II	$19.42^{+0.44}_{-0.42}$	0.53	$0.24^{+0.06}_{-0.11}$	94.8	2016-2017
Segue 1	$19.36^{+0.32}_{-0.35}$	0.35	$0.13^{+0.05}_{-0.07}$	157.9	2011–2013

from [15] agreeing with most of the more recent estimates. Hence we adopt the result from [15] also for Segue 1 for this work. The data sample of Segue 1 dSph is the same as the one presented in [18], except for a light revision of the analysis that will be described in Section 7. On the other hand, the data sample of Ursa Major II dSph is the same as in [19]. In the following section, the results of the low level analysis performed on the data taken for Draco and Coma Berenices dSphs are presented.

4. MAGIC low level analysis of Draco and Coma Berenices dSphs data

Draco dSph is the target with the third-highest J-factor after Segue 1 and Ursa Major II in the list from Section 3. It was observed with the MAGIC telescopes from March to September 2018 in the zenith angle range between 29° and 46°. Starting from June 30, a degraded mirror reflectance caused a lower data quality that had to be taken into account. The dataset was hence divided in two samples and paired to specific Monte Carlo (MC) simulations, better reflecting the status of the instrument for each sample. The observations of Coma Berenices dSph were performed from the end of January to the beginning of June 2019. The target was observed at low zenith angles, between 5° and 36°, and, as no major changes affected the instrument during that period, one set of MC simulations was sufficient for this analysis.

Data from Draco and Coma Berenices dSphs were reduced using the standard MAGIC analysis software MARS [33]. As it is usually the case in DM studies, excellent data quality was required in order to guarantee good performances and non-coherent systematic uncertainties (the effect of the coherent ones is negligibly small) in the estimation of the residual background below 1.5%, as evaluated in [8]. Thus, strict data selection criteria have been applied, especially with respect to atmospheric conditions for which we required more than 85% transmission [34]. It resulted in the selection of 52.1 h and 49.5 h of excellent quality data for Draco and Coma Berenices dSphs, respectively.

The particle identification was carried out using a Random Forest event classification method [35] that assigns a parameter, called *hadronness*, to each event. After data reduction, no significant

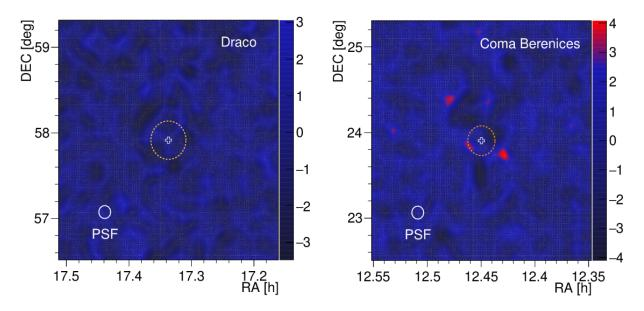


Figure 1: Significance skymaps in the Draco (left) and Coma Berenices (right) dSphs field of view, respectively. They have been produced with a test statistic (see Equation 17 of [25]), applied on a smoothed and modelled background estimation. The color scale on the right side of each figure represents the test statistic value distribution. The empty white cross refers to the center of the target, and the orange dashed circle delimits the signal region defined in this analysis, here corresponding to an optimized θ^2 cut of 0.05 deg² and 0.03 deg² for Draco and Coma Berenices dSphs, respectively (see Section 5 for the details on the optimization). The white solid circle on the bottom left corner of each figure shows the MAGIC point spread function.

gamma-ray excess over the background was detected in either of the field of views, as shown in Figure 1 for Draco (left) and Coma Berenices (right) dSphs.

5. Likelihood method for high-level DM analysis

Once the events are reconstructed and tagged as gamma-ray candidates, the observed numbers of events as a function of the reconstructed energy are fitted by a likelihood with the signal intensity as free parameter, whose value is estimated using standard likelihood maximization. The likelihood analysis is binned (in reconstructed energy), which allows a better treatment of the systematic uncertainty of the irreducible background with respect to an unbinned analysis [19]. The binned likelihood function \mathcal{L} , whose parameter of interest is the weighted-averaged annihilation cross-section $\langle \sigma_{\text{ann}} v \rangle$, for each target t, each dataset \mathcal{D} corresponding to a different set k of Instrument Response Functions (IRFs), and for each pointing direction i is written as follows (removing the

indexes t, k and i from the right hand side of the equation to avoid overloading it):

$$\mathcal{L}_{tki}(\langle \sigma_{\text{ann}} v \rangle; \boldsymbol{\nu} | \boldsymbol{\mathcal{D}}) = \mathcal{L}(\langle \sigma_{\text{ann}} v \rangle; J, \{b_j\}_{j=1,\dots,N_{\text{bins}}}, \tau | (N_{\text{ON},j}, N_{\text{OFF},j})_{j=1,\dots,N_{\text{bins}}})$$

$$= \prod_{j=1}^{N_{\text{bins}}} \left[\frac{(g_j(\langle \sigma_{\text{ann}} v \rangle, J) + b_j)^{N_{\text{ON},j}}}{N_{\text{ON},j}!} e^{-(g_j(\langle \sigma_{\text{ann}} v \rangle, J) + b_j)} \times \frac{(\tau b_j)^{N_{\text{OFF},j}}}{N_{\text{OFF},j}!} e^{-\tau b_j} \right]$$

$$\times \mathcal{T}(\tau | \tau_{\text{obs}}, \sigma_{\tau})$$

$$\times \mathcal{J}(J | \log_{10} J_{\text{obs}}, \sigma_{\log_{10}} J),$$
(5.1)

where j runs over the number of bins in energy $N_{\rm bins}$. In Equation 5.1, ν represents the nuisance parameters which are the J-factor J, the expected number of background events b_i and the OFF/ON acceptance ratio τ . The likelihood function is then written as the product of three terms. The first one consists of Poissonian functions for the number of observed events in the ON region $(N_{ON,j})$, i.e. the region from which the signal is extracted, and the number of observed events in the OFF region $(N_{\text{OFF},i})$, i.e. the region used to evaluate the background. The second one (\mathcal{T}) corresponds to the likelihood for the OFF/ON acceptance ratio, parametrized by a Gaussian function with mean $\tau_{\rm obs}$, computed as the ratio of the number of the observed events in regions adjacent to the OFF and ON ones, and variance σ_{τ}^2 which includes both statistical and systematic uncertainties following $\sigma_{\tau} = \sqrt{\sigma_{\tau, \text{stat}}^2 + \sigma_{\tau, \text{syst}}^2}$, where $\sigma_{\tau, \text{syst}} = 1.5 \% \cdot \tau$ as estimated in [8]. It is important to note that τ does not depend on the energy bin j, it is hence considered as a global nuisance parameter. The third term (\mathcal{J}) is the likelihood function for the logarithm of the J-factor, also parametrized by a Gaussian function with mean $\log_{10} J_{\rm obs}$ and variance $\sigma^2_{\log_{10} J}$. In this analysis, the statistical uncertainty on the *J*-factor, here treated as a nuisance parameter, dominates over other systematic uncertainties. Therefore no additional systematic in the gamma-ray efficiency is considered in the analysis, in particular regarding the derivation of the upper limits, where an additional systematic uncertainty of $\sim 30\%$ on the effective area is usually considered for gamma-ray sources (see e.g. [36]).

The expected number of gamma-rays g_j depends on the free parameter $\langle \sigma_{\rm ann} v \rangle$, that is the parameter of interest, and on the *J*-factor nuisance parameter as follows:

$$g_j(\langle \sigma_{\text{ann}} v \rangle, J) = T_{\text{obs}} \int_{E'_{\text{min},j}}^{E'_{\text{max},j}} dE' \int_0^\infty dE \frac{d\phi(\langle \sigma_{\text{ann}} v \rangle, J)}{dE} A_{\text{eff}}(E) G(E'|E)$$
 (5.2)

where T_{obs} is the total observation time, the extremes of the integral $E'_{\min,j}$ and $E'_{\max,j}$ are respectively the minimum and the maximum energies of the j-th energy bin, A_{eff} is the effective area and G is the probability density function for the energy estimator E', given the true energy E. The latter probability density function, together with the effective area, represent the IRFs. They are computed starting from MC simulations of diffuse gamma rays that follow the spatial distribution of the expected DM-induced signal of each dSph. The morphology of each dSph was modeled using the Donut MC method [19]. Following the procedure in [27], the estimator g is restricted within the physical region (e.g. $g \geq 0$) during the likelihood maximization procedure. To combine the results obtained for each dSph, the final likelihood function is then written as the product:

$$\mathcal{L}(\langle \sigma_{\text{ann}} v \rangle; \boldsymbol{\nu} | \boldsymbol{\mathcal{D}}) = \prod_{t=1}^{N_{\text{target}}} \prod_{k=1}^{N_t} \prod_{i=1}^2 \mathcal{L}_{tki}(\langle \sigma_{\text{ann}} v \rangle; \boldsymbol{\nu_{tki}} | \boldsymbol{\mathcal{D}_{tki}}).$$
 (5.3)

where $t=1\ldots 4$ identifies the four targets considered in this work (see Table 1), k varies from 1 to N_t where N_t is the number hardware configuration expressed by the IRFs under which the target t was observed (N_t equals 2 and 1 for Draco and Coma Berenices dSphs respectively, see Section 4, while N_t equals 4 for Segue 1 [18] and 1 for Ursa Major II [19]), and the index i=1, 2 denotes the two pointing directions. The estimation of $\langle \sigma_{\rm ann} v \rangle$ is performed using the profile likelihood ratio test λ_p , defined as:

$$\lambda_p(\langle \sigma_{\rm ann} v \rangle | \mathcal{D}) = \frac{\mathcal{L}(\langle \sigma_{\rm ann} v \rangle; \hat{\boldsymbol{\nu}} | \mathcal{D})}{\mathcal{L}(\langle \widehat{\sigma_{\rm ann}} v \rangle; \hat{\boldsymbol{\nu}} | \mathcal{D})},$$
(5.4)

where $\hat{\boldsymbol{\nu}}$ and $\langle \widehat{\sigma}_{\rm ann} v \rangle$ are the values that maximize the likelihood, and $\hat{\boldsymbol{\nu}}$ maximize the likelihood for a fixed value of $\langle \sigma_{\rm ann} v \rangle$. Making use of Wilks' theorem, the one-sided upper limits (ULs) on the velocity-averaged cross-section at the 95% confidence level (CL) are obtained when λ_p fulfills the following constraint³:

$$-2\ln \lambda_p(\langle \sigma_{\rm ann} v \rangle^{\rm UL} | \mathcal{D}) = 2.71. \tag{5.5}$$

The sensitivity to $\langle \sigma_{\rm ann} v \rangle$, defined as the average UL that would be obtained by an ensemble of experiments in the case of no DM signal (i.e. the null hypothesis $\langle \sigma_{\rm ann} v \rangle = 0$), can be approximated by:

$$\langle \sigma_{\rm ann} v \rangle_{\rm sensivity} = \langle \sigma_{\rm ann} v \rangle^{\rm UL} - \langle \widehat{\sigma_{\rm ann} v} \rangle.$$
 (5.6)

This definition of the sensitivity is independent of the actual limit value and is therefore used to optimize the analysis cuts without introducing any bias to the final result. The optimization is done from fast simulations of the null hypothesis for the cuts on the hadronness and the squared angular distance θ^2 between the nominal position of the target and the reconstructed event direction. For this calculation, the parameter g is not restricted to only positive values and J is considered with no uncertainty. These energy-dependent optimized cuts have then been applied blindly to the data, as described in [19]. All the likelihood functions reported in this section are implemented in the open source tool gLike [40], which provides the joint likelihood maximization as a function of $\langle \sigma_{\rm ann} v \rangle$, as well as the profiling over the nuisance parameters. The combined limit was also cross-checked using the independent software package LklCom [41].

6. DM results from Draco and Coma Berenices dSphs

The full likelihood method, described in Section 5, was applied to the data, using the *J*-factors reported in Table 1 together with their respective uncertainties and considering single-channel annihilation modes. Note that if the *J*-factor uncertainty is asymmetric, the negative value was adopted as it is the one decreasing our sensitivity to DM signals. The ULs at 95 % CL on $\langle \sigma_{\rm ann} v \rangle$ derived from Equation 5.5 are shown, as a function of the DM mass, in Figure 2 for Draco dSph and in Figure 3 for Coma Berenices dSph. Here, the results are shown only for DM particles annihilating into $b\bar{b}$, $\tau^+\tau^-$, $\mu^+\mu^-$ or W^+W^- pairs, as representative annihilation channels for both leptonic and

 $^{^3}$ Because of the degeneracy between $\langle \sigma_{\rm ann} v \rangle$ and J in the gamma-ray flux computation (see Equation 2.1), and the fact that J is considered as a nuisance parameter with log-normal probability density function, the coverage of our confidence intervals is not exactly 95%. Using simulations, we have verified that the recipe in Equation 5.5 produces an over-coverage. We nevertheless computed the ULs using this rule since over-coverage produces conservative limits and in order to be able to perform meaningful comparisons with previous results and those from other experiments using the same prescription (see, e.g. [28, 37, 38, 39]).

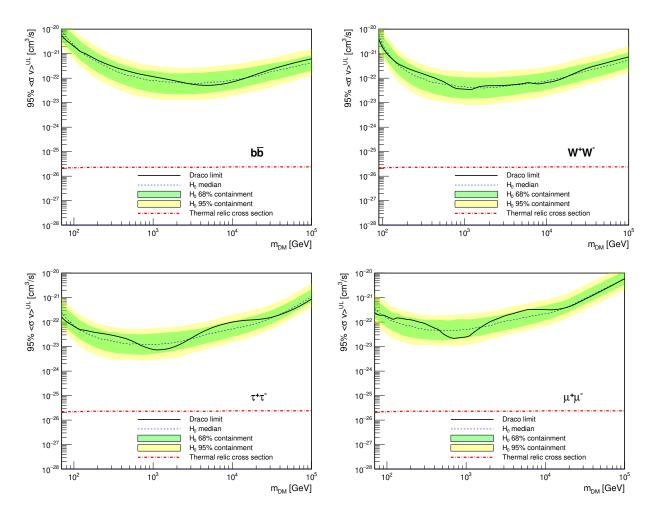


Figure 2: 95 % CL ULs for $\langle \sigma_{\rm ann} v \rangle$ for DM annihilation into $b\bar{b}$, W^+W^- , $\tau^+\tau^-$ and $\mu^+\mu^-$ pairs, as representative annihilation channels for both leptonic and hadronic interactions. The black solid line indicates the observed limits obtained for 52.1 h of Draco dSph observations, while the blue dashed line is the median of the 300 realizations of the null hypothesis. The green and yellow bands represent the two sided 68 % and 95 % containment bands respectively. The red dashed line shows the thermal relic cross-section [42].

hadronic interactions. The two-sided 68% and 95% containment bands for the distribution of limits and the median of this distribution, calculated from a sample of 300 simulations of the null hypothesis $\langle \sigma_{\rm ann} v \rangle = 0$, are also shown. In practice, for each simulation we generated new events for the ON and the OFF regions from the background probability density function, thus assuming no DM signal is present, and computed UL on $\langle \sigma_{\rm ann} v \rangle$ using exactly the same procedure as for the data. This procedure allowed us to estimate the probability density function for $\langle \sigma_{\rm ann} v \rangle^{\rm UL}$ for the null hypothesis case, and double-check that no significant deviations (positive for the case of signal or negative for the case of uncontrolled systematic errors) are present. The results do not show any significant signal related to DM for either of the dSphs, since the achieved limits are within the 68% containment band.

Considering the $b\bar{b}$ and the $\tau^+\tau^-$ channels, the best velocity-averaged cross-section limit for Draco dSph reaches $5.1 \times 10^{-23} \, \text{cm}^3/\text{s}$ for a 5 TeV DM mass and $7.4 \times 10^{-24} \, \text{cm}^3/\text{s}$ for a 1.2 TeV

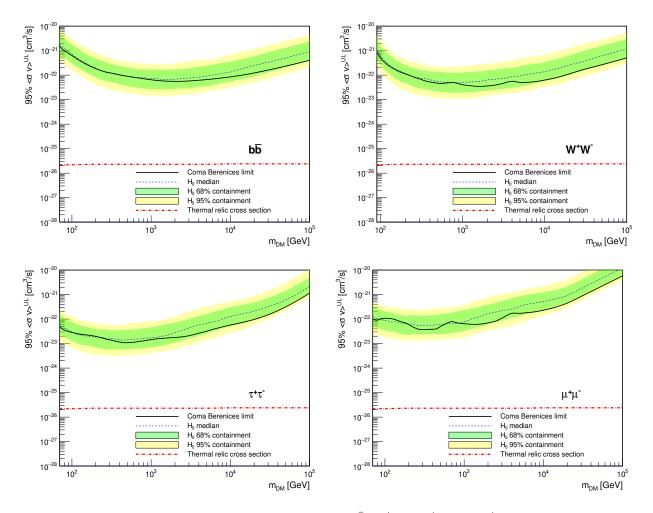


Figure 3: 95 % CL ULs for $\langle \sigma_{\rm ann} v \rangle$ for DM annihilation into $b\bar{b}$, W^+W^- , $\tau^+\tau^-$ and $\mu^+\mu^-$ pairs, as representative annihilation channels for both leptonic and hadronic interactions. The black solid line indicates the observed limits obtained for 49.8 h of Coma Berenices dSph observations, while the blue dashed line is the median of the 300 realizations of the null hypothesis. The green and yellow bands represent the two sided 68 % and 95 % containment bands respectively. The red dashed line shows the thermal relic cross-section [42].

DM mass, respectively. In the case of Coma Berenices dSph, the best limits on $\langle \sigma_{\rm ann} v \rangle$ for the $b\bar{b}$ and the $\tau^+\tau^-$ channels reach $5.6 \times 10^{-23}\,{\rm cm}^3/{\rm s}$ for a DM mass of 2 TeV and $1.1 \times 10^{-23}\,{\rm cm}^3/{\rm s}$ for a DM mass of 0.5 TeV, respectively. The results obtained are comparable between the two dSphs, due to the similarity of their *J*-factors and exposure time. A comparison of the newly obtained limits with the ones derived from Segue 1 and Ursa Major II is presented in Section 8.

7. Ursa Major II and Segue 1 analyses

The published results from Ursa Major II observations [19] were previously obtained using the same approach as the one presented here for Draco and Coma Berenices dSphs. We therefore do not introduce any change either to the Ursa Major II dataset, consisting of a total of 94.8 h of good quality data, or its analysis. In order to combine the results obtained from the different targets in a uniform way, we include for the first time in this paper the treatment of the extension of the

Segue 1 dSph by means of the *Donut* MC method, as for the other considered targets. The dataset consisting of a total of 157.9 h of good quality data was therefore left unchanged with respect to the previous publications in [18] and [27] of the MAGIC data on Segue 1, except for the IRFs that now include the morphology of the target. Also, an updated J-factor estimate from [15], whose value is reported in Table 1, has been adopted as described in Section 3. Note that given that the extension of Segue 1 is not much larger than the MAGIC angular resolution (the angular galactocentric distance of the outermost member star is 0.35° in [15]), the results computed accounting for its extension differ by less than 10% compared to the results derived from a point-like analysis, thus much smaller than the statistical error on the J-factor.

8. Combined limits and discussion

We combine the individual datasets in the maximization of a joint likelihood function for all observed targets, observation periods and pointing directions (each described by Equation 5.1), as written in Equation 5.3. The combined limits are therefore computed using a total of 354.3 h of good quality data. The 95 % ULs on the velocity-averaged cross-section $\langle \sigma_{\rm ann} v \rangle$ are reported in Figure 4 for each of the 9 annihilation channels considered. In addition, we show the limits corresponding to each considered dSph. The global limits are mostly within the 68 % containment band of the null hypothesis. They are dominated by Segue 1 results, but they are nevertheless more constraining for each channel and for almost every mass. At the lower DM masses (below 1 TeV) the improvement is marginal, ~ 10 % at most, while at higher masses the improvement reaches $\sim 40-50$ % due to the fact that Segue 1 alone limits are less dominant in this regime.

The constraints on $\langle \sigma_{\rm ann} v \rangle$ from the combined analysis reported here are the most stringent ones obtained with the MAGIC telescopes up to now. A substantial improvement of the limits was achieved by stacking all available targets. Excluding the result obtained for the $\gamma\gamma$ annihilation channel, for which the thermal relic cross-section is multiplied by the fine structure constant squared when assuming 100% branching ratio into photons pairs⁴, the closest UL to the thermal relic cross-section is the one relative to $\tau^+\tau^-$, excluding $\langle \sigma_{\rm ann} v \rangle$ down to $\sim 1 \times 10^{-24}\,{\rm cm}^3/{\rm s}$ for DM masses in the TeV range.

It should be remarked that the J-factor values used to calculate the above mentioned ULs are affected by target-related systematic uncertainties, such as misidentified foreground interloping stars as described in [31] for the case of Segue 1, and by model-related systematic uncertainties from the fact of having assumed the Navarro-Frenk-White density profile [44, 45] over other alternatives such as the Einasto profile [46] or the Burkert profile [47].

In Figure 5 we present the comparison between the combined limits achieved in this work and the ones from dSphs observations by other experiments. MAGIC constraints are the most stringent between a few tens of TeV to 100 TeV for the $b\bar{b}$ channel, and between few TeV to tens of TeV for the $\tau^+\tau^-$ channel. Fermi-LAT [28], having a better sensitivity at low gamma-ray energies with respect to the other experiments, provides more constraining limits up to TeV DM masses. At higher DM masses, the large duty cycle of the HAWC array sets better $\langle \sigma_{\rm ann} v \rangle$ ULs for the $\tau^+\tau^-$ channel [38]. We remark that these limits remain significantly weaker than the ones claimed by H.E.S.S. on the Galactic Center halo [48]. However, the Galactic Center halo is affected by large uncertainties,

⁴Naively, one would expect this process to happen at a rate of $\alpha^2 \langle \sigma_{\rm ann} v \rangle$, hence suppressing this channel by a factor $\left(\frac{1}{137^2}\right)^{-1} \sim 10^4$ [43].

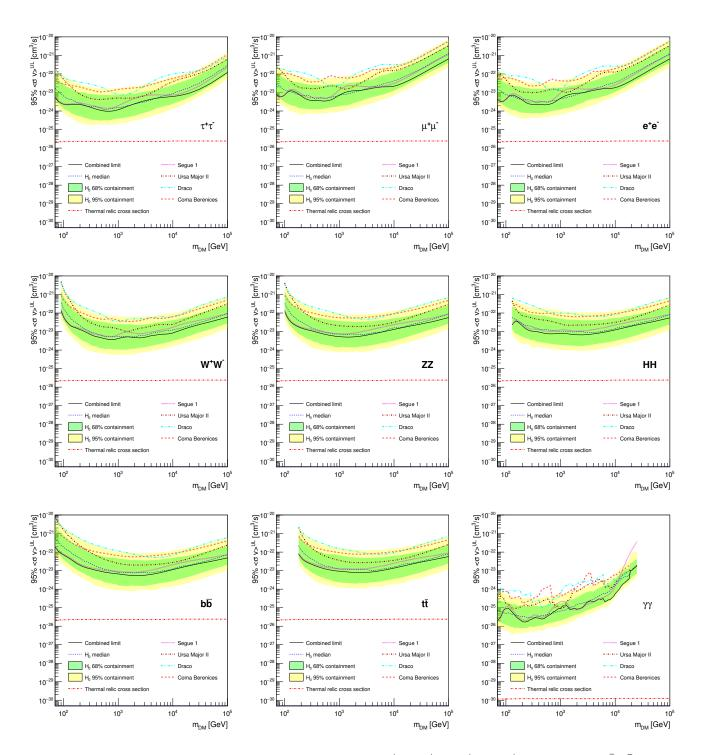


Figure 4: 95 % CL ULs for $\langle \sigma_{\rm ann} v \rangle$ for DM annihilation into e^+e^- , $\mu^+\mu^-$, $\tau^+\tau^-$, W^+W^- , ZZ, HH, $b\bar{b}$, $t\bar{t}$ and $\gamma\gamma$. The black solid line indicates the observed combined limits obtained for 354.3 h of dSphs observations, while the blue dashed line is the median of the 300 realizations of the null hypothesis. The green and yellow bands represent the two sided 68 % and 95 % containment bands respectively. The red dashed line shows the thermal relic cross-section [42]. The one for the $\gamma\gamma$ annihilation channel is multiplied by a factor α^2 , where α is the fine structure constant (see text for details)

.

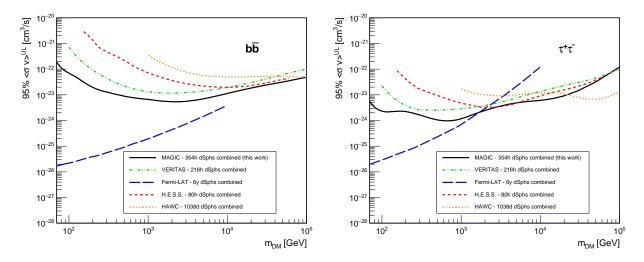


Figure 5: 95 % CL ULs on the WIMP velocity-averaged cross-sections for the $b\bar{b}$ (left) and $\tau^+\tau^-$ (right) channels, from this work (solid black line) and the combined analysis of dSphs from Fermi-LAT [28] (blue dashed line), VERITAS [37] (green dashed line), HAWC [38] (yellow dashed line), and H.E.S.S. [39] (red dashed line). Note that the three latter results did not include the uncertainties on the *J*-factor in the limits reported here.

namely by the poorly constrained DM content, not accounted for when producing such limits. On the contrary, the combined limits from dSphs are affected by much smaller uncertainties, thus providing a complementary set of reliable limits.

9. Summary and conclusions

In this paper, we have presented new results on DM searches obtained by MAGIC from 52.1h of observation of the Draco dSph and from 49.5h of observation of the Coma Berenices dSph. For both targets we have reported the $\langle \sigma_{\rm ann} v \rangle$ ULs at the 95% CL for WIMP annihilation in the channels $b\bar{b}$, $\tau^+\tau^-$, $\mu^+\mu^-$ and W^+W^- . In order to combine these new results with previous ones in a uniform analysis, we have revised the Segue 1 analysis, taking into account the extension of the source, thanks to the use of the *Donut* MC technique, and considering an updated *J*-factor value: the results previously obtained were not significantly affected. We have then performed a combined analysis of the observations of 4 dSphs for a total of 354.3h and have obtained results for the channels e^+e^- , $\mu^+\mu^-$, $\tau^+\tau^-$, W^+W^- , ZZ, HH, $b\bar{b}$, $t\bar{t}$ and $\gamma\gamma$. The achieved combined limits from this work are the most stringent in the range from a few TeV to a few tens of TeV among the ones obtained from dSphs observations with IACTs. DM searches combining observations of different targets is now a well established technique in gamma-ray astronomy. It improves the results and strengthens their robustness by averaging out possible systematic uncertainties. The results presented in this paper will be used in a joint analysis of dSphs targets involving different experiments [49] that will further maximize the sensitivity of indirect gamma-ray search for DM.

Acknowledgments

We would like to thank the Instituto de Astrofísica de Canarias for the excellent working conditions at the Observatorio del Roque de los Muchachos in La Palma. The financial support of the

German BMBF, MPG and HGF; the Italian INFN and INAF; the Swiss National Fund SNF; the ERDF under the Spanish Ministerio de Ciencia e Innovación (MICINN) (PID2019-104114RB-C31, PID2019-104114RB-C32, PID2019-104114RB-C33, PID2019-105510GB-C31, PID2019-107847RB-C41, PID2019-107847RB-C42, PID2019-107988GB-C22); the Indian Department of Atomic Energy; the Japanese ICRR, the University of Tokyo, JSPS, and MEXT; the Bulgarian Ministry of Education and Science, National RI Roadmap Project DO1-400/18.12.2020 and the Academy of Finland grant nr. 320045 is gratefully acknowledged. This work was also supported by the Spanish Centro de Excelencia "Severo Ochoa" (SEV-2016-0588, CEX2019-000920-S), the Unidad de Excelencia "María de Maeztu" (CEX2019-000918-M, MDM-2015-0509-18-2) and by the CERCA program of the Generalitat de Catalunya; by the Croatian Science Foundation (HrZZ) Project IP-2016-06-9782 and the University of Rijeka Project 13.12.1.3.02; by the DFG Collaborative Research Centers SFB823/C4 and SFB876/C3; the Polish National Research Centre grant UMO-2016/22/M/ST9/00382; and by the Brazilian MCTIC, CNPq and FAPERJ. This project has received funding from the European Union's Horizon 2020 research and innovation programme under the Marie Skłodowska-Curie grant agreement No. 754510.

References

- [1] F. Zwicky. Die Rotverschiebung von extragalaktischen Nebeln. Helvetica Physica Acta, 6:110–127, January 1933.
- [2] Gianfranco Bertone and Dan Hooper. History of dark matter. Reviews of Modern Physics, 90(4):045002, October 2018.
- [3] Gianfranco Bertone and Tim M. P. Tait. A new era in the search for dark matter. Nature, 562(7725):51-56, October 2018.
- [4] G. R. Blumenthal, S. M. Faber, J. R. Primack, and M. J. Rees. Formation of galaxies and large-scale structure with cold dark matter. *Nature*, 311:517–525, October 1984.
- [5] C. Boehm, T. A. Enßlin, and J. Silk. Can annihilating dark matter be lighter than a few GeVs? *Journal of Physics G: Nuclear and Particle Physics*, 30(3):279–285, March 2004.
- [6] Kim Griest and Marc Kamionkowski. Unitarity limits on the mass and radius of dark-matter particles. *Phys. Rev. Lett.*, 64:615–618, February 1990.
- [7] W. B. Atwood et al. The Large Area Telescope on the Fermi Gamma-Ray Space Telescope Mission. *The Astrophysical Journal*, 697(2):1071–1102, June 2009.
- [8] J. Aleksić et al. The major upgrade of the MAGIC telescopes, Part II: A performance study using observations of the Crab Nebula. *Astroparticle Physics*, 72:76–94, January 2016.
- [9] F. Aharonian et al. Observations of the Crab nebula with HESS. A&A, 457(3):899–915, October 2006.
- [10] N. Park and VERITAS Collaboration. Performance of the VERITAS experiment. In 34th International Cosmic Ray Conference (ICRC2015), volume 34 of International Cosmic Ray Conference, page 771, July 2015.
- [11] A. U. Abeysekara et al. Observation of the Crab Nebula with the HAWC Gamma-Ray Observatory. The Astrophysical Journal, 843(1):39, July 2017.
- [12] Jan Conrad and Olaf Reimer. Indirect dark matter searches in gamma and cosmic rays. *Nature Physics*, 13(3):224–231, March 2017.
- [13] Javier Rico. Gamma-Ray Dark Matter Searches in Milky Way Satellites A Comparative Review of Data Analysis Methods and Current Results. *Galaxies*, 8(1):25, March 2020.
- [14] Marco Cirelli, Gennaro Corcella, Andi Hektor, Gert Hütsi, Mario Kadastik, Paolo Panci, Martti Raidal, Filippo Sala, and Alessandro Strumia. PPPC 4 DM ID: a poor particle physicist cookbook for dark matter indirect detection. *Journal of Cosmology and Astroparticle Physics*, 2011(3):051, March 2011.
- [15] Alex Geringer-Sameth, Savvas M. Koushiappas, and Matthew Walker. Dwarf Galaxy Annihilation and Decay Emission Profiles for Dark Matter Experiments. The Astrophysical Journal, 801(2):74, March 2015.
- [16] Derek Strom et al. The MAGIC Sum-Trigger-II System. PoS, ICRC2019:802, 2021.
- [17] MAGIC Collaboration, V. A. Acciari, et al. MAGIC very large zenith angle observations of the Crab Nebula up to 100 TeV. A&A, 635:A158, March 2020.
- [18] J. Aleksić et al. Optimized dark matter searches in deep observations of Segue 1 with MAGIC. *Journal of Cosmology and Astroparticle Physics*, 2014(2):008, February 2014.

- [19] M. L. Ahnen et al. Indirect dark matter searches in the dwarf satellite galaxy Ursa Major II with the MAGIC telescopes. Journal of Cosmology and Astroparticle Physics, 2018(3):009, March 2018.
- [20] A. G. Wilson. Sculptor-Type Systems in the Local Group of Galaxies. Publications of the Astronomical Society of the Pacific, 67(394):27–29, February 1955.
- [21] V. Belokurov et al. Cats and Dogs, Hair and a Hero: A Quintet of New Milky Way Companions. The Astrophysical Journal, 654(2):897–906, January 2007.
- [22] V. P. Fomin, A. A. Stepanian, R. C. Lamb, D. A. Lewis, M. Punch, and T. C. Weekes. New methods of atmospheric Cherenkov imaging for gamma-ray astronomy. I. The false source method. *Astroparticle Physics*, 2(2):137–150, May 1994.
- [23] V. A. Acciari et al. A search for dark matter in Triangulum II with the MAGIC telescopes. *Physics of the Dark Universe*, 28:100529, May 2020.
- [24] Evan N. Kirby, Judith G. Cohen, Joshua D. Simon, Puragra Guhathakurta, Anders O. Thygesen, and Gina E. Duggan. Triangulum II. Not Especially Dense After All. The Astrophysical Journal, 838(2):83, April 2017.
- [25] T. P. Li and Y. Q. Ma. Analysis methods for results in gamma-ray astronomy. The Astrophysical Journal, 272:317–324, September 1983.
- [26] Rouven Essig, Neelima Sehgal, Louis E. Strigari, Marla Geha, and Joshua D. Simon. Indirect dark matter detection limits from the ultrafaint Milky Way satellite Segue 1. Phys. Rev. D, 82(12):123503, December 2010.
- [27] M. L. Ahnen et al. Limits to dark matter annihilation cross-section from a combined analysis of MAGIC and Fermi-LAT observations of dwarf satellite galaxies. *Journal of Cosmology and Astroparticle Physics*, 2016(2):039, February 2016.
- [28] M. Ackermann et al. Searching for Dark Matter Annihilation from Milky Way Dwarf Spheroidal Galaxies with Six Years of Fermi Large Area Telescope Data. Phys. Rev. Lett., 115(23):231301, December 2015.
- [29] V. Bonnivard, C. Combet, M. Daniel, S. Funk, A. Geringer-Sameth, J. A. Hinton, D. Maurin, J. I. Read, S. Sarkar, M. G. Walker, and M. I. Wilkinson. Dark matter annihilation and decay in dwarf spheroidal galaxies: the classical and ultrafaint dSphs. *Monthly Notices of the Royal Astronomical Society*, 453(1):849–867, October 2015.
- [30] Kohei Hayashi, Koji Ichikawa, Shigeki Matsumoto, Masahiro Ibe, Miho N. Ishigaki, and Hajime Sugai. Dark matter annihilation and decay from non-spherical dark halos in galactic dwarf satellites. *Monthly Notices of the* Royal Astronomical Society, 461(3):2914–2928, September 2016.
- [31] V. Bonnivard, D. Maurin, and M. G. Walker. Contamination of stellar-kinematic samples and uncertainty about dark matter annihilation profiles in ultrafaint dwarf galaxies: the example of Segue I. *Monthly Notices of the Royal Astronomical Society*, 462(1):223–234, October 2016.
- [32] A. Chiappo, J. Cohen-Tanugi, J. Conrad, L. E. Strigari, B. Anderson, and M. A. Sánchez-Conde. Dwarf spheroidal J-factors without priors: A likelihood-based analysis for indirect dark matter searches. *Monthly Notices of the Royal Astronomical Society*, 466(1):669–676, April 2017.
- [33] Roberta Zanin et al. MARS, The MAGIC Analysis and Reconstruction Software. In *International Cosmic Ray Conference*, volume 33 of *International Cosmic Ray Conference*, page 2937, January 2013.
- [34] Christian Fruck et al. A novel LIDAR-based Atmospheric Calibration Method for Improving the Data Analysis of MAGIC. In *International Cosmic Ray Conference*, volume 33 of *International Cosmic Ray Conference*, page 1054, January 2013.
- [35] J. Albert et al. Implementation of the Random Forest method for the Imaging Atmospheric Cherenkov Telescope MAGIC. Nuclear Instruments and Methods in Physics Research A, 588(3):424–432, April 2008.
- [36] J. Aleksić et al. Observations of the magnetars 4U 0142+61 and 1E 2259+586 with the MAGIC telescopes. $A \mathcal{E}A$, 549:A23, January 2013.
- [37] S. Archambault et al. Dark matter constraints from a joint analysis of dwarf Spheroidal galaxy observations with VERITAS. *Phys. Rev. D*, 95(8):082001, April 2017.
- [38] A. Albert et al. Search for gamma-ray spectral lines from dark matter annihilation in dwarf galaxies with the High-Altitude Water Cherenkov observatory. *Phys. Rev. D*, 101(10):103001, May 2020.
- [39] H. Abdallah et al. Search for dark matter signals towards a selection of recently detected DES dwarf galaxy satellites of the Milky Way with H.E.S.S. *Phys. Rev. D*, 102(6):062001, September 2020.
- [40] Javier Rico, Cosimo Nigro, Daniel Kerszberg, Tjark Miener, and Jelena Aleksic. gLike: numerical maximization of heterogeneous joint likelihood functions of a common free parameter plus nuisance parameters. https://doi.org/10.5281/zenodo.4601451, March 2021.
- [41] Tjark Miener and Daniel Nieto. LklCom: Combining likelihoods from different experiments. https://doi.org/10.5281/zenodo.4597500, March 2021.
- [42] Gary Steigman, Basudeb Dasgupta, and John F. Beacom. Precise relic WIMP abundance and its impact on

- searches for dark matter annihilation. Phys. Rev. D, 86(2):023506, July 2012.
- [43] L. Bergström and J. Kaplan. Gamma ray lines from TeV dark matter. Astroparticle Physics, 2(3):261–268, Aug 1994
- [44] Julio F. Navarro, Carlos S. Frenk, and Simon D. M. White. The Structure of Cold Dark Matter Halos. *The Astrophysical Journal*, 462:563, May 1996.
- [45] Julio F. Navarro, Carlos S. Frenk, and Simon D. M. White. A Universal Density Profile from Hierarchical Clustering. *The Astrophysical Journal*, 490(2):493–508, December 1997.
- [46] J. Einasto. On the Construction of a Composite Model for the Galaxy and on the Determination of the System of Galactic Parameters. *Trudy Astrofizicheskogo Instituta Alma-Ata*, 5:87–100, January 1965.
- [47] A. Burkert. The Structure of Dark Matter Halos in Dwarf Galaxies. *The Astrophysical Journal Letters*, 447:L25–L28, July 1995.
- [48] H. Abdallah et al. Search for Dark Matter Annihilations towards the Inner Galactic Halo from 10 Years of Observations with H.E.S.S. *Phys. Rev. Lett.*, 117(11):111301, September 2016.
- [49] L. Oakes et al. Combined Dark Matter Searches Towards Dwarf Spheroidal Galaxies with Fermi-LAT, HAWC, HESS, MAGIC and VERITAS. In 36th International Cosmic Ray Conference (ICRC2019), volume 36 of International Cosmic Ray Conference, page 539, July 2019.