Orbital dynamics of two circumbinary planets around misaligned eccentric binaries

Cheng Chen¹[⋆], Stephen H. Lubow², and Rebecca G. Martin¹

Department of Physics and Astronomy, University of Nevada, Las Vegas, 4505 South Maryland Parkway, Las Vegas, NV 89154, USA

Accepted XXX. Received YYY; in original form ZZZ

ABSTRACT

We investigate the orbital dynamics of circumbinary planetary systems with two planets around a circular or eccentric orbit binary. The orbits of the two planet are initially circular and coplanar to each other, but misaligned with respect to the binary orbital plane. The binaryplanet and planet-planet interactions result in complex planet tilt oscillations. We use analytic models and numerical simulations to explore the effects of various values of the planet semimajor axes, binary eccentricity, and initial inclination. Around a circular orbit binary, secular tilt oscillations are driven by planet-planet interactions and are periodic. In that case, planets undergo mutual libration if close together and circulation if far apart with an abrupt transition at a critical separation. Around an eccentric orbit binary, secular tilt oscillations are driven by both planet-planet interactions and binary-planet interactions. These oscillations generally display more than one frequency and are generally not periodic. The transition from mutual planet libration to circulation is not sharp and there is a range of separations for which the planets are on orbits that are sometimes mutually librating and sometimes circulating. In addition, at certain separations, there are resonances for which tilt oscillations are complicated but periodic. For planets that are highly misaligned with respect to an eccentric orbit binary, there are stationary (non-oscillating) tilt configurations that are generalisations of polar configurations for the single planet case. Tilt oscillations of highly inclined planets occur for initial tilts that depart from the stationary configuration.

Key words: celestial mechanics – planetary systems – methods: analytic – methods: N-numerical – binaries: general

1 INTRODUCTION

Circumbinary discs are the birthplaces for circumbinary planets and so planets likely form with the same initial orbital properties as the discs. While planet formation very close to the binary may be suppressed, formation farther out may proceed in a similar way to around a single star (e.g. Moriwaki & Nakagawa 2004; Marzari et al. 2008). Recent observations show that misaligned circumbinary discs are common around young binary systems (e.g., Chiang & Murray-Clay 2004; Winn et al. 2004; Capelo et al. 2012; Kennedy et al. 2012; Brinch et al. 2016; Aly et al. 2018; Kennedy et al. 2019). Although about 68% of short period binaries (period < 20 days) have discs that are coplanar with the binary orbital plane (with disc inclination relative to the binary of \le 3°), longer orbital period binaries display a wider range of disc inclinations and binary eccentricities (Czekala et al. 2019).

The formation of misaligned discs may be due to chaotic accretion (Clarke & Pringle 1993; Bate et al. 2003; Bate 2018) or stellar flybys (Cuello et al. 2019; Nealon et al. 2020; Ma et al. 2020). Protoplanetary discs typically nodally precess as a solid body if the disc is sufficiently narrow and and warm (Larwood et al. 1996; Larwood & Papaloizou 1997). During the nodal precession, the angular momentum vector of the disc precesses about the angular momentum vector of the binary (e.g., Papaloizou & Terquem 1995). Dissipation due to the viscosity in the disc leads to tilt evolution (e.g., Nixon et al. 2011; Martin & Lubow 2017) and the disc moves towards either coplanar alignment with the orbital plane of the binary (Papaloizou & Terquem 1995; Papaloizou & Lin 1995; Lubow & Ogilvie 2000; Nixon et al. 2011; Nixon

²Space Telescope Science Institute, 3700 San Martin Drive, Baltimore, MD 21218, USA

^{*} Email: chenc21@unlv.nevada.edu

2012; King et al. 2013; Facchini et al. 2013; Lodato & Facchini 2013; Foucart & Lai 2013) or to a polar configuration where the disc angular momentum aligns to the binary eccentricity vector, perpendicular to the binary angular momentum vector (Aly et al. 2015; Martin & Lubow 2017; Martin & Lubow 2018; Lubow & Martin 2018; Zanazzi & Lai 2018; Smallwood et al. 2020). In the polar case, planets may form in a highly misaligned configuration with respect to the binary. In addition, for a sufficiently extended disc, the disc lifetime may be longer than the alignment timescale. Consequently, circumbinary planets with non-zero inclinations may form in misaligned discs or even polar discs.

Although misaligned circumbinary planets are expected to form in binaries with longer orbital periods, they are harder to detect by the transit method for two reasons. First, the probability of a transit is smaller than for coplanar systems and, second, because the orbital period of the planet is longer. To date, only 12 circumbinary planets have been detected by Kepler (Doyle et al. 2011; Welsh et al. 2012; Orosz et al. 2012b,a; Kostov et al. 2014; Welsh et al. 2015; Li et al. 2016; Kostov et al. 2016; Socia et al. 2020) and they are all close to coplanar with the binary orbital plane. The coplanarity is likely a selection effect because the Kepler binaries have short orbital periods (Czekala et al. 2019; Martin & Lubow 2019). Eclipse timing variations of the binary is a better method to to distinguish inclined planets from coplanar planets (Zhang & Fabrycky 2019). In addition, there are several ways to detect circumbinary planets such as transit timing variations and transit duration variation (Windemuth et al. 2019), microlensing (Bennett et al. 2016; Luhn et al. 2016), and astrometry (Sahlmann et al. 2015).

Kepler-47 is currently the only binary system that has been observed to have multiple circumbinary planets. The binary orbit is nearly circular (e < 0.03) and the three Neptune-size planets are close to coplanar to the orbital plane of the binary (Orosz et al. 2012b,a; Kostov et al. 2013). All of the circumbinary planets detected by Kepler are around binaries with low eccentricity, except for Kepler-34b which has a host binary eccentricity of 0.52 (Welsh et al. 2012; Kley & Haghighipour 2015). Low-mass, short-period binaries have stronger stellar tidal dissipation of their eccentricities as the two stars approach tidal locking (Raghavan et al. 2010). On the other hand, recent observations by *Transiting Exoplanet Survey Satellite* (TESS) have revealed the binary 1SWASPJ011351.29+314909.7 which has binary eccentricity 0.3098 (Swayne et al. 2020) and a coplanar circumbinary planet, TOI-1338 b which orbits a binary with an eccentricity of 0.156 and mass ratio $M_2/M_1 = 0.217$ (Kunovac Hodžić et al. 2020; Kostov et al. 2020). We expect that misaligned circumbinary planets around eccentric orbit binaries will be found in the future.

The angular momentum vector of a misaligned (massless) test particle orbiting around a circular orbit binary precesses around the binary angular momentum vector (Farago & Laskar 2010). These are circulating orbits with respect to the binary in which the longitude of the ascending node fully circulates over 360° during the nodal precession. The behaviour is more complex for a binary with a non-zero eccentricity. In this case the angular momentum vector of a test particle with a sufficiently large initial orbital inclination can precess about the binary eccentricity vector. During this process, the particle orbit undergoes tilt oscillations and libration in which the longitude of the ascending node oscillates in a limited range (Verrier & Evans 2009; Farago & Laskar 2010; Doolin & Blundell 2011; Naoz et al. 2017; Vinson & Chiang 2018; de Elía et al. 2019). These are polar librating orbits. The minimum inclination (critical angle) required for polar librating orbits decreases as the binary eccentricity increases. Therefore, around a highly eccentric binary, even an initially small inclination test particle orbit can librate.

The dynamics of a circumbinary planet around an eccentric orbit binary are also affected by the mass of the planet (Chen et al. 2019). For a misaligned non-zero mass planet orbiting around an eccentric binary, the critical inclination for the planet to librate depends on the binary eccentricity and the angular momentum ratio of the planet to the binary. The angle of the stationary inclination, or polar alignment, occurs at less than 90° if the planet is massive (Farago & Laskar 2010; Lubow & Martin 2018; Zanazzi & Lai 2018; Chen et al. 2019; Martin & Lubow 2019). Furthermore, in Chen et al. (2019) we found that the angular momentum transfer between the binary and a massive planet can be significant and the binary eccentricity can oscillate during the nodal libration. The numerical simulation results are consistent with the analytic model in Martin & Lubow (2019).

Multiple planets around a binary system can interact with each other, as well as the binary. Previous studies have investigated these interactions for planetary systems that are coplanar to the binary orbit. For example, a secular apsidal resonance between the binary and the outer planet may be triggered due to the inner planet accelerating the apsidal precession rate of the binary (Andrade-Ines & Robutel 2018). The coplanar planet-planet resonances interact with the binary and result in overlapping mean motion resonances. Consequently, the orbits of circumbinary planets may be unstable. Planets can then be ejected or collide with the binary due to interactions with mean motion resonances (Sutherland & Fabrycky 2016; Sutherland & Kratter 2019). In this work, we focus on the orbits of planets that are non-coplanar to the binary orbit but initially coplanar to each other. For a misaligned system, an interacting inclined planet and disc around one component of a binary undergo secular tilt oscillations (Lubow & Martin 2016). Two circumbinary planets may also have a similar interaction. To explore secular tilt oscillations of circumbinary systems of two inclined planets, we develop analytic and numerical model.

In this study we consider the evolution of two circumbinary planets that begin on circular orbits that coplanar to each other but misaligned to the binary orbit. Initial planet orbits that are not coplanar to each other are of course possible. For simplicity, we consider the initially coplanar case for which the initial planet-planet torques are zero. Such a situation could arise if both planet decouple from the disc as it disperses at about the same time, with a time difference that is short compared to the nodal precession timescale. We first extend the secular theory for the motion of a single non-zero mass circumbinary planet from Martin & Lubow (2019) to the case of two planets. We describe the secular evolution of a two planet system around a binary by using analytic models in Section 2 for this case. We also extend the numerical three-body simulations in Chen et al. (2019, 2020) to four-body numerical simulations. In Section 3, we describe the initial set-up of our four-body simulations and we describe the results in Section 4. In Section 5, we describe the critical semi-major axes of the outer planet for which the planets undergo mutual libration and circulation. We discuss the secular nodal resonances between the two planets in Section 6. In

Section 7, we consider planet orbits that are highly inclined with respect to the binary orbital plane. We extend the analytic model to nearly polar orbits and compare the results to numerical simulations. Finally, we present our discussion and conclusions in Section 8.

2 SECULAR EVOLUTION OF CIRCUMBINARY PLANET ORBITS THAT ARE NEARLY COPLANAR WITH THE BINARY

In this section, we describe an analytic model for the secular evolution of a system of two circumbinary planets that orbit around a circular or eccentric binary. The planet orbits are initially coplanar to each other, but slightly misaligned with respect to the orbit of the binary. Section 7 describes the highly misaligned, nearly polar case. We apply the quadrupole approximation for the binary potential based on Farago & Laskar (2010) and extend the analytic methods of Lubow & Ogilvie (2001) and Lubow & Martin (2016). The effects of the planets on the binary orbit are ignored in this model. We apply a Cartesian coordinate system (x, y, z) in the inertial frame in which the origin is the binary centre of mass. The binary initially lies in the x-y plane with its angular momentum vector along the positive z direction. For eccentric orbit binaries, the initial binary eccentricity vector, e_b , lies along the positive x-direction. To study the tilt evolution, we apply the tilt vectors $\ell_{p1} = (\ell_{p1x}, \ell_{p1y}, \ell_{p1z})$ and $\ell_{p2} = (\ell_{p2x}, \ell_{p2y}, \ell_{p2z})$ that are angular momentum unit vectors of the inner and outer planets, respectively. We apply the approximation that the two planets have small tilts with respect to the binary orbital plane, $|\ell_{p1x}| \ll 1$, $|\ell_{p1y}| \ll 1$ and similarly for the outer planet. We assume that $\ell_{p1z} \approx \ell_{p2z} \approx 1$, so that both planets are orbiting in a prograde sense with respect to the binary. Since the tilt vectors are unit vectors, only the evolution of the x and y components needs to be analysed. We apply linear equations and adopt the time dependence of tilt vectors of the form $\exp(i\omega t)$. Because the components are complex numbers, we take their real parts; for instance, $\ell_{p1x}(t) = \text{Re}[\ell_{p1x}\exp(i\omega t)]$. There are four eigenmodes, each with a value of $\ell_{p1x}, \ell_{p2y}, \ell_{p2y}$, and ω .

The interaction between two planets which have masses m_{p1} and m_{p2} is described by a coupling coefficient denoted by

$$C_{p1,p2} = Gm_{p1}m_{p2}K(r_{p1}, r_{p2}), \tag{1}$$

where the symmetric kernel that has units of inverse length is

$$K(r_{\rm p1},r_{\rm p2}) = \frac{r_{\rm p1}r_{\rm p2}}{4\pi} \int_0^{2\pi} \frac{\cos\phi \, d\phi}{(r_{\rm p1}^2 + r_{\rm p2}^2 - 2r_{\rm p1}r_{\rm p2}\cos\phi)^{3/2}},\tag{2}$$

where r_{p1} and r_{p2} are distances of each planet to the initial centre of the mass of the binary. The simplified analytic form of the kernel is

$$K(r_{p1}, r_{p2}) = \frac{\left(\mathbf{r}_{1}^{2} + \mathbf{r}_{2}^{2}\right) E_{2}\left(\frac{4\mathbf{r}_{1}\mathbf{r}_{2}}{(\mathbf{r}_{1} + \mathbf{r}_{2})^{2}}\right) - (\mathbf{r}_{1} - \mathbf{r}_{2})^{2} E_{J}\left(\frac{4\mathbf{r}_{1}\mathbf{r}_{2}}{(\mathbf{r}_{1} + \mathbf{r}_{2})^{2}}\right)}{2\pi(\mathbf{r}_{1} - \mathbf{r}_{2})^{2}(\mathbf{r}_{1} + \mathbf{r}_{2})},\tag{3}$$

where E_2 is the complete elliptic integral of the second kind and E_1 is the complete elliptic integral of the first kind.

The nodal precession frequency of a single planet on a nearly coplanar orbit about a circular orbit binary is approximately given by

$$\omega_{\rm c}(r) = \frac{3}{4} \frac{M_1 M_2}{M_{\rm b}^2} \Omega_{\rm b} \left(\frac{a_{\rm b}}{r}\right)^{7/2},\tag{4}$$

where a_b is the semi-major axis of the binary which has components of mass M_1 , M_2 with total mass $M_b = M_1 + M_2$, and Ω_b is the the binary orbital frequency. The single-planet nodal precession frequency associated with each slightly inclined planet is

$$\omega_{\rm pl} = \omega_{\rm c}(r_{\rm pl}),\tag{5}$$

$$\omega_{p2} = \omega_{c}(r_{p2}). \tag{6}$$

The evolution equations for planet tilts $\ell_{p1}(t)$ and $\ell_{p2}(t)$ are given by

$$i\omega J_{p1}\ell_{p1x} = C_{p1,p2}(\ell_{p1y} - \ell_{p2y}) + \tau_x \omega_{p1} J_{p1}\ell_{p1y},\tag{7}$$

$$i\omega J_{p1}\ell_{p1y} = C_{p1,p2}(\ell_{p2x} - \ell_{p1x}) + \tau_y \omega_{p1} J_{p1}\ell_{p1x}, \tag{8}$$

$$i\omega J_{p2}\ell_{p2x} = C_{p1,p2}(\ell_{p2y} - \ell_{p1y}) + \tau_x \omega_{p2} J_{p2}\ell_{p2y},\tag{9}$$

$$i\omega J_{p2}\ell_{p2y} = C_{p1,p2}(\ell_{p1x} - \ell_{p2x}) + \tau_y \omega_{p2} J_{p2}\ell_{p2x},\tag{10}$$

where the angular momenta of the planets that orbit at radii r_{p1} and r_{p2} are (approximately) given by $J_{p1} = m_{p1}r_{p1}^2\Omega_k(r_{p1})$ and $J_{p2} = m_{p2}r_{p2}^2\Omega_k(r_{p2})$, respectively, for Keplerian orbital frequency around the binary $\Omega_k(r) = \sqrt{GM_b/r^3}$. Moreover, τ_x and τ_y are related to the secular torque on both planets due to the binary with the eccentricity e_b . We apply torque equations 2.16-2.18 in Farago & Laskar (2010) to the nearly coplanar case and obtain

$$\tau_{\mathbf{x}} = (1 - e_{\mathbf{b}}^2) \tag{11}$$

and

$$\tau_{\rm V} = -(1 + 4e_{\rm h}^2). \tag{12}$$

We solve these equations analytically in Mathematica. First, we normalise $\ell_{p1x} = 1$ so that Equations (7) - (10) are solved for ℓ_{p1y} , ℓ_{p2x} , ℓ_{p2y} , and ω in terms of $C_{p1,p2}$, J_{p1} , J_{p2} , and e_b . The solution provides four eigenmodes and eigenfrequencies. Second, we impose the initial conditions to determine the weights of the modes that are applied to derive the unique solution. Each mode is represented as a column in a

4x4 matrix \mathcal{M} in the form of the modal solutions for $(\ell_{p1x}, \ell_{p1y}, \ell_{p2x}, \ell_{p2y})^T$, where T represents the transpose operator that transforms the row vector into a column vector. The weights w_j for mode number j = 1, 2, 3, 4 are represented in column vector \boldsymbol{w} that is computed by

$$\boldsymbol{w} = \mathcal{M}^{-1}\ell_0,\tag{13}$$

where ℓ_0 is the column vector that contains the known initial tilts $(\ell_{p1x}, \ell_{p1y}, \ell_{p2x}, \ell_{p2y})^T$. The weight column vector \boldsymbol{w} is determined analytically through the matrix inversion. The full solution for the tilts in time is then given by

$$\ell(t) = \text{Re}[\mathcal{M}w(t)],\tag{14}$$

where $\ell(t)$ is the solution column vector $(\ell_{p1x}(t), \ell_{p1y}(t), \ell_{p2x}(t), \ell_{p2y}(t))^T$ and w(t) is the column vector $(w_1 \exp(i\omega_1 t), ..., w_4 \exp(i\omega_4 t))^T$ with subscripts denoting the mode number.

In evaluating the results, we calculate each planet's inclination in the small angle approximations with respect to the initial binary orbital plane as

$$i_{\rm pj}(t) = \sqrt{\ell_{\rm pix}^2(t) + \ell_{\rm pjy}^2(t)} i_0, \tag{15}$$

where j = 1, 2 and i_0 is the initial tilt value. We determine the longitude of ascending node of each planet as

$$\phi_{\rm pj}(t) = \tan^{-1}\left(\frac{-\ell_{\rm pjx}(t)}{\ell_{\rm piy}(t)}\right),\tag{16}$$

where j = 1, 2. We determine the relative inclination between the two planets that begin at a common inclination i_0 as

$$\Delta i_{p}(t) = \sqrt{(\ell_{p1x}(t) - \ell_{p2x}(t))^{2} + (\ell_{p1y}(t) - \ell_{p2y}(t))^{2}} i_{0}. \tag{17}$$

In Section 4 we show some analytic results for the nearly coplanar case and compare them to numerical four-body simulations.

3 FOUR-BODY SIMULATIONS OF CIRCUMBINARY PLANET ORBITS THAT ARE NEARLY COPLANAR WITH THE BINARY

To study the orbital dynamics of two massive bodies orbiting around a binary system, we make use of the *n*-body simulation code, REBOUND and apply the WHFAST integrator. This is a second order symplectic Wisdom-Holman integrator with 11th order symplectic correctors (Rein & Tamayo 2015). The equations of motion for the four bodies are solved in the inertial frame with the origin at the centre of mass of the four-body system. We consider an equal mass binary.

The initial conditions for the two planets are those of Keplerian orbits about a point mass equal to the binary mass. Both of planets have the same mass $m_{\rm p1}=m_{\rm p2}=0.001~M_{\rm b}$. Their orbits are defined by six orbital elements: the semi-major axes $a_{\rm p1}$ and $a_{\rm p2}$, inclinations $i_{\rm p1}$ and $i_{\rm p2}$ relative to the binary orbital plane, eccentricities $e_{\rm p1}$ and $e_{\rm p2}$, longitudes of the ascending node $\phi_{\rm p1}$ and $\phi_{\rm p2}$, arguments of periapsis $\omega_{\rm p1}$ and $\omega_{\rm p2}$, and true anomalies $\nu_{\rm p1}$ and $\nu_{\rm p2}$. The orbits of the two planets are initially circular so that $e_{\rm p1}=e_{\rm p2}=0$ and initially $\omega_{\rm p1}=\omega_{\rm p2}=0$ and $\nu_{\rm p1}=\nu_{\rm p2}=0$. We choose $\phi_{\rm p1}=\phi_{\rm p2}=90^\circ$ initially in our suites of simulations. Table 1 shows the initial values of $e_{\rm b}$, $a_{\rm p1}$, $a_{\rm p2}$, i_0 that we apply. The binary orbit is not fixed in these simulations. The binary can evolve due to the gravity of the massive third body (p1) and fourth body (p2). For comparison to the analytic solutions, we determine the inclination of each planet j by

$$i_{\rm pj}(t) = \arccos\left(\ell_{\rm pjz}(t)\right) \tag{18}$$

and use Equation (16) for the longitude of the ascending node of each planet in simulations. In the next section we discuss the results of these four body simulations with low inclination orbits and compare them with results from the analytic model of Section 2.

4 RESULTS FOR CIRCUMBINARY PLANET ORBITS THAT ARE NEARLY COPLANAR WITH THE BINARY

4.1 Circular orbit binaries with two nearly coplanar planets with respect to the binary

4.1.1 Fiducial model

To first understand the interaction between two circumbinary planets, we consider a fiducial model (model A0) in which the binary has eccentricity $e_b = 0$. The inner planet is at semi-major axis $a_{p1} = 10 a_b$ and the outer planet is at $a_{p2} = 14.5 a_b$. The two planets have the same initial inclination $i_p = i_0$. Figure 1 shows the time evolution of i_p (upper panels), ϕ_p (middle panels) and the phase plots of the relative tilt between two planets as a function of their nodal phase difference (lower panels). The left panels show the analytic model while the middle and right panels show the numerical models with $i_0 = 1^\circ$ and $i_0 = 10^\circ$, respectively.

The blue lines in Figure 1 represent the inner planet while the yellow lines represent the outer planet. During the tilt oscillations, the inclination of the inner planet i_{p1} initially drops to $0.05i_0$ while the inclination of the outer planet i_{p2} increases to $1.35i_0$. The interaction between the two planets also affects the nodal precession angle ϕ_p , as shown in the middle row. Without the inner planet, the outer planet would precess more slowly than the inner planet because it is farther away from the binary. However, the analytic solution (left) and the low inclination simulation (middle) show the two planets locked to each other and evolving on the same average precession timescale due to the planet-planet interactions. This kind of behaviour can be explained by the lower panels which show the phase of the relative tilt between two

Table 1. Parameters of the simulations. Column 1 is the name of the simulation. Column 2 is the initial eccentricity of the binary. Column 3 is the initial semi-major axis of the inner planet. Column 4 is the the initial semi-major axis of the outer planet. Column 5 is the initial inclination of both planets relative to the binary orbit that is taken to be the same for both planets. Column 6 is the simulation end time.

Model	e_{b}	a_{p1} (a_b)	a_{p2} (a_b)	i_0 (deg)	Simulation time $(10^6 \times T_b)$
A0	0.0	10	14.5	1, 10	5
B0	0.0	10	19.0	1, 10	5
A1	0.2	10	14.5	1, 10	5
A2	0.5	10	14.5	1, 10	5
A3	0.8	10	14.5	1, 10	5
C1	0.0	5	9.5	1, 10	1
C2	0.0	20	29.0	1, 10	10
T1	0.8	11.4	17.0	-	0.2
T2	0.8	12	16.02	-	0.2
T3	0.8	12	21.18	-	0.2
H1	0.5	10.0	18.0	80	4
H2	0.5	10.0	18.0	90	4

planets as a function of their nodal phase difference. As the phase angles of two planets are coupled together by their mutual gravitational interaction, the nodal phase difference is limited in range and oscillates about zero. The two planets are then mutually librating.

Comparing the analytic model (left) with numerical model with $i_0 = 1^{\circ}$ (middle), we see that there is good agreement. In the four body simulation, the interaction between the binary and the planets results in the precession of the angular momentum and eccentricity vectors of the binary. The binary precession in turn affects the orbital evolution of the planets. This effect is small and not included in the analytic model of Section 2.

However, in comparing to the numerical model with $i_0 = 10^{\circ}$ (right), we find the oscillation timescale of the higher inclination simulation is slightly longer than the other two models. In the phase plots, the precession rates of the inner planet and the outer planet are different in the simulation with $i_0 = 10^{\circ}$ as the two planets are not locked to each other. Thus, in the lower-right panel, the nodal phase difference varies from 0 to 180°. The two planets are then mutually circulating.

4.1.2 Effect of the planet separation

The strength of the interaction between the two planets decreases with increasing separation between them. Figure 2 shows a simulation with the same parameters as model A0, except that a_{p2} is larger at 19 a_b . The orbital separation between the two planets is two times larger than model A0. In this case, the analytic model (left column) is in good agreement with the numerical simulations at $i_0 = 1^{\circ}$ (middle column), although we can see some differences in the upper panels due to the precession of the angular momentum vector of binary. The upper panels show that the inclination of the inner planet, i_{p1} , only drops to 0.75 i_0 while the inclination of the outer planet, i_{p2} , increases up to 1.3 i_0 during the tilt oscillations. The nodal phase angle of the outer planet, ϕ_{p2} (shown in the middle row panels) has a longer precession timescale than the inner planet, ϕ_{p1} , since the planets are not locked to each other, even though two planets have tilt oscillations. The lower panels show that the system undergoes circulation in all models.

4.1.3 Effect of the semi-major axis of the planets

We now consider how the semi-major axes of the inner planet a_{p1} and the outer planet a_{p2} affect the evolution of the two planets. We first consider the two planets being closer to the binary and then the two planets being farther away than in our fiducial model A0.

Figure 3 shows the evolution of model C1 which has the same parameters as the fiducial model A0, except that both planets are closer to the binary with $a_{p1} = 5 a_b$ and $a_{p2} = 9.5 a_b$. The upper panels show that there are still tilt oscillations, but i_{p2} only increases up to $1.02 i_0$, while i_{p1} only decreases to $0.95 i_0$ even though the separation between two planets is similar to model A0. Comparing with the simulations in middle and right panels, we see that all of them have similar maximum and minimum amplitudes. The tilt oscillation period is much shorter than model A0 because the planets are closer to the binary. The precession rate of the angular momentum vector of the binary is faster than in model A0. and so wave packets can be seen in simulation panels. The lower panels show that the nodal phase angles of the two planets are not locked to each other so the system undergoes circulation for both the analytic and numerical models.

Figure 4 shows the evolution of model C2 which has the same parameters as model A0 except the planets are both farther away from the binary with $a_{\rm p1} = 20.0\,a_{\rm b}$ and $a_{\rm p2} = 29\,a_{\rm b}$. Again, the analytic model and the numerical simulations are very similar. In addition to the longer tilt oscillation period than model A0, the system has a longer precession timescale of the angular momentum vector of the binary due to the larger separation between the binary and planets. Thus, the effect of the precession of the angular momentum of the binary is not so obvious within only $100000\,T_{\rm b}$. The inclinations of the two planets initially oscillate away from each other and $i_{\rm p2}$ increases to $1.2\,i_{\rm 0}$ while

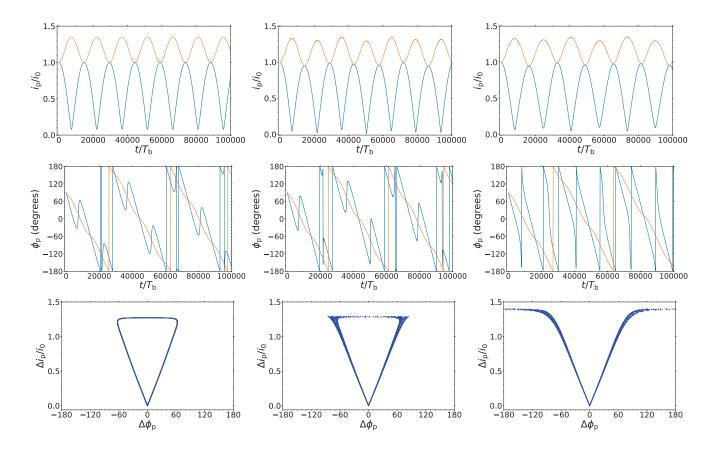


Figure 1. Model A0. Time evolution of two circumbinary planets that orbit around the binary with the parameters described in Table 1 (model A0). Left panels: analytic model, middle and right panels: numerical simulations with $i_0 = 1^{\circ}$ (middle) and $i_0 = 10^{\circ}$ (right). The blue lines represent the inner planet and the yellow lines represent the outer planet. The upper panels show the planet inclinations relative to the binary orbital plane, the middle panels show the nodal phase angles of the planets, and the lower panels show the relative tilt between two planets as a function of their nodal phase angle difference.

 i_{p1} drops to 0.7 i_0 . In the lower panel, unlike model B0, the two planets are locked to each other in the same average nodal phase angle and the system undergoes libration.

Because the stronger effect of the binary in Model C1 causes the planets to precess more rapidly at different frequencies, they unable to precess together due to their mutual gravitational interaction. Because the weaker effect of the binary in Model C2 causes the planets to precess more slowly, they are able to precess together.

4.2 Eccentric orbit binaries with two nearly coplanar planets with respect to the binary

We now consider how the binary eccentricity, e_b , affects the planet-planet interactions. Even in the case of a single planet, the eccentric binary orbit leads to tilt oscillations of the planet because it produces a nonaxisymmetric secular potential (Farago & Laskar 2010; Smallwood et al. 2019).

Figure 5 shows model A1 that has the same parameters as the fiducial model A0, except that the binary eccentricity is $e_b = 0.2$. The analytic results agree well with the numerical models. The maximum inclination of the outer planets is about $1.45\,i_0$ while the minimum inclination of the inner planet is $0.03\,i_0$ during the oscillations. The two planets are locked to each other in the analytic model and are often locked in the simulation with $i_0 = 1^\circ$. They are not locked to each other in the simulation with $i_0 = 10^\circ$. Thus, the analytic model and the simulation with $i_0 = 1^\circ$ typically undergo libration and the simulation with $i_0 = 10^\circ$ undergoes circulation.

Figure 6 shows model A2 that has the same parameters as model A0 except the binary eccentricity is $e_b = 0.5$. The planet-binary tilt oscillations are stronger than in model A1. The inclination of the inner planet, i_{p1} , increases up to $2i_0$ while the inclination of the outer planet, i_{p2} , decreases to less than 0.1 during the oscillations. The analytic model generally undergoes circulation, while the simulation with $i_0 = 1^\circ$ always undergoes circulation. All three models are quite similar but evolve on different timescales. The effect of the higher binary eccentricity than in model A1 is to cause the planets to unlock and circulate.

Figure 7 shows model A3 that has the same parameters as model A0 except an even higher binary eccentricity of $e_b = 0.8$. In the upper panels, we see that the planet-binary tilt oscillations dominate the system. The inner planet inclination i_{p1} increases up to $3.2 i_0$ while the outer

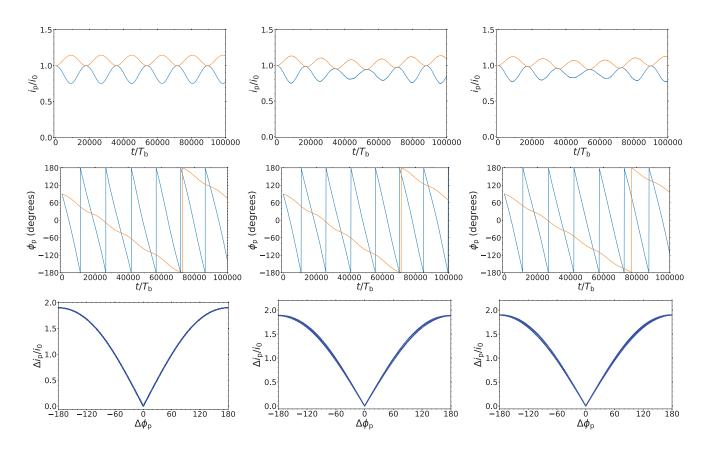


Figure 2. Model B0. Same as Model A0 in Figure 1 except $a_{p2} = 19.0 a_b$.

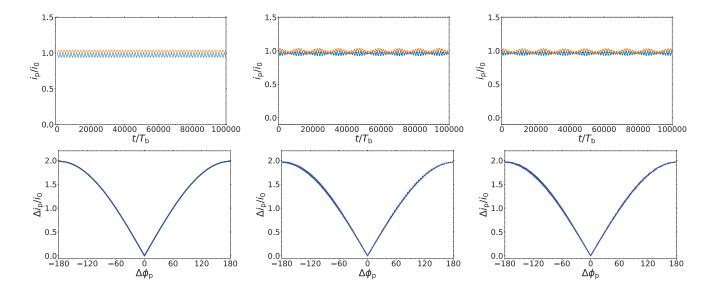


Figure 3. Model C1. Same as Model A0 in Figure 1 except $a_{p1} = 5.0a_b$ and $a_{p2} = 9.5$ a_b

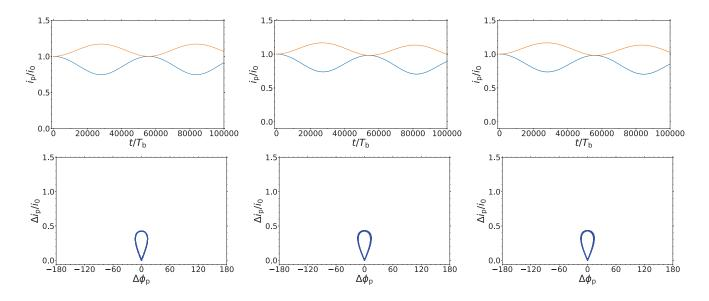


Figure 4. Model C2. Same as Model A0 in Figure 1 except $a_{p1} = 20.0 \ a_b$ and $a_{p2} = 24.5 \ a_b$

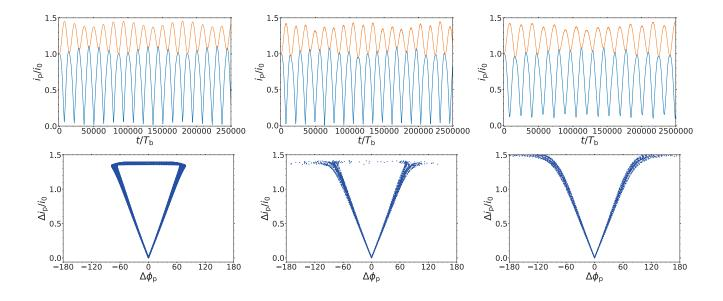


Figure 5. Model A1. Same as Model A0 in Figure 1 except $e_b = 0.2$.

planet inclination i_{p2} decreases to less than $0.1 i_0$ during the oscillations. For the higher initial tilt simulation with $i_0 = 10^\circ$, the inclination of the inner planet, i_{p1} , even increases up to $4.0 i_0$ (upper right panel). The two planets are locked and unlocked in the nodal phase angle over time, the system undergoes both circulation and libration in the lower panels and the simulation with $i_0 = 10^\circ$ has a larger variation than the other two models.

5 CRITICAL SEMI-MAJOR AXIS FOR LIBRATION/CIRCULATION

We consider planets that are nearly coplanar with respect to the binary. We investigate the conditions under which the planets undergo mutual libration, in which the difference in the longitudes of ascending node is limited to be less than 360°, and mutual circulation, in which the difference in the longitudes of ascending node reaches 360°. As the separation between two planets increases, the interaction between two circumbinary planets changes from libration to circulation with respect to each other. However, there is a range of radii for which the system undergoes both circulation and libration before it becomes completely circulating, as seen in Figure 7. To better understand the transition

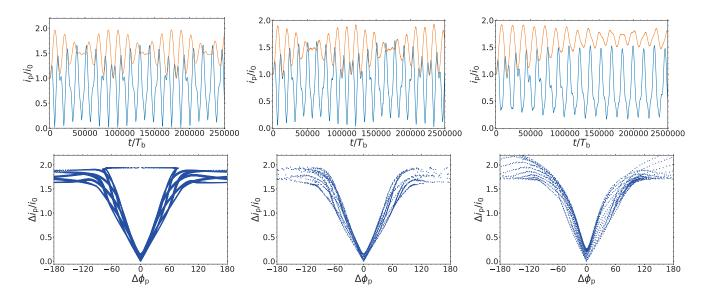


Figure 6. Model A2. Same as Model A0 in Figure 1 except $e_b = 0.5$.

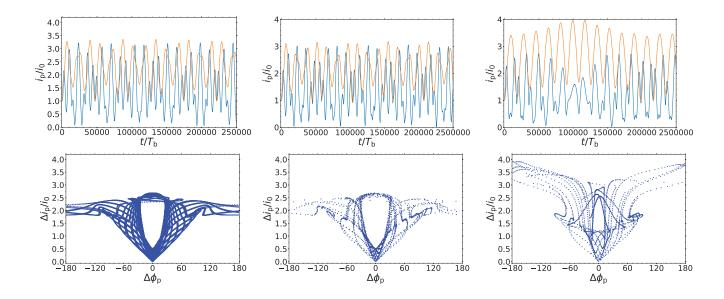


Figure 7. Model A3. Same as Model A0 in Figure 1 except $e_b = 0.8$.

between these two behaviours with different e_b , in Figure 8, we plot the critical semi-major axes of the outer planet as a function of the semi-major axis of the inner planet. We consider three different binary eccentricities $e_b = 0.2$ (upper-left), 0.5 (upper-right) and 0.8 (lower) with different initial semi-major axes of the inner planet ranging from $7 a_b$ to $15 a_b$ with an interval of $0.5 a_b$. The blue dots represent the critical semi-major axes of the outer planet beyond which the two planets are able to undergo libration. Between the blue and red dots, the system is always librating. Between the red and green dots, the system is both circulating and librating. Above the green dots, the system is always circulating. The size of the region where the system is both circulating and librating increases with increasing binary eccentricity.

We explain these results for planet orbits that are nearly coplanar with respect to the binary orbital plane in terms of the analytic model. For a circular orbit binary, there is a sharp transition from mutual libration to circulation. That this, there are no intermediate orbits that show properties of both libration and circulation. The tilt oscillations in the circular orbit binary case are simple. The oscillations are due to planet-planet interactions only, since the secular potential of the binary is axisymmetric and cannot drive a tilt change. The tilt of each planet depends only on the nodal phase difference between the planets. The tilts are therefore periodic with the same frequency for both planets, as seen in Figures 1 to 4. An intermediate orbit that involves both libration and circulation is not periodic and so cannot occur around a circular orbit binary.

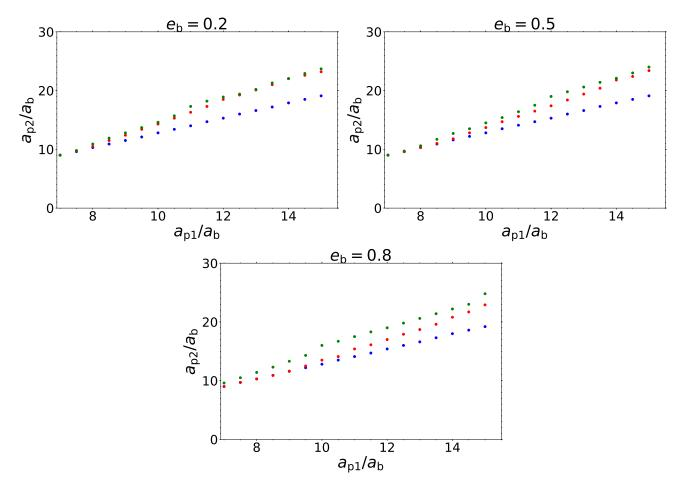


Figure 8. Critical semi-major axes of the outer planet for the different orbit types around binary systems with e_b = 0.2 (upper-left), 0.5 (upper-right) and 0.8 (lower). Between the blue and red dots, the system undergoes libration. Between the red and green dots the system undergoes both libration and circulation. Above the green dots the system is completely circulating. The system has a_{p1} ranging from 7 to 15 a_b with interval 0.5 a_b . The two planets have $i_0 = 1^{\circ}$.

An eccentric orbit binary provides a nonaxisymmetric secular potential. As a result, the eccentric orbit binary causes additional tilt frequencies to be present. In general, four different tilt frequencies, involving two independent frequencies, occur in the analytic secular model for an eccentric orbit binary. (The other two frequencies differ in sign from these frequencies.) As a result, complex nonperiodic orbits generally arise that allow for the existence of these intermediate orbits that undergo a combination of libration and circulation, as we find in Figure 7. Based on this argument, we would expect the range of parameters over which these intermediate orbits exist to increase with binary eccentricity, as we find in Figure 8.

SECULAR NODAL RESONANCE BETWEEN TWO PLANETS

When we solve Equations (7) - (10) analytically, the solution includes four eigenmodes and hence has four values for the eigenfrequency ω . Of these four eigenfrequencies, there are two positive values that we denote with ω_1 and ω_2 . (The other two values are $-\omega_1$ and $-\omega_2$.) A secular resonance occurs when the ratio ω_1/ω_2 is simple integer ratio. When the system is in resonance, the complex pattern in the phase diagram repeats itself exactly. This phenomenon can be seen in systems undergoing libration, as well as systems undergoing circulation, and cases that display both behaviours.

Figure 9 shows some examples of systems that are in resonance based on the analytic model. In the left panels we show an example where the planets display both circulation and libration in the resonance. The two planets are at semi-major axes of 11.4 and 17.0 ab with $i_p = 1^\circ$ and $e_b = 0.8$. With these parameters, the ratio $\omega_1/\omega_2 = 4$ in the analytic solution. In the upper panel, the inclinations of the inner and outer planets display complex but exactly periodic oscillations. In the lower panel, the phase diagram shows that this system undergoes both libration and circulation. Moreover, unlike other plots that show both libration and circulation, the plot for the resonance case displays a complex but orderly pattern.

In the middle panels of Figure 9, we show an example of a system that is in resonance and librating. The two planets are at semi-major axes of 12.0 and 16.02 a_b with $i_0 = 1^\circ$ and the same binary eccentricity $e_b = 0.8$. For this case, the ratio $\omega_1/\omega_2 = 5$ in the analytic solution. The two planets are locked to each other in nodal phase angle during the tilt oscillations, while i_p/i_0 for both planets are always above 1.

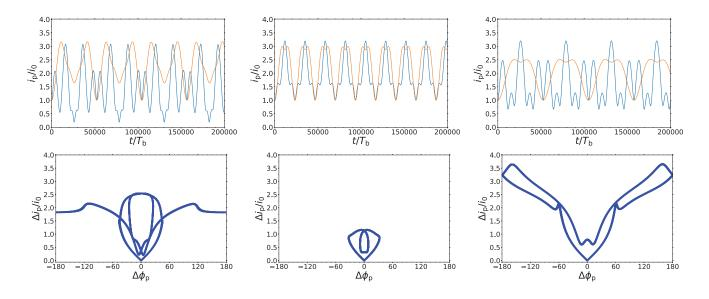


Figure 9. Analytic models for planets that are in secular resonance: T1 (left), T2 (middle) and T3 (lower). Time evolution of planet inclinations (upper panels) and the relative tilt between two planets as a function of their nodal phase angle difference (lower panels).

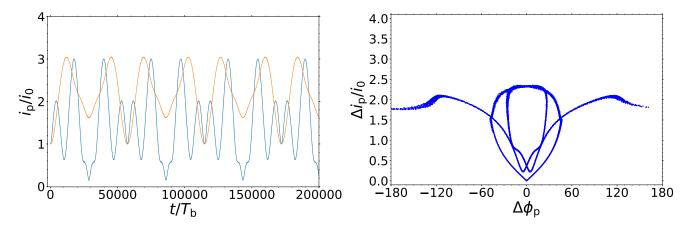


Figure 10. Numerical model of planets that are in resonance: same as model T1 except $a_{p1} = 12a_b$ and $a_{p2} = 18a_b$.

In the lower panel, unlike other plots of libration which we showed above have an inverted triangle. The libration resonance displays a big oscillation and a small oscillation in each period.

In the right panels of Figure 9 we show an example of a system that is in resonance and circulating, model T3. The system has the same ratio $\omega_1/\omega_2 = 5$ as model T2 shown in the middle panels. The model parameters are the same as model T2, except that the semi-major axis of the outer planet is $a_{\rm p2} = 21.18\,a_{\rm b}$. The lower-right panel is unlike any of the plots of circulation about a circular orbit binary that involve simple V-shapes.

Numerical simulations also show resonances, but for somewhat different parameters than predicted by the analytic model. In Figure 10, we plot a resonance case based on numerical simulations that is nearly identical to the model T1 in Figure 9, but involves somewhat different planet orbital radii of $a_{\rm p1}=12a_{\rm b}$ and $a_{\rm p2}=18a_{\rm b}$. It displays the same resonance behaviour as the analytic results, although the period is longer than the analytic results. The phase plots of $\Delta i/i_0$ as a function of $\Delta \phi_{\rm p}$ are nearly identical. We attempted to reproduce the resonances for models T2 and T3 using numerical simulations but we were unable to find these cases, since we do not have an efficient algorithm for finding them. However, we believe they exist.

7 SECULAR EVOLUTION OF NEARLY POLAR CIRCUMBINARY PLANETS

In this section we consider the evolution of a circumbinary planetary system in which two planets are initially mutually coplanar, but on nearly polar orbits with respect to the binary. Eccentric binaries are more likely to host circmbinary discs that are highly misaligned with

respect to the binary (e.g., Czekala et al. 2019). We expect that should be also true for circumbinary planets. We investigate the evolution of two circumbinary planets in a binary system with $e_b = 0.5$ using an analytic secular model and numerical simulations. For a single planet orbiting a binary, there is a stationary inclination for which the binary and the planet precess together with a constant relative tilt (Farago & Laskar 2010; Martin & Lubow 2019). The stationary planet tilt angle with respect to the binary orbital plane is 90° if the planet angular momentum is very small compared to the binary angular momentum. Otherwise the stationary tilt is reduced. This situation is unlike the nearly coplanar case, where the stationary tilt is always zero, independent of the planet angular momentum. Consequently, there is a basic difference in the behaviour of the orbital evolution of a planet in a nearly polar state versus in a nearly coplanar state.

An analytic treatment of the evolution of two nearly polar circumbinary planets requires consideration of their stationary configuration, as well as oscillations away from that configuration. In a linear model for the nearly polar planets case, we must account for the change in the stationary tilt angle away from 90°. When the initial planet tilts differ from the stationary tilts, the planet orbits undergo tilt oscillations.

The equations are analysed in a frame that precesses with the binary such that the *x*-direction remains along the instantaneous direction of the binary eccentricity and the *z*-direction remains along the binary angular momentum. The binary precession is due to its gravitational interaction with the two planets. This precessing frame has the Cartesian axes $(e_b, \ell_b \times e_b, \ell_b)$, where ℓ_b is binary tilt vector that is the unit vector that is parallel to the binary angular momentum, J_b . In this precessing frame, we have that $\ell_b = (0, 0, 1)$ at all times.

Denoting the planet tilt vector for planet j as ℓ_{pj} , we calculate the inclination of its orbital plane relative to the orbital plane of the binary with

$$i_{\rm pj} = \cos^{-1}(\ell_{\rm b} \cdot \ell_{\rm pj}). \tag{19}$$

The longitude of ascending node of the planet j in a frame relative to the instantaneous angular momentum and eccentricity vectors of the binary is

$$\Phi_{pj} = \tan^{-1} \left(\frac{-\ell_{pj} \cdot e_b}{\ell_{pj} \cdot (\ell_b \times e_b)} \right). \tag{20}$$

Equations (19) and (20) reduce to the same the corresponding expressions as Equations (18) and (16) respectively in the nearly coplanar case if the precession of the binary is ignored so that ℓ_b is along the *z*-direction in the inertial frame.

We determine equations for the planet tilts $(\ell_{p1x},\ell_{p1y},\ell_{p1z})$ in the frame that is precessing with the binary. We assume that $\ell_{p1x} \simeq \ell_{p2x} \simeq \pm 1$ for both planets and that $|\ell_{p1y}|, |\ell_{p2z}|, |\ell_{p2z}| \ll 1$. The tilt evolution equations that are linearized in $\ell_{p1y}, \ell_{p1z}, \ell_{p2y}, \ell_{p2z}$ are

$$s J_{\rm pl} \frac{d\ell_{\rm ply}}{dt} = C_{\rm pl,p2} (\ell_{\rm plz} - \ell_{\rm p2z}) + \tau_{\rm y} \omega_{\rm pl} \ell_{\rm plz} J_{\rm pl} + 3 \sqrt{1 - e_{\rm b}^2} (\omega_{\rm pl} \gamma_{\rm pl} + \omega_{\rm p2} \gamma_{\rm p2}) J_{\rm pl}, \tag{21}$$

$$s J_{\rm pl} \frac{d\ell_{\rm plz}}{dt} = C_{\rm pl,p2} (\ell_{\rm p2y} - \ell_{\rm ply}) + \tau_{\rm z} \omega_{\rm pl} \ell_{\rm ply} J_{\rm pl}, \tag{22}$$

$$s J_{\rm p2} \frac{d\ell_{\rm p2y}}{dt} = C_{\rm p1,p2} (\ell_{\rm p2z} - \ell_{\rm p1z}) + \tau_{\rm y} \omega_{\rm p2} \ell_{\rm p2z} J_{\rm p2} + 3 \sqrt{1 - e_{\rm b}^2} \left(\omega_{\rm p1} \gamma_{\rm p1} + \omega_{\rm p1} \gamma_{\rm p2} \right) J_{\rm p2}, \tag{23}$$

$$s J_{p2} \frac{d\ell_{p1z}}{dt} = C_{p1,p2}(\ell_{p1y} - \ell_{p2y}) + \tau_z \omega_{p2} \ell_{p2y} J_{p2}, \tag{24}$$

$$s\frac{de_{\rm b}}{dt} = 5e_{\rm b}\sqrt{1 - e_{\rm b}^2}\left(\omega_{\rm pl}\gamma_{\rm pl}\ell_{\rm ply} + \omega_{\rm pl}\gamma_{\rm p2}\ell_{\rm p2y},\right) \tag{25}$$

where $s = \text{sgn}(\ell_{p1x}) = \text{sgn}(\ell_{p2x})$, $C_{p1,p2}$ is the planet-planet interaction coefficient that is defined by Equation (1), ω_{p1} and ω_{p2} are defined in Equations (5) and (6), respectively, and the binary torque coefficient τ_y is given by Equation (12) and

$$\tau_z = 5e_b^2, \tag{26}$$

and

$$\gamma_{\rm pl} = \frac{\sqrt{1 - e_{\rm b}^2 J_{\rm pl}}}{J_{\rm b}},\tag{27}$$

$$\gamma_{p2} = \frac{\sqrt{1 - e_b^2} J_{p2}}{J_b},\tag{28}$$

where J_b is the angular momentum of the binary. The final terms on the RHSs of Equations (21) and (23) are due to the precession of the orbit of the binary caused by its interaction with the planets.

We now assume that $\gamma_{p1}, \gamma_{p2} \ll 1$ and are of the same order as the y and z tilt component magnitudes $|\ell_{p1y}|, |\ell_{p1z}|, |\ell_{p2y}|, |\ell_{p2z}|$. To linear order, we then have that from Equation (25) that

$$\frac{de_{\rm b}}{dt} = 0 \tag{29}$$

and therefore regard e_b as a constant and solve Equations (21) -(24).

Notice that Equations (21) - (24) contain terms that are linear in the tilt components, as well as terms that are independent of the tilt components. To satisfy these equations, we write the solution in the form

$$\ell_{\text{ply}}(t) = \ell_{\text{plys}} + \ell_{\text{plyv}}(t),\tag{30}$$

where ℓ_{plys} is independent of time and represents the stationary part of the solution and $\ell_{\text{plyv}}(t) = \text{Re}[\ell_{\text{plyv}} \exp(i\omega t)]$ represents the time-dependent part of the solution. The other components of the tilt vectors are decomposed in a similar way.

7.1 Stationary inclinations of two nearly polar circumbinary planets

We determine the stationary solutions to Equations (21) - (24) by using a solution of the form of Equation (30). The LHSs of Equations (21) - (24) are zero. From Equations (22) and (24), it then follows that the *y*-components of the stationary tilt vectors are zero. That is,

$$\ell_{\text{plys}} = \ell_{\text{p2ys}} = 0. \tag{31}$$

From Equations (21) and (23), it then follows that the z-components of the stationary tilt vectors are given by

$$\ell_{\text{plzs}} = \frac{3\sqrt{1 - e_{\text{b}}^2 \left[(1 + 4e_{\text{b}}^2)\omega_{\text{p2}}J_{\text{p1}}J_{\text{p2}} - C_{\text{p1,p2}}(J_{\text{p1}} + J_{\text{p2}}) \right] (\omega_{\text{p1}}\gamma_{\text{p1}} + \omega_{\text{p2}}\gamma_{\text{p2}})}{(1 + 4e_{\text{b}}^2)\left[(1 + 4e_{\text{b}}^2)\omega_{\text{p1}}\omega_{\text{p2}}J_{\text{p1}}J_{\text{p2}} - C_{\text{p1,p2}}(\omega_{\text{p1}}J_{\text{p1}} + \omega_{\text{p2}}J_{\text{p2}}) \right]}$$
(32)

and

$$\ell_{\text{p2zs}} = \frac{3\sqrt{1 - e_b^2} \left[(1 + 4e_b^2)\omega_{\text{p1}}J_{\text{p1}}J_{\text{p2}} - C_{\text{p1,p2}}(J_{\text{p1}} + J_{\text{p2}}) \right] (\omega_{\text{p1}}\gamma_{\text{p1}} + \omega_{\text{p2}}\gamma_{\text{p2}})}{(1 + 4e_b^2) \left[(1 + 4e_b^2)\omega_{\text{p1}}\omega_{\text{p2}}J_{\text{p1}}J_{\text{p2}} - C_{\text{p1,p2}}(\omega_{\text{p1}}J_{\text{p1}} + \omega_{\text{p2}}J_{\text{p2}}) \right]}.$$
(33)

Combining Equations (31) - (33), we have that the stationary orbit inclinations are given by

$$i_{\text{pls}} = \arccos\left(\ell_{\text{plzs}}\right) \tag{34}$$

$$i_{p2s} = \arccos\left(\ell_{p2zs}\right),\tag{35}$$

with ℓ_{p1zs} and ℓ_{p2zs} given by Equations (32) and (33), respectively.

Equations (32) and (33) for the stationary tilt components ℓ_{plzs} and ℓ_{p2zs} contain the factor $(\omega_{\text{p1}}\gamma_{\text{p1}} + \omega_{\text{p2}}\gamma_{\text{p2}})$. This factor appears in the terms of Equations (21) and (23) that occur because of the precession of binary due to the gravitational effects of the planets. This factor is zero if the planets are massless in which case $\ell_{\text{p1zs}} = \ell_{\text{p2zs}} = 0$. From Equations (34) and (35), it follows that the stationary planet inclinations are perpendicular to the orbital plane of the binary, as occurs for test particles (Farago & Laskar 2010). In the case that $J_b \gg J_{\text{p1}} > 0$ and $J_{\text{p2}} = 0$, Equations (34) and (35) reduce to equation 19 of Martin & Lubow (2019) for the stationary tilt of a low angular momentum single planet (planet 1) that orbits a binary.

In Figure 11, we plot the analytic stationary solutions given by Equations (34) and (35) for the inner and the outer planets (green and yellow lines) in a binary system with $e_b = 0.5$. We fixed the inner planet semi-major axis to $10 \ a_b$ while the semi-major axis of the outer planet ranges from $11a_b$ to $20a_b$. There is a resonance at $a_{p2} = 14.2a_b$ where the denominators vanish in Equations (32) and (33). Near this value, we see in the plot that the stationary tilt changes rapidly.

In addition, we determine the stationary inclinations by means of four body simulations (the blue and red dots) to compare with analytic solutions. To determine the stationary inclinations in the four body simulations, we first run a simulation with the initial values of i_{p1s} and i_{p2s} calculated from the analytic models. Since ℓ_{p1} and ℓ_{p2} precess about their stationary inclinations in the simulation, we can find the maximum and minimum inclination i_p at $\Phi_p = 0$ (see Figure 12). We then determine the mean value of the maximum and minimum of i_p for each planet and use these values as the initial conditions for the next simulation. We iterate on the initial conditions in this way four times and after this we find that both planets are very close to stationary. The results for the inner planet in blue dots are consistent with the green line. The results for the outer planet in red dots lie slightly above the yellow line.

We consider a sequence of models in which the planet mass for both planets changes by the same scale factor S. To lowest order in $0 \le S \ll 1$, the difference in stationary tilts is given by

$$\ell_{\text{p2zs}} - \ell_{\text{p1zs}} = \frac{3\sqrt{1 - e_b^2}(\omega_{\text{p1}} - \omega_{\text{p2}})(\omega_{\text{p1}}\gamma_{\text{p1}} + \omega_{\text{p2}}\gamma_{\text{p2}})}}{(1 + 4e_b^2)\omega_{\text{p1}}\omega_{\text{p2}}} S. \tag{36}$$

For S=0 both planet orbits are aligned, as expected since they both have stationary tilt angles of 90° . But as the planet masses increase, they become misaligned in a stationary configuration due to the planet interactions with the binary, even though their mutual gravitational interaction increases.

7.2 Tilt oscillations of two nearly polar circumbinary planets

We determine the equations for the time-dependent contributions to Equation (30) using Equations (21) - (24) in a similar manner as the coplanar case with Equations (7) - (10) and obtain

$$i\omega \, s \, J_{\rm pl} \ell_{\rm plyv} = C_{\rm pl,p2} (\ell_{\rm plzv} - \ell_{\rm p2zv}) + \tau_{\rm y} \omega_{\rm pl} \ell_{\rm plzv} J_{\rm pl},$$
 (37)

$$i\omega s J_{pl}\ell_{plzv} = C_{pl,p2}(\ell_{p2vv} - \ell_{plvv}) + \tau_z \omega_{pl}\ell_{plvv}J_{pl},$$
 (38)

$$i\omega s J_{p2}\ell_{p2yv} = C_{p1,p2}(\ell_{p2xv} - \ell_{p1zv}) + \tau_{\nu}\omega_{p2}\ell_{p2zv}J_{p2},$$
 (39)

$$i\omega s J_{p2}\ell_{plzv} = C_{pl,p2}(\ell_{plvv} - \ell_{p2vv}) + \tau_z \omega_{p2}\ell_{p2vv}J_{p2},$$
 (40)

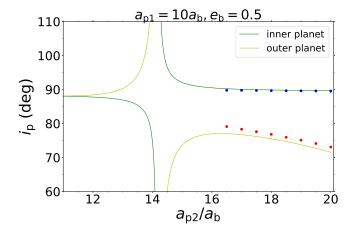


Figure 11. Stationary inclinations of the inner and outer planet in the binary system with $e_b = 0.5$. We fix $a_{p1} = 10a_b$ and vary a_{p2} from 11 to 20 a_b . Green and yellow lines are the analytic solutions of the inner and outer planet given respectively given by Equations (34) and (35). The blue dots and red dots are numerical determinations of the stationary inclinations by means of simulation results.

where again $s = \text{sgn}(\ell_{p1x}) = \text{sgn}(\ell_{p2x})$ and ω is the oscillation frequency and τ_z are given by Equations (12) and (26), respectively. As in the coplanar case, we solve these equations using normal modes subject to the initial conditions.

To understand the tilt oscillations between two planets that are highly inclined with respect to the binary, we consider in model H1 two planets with initial inclination 80° , semi-major axes $10~a_{\rm b}$ and $18~a_{\rm b}$ around a binary with eccentricity $e_{\rm b}=0.5$. According to the previous subsection, we know that the stationary inclination of the inner planet is 89.7° and the stationary inclination of the outer planet is 76.8° . Figure 12 shows the $i_{\rm p}\sin\Phi_{\rm p}-i_{\rm p}\cos\Phi_{\rm p}$ phase plane of the inner planet (left panel) and the outer planet (right panel) that have the same properties as model H1 but with initial inclination ranging from 10° to 100° . The different colours represent different types of orbits. The green lines represent prograde circulating orbits, the red lines represent polar librating orbits with initial inclination $i_{\rm p} > i_{\rm s}$ and the purple lines represent polar librating orbits with initial inclination $i_{\rm p} > i_{\rm s}$. The stationary inclination for the inner planet, $i_{\rm s}$, is close to 90° in the left panel, while the stationary inclination for the outer planet is between 70° and 80° in the right panel. These plots are consistent with the stationary inclinations shown in Figure 11. The fact that the lines are bold and somewhat irregular is likely due to the effects of planet-planet interactions.

The left panel of Figure 13 shows the time evolution of the planet inclinations i_{p1} and i_{p2} for model H1 in which the planets begin at an inclination of 80°. The blue and yellow solid lines correspond to the inner and outer planets, respectively, and the red and black dash-dotted lines are the analytic solutions of the inner and the outer planets, respectively. The polar libration period of the inner planet (blue solid line) is about 10000 T_b and its inclination i_{p1} oscillates from 80° to 98°. On the other hand, the polar libration period of the outer planet is about 150000 T_b and its inclination i_{p2} decreases from 80° to 73°. Furthermore, like Models A1, A2 and A3, the two lines display two behaviours in the time evolution. The small peaks with a period of about 10000 T_b shown in the solid yellow line indicate the tilt oscillations due to the polar libration of the inner planet, while the long term behaviour in the blue line is slightly affected by the tilt oscillation of the outer planet.

The right panel of Figure 13 shows the time evolution of the planet inclinations for model H2 with the two planets initially at an inclination of 90°. Because they begin at an inclination that is very close to the stationary inclination of the inner planet, the amplitude of the polar libration is much smaller than that in model H1. Thus, its effect on the oscillation of the outer planet is not evident in the solid yellow line. However, the outer planet is much farther from its stationary inclination and so the amplitude of the polar libration is much larger than that in model H1. Nevertheless, the long term behaviour of the inner planet (blue line) shows a small effect at the period of the outer planet.

The analytical and numerical results agree well for the inner planet in model H1 (red dashed-dotted line and blue solid line) over the entire time range considered. There is good agreement for the inner planet in model H2 until a time of about 70000 T_b . Beyond that time the oscillation periods differ and the oscillation centres differ, while the oscillation amplitudes are similar. There are large deviations between the analytical results and the numerical results for the outer planet over long timescales. The analytic and numerical results for the outer planet in model H1 (black dashed-dotted line and yellow solid line) agree well until a time of about 50000 T_b . We have investigated the possible origin of this discrepancy. The analytic model assumes that the relative tilt between the planets is small in calculating the planet-planet interaction term and that the planet inclination is close to a polar configuration in the planet-binary interaction term. These assumptions likely break down after some evolution of these planets from their initially mutually coplanar and nearly polar states. This effect is stronger on the outer planet because it is more affected by the companion planet than the binary and deviates more from the polar configuration. The inner planet on the other hand is more dominated by the effects of the binary. It also remains closer to being polar with the binary. In the right panel of Figure 13, the deviation between the analytic and the numerical results can be seen after about 20000 T_b . Again, the discrepancy may be due to a breakdown of the assumptions in the analytic model.

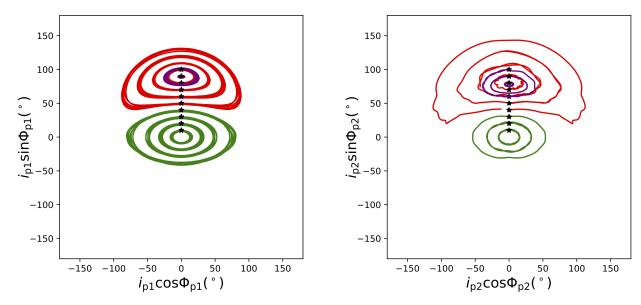


Figure 12. The $i_p \cos \Phi_p - i_p \sin \Phi_p$ phase plane of models similar to H1 for orbits with various initial inclinations ranging from 10° to 100° with 10° interval. The left (right) panel is for the inner (outer) planet. Green lines are prograde circulating orbits, red lines are polar librating orbits with initial inclination $i_p < i_s$ and purple lines are polar librating orbits with initial inclination $i_p > i_s$. The initial positions are shown by the black stars.

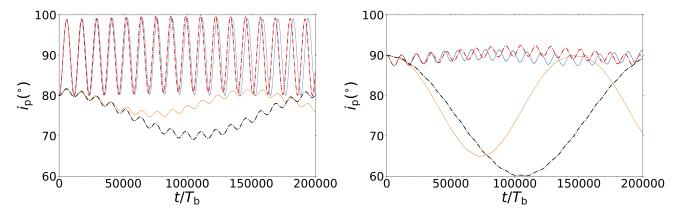


Figure 13. Time evolution of the planet inclinations i_p for Model H1 in which the planets have initial inclination of 80° (left panel) and H2 in which the planets have an initial inclination of 90° (right panel). The solid lines represent the numerical simulation results of the inner planet (blue) and the outer planet (yellow). The dash-dotted lines represent the analytical results of the inner planet (red) and the outer planet (black).

8 DISCUSSION AND CONCLUSIONS

We have investigated the orbital dynamics of circumbinary planetary systems with two planets that are on inclined orbits around a circular or eccentric orbit binary. We considered planet orbits that are initially circular and coplanar to each other, but misaligned with respect to the binary orbital plane. We examined cases of small initial planet orbit misalignments with respect to the binary orbital plane, as well as large initial planet orbit misalignments (almost polar) with respect to the binary orbital plane. The joint effects of planet-planet interactions and binary-planet interactions can result in complex planet tilt oscillations. We used analytic models and numerical simulations to explore the effects changing the values of the planet semi-major axes, binary eccentricity, and initial inclination.

In the case that the planet orbital planes are nearly aligned with the orbital plane of a circular orbit binary, the secular tilt oscillations are driven only by planet-planet interactions. The circular orbit binary does not drive secular tilt oscillations. The tilt oscillation frequency is the same for both planets and the tilt oscillations are periodic (see Figures 1 to 4). In such cases, the two planets undergo mutual libration if they are close together and circulation they are if far apart with an abrupt transition at a critical separation. There are no orbits that are sometimes librating and sometimes circulating.

Around an eccentric orbit binary, the secular tilt oscillations are driven by binary-planet interactions, as well as planet-planet interactions. An eccentric orbit binary results in an additional planet tilt frequency. Due to this additional frequency, the planet tilt oscillations are generally

not periodic (see Figures 5 to 7), since the sum of periodic functions is not generally periodic. The transition from mutual planet libration to circulation is not sharp and there is a range of separations for which the planet orbits are neither purely librating nor purely circulating. Instead, such orbits are sometimes librating and sometimes circulating (see Figure 7). The range of planet separations over which both librating and circulating orbits occur increases with binary eccentricity (see Figure 8). In addition, at certain separations, there are resonances for which the tilt oscillations are less complicated and periodic (see Figure 9). Such resonances occur when the ratio of the contributing tilt frequencies is an integer.

In the case that the planets are nearly coplanar with respect to the binary plane, the only stationary (nonoscillatory) tilt configuration occurs when the planet orbital planes are aligned with the binary orbital plane. For planets that are highly misaligned with respect to an eccentric orbit binary, there are stationary tilt configurations in a frame that precesses with the binary that are generalisations of polar configurations for the single planet case (Figure 12). The companion planet can lead to a large change in the tilts required for the stationary configuration to tilts that are substantially less than 90° (see Figure 11). In the limit of small planet masses, the level of misalignment between planet orbits in a stationary polar configuration increases with planet mass, even though their level of mutual interaction increases. The reason is that the planet interactions with the binary cause the planet stationary tilt angles to change differently. Tilt oscillations occur for initial departures from the stationary configuration. Since the stationary tilts for the two polar planets generally differ, planets that begin in a mutually coplanar polar configuration generally undergo tilt oscillations (see Figure 13).

The analytic model provides physical insight and confirmation of the numerical results. The analytic model for the nearly coplanar case generally agrees well with the numerical simulations for small initial planet inclination $i_0 = 1^{\circ}$ (e.g., Figures 1 to 4). The agreement is somewhat less good for larger inclinations of $i_0 = 10^{\circ}$, as is expected since the analytic model assumes the tilts are small. The analytic model for the polar stationary angles agrees well with simulations (Figure 11). But the agreement for the tilt oscillations breaks down after a significant tilt change occurs (see Figure 13). This breakdown is likely a consequence of the high level of misalignment between the outer planet and the polar state and the level of misalignment between the planets.

Orbital stability is an important issue for multi-planet circumbinary systems. The stability of a single, coplanar, close-in circumbinary planet for different binary parameters has been investigated by previous work (Holman & Wiegert 1999; Popova & Shevchenko 2016). In Chen et al. (2020), we extended their work for different values of the planet inclination and found that the the planet's orbital stability is affected by the planet orbital inclination, as well as planet semi-major axis, binary mass ratio, binary eccentricity, and planet mass. However, planet-planet interactions can additionally destabilise the planet's orbit and may easily eject a planet from multi-planet systems both around single or binary stars (Davies et al. 2014). Resonances between two CBPs result in orbital migration and instability (Sutherland & Kratter 2019). Simulations of pre-main sequence binary systems that undergo tidal and magnetic breaking effects suggest that multi-planet circumbinary systems often eject a close-in circumbinary planet (Fleming et al. 2018). In addition, a circumbinary planet may be ejected from the system during its inward migration due to interaction with a circumbinary disc (Kley & Haghighipour 2014, 2015).

We considered a single value for the planet mass in this paper. The mass of the planet affects the range of separations over which the effects analysed in this paper operate. For example, for lower mass planets the critical separation for the transition from libration to circulation is expected to decrease due to the reduction in the strength of planet-planet interactions. Furthermore, the stationary tilt angles for planets should get closer to 90° for reduced planet masses. For higher planet angular momentum values, the binary orbit will undergo stronger orbital element variations (Chen et al. 2019). However, we expect the planet orbital transitions to often operate in a qualitatively similar manner to what we find in this paper.

There are other effects we have not considered. If the outer planet is massive enough, it could trigger evection resonance when the apsidal precession frequency of the inner planet matches the orbital frequency of the outer planet. It results in inward migration and eccentricity excitation of the inner planet and it may cause a collision with the binary or ejection from the system (Xu & Lai 2016). Also, if two planets are located far from the binary and the relative inclinations of planets are high, they may undergo Kozai-Lidov oscillations because the binary can be considered to an point mass (Kozai 1962; Lidov 1962). During Kozai-Lidov oscillations, the eccentricity of the inner planet could be excited to very high values, resulting in a close encounter of the inner planet with the central binary. Consequently, the inner planet may be flung out to a larger radius or collide with the binary.

Several binary systems have been found with highly misaligned circumbinary discs. KH 15D is a young binary system which consists of a misaligned circumbinary disc (3 ~ 15°) that was found using spectroscopic and photometric data (Chiang & Murray-Clay 2004; Poon et al. 2020). GW Ori is a triple star system that includes a misaligned circumtriple disc. With ALMA observations, three dust rings which have different mutual inclinations (> 10°) to the stars have been identified (Bi et al. 2020; Kraus et al. 2020). An initially misaligned disc that is not at a stationary inclination around an eccentric orbit binary undergoes tilt oscillations, even if it is evolving towards coplanarity (Smallwood et al. 2019), and may evolve towards a more misaligned (polar) configuration with respect to the binary, such as in HD98800 (Kennedy et al. 2019). Planets formed in such discs will be on misaligned orbits with respect to the binary orbital plane. Because two circumbinary planets in the same system have different stationary inclinations, they may evolve to different tilts even if they were coplanar to each other initially. Therefore, we expect multi-planet circumbinary systems discovered in the future will display diverse orbital configurations.

As discussed in the Introduction, the Kepler and TESS missions have detected circumbinary planets and more will likely be found. It may be possible to find highly inclined circumbinary planets with TESS and other missions using eclipse timing variations of the binary (ETVs) (Zhang & Fabrycky 2019). Moreover, the PLATO mission will monitor nearly 1,000,000 stars to search transits and new circumbinary planets will likely be found (Rauer et al. 2014). The mutual inclinations of high mass circumbinary planets and binaries may be determined by the Gaia mission (Sahlmann et al. 2015). Such results will be a key component for understanding planet-planet and planet-binary oscillations.

ACKNOWLEDGEMENTS

Computer support was provided by UNLV's National Supercomputing Center. C.C. acknowledges support from a UNLV graduate assistantship. We acknowledge support from NASA through grants 80NSSC21K0395 and 80NSSC19K0443. Simulations in this paper made use of the REBOUND code which can be downloaded freely athttp://github.com/hannorein/rebound.

DATA AVAILABILITY

The data underlying this article will be shared on reasonable request to the corresponding author.

REFERENCES

```
Aly H., Dehnen W., Nixon C., King A., 2015, MNRAS, 449, 65
Aly H., Lodato G., Cazzoletti P., 2018, MNRAS, 480, 4738
Andrade-Ines E., Robutel P., 2018, Celestial Mechanics and Dynamical Astronomy, 130
Bate M. R., 2018, MNRAS, 475, 5618
Bate M. R., Bonnell I. A., Bromm V., 2003, MNRAS, 339, 577
Bennett D. P., et al., 2016, AJ, 152, 125
Bi J., et al., 2020, ApJ, 895, L18
Brinch C., Jørgensen J. K., Hogerheijde M. R., Nelson R. P., Gressel O., 2016, ApJ, 830, L16
Capelo H. L., Herbst W., Leggett S. K., Hamilton C. M., Johnson J. A., 2012, ApJ, 757, L18
Chen C., Franchini A., Lubow S. H., Martin R. G., 2019, Monthly Notices of the Royal Astronomical Society, 490, 5634
Chen C., Lubow S. H., Martin R. G., 2020, Monthly Notices of the Royal Astronomical Society
Chiang E. I., Murray-Clay R. A., 2004, ApJ, 607, 913
Clarke C. J., Pringle J. E., 1993, MNRAS, 261, 190
Cuello N., et al., 2019, MNRAS, 483, 4114
Czekala I., Chiang E., Andrews S. M., Jensen E. L. N., Torres G., Wilner D. J., Stassun K. G., Macintosh B., 2019, The Astrophysical Journal, 883, 22
Davies M. B., Adams F. C., Armitage P., Chambers J., Ford E., Morbidelli A., Raymond S. N., Veras D., 2014, in Beuther H., Klessen R. S., Dullemond C. P.,
    Henning T., eds, Protostars and Planets VI. p. 787 (arXiv:1311.6816), doi:10.2458/azu_uapress_9780816531240-ch034
Doolin S., Blundell K. M., 2011, MNRAS, 418, 2656
Doyle L. R., Carter J. A., Fabrycky D. C., Slawson R. W., Howell S. B., Winn J. N., Orosz J. A., et al. 2011, Science, 333, 1602
Facchini S., Lodato G., Price D. J., 2013, MNRAS, 433, 2142
Farago F., Laskar J., 2010, MNRAS, 401, 1189
Fleming D. P., Barnes R., Graham D. E., Luger R., Quinn T. R., 2018, ApJ, 858, 86
Foucart F., Lai D., 2013, ApJ, 764, 106
Holman M. J., Wiegert P. A., 1999, AJ, 117, 621
Kennedy G. M., et al., 2012, MNRAS, 421, 2264
Kennedy G. M., et al., 2019, Nature Astronomy, 3, 278
King A. R., Livio M., Lubow S. H., Pringle J. E., 2013, MNRAS, 431, 2655
Kley W., Haghighipour N., 2014, A&A, 564, A72
Kley W., Haghighipour N., 2015, A&A, 581, A20
Kostov V. B., McCullough P. R., Hinse T. C., Tsvetanov Z. I., Hébrard G., Díaz R. F., Deleuil M., Valenti J. A., 2013, ApJ, 770, 52
Kostov V. B., et al., 2014, ApJ, 784, 14
Kostov V. B., et al., 2016, ApJ, 827, 86
Kostov V. B., et al., 2020, AJ, 159, 253
Kozai Y., 1962, AJ, 67, 591
Kraus S., et al., 2020, Science, 369, 1233
Kunovac Hodžić V., et al., 2020, arXiv e-prints, p. arXiv:2007.05514
Larwood J. D., Papaloizou J. C. B., 1997, MNRAS, 285, 288
Larwood J. D., Nelson R. P., Papaloizou J. C. B., Terquem C., 1996, MNRAS, 282, 597
Li G., Holman M. J., Tao M., 2016, ApJ, 831, 96
Lidov M. L., 1962, Planet. Space Sci., 9, 719
Lodato G., Facchini S., 2013, MNRAS, 433, 2157
Lubow S. H., Martin R. G., 2016, ApJ, 817, 30
Lubow S. H., Martin R. G., 2018, MNRAS, 473, 3733
Lubow S. H., Ogilvie G. I., 2000, ApJ, 538, 326
Lubow S. H., Ogilvie G. I., 2001, ApJ, 560, 997
Luhn J. K., Penny M. T., Gaudi B. S., 2016, ApJ, 827, 61
Ma C.-T., Gong Y.-X., Wu X.-M., Ji J., 2020, MNRAS, 493, 1907
Martin R. G., Lubow S. H., 2017, ApJ, 835, L28
Martin R. G., Lubow S. H., 2018, MNRAS, 479, 1297
Martin R. G., Lubow S. H., 2019, MNRAS, 490, 1332
Marzari F., Thébault P., Scholl H., 2008, ApJ, 681, 1599
Moriwaki K., Nakagawa Y., 2004, The Astrophysical Journal, 609, 1065
```

Naoz S., Li G., Zanardi M., de Elía G. C., Di Sisto R. P., 2017, AJ, 154, 18

```
Nealon R., Cuello N., Alexander R., 2020, MNRAS, 491, 4108
Nixon C. J., 2012, MNRAS, 423, 2597
Nixon C. J., Cossins P. J., King A. R., Pringle J. E., 2011, MNRAS, 412, 1591
Orosz J. A., et al., 2012a, Science, 337, 1511
Orosz J. A., et al., 2012b, ApJ, 758, 87
Papaloizou J. C. B., Lin D. N. C., 1995, ApJ, 438, 841
Papaloizou J. C. B., Terquem C., 1995, MNRAS, 274, 987
Poon M., Zanazzi J. J., Zhu W., 2020, arXiv e-prints, p. arXiv:2009.14204
Popova E. A., Shevchenko I. I., 2016, Astronomy Letters, 42, 260
Raghavan D., et al., 2010, ApJS, 190, 1
Rauer H., et al., 2014, Experimental Astronomy, 38, 249
Rein H., Tamayo D., 2015, MNRAS, 452, 376
Sahlmann J., Triaud A. H. M. J., Martin D. V., 2015, MNRAS, 447, 287
Smallwood J. L., Lubow S. H., Franchini A., Martin R. G., 2019, MNRAS, 486, 2919
Smallwood J. L., Franchini A., Chen C., Becerril E., Lubow S. H., Yang C.-C., Martin R. G., 2020, MNRAS, 494, 487
Socia Q. J., et al., 2020, AJ, 159, 94
Sutherland A. P., Fabrycky D. C., 2016, ApJ, 818, 6
Sutherland A. P., Kratter K. M., 2019, Monthly Notices of the Royal Astronomical Society, 487, 3288
Swayne M. I., Maxted P. F. L., Kunovac Hodžić V., Triaud A. H. M. J., 2020, arXiv e-prints, p. arXiv:2007.04653
Verrier P. E., Evans N. W., 2009, MNRAS, 394, 1721
Vinson B. R., Chiang E., 2018, MNRAS, 474, 4855
Welsh W. F., et al., 2012, Nature, 481, 475
Welsh W. F., et al., 2015, ApJ, 809, 26
Windemuth D., Agol E., Carter J., Ford E. B., Haghighipour N., Orosz J. A., Welsh W. F., 2019, MNRAS, 490, 1313
Winn J. N., Holman M. J., Johnson J. A., Stanek K. Z., Garnavich P. M., 2004, ApJ, 603, L45
Xu W., Lai D., 2016, MNRAS, 459, 2925
Zanazzi J. J., Lai D., 2018, MNRAS, 473, 603
Zhang Z., Fabrycky D. C., 2019, ApJ, 879, 92
de Elía G. C., Zanardi M., Dugaro A., Naoz S., 2019, Astronomy & Astrophysics, 627, A17
```

This paper has been typeset from a TEX/LATEX file prepared by the author.