Is Speech Emotion Recognition Language-Independent? Analysis of English and Bangla Languages using Language-Independent Vocal Features

Fardin Saad*, Hasan Mahmud[†], Md. Alamin Shaheen[‡], Md. Kamrul Hasan[§], Paresha Farastu[¶]

Abstract—A language agnostic approach to recognizing emotions from speech remains an incomplete and challenging task. In this paper, we used Bangla and English languages to assess whether distinguishing emotions from speech is independent of language. The following emotions were categorized for this study: happiness, anger, neutral, sadness, disgust, and fear. We employed three Emotional Speech Sets, of which the first two were developed by native Bengali speakers in Bangla and English languages separately. The third was the Toronto Emotional Speech Set (TESS), which was developed by native English speakers from Canada. We carefully selected language-independent prosodic features, adopted a Support Vector Machine (SVM) model, and conducted three experiments to carry out our proposition. In the first experiment, we measured the performance of the three speech sets individually. This was followed by the second experiment, where we recorded the classification rate by combining the speech sets. Finally, in the third experiment we measured the recognition rate by training and testing the model with different speech sets. Although this study reveals that Speech Emotion Recognition (SER) is mostly language-independent, there is some disparity while recognizing emotional states like disgust and fear in these two languages. Moreover, our investigations inferred that non-native speakers convey emotions through speech, much like expressing themselves in their native tongue.

Index Terms—Emotional Speech Set, Language-independent features, native/non-native speakers, prosodic features, Speech Emotion Recognition, Support Vector Machine (SVM)

1 INTRODUCTION

H UMANS have been intuitively using speech as the most natural and preferred means of communication. Speech signals are mostly non-stationary processes with multiple components that may vary in time and frequency. Since these signals occur naturally, they are erratic in nature [1]. Speech signals carry a lot of information and also convey the emotional status of an individual. An emotional speech expresses the patterns of rhythm and intonation, often referred to as prosody in a language [2], [3].

The prosodic cues in speech signals can be divided into non-speech segments. These cues evolve with the culture and language of a community over a lapse of time [4]. Besides this, expressing different emotions depends largely on the vocal features of the speakers, gender, age, speaker's background and culture, etc. [2], [5], [6]. Hence, there may be particularly definitive factors that influence speech emotion recognition [7]. Due to these multifarious factors, emotion recognition from speech still remains an arduous task [8].

Speech emotion recognition (SER) systems are useful in several applications such as e-learning, where the emotional

attributes of the pupils can be identified to regulate the teaching style of the tutors [9], [10]. Rapid commercialization of speech emotion recognition can be seen in employee mood identification [11], interactive games [12], call centers [13] to decipher customer queries and complaints, psychiatric aids, among others.

Speech Emotion Recognition (SER) directs the identification of emotional states of a person from their speech [14]. It enables the system to measure the acoustic cues from speech as a standard for emotion recognition [15]. The existence of such cues led the path for researching the most comprehensive features that contribute greatly to emotion recognition. Pell et al. [16] emphasized the significance of vocal features for emotion recognition from speech.

Feature extraction and selection from speech impart great importance in successfully identifying emotional states. However, selecting a large number of features breeds various complexities, which eventually results in classification error [3], [4]. On the other hand, the influence of language makes speech emotion recognition ambiguous. Languages can differ in many ways with regards to their grammatical and morphological properties [4]. The variations in dialects of a language can occur due to the usage of words, accents, or how people arrange their speech. This can be credited to certain social factors, culture, or geographical distance [17]. So it becomes essential for us to work with vocal features which are independent of the nuances of language. Therefore in this study, we aim to explore if speech emotion recognition is independent of language by

F. Saad*, H. Mahmud[†] and M. Hasan[§] are associated with the Systems and Software lab (SSL), in the Department of Computer Science and Engineering (CSE), Islamic University of Technology (IUT), Gazipur, Dhaka, Bangladesh.

M. Shaheen[‡] is a Software Engineer working in IdeaScale, Dhaka, Bangladesh.

[•] P. Farastu[¶] is working as a Product Manager in Grameenphone Ltd., Dhaka, Bangladesh.

Email: fardinsaad@iut-dhaka.edu

selecting language-independent vocal features.

From previous research, we found that prosodic features [18] such as fundamental frequency or pitch related features containing pitch mean, pitch median, pitch standard deviation, and energy-related features like intensity carry a lot of emotional information [19], [20]. In contrast, the spectral features such as MFCC related features depend on phonemes, and thus the style of an utterance [20]. Therefore, it can be inferred that spectral features are languagedependent [20] features, whereas prosodic features are language-independent [18], [19].

Schull et al. [21] implemented wrapper-based search along with the dynamic base contour to develop a feature set from intensity, pitch, formants, and MFCCs. The best emotion recognition rate has been accomplished using MFCC features with SVM. Rajoo et al. [7] used MFCCs, formants, energy, and fundamental frequency or pitch as acoustics cues for speech emotion recognition. To deduce the salient set of vocal features, Kostoulas et al. [22] and Anagnostopoulos et al. [23] employed a subset of correlated features. Despite improving the emotion classification rate, these features are not language-independent.

Thus in order to construct a Speech Emotion Recognition system, it is vital to select prosodic features such as fundamental frequency or pitch and energy-related features, as well as selecting a classifier which is independent of these features. Noroozi et al. [4] presented a system for achieving a set of language-independent features. They made the observation that pitch, and energy-related features were language independent when they adopted a Support Vector Machine (SVM) classifier. While exploring languageindependent features via feature selection, Shaukat et al. [19] discerned that fundamental frequency or pitch, formants, intensity or energy, harmonicity, loudness, duration, etc. were language-independent features. They achieved a higher performance rate when they used SVM for their classification method. Lieke et al. [24] used 3 prosodic cues onto speech by Spanish learners of Dutch to judge whether it improves native Dutch speaker's perception of accentedness and comprehensibility. Bhatti et al. [18] used 17 prosodic features, which included pitch mean, pitch median, pitch standard deviation, etc., as language-independent features for identifying emotional states from speech.

In this study, we use English and Bangla languages and three emotional speech sets for evaluating the independency of language in Speech Emotion Recognition. The Toronto Emotional Speech Set (TESS) [25] is used for the English Language, and the Bangla and English Speech set is developed by native Bengali speakers in accordance with the TESS [26]. The development process is thoroughly discussed in Section 2. Following this in Section 3 and Section 3.1 we construct and analyze a feature set respectively by carefully selecting language-independent features such as pitch mean, pitch median, pitch standard deviation and intensity [1], [4], [18]–[20], followed by adopting a Support Vector Machine Classifier (SVM) [27] for recognizing emotional states in Section 4. Additionally, we employed traditional classifiers for SER, such as HMM(Hidden Markov Model), GMM (Gaussian Mixture Model), Artificial Neural Networks (ANN), and k-Nearest Neighbour (kNN) [3]. However, the emotion recognition rate for these classifiers was

recorded to be lower than SVM. Since our objective is not to increase the performance of our SER system rather to analyse the nuances in Bangla and English languages, we only selected SVM for conducting our research. We used six emotional states such as happy, angry, neutral, sad, disgust, and fear [1], [2], [7], [20] for our speech emotion recognition system. Finally, investigating the language independence of Speech Emotion Recognition is carried out in Section 5 and its scope and future possibilities are discussed in Section 6.

2 EMOTIONAL SPEECH SET ACQUISITION AND DEVELOPMENT

There are no Emotional Speech Corpora for Bangla Language. As such, for the purpose of our experiments we developed a Bangla and English Emotional Speech Set [Fig: 1] in accordance with the Toronto Emotional Speech Set (TESS) [25]. This was done with the assistance of eleven speakers, seven males and four females, who are currently studying in an esteemed International University in Bangladesh and are fluent in both Bangla and English languages.

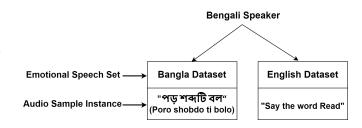


Fig. 1. Construction of Bangla and English Datasets by Bengali Native Speakers

We identified six emotional states: happy, angry, neutral, sad, disgust, and fear for our speech corpora. These are the most common emotional states used in Speech Emotion Recognition [2], [4], [7], [20], [26]. Pertaining to the dataset development technique of TESS, the eleven speakers were asked to elicit emotional speech in which the emotions are simulated. It took approximately 30-40 hours to record each emotional state. During the recording sessions, 5-6 hours were alloted for practicing and calibrating the speaker's portrayal of each emotion. For recording each emotion, at least one male and one female were used to record the audio samples.

| English Sample: | Say the word Read |
|--|--|
| Bangla Sample: | Poro shobdo ti bolo |
| Verbatim translation: (Mapping words from Bangla to English) | Poro shobdo ti bolo Read the word Say |

Fig. 2. Verbatim translation of Bangla words to English words

Each audio sample was recorded within 1-2 sec. Each sample contained the phrase "Say the Word ..." which was followed by a monosyllabic noun [25], [26]. For instance, it

can be observed in Fig: 1 that a phrase used in the dataset was "Say the word Read". The words were selected based on the existing speech intelligibility, the Northwestern University Auditory Test-Number 6 (NU-6) [28]. For developing the Bangla dataset, the phrase was translated to Bangla, and it read as "Poro shobdo ti bolo" [Fig: 1], which translates to "Say the word Read" in English. For comprehensive understanding, Bangla words used in the Bangla speech sample are mapped to their corresponding English words in Fig: 2. It can be discerned from Fig: 2 that the verbatim translation of Bangla words such as "Poro", "shobdo ti", and "bolo" to its English words are "Read", "the word", and "Say". In this manner, the Bangla and English Emotional Speech Sets were developed.

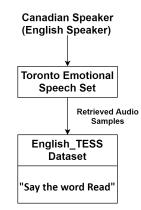


Fig. 3. English_TESS Dataset formed from the existing Toronto Emotional Speech Set (TESS)

Although the Auditory Test-Number 6 (NU-6) housed 200 words [26] we carefully selected 50 words whose Bangla translation would adhere to the lexical and semantic properties of speech intelligibility. Therefore, each emotion consists of 50 audio speech samples. Thus, for the two datasets, we have a total of 50 speech samples x 6 emotions x 2 datasets = 600 audio samples; 300 for each dataset (English and Bangla). These were created by the eleven Bengali speakers who are fluent in both English and Bangla.

On the other hand, the Toronto Emotional Speech Set was developed by two Canadian actors, of whom one was younger (26 years of age) and the other was older (64 years of age) [26] [Fig: 3]. Besides this, the Toronto Emotional Speech Set (TESS) contains a total of 2800 audio samples (200 NU-6 words x 7 emotions x 2 actors) [26]. However, as established earlier, in order to maintain speech intelligibility for Bangla and English languages, the same 50 audio samples from TESS were retrieved for the six emotions, and another dataset named English_TESS was formed [Fig: 3]. Therefore, for our experiments, three datasets are assembled, which will be addressed as English, Bangla, and English_TESS as shown in Fig: 1 and Fig: 3.

3 FEATURE EXTRACTION AND SELECTION

Features dictate the performance of a Speech Emotion Recognition system, and identifying emotional states require various features [7]. For the expression of emotions, speech features contribute in particular ways [29]. But the most salient features can improve the performance of a model exponentially. The causation of misclassification and overlaps are due to inadequate and ineffective choices of features [30].

The vocal features were extracted using signal processing techniques implemented in the Praat software [31]. This process is briefly elaborated on in the following section. For this study, we used language-independent prosodic features: pitch median, pitch mean, pitch standard deviation, and intensity.

- Pitch or fundamental frequency [32], [33] is frequently deployed in Speech Emotion Recognition Systems [3], [4], [7], [34], [35]. It represents the vibration frequency of the vocal cords during sound production.
- Pitch-related features such as pitch mean and pitch median are widely used in SER systems [1], [18], [20] and are regarded as language-independent features [4], [18]–[20].
- Pitch standard deviation is another prosodic feature which carries vital emotional information [18], [20] and is used as one of the acoustic feature [18], [36].
- Energy or intensity refers to the loudness of sound. This feature is also used quite frequently in SER systems [37], [38]. It is deemed to be a languageindependent prosodic feature [4], [19].

3.1 Speech Normalization and Feature Analysis using Praat Software

The salient prosodic feature extraction and audio recordings were accomplished through the open-source software package known as Praat developed by the University of Amsterdam [31]. Recordings of the audio samples were



(a) Bangla Dataset Audio Sample for the phrase "Poro shobdo ti bolo"

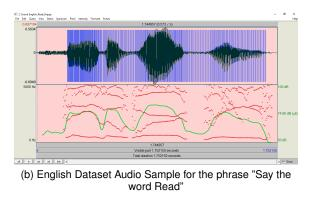


TABLE 1 Experiment 1: Classification Rate of Individual Speech Set

| Emotional Speech Set | Recognition Rate(%) | Emotion Performance(%) | | | | | | | |
|----------------------|----------------------|------------------------|-------|---------|------|---------|------|--|--|
| Enotional Speech Set | Recognition Rate(70) | Нарру | Anger | Neutral | Sad | Disgust | Fear | | |
| Bangla | 88.3 | 90 | 100 | 90 | 90 | 90 | 70 | | |
| English | 85 | 70 | 80 | 100 | 100 | 80 | 80 | | |
| English_TESS | 93.3 | 90 | 90 | 100 | 90 | 90 | 100 | | |
| Overall Performance | 88.87 | 83.3 | 90 | 96.7 | 93.3 | 86.7 | 83.3 | | |

scrupulously done in a quiet room in an attempt to reduce background noise. Besides that, a high-quality microphone was used, and the

sampling rate was set to 44 kHz, which is 44100 samples per second per channel [31] for maximizing the quality of audio recordings. No filters were used in this process since using them lead to a decline in speech intensity which may have distorted the speech signals.

Since both the Bangla and English Emotional Speech Sets were developed through the Praat software, their sample audio recording are illustrated in Fig: 4a and Fig: 4b respectively for the emotional state, "Happy" and the phrases "Poro shobdo ti bolo" and "Say the word Read". As demonstrated in Fig: 2, these phrases are translations of each other.

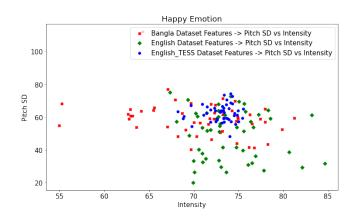


Fig. 5. Feature (Pitch Standard deviation vs Intensity) Distribution of Bangla, English and English_TESS Dataset for Happy Emotion

In Fig: 4a and Fig: 4b the audio signals are divided into two parts. The upper portion is a time-domain audio signal where the x-axis is time, and the y-axis is the amplitude of the signal. On the other hand, the lower part is a frequency vs time plot of the corresponding audio signal [31]. The Bangla audio signal in Fig: 4a varies in amplitude intensity when compared with the English audio signal in Fig: 4b. The peaks of amplitude for the Bangla audio sample can be segregated into individual words such as "Poro", "shobdo", "ti", and "bolo". Similarly, the English audio sample can be separated into individual words such as "Say", "the", "word", and "Read". Upon further inspection and keeping in mind that both of these audio samples were recorded for the happy emotion, it can be discerned that there are intermittent signal gaps for the Bangla audio sample [Fig: 4a]. However, such manifestation can not be inferred for the English audio sample [Fig: 4b].

Essentially, in the English language, the sentence pattern is set as subject, verb, and object [39] whereas, in Bangla, it follows the pattern subject, object, and then verb [40]. Also, in Fig: 2 it is evident from the verbatim translation of Bangla to English words that both languages adhere to a different sentence pattern. Owing to these nuances, the speech signals for English and Bangla languages vary. However, since we are only using prosodic features, the style of utterance does not matter. As established earlier, these prosodic features are language-independent [18], [19]. Therefore, these nuances do not impede classifying emotions from varying speech signals owing to the prosodic features.

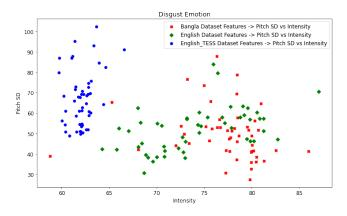


Fig. 6. Feature (Pitch Standard deviation vs Intensity) Distribution of Bangla, English and English_TESS Dataset for Disgust Emotion

In Fig: 5 and Fig: 6 we take two prosodic features, pitch standard deviation and intensity for the emotional state "Happy" and "Disgust" to portray the feature distribution between Bangla, English, and English_TESS Speech Sets. As demonstrated in Fig: 5 the features for the three datasets appear to be clustered together.

This observation further clarifies that the prosodic features are independent of the nuances of language. Besides that, a hypothesis can be formed in all likelihood from this feature distribution [Fig: 5] that the emotional state "Happy" can be recognized irrespective of language and native/non-native speakers. This hypothesis will be explored and determined in the experimentation section.

On the other hand, in Fig: 6 for "Disgust" emotion, the English_TESS features do not overlap with the Bangla and English dataset features. However, the Bangla and English dataset features appear to be overlapping each other. Therefore, from this demonstration, it can possibly be surmised that disgust emotion is language and speaker (native/nonnative) dependent. This area of contention will be further

TABLE 2 Experiment 2.1: Classification Rate of Integrated Bangla & English Speech Set

| Emotional Speech Set | Recognition Rate (%) | Emotion Performance(%) | | | | | | | |
|----------------------------|-----------------------|------------------------|-------|---------|-----|---------|------|--|--|
| (Bangla & English Dataset) | Recognition Rate (78) | Нарру | Anger | Neutral | Sad | Disgust | Fear | | |
| Only Bangla | 88.3 | 90 | 100 | 80 | 100 | 90 | 70 | | |
| Only English | 81.7 | 90 | 80 | 90 | 90 | 70 | 70 | | |
| Bangla & English | 85 | 90 | 90 | 85 | 95 | 80 | 70 | | |

investigated upon in section 5.

4 CLASSIFIER

Support Vector Machine (SVM) [27] is one of the conventional classifiers deployed in Speech Emotion Recognition Systems [3], [6], [15], [34], [41]–[45]. The models built by an SVM classifier designate new training examples to any one category. Therefore, making this binary linear classifier non-probabilistic. Using a phenomenon known as kernel trick, SVMs can effectively execute a non-linear classification besides performing linear classification. As mentioned before, the language-independent vocal features [18] such as fundamental frequency or pitch related features, intensity, etc., that are selected for SER have a better recognition rate when SVM is used [4], [19]. Conventionally known as a separating hyperplane, a Support Vector Machine can be denoted as a discriminative classifier.

TABLE 3 Emotion Recognition Rate of different SER Classifiers for Bangla, English and English_TESS Speech Set

| Emotional Speech Set | Classifiers Emotion Performance (%) | | | | | | | | |
|----------------------|-------------------------------------|------|------|------|------|--|--|--|--|
| Enotional Speech Set | HMM | GMM | kNN | ANN | SVM | | | | |
| Bangla | 45 | 46.7 | 81.3 | 68.3 | 88.3 | | | | |
| English | 38.3 | 42 | 75 | 71.7 | 85 | | | | |
| English_TESS | 58.3 | 56.7 | 93.3 | 86.6 | 93.3 | | | | |

Nevertheless, we used various traditional SER classifiers such as HMM (Hidden Markov Model), GMM (Gaussian Mixture Model), k-Nearest Neighbour (kNN), and Artificial Neural Networks (ANN) [3] for evaluating their performance on the three Emotional Speech Sets. As depicted in Table: 3, the average emotion classification rate using SVM classifier for Bangla, English and English_TESS Speech Sets supersedes the other traditional classifiers, HMM, GMM, kNN, and ANN. Therefore, in this study, we adopted a generic SVM kernel analogous to the classifiers deployed in SER to generate a non-linear hyperplane for recognizing the six emotional states. Additionally, we deliberately eschewed using Deep Learning based classifiers due to over-fitting complexities and preliminary processing of the Emotional Speech Sets.

5 EXPERIMENTS AND RESULT ANALYSIS

Three types of experiments were conducted to estimate the independency of language in Speech Emotion Recognition. The Emotional Speech Sets used in these experiments were Bangla, English, and English_TESS. The first experiment was conducted on individual speech sets, the next was

executed on integrated speech sets and the last one was carried out by training the model using one speech set and testing it with a different speech set. These experiments set a precedent for checking language independency in Speech Emotion Recognition and eventually unearthing other disparities corresponding to emotions and native/non-native speakers.

5.1 Experiment 1: Individual Speech Set

The first experiment incorporates training and testing the Emotional Speech Sets individually. Each dataset, namely Bangla, English, and English_TESS has a total of 300 audio speech samples, i.e., 50 audio samples for each of the six emotions. The model adopted for classifying the emotional states is SVM. Out of the 300 samples, 240 are used for training, and the remaining 60 are used for testing. In Table: 1, the overall recognition rate across the speech sets Bangla, English, and English_TESS are recorded to be 88.3%, 85%, and 93.3% respectively. The average performance of the emotional states happy, anger, neutral, sad, disgust, and fear are 83.3%, 90%, 96.7%, 93.3%. 86.7%, and 83.3% respectively. From this result, it can be inferred that Speech Emotion Recognition works well when only one language is used for recognizing emotions.

However, the English dataset has a lower recognition rate than the English_TESS dataset. A possible reason for this may be because the Bangla native speakers who were in charge of constructing the English dataset, despite being fluent in English could not express their emotions in English as effectively as they could have in Bangla [7]. It is claimed by Sedivy [7] that when using a second language, speakers are prone to feel less strongly because there are fewer recollections and deep-rooted memories.

5.2 Experiment 2: Integrated Speech Set

The second experiment is carried out by integrating the Emotional Speech Set, namely Bangla & English and Bangla & English_TESS. It is done by concatenating the audio samples of both datasets together.

Each Integrated Speech Set has a total of 600 audio samples, of which 480 samples are used in training the SVM model while the remaining 120 samples are used in testing the model. From Table: 2 and Table: 4 the recognition rate of the Integrated Emotional Speech Set can be observed. The Integrated Bangla & English Speech Set recorded an overall accuracy of 85% in which individually Bangla and English datasets had a recognition rate of 88.3% and 81.7% respectively. On the other hand, the Integrated Bangla &

| TABLE 4 |
|--|
| Experiment 2.2: Classification Rate of Integrated Bangla & English_TESS Speech Set |

| Emotional Speech Set | Recognition Rate (%) | Emotion Performance(%) | | | | | | | |
|-----------------------|-----------------------|------------------------|-------|---------|-----|---------|------|--|--|
| Bangla & English_TESS | Recognition Rate (76) | Нарру | Anger | Neutral | Sad | Disgust | Fear | | |
| Only Bangla | 75 | 50 | 100 | 80 | 90 | 70 | 60 | | |
| Only English_TESS | 91.7 | 100 | 80 | 100 | 70 | 100 | 100 | | |
| Bangla & English_TESS | 83.3 | 75 | 90 | 90 | 80 | 85 | 80 | | |

 TABLE 5

 Experiment 3: Classification Rate of Distinct Speech Set where training and testing Speech Set are different

| Training Dataset | Testing Dataset | Recognition Rate (%) | | Emo | otion Perfor | mance(| (%) | |
|--------------------|-----------------|-----------------------|-------|-------|--------------|--------|---------|------|
| Italilling Dataset | Testing Dataset | Recognition Rate (78) | Нарру | Anger | Neutral | Sad | Disgust | Fear |
| Bangla | English | 76.7 | 60 | 90 | 80 | 90 | 60 | 80 |
| Daligia | English_TESS | 55 | 100 | 80 | 80 | 70 | 0 | 0 |
| English_TESS | English | 45 | 50 | 100 | 50 | 70 | 0 | 0 |
| English_1E55 | Bangla | 45 | 50 | 100 | 40 | 80 | 0 | 0 |

English_TESS Emotional Speech Set had an overall classification rate of 83.3% while individually Bangla and English_TESS Speech Sets had a performance rate of 75% and 91.7% respectively. The classification rate of this experiment decreased with respect to the first experiment.

The overall emotion recognition rate of the Bangla & English Speech Set was better than that of the Bangla & English_TESS Speech Set. Since both the Bangla and English Speech Sets were developed by native Bengali speakers, the recognition rate perhaps suggests that non-native speakers tend to express their emotions similar to the way of expressing themselves in their native tongue.

Besides this, the recognition rate of Bangla is seen to be higher than that of the English Speech Set. It may be attributed to the native speaker's inability to express their emotions to the full extent in English [7]. Besides this, the Bangla & English_TESS Speech Set was developed by Bengali and English native speakers, but the recognition rate of English_TESS was recorded to be better than Bangla Speech Set. This leads us to believe that there may be certain differences in language.

5.3 Experiment 3: Distinct Speech Set for training and testing

The final experiment entails training the SVM classifier by one speech set and testing it with a different speech set. As illustrated in Table: 5, the model is firstly trained by Bangla Speech Set, and then it is tested by the remaining datasets (English & English_TESS). Afterwards, the model is trained by English_TESS Speech Set and tested by the remaining datasets (English & Bangla). When Bangla Speech Set was the training dataset, the English and English_TESS datasets had a recognition rate of 76.7% and 55% respectively. However, when English_TESS Speech Set was the training dataset, both the English and Bangla datasets had a classification rate of 45%.

The classification rate of this experiment decreased even further than the previous experiments. In Table: 5 this decrease in accuracy can be credited to the failure of not recognizing the emotional states, disgust and fear at all when Bangla Speech Set was used for training the model, and English_TESS Speech Set was used for testing and viceversa. The prosodic cues generated during the emotions, "Disgust" and "Fear" may differ in Bangla and English when expressed by their respected native speakers. Also, there might be a possibility that these emotions are influenced by the culture or background of the speaker [2], [4]. However, the remaining emotional states were moderately recognized for this pair of training and testing datasets.

On the other hand, the performance of the English Speech Set was recorded to be comparatively higher when the training dataset was Bangla instead of the English_TESS Speech Set [Table: 5]. All six emotions were fairly recognized by the English Speech Set when the training dataset was Bangla. However, only four emotions (happy, anger, neutral & sad) were identified when the training dataset was English TESS. The remaining emotional states, disgust and fear went unidentified. From the prior experiment, we deduced that non-native speakers might convey emotions as if they were expressing themselves in their native language. Since native Bengali speakers developed both the English and Bangla Speech Sets, the emotions in the English Speech Set may have been expressed by Bengali speakers similar to the fashion of conveying emotions in the Bangla language. This may possibly be the reason why all six emotions were recognized by the English Speech Set when the training dataset was Bangla, even though the emotions, "Disgust" and "Fear" are expressed differently in English and Bangla languages when expressed by their native speakers. This also goes on to reinforce the inclination of non-native speakers to deliver emotions similar to the way of expressing themselves in their native tongue. These claims are further corroborated in the following 5.3.1 sections.

5.3.1 Binary Classification Result Evaluation

This experiment includes substantiating the claims formulated for the emotions Disgust and Fear. These emotions were accounted for being expressed differently in Bangla and English languages when spoken by their native speakers. The third experiment is replicated in this instance, but instead of multi-class classification, binary classification for

| Training Dataset | Testing Dataset | Binary Classification Emotion Performance (%) | | | | | | | | | |
|-----------------------------------|-----------------|---|-----------|---------|-------|-----------|---------|---------|-------------|---------|--|
| Inaliting Dataset Testing Dataset | | Happy | Not Happy | Overall | Anger | Not Anger | Overall | Neutral | Not Neutral | Overall | |
| Panala | English | 53 | 93 | 88.33 | 77 | 94 | 90 | 86 | 97 | 95 | |
| Bangla | English_TESS | 71 | 91 | 86.67 | 78 | 96 | 93.33 | 100 | 100 | 100 | |
| English TECC | English | 52 | 89 | 81.67 | 74 | 92 | 88.33 | 60 | 92 | 86.67 | |
| English_TESS | Bangla | 53 | 91 | 85 | 76 | 95 | 91.67 | 53 | 91 | 85 | |

TABLE 7 Experiment 3.1: Binary Classification Emotion Performance for Sad, Disgust and Fear Emotions

| Training Dataset | Testing Dataset | | | Bina | ry Classific | cation Emotion | Performanc | ce (%) | | |
|------------------|-----------------|-----|---------|---------|--------------|----------------|------------|--------|----------|---------|
| fianting Dataset | Testing Dataset | Sad | Not Sad | Overall | Disgust | Not Disgust | Overall | Fear | Not Fear | Overall |
| Bangla | English | 86 | 96 | 93.33 | 57 | 94 | 90 | 77 | 97 | 95 |
| Dangia | English_TESS | 60 | 90 | 91.67 | 0 | 90 | 81.67 | 0 | 79 | 65 |
| English_TESS | English | 17 | 79 | 66.67 | 0 | 89 | 80 | 0 | 92 | 85 |
| English_TE55 | Bangla | 15 | 83 | 70 | 0 | 86 | 75 | 0 | 88 | 78.33 |

each of the six emotions is carried out. Hence, for each dataset, there will be only two emotions, for example, "Happy" and "Not Happy", "Anger" and "Not Anger", "Neutral" and "Not Neutral", "Sad" and "Not Sad", "Disgust" and "Not Disgust", and "Fear" and "Not Fear". Each of the training sets contains an equal number of labelled training samples for the binary emotions. For instance, the emotion "Happy" has 50 audio samples and the emotion "Not Happy" also includes 50 audio samples, 10 samples each from the remaining five emotions. This procedure is followed for the rest of the binary emotions in the training datasets. After this, the binary labelled speech set is then trained by the SVM classifier and tested with a different binary labelled speech set of the same labelled emotion. Testing was conducted with subsets of 30 audio samples from the testing dataset, and the overall recognition rate was recorded.

TABLE 8 Confusion Matrix for Disgust Emotion (Training Dataset: English_TESS, Testing Dataset: English)

| Labels | Predicted Label | | | | | | | | |
|------------|-----------------|---------|-------------|--|--|--|--|--|--|
| | | Disgust | Not Disgust | | | | | | |
| True Label | Disgust | 0 | 4 | | | | | | |
| | Not Disgust | 2 | 24 | | | | | | |

As delineated in Table: 6 and Table: 7, the emotions Happy, Anger, Neutral, Sad, Disgust, and Fear had an emotion recognition rate (F1 score) of 53%, 77%, 86%, 86%, 57%, and 77% respectively when the training dataset was Bangla Speech Set and the testing dataset was English Speech Set. It recorded a classification rate (F1 score) of 71%, 78%, 100%, 60%, 0%, and 0% respectively when the testing dataset was English_TESS Speech Set. On the other hand, when the training dataset was English Speech Set, it had an emotion recognition rate (F1 score) of 52%, 74%, 60%, 17%, 0%, and 0% respectively, and when the testing dataset was Bangla Speech Set, the emotion performance rate was 53%, 76%, 53%, 15%, 0%, and 0% for the emotions Happy, Anger,

Neutral, Sad, Disgust, and Fear respectively.

The results from this binary classification further substantiate and validate the claims purported in experiment 3. The emotions, Disgust and Fear were completely unrecognized when the training dataset was Bangla Speech Set and the testing dataset was English_TESS Speech Set. Additionally, when the training dataset was English_TESS Speech Set and the testing dataset was either of the two remaining speech sets, the emotions Disgust and Fear again had an emotion recognition rate (F1 score) of 0%. In Table: 8, the confusion matrix demonstrates that the true positives for Disgust Emotion (when the training dataset is English_TESS and the testing dataset is English) is 0, for which the precision and recall becomes 0 as well. Consequently, the F1 score, a weighted average of precision and recall, will be 0 as well.

Similarly, Disgust and Fear had 0 true positives in those instances when their emotion recognition rate (F1 score) was found to be 0% as shown in Table: 7. Hence, it can be concluded that the emotions Disgust and Fear are expressed differently in Bangla and English languages. In contrast, these emotions were fairly recognized when the training and testing dataset were Bangla and English Speech Sets respectively, which corroborates the claim that non-native speakers of a language tend to express their emotions as they would have done in their native language.

Across the experiments, the emotional states: happy, anger, neutral, and sad were identified regardless of language and native/non-native speakers. However, the emotions: disgust and fear brought about some discrepancies. From the hypothesis formed in section 3.1 and throughout the experiments, it can be inferred that the emotional states, disgust and fear are perhaps language and speaker-dependent. Additionally, non-native speakers are found to convey emotions analogous to them expressing emotions in their native language.

6 CONCLUSION AND FUTURE WORKS

In this study, we coordinated three experiments to evaluate the independency of language in Speech Emotion Recognition. The performance differed in the three experiments even though the reliability of recognition of emotions was convincing. The results from the first experiment revealed that native speakers tend to express their emotions better in their native language than non-native speakers of that language.

In addition to this, from the second and third experiments, it was observed that non-native speakers have a keen proclivity of expressing their emotions as if they were speaking in their native language. Nonetheless, these experiments further point out that there may be certain differences in languages. This claim was eventually solidified by the end of the third experiment when the emotional states, disgust and fear were revealed to be language and speaker-dependent. The factors behind this contrast may be credited to cultural, background, environmental or communal differences. However, this study also demonstrated that the emotional states such as happy, anger, neutral, and sad were moderately recognized irrespective of language and native/non-native speakers. Therefore, we can deduce that there may be language-specific differences for certain if not all emotions.

The findings direct us towards the conclusion that Speech Emotion Recognition is mostly languageindependent. However, some disparity exists in the emotional states owing to cultural, environmental, or communal factors. Hence, we hope that the community will find the results of this study applicable towards achieving comprehensive control over Speech Emotion Recognition regardless of language.

For future work, we are focused on enhancing our findings by including more languages, speakers, and languageindependent features.

ACKNOWLEDGMENTS

The authors would like to duly thank the volunteering students who diligently participated in developing the Emotional Speech Sets and extracting speech features.

REFERENCES

- Sudhakar, Rode Snehal, and Manjare Chandraprabha Anil. "Analysis of speech features for emotion detection: a review." 2015 International Conference on Computing Communication Control and Automation. IEEE, 2015.
- [2] Kandali, Aditya Bihar, Aurobinda Routray, and Tapan Kumar Basu. "Emotion recognition from Assamese speeches using MFCC features and GMM classifier." TENCON 2008-2008 IEEE region 10 conference. IEEE, 2008.
- [3] Akçay, Mehmet Berkehan, and Kaya Oğuz. "Speech emotion recognition: Emotional models, databases, features, preprocessing methods, supporting modalities, and classifiers." Speech Communication 116 (2020): 56-76.
- [4] Noroozi, Fatemeh, Marina Marjanovic, Angelina Njegus, Sergio Escalera, and Gholamreza Anbarjafari. "A Study of Language and Classifier-independent Feature Analysis for Vocal Emotion Recognition." arXiv preprint arXiv:1811.08935 (2018).
- [5] Shaqra, Ftoon Abu, Rehab Duwairi, and Mahmoud Al-Ayyoub. "Recognizing emotion from speech based on age and gender using hierarchical models." Procedia Computer Science 151 (2019): 37-44.
- [6] S. Paulmann, M.D. Pell, S.A. Kotz, "How aging affects the recognition of emotional speech", Brain and Language vol. 104, no. 3, pp. 262–269, March 2008.
- [7] Rajoo, Rajesvary, and Ching Chee Aun. "Influences of languages in speech emotion recognition: A comparative study using Malay, English and Mandarin languages." 2016 IEEE Symposium on Computer Applications & Industrial Electronics (ISCAIE). IEEE, 2016.

- [8] M. G. Helander, Handbook of human-computer interaction. Elsevier, 2014
- [9] M. El Ayadi, M. S. Kamel, and F. Karray, "Survey on speech emotion recognition: Features, classification schemes, and databases," Pattern Recognition, vol. 44, no. 3, pp. 572–587, 2011.
- [10] J. B. Wiggins, J. F. Grafsgaard, K. E. Boyer, E. N. Wiebe, and J. C. Lester, "The relationship between task difficulty and emotion in online computer programming tutoring," in Proceedings of the 45th ACM technical symposium on Computer science education. ACM, 2014, pp. 721–721
- [11] W.-C. Tsai, "Determinants and consequences of employee displayed positive emotions," Journal of management, vol. 27, no. 4, pp. 497–512, 2001
- [12] T. Vogt, E. Andre, and N. Bee, "Emovoice—a framework for online recognition of emotions from voice," in Perception in multimodal dialogue systems. Springer, 2008, pp. 188–199
- [13] S. M. Yacoub, S. J. Simske, X. Lin, and J. Burns, "Recognition of emotions in interactive voice response systems." in INTERSPEECH, 2003, pp. 729–732.
- [14] R.W. Picard, "Affective computing. Technical Report 321", MIT Media Laboratory Perceptual Computing Section, Cambridge, MA,USA, November 1995.
- [15] M. Gjoreski, H. Gjoreski, A. Kulakov, "Machine Learning Approach for Emotion Recognition in Speech", Informatica, vol. 38, pp. 377–384, December 2014.
- [16] M.D. Pell, S. Paulmann, C. Dara, A. Alasseri, S. A. Kotz, "Factors in the recognition of vocally expressed emotions: A comparison of four languages". Journal of Phonetics, vol. 37, no. 4, pp. 417-435, October 2009.
- [17] P. Laukka, D. Neiberg, and H. A. Elfenbein, "Evidence for cultural dialects in vocal emotion expression: Acoustic classification within and across five nations." Emotion, vol. 14, no. 3, p. 445, 2014
- [18] Bhatti, Muhammad Waqas, Yongjin Wang, and Ling Guan. "A neural network approach for human emotion recognition in speech." 2004 IEEE International Symposium on Circuits and Systems (IEEE Cat. No. 04CH37512). Vol. 2. IEEE, 2004.
- [19] Shaukat, Arslan, and Ke Chen. "Exploring language-independent emotional acoustic features via feature selection." arXiv preprint arXiv:1009.0117 (2010).
- [20] Schuller, Bj¨orn, Gerhard Rigoll, and Manfred Lang. "Hidden Markov model-based speech emotion recognition." 2003 IEEE International Conference on Acoustics, Speech, and Signal Processing, 2003. Proceedings.(ICASSP'03).. Vol. 2. IEEE, 2003.
- [21] B. Schuller, S. Reiter, and G. Rigoll, "Evolutionary feature generation in speech emotion recognition," in Multimedia and Expo, 2006 IEEE International Conference on. IEEE, 2006, pp. 5–8.
- [22] T. Kostoulas, T. Ganchev, A. Lazaridis, and N. Fakotakis, "Enhancing emotion recognition from speech through feature selection," in Text, speech and dialogue. Springer, 2010, pp. 338–344
- [23] C. N. Anagnostopoulos and E. Vovoli, "Sound processing features for speaker-dependent and phrase-independent emotion recognition in berlin database," in Information systems development. Springer, 2009, pp. 413–421
- [24] van Maastricht, Lieke, et al. "The interplay of prosodic cues in the L2: how intonation, rhythm, and speech rate in speech by Spanish learners of Dutch contribute to L1 Dutch perceptions of accentedness and comprehensibility." Speech Communication (2020).
- [25] Dupuis, K., & Pichora-Fuller, M. K. (2010). Toronto Emotional Speech Set (TESS). Available from https://tspace.librarv.utoronto. ca/handle/1807/24487
- [26] Dupuis, Kate, and M. Kathleen Pichora-Fuller. "Recognition of emotional speech for younger and older talkers: Behavioural findings from the Toronto Emotional Speech Set." Canadian Acoustics 39.3 (2011): 182-183.
- [27] C. Cortes and V. Vapnik, "Support-vector networks," Machine learning, vol. 20, no. 3, pp. 273–297, 1995
- [28] Tillman, T. W., & Carhart, R. (1966). An expanded test for speech discrimination utilizing CNC monosyllabic words: Northwestern University Auditory Test No. 6. Technical report no. SAM-TR-66-135. San Antonio, TX: USAF School of Aerospace Medicine, Brooks Air Force Base
- [29] S.G. Koolagudi, S. Devliyal, B. Chawla, A. Barthwal, "Recognition of Emotions from Speech using Excitation Source Features". Procedia Engineering, vol. 38, pp. 3409 – 3417, 2012.
- [30] C.-N. Anagnostopoulos, T. Iliou, and I. Giannoukos, "Features and classifiers for emotion recognition from speech: a survey from 2000

to 2011," Artificial Intelligence Review, vol. 43, no. 2, pp. 155–177, 2015.

- [31] P. Boersma and D. Weenink, "Praat software," Amsterdam: University of Amsterdam, 2013
- [32] W. Hess, Pitch determination of speech signals: algorithms and devices. Springer Science & Business Media, 2012, vol. 3.
- [33] S.-H. Lee, T.-Y. Hsiao, and G.-S. Lee, "Audio–vocal responses of vocal fundamental frequency and formant during sustained vowel vocalizations in different noises," Hearing research, vol. 324, pp. 1– 6, 2015.
- [34] Y. Pan, P. Shen, and L. Shen, "Speech emotion recognition using support vector machine," International Journal of Smart Home, vol. 6, no. 2, pp. 101–108, 2012.
- [35] E. Globerson, N. Amir, O. Golan, L. Kishon-Rabin, and M. Lavidor, "Psychoacoustic abilities as predictors of vocal emotion recognition," Attention, Perception, & Psychophysics, vol. 75, no. 8, pp. 1799–1810, 2013.
- [36] R. Allgood and P. Heaton, "Developmental change and crossdomain links in vocal and musical emotion recognition performance in childhood," British Journal of Developmental Psychology, vol. 33, no. 3, pp. 398–403, 2015.
- [37] P. Laukka, D. Neiberg, and H. A. Elfenbein, "Evidence for cultural dialects in vocal emotion expression: Acoustic classification within and across five nations." Emotion, vol. 14, no. 3, p. 445, 2014.
- [38] G. Chronaki, J. A. Hadwin, M. Garner, P. Maurage, and E. J. Sonuga-Barke, "The development of emotion recognition from facial expressions and non-linguistic vocalizations during childhood," British Journal of Developmental Psychology, vol. 33, no. 2, pp. 218–236, 2015.
- [39] Retrievd from https://en.wikipedia.org/wiki/Subject%E2%80%93verb%E2%80%93object
- [40] Retrievd from https://en.wikipedia.org/wiki/Subject%E2%80% 93object%E2%80%93verb
- [41] S.G. Koolagudi, S. Devliyal, B. Chawla, A. Barthwal, "Recognition of Emotions from Speech using Excitation Source Features". Procedia Engineering, vol. 38, pp. 3409 3417, 2012.
 [42] P. Fewzee, F. Karray, "Dimensionality Reduction for Emotional View Processing Content of C
- [42] P. Fewzee, F. Karray, "Dimensionality Reduction for Emotional Speech Recognition", 2012 ASE/IEEE International Conference on Social Computing and 2012 ASE/IEEE International Conference on Privacy, Security, Risk and Trust, pp. 532-537, 2012.
- [43] B. Schuller, A. Batliner, S. Steidl, D. Seppi, "Recognising realistic emotions and affect in speech: State of the art and lessons learnt from the first challenge," Speech Communication, vol. 53, pp. 1062–1087, December 2011.
- [44] A. Janicki, "On the Impact of Non-speech Sounds on Speaker Recognition, Text, Speech and Dialogue", Springer, Berlin/Heidelberg, Vol. 7499, pp. 566–572, 2012.
- [45] D.Kaminska, A. Pelikant, "Recognition of human emotion from a speech signal based on Plutchik's model", International Journal of Electronics and Telecommunications vol. 58, no. 2, pp. 165–170, June 2012.

Fardin Saad is presently working as a Lecturer in the Computer Science and Engineering (CSE) Department of Islamic University of Technology (IUT), a subsidiary organ of OIC. He completed his Bachelor's of Science degree in CSE from IUT with the highest honor. He has been engaged in various research fields such as Speech Emotion Recognition, Human-Computer Interaction and Computational Linguistics since his time as an undergrad student. He was also a mentor of the Programming Community in IUT. Presently, Fardin is working in the Systems and Software research lab in IUT.

Hasan Mahmud is an Assistant Professor for Human-Computer Interaction in the Computer Science and Engineering (CSE) department of IUT. He has completed his Ph.D from Islamic University of Technology. He has been involved in HCI research since 2009. His specialization lies in the area of Gesture-based interaction through Machine Learning approaches, Affective Computing, and Assistive Technology for the physically impaired. Besides this, he is the moderator of the Computer Society of IUT. He is currently pursuing his Ph.D. from Islamic University of Technology.

MD. Alamin Shaheen is currently working as a Software Engineer at IdeaScale Bangladesh. He specializes in Web Development and Mobile Application Development. He graduated from IUT in Computer Science and Engineering (CSE) at 2019.

MD. Kamrul Hasan has completed his Ph.D. from Kyung Hee University, South Korea. He is currently working as a Professor in the Computer Science and Engineering (CSE) Department of IUT. He has profound expertise and prowess in Intelligent Systems and AI, Software Engineering, Data Mining applications and Social Networking. He is the founding director of Systems and Software research lab, IUT. He is also presiding as the Head of ICT Center in IUT.

Paresha Farastu is currently working as a Product Manager of Microservices (MyGP App) & Easynet for the Digital Distribution team at Grameenphone Ltd. She graduated from BRAC University with a double major in Electrical and Electronics Engineering & Physics and a minor in Computer Science. Her research interests lie in Affective Computing, Recommendation Models, Complex Systems, NLP-enabled chatbots, Computational Social Science, and App Gamification & Personalization.