Bag of Tricks and A Strong Baseline for Image Copy Detection

Wenhao Wang, Weipu Zhang, Yifan Sun, Yi Yang Baidu Research

wangwenhao0716@gmail.com, zhangweipu01@baidu.com, sunyifan01@baidu.com, yee.i.yang@gmail.com

Abstract

Image copy detection is of great importance in real-life social media. In this paper, a bag of tricks and a strong baseline are proposed for image copy detection. Unsupervised pre-training substitutes the commonly-used supervised one. Beyond that, we design a descriptor stretching strategy to stabilize the scores of different queries. Experiments demonstrate that the proposed method is effective. The proposed baseline ranks third out of 526 participants on the Facebook AI Image Similarity Challenge: Descriptor Track. The code and trained models are available here.

1. Introduction

The goal of image copy detection is to determine whether a query image is a modified copy of any images in a reference dataset. It has extensive numbers of applications, such as checking integrity-related problems in social media. Although this topic has been researched for decades, and it has been deemed as a solved problem, most state-of-theart solutions cannot deliver satisfying results under real-life scenarios [8]. There are two main reasons. First, real-life cases in social media involve billions to trillions of images, which introduces many "distractor" images to degrade the performance. Second, the transformations used to edit images are countless. It is very challenging for an algorithm to be robust to unseen scenarios.

In this paper, we provide a bag of tricks and a strong baseline to compete for Image Similarity Challenge: Descriptor Track at NeurIPS'21 (ISC2021) [8]. This competition builds a benchmark that features a variety of image transformations to mimic real-life cases in social media. To mimic a needle-in-haystack setting, both the query and reference set contain a majority of "distractor" images that do not match. The evaluation metric adopted is micro Average Precision, which penalizes any detected pair for a distractor query.

The approach consists of three parts, *i.e.* pre-training, training, and test. In pre-training, unsupervised pre-training on ImageNet [6] instead of the commonly-used supervised

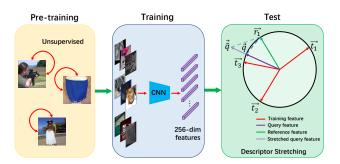


Figure 1. The designed strong baseline. Unsupervised pre-training is used to substitute supervised one. The strong baseline is trained with a bag of tricks on augmented images. Descriptor stretching, which stabilizes the scores of different queries, is proposed for testing.

pre-training is performed. Specifically, we empirically find that Barlow-Twins [36] pre-training is superior to some other unsupervised pre-training methods. In training, a strong deep metric learning baseline is designed by combining a bag of tricks. Moreover, to make the sample pairs more informative, some image augmentations are employed to generate training images. The diversity of augmentations promotes learning robust representation. During testing, the Descriptor Track setting directly uses the Euclidean distance as the final matching score and thus prohibits the score normalization operation in Matching Track. In response to this characteristic, we propose a novel descriptor stretching strategy. It rescales (stretches) the descriptors to stabilize the scores of different queries. In another word, it approximates the score normalization effect by directly stretching the descriptors. Empirically, this stretching strategy significantly improves retrieval accuracy. The illustration of the proposed approach is shown in Fig. 1.

In summary, the main contributions of this paper are:

- 1. The paper provides a bag of tricks and a strong baseline for image copy detection.
- 2. The proposed baseline handles real-life copy detection scenarios in social media well.
- 3. Our baseline ranks third out of 526 participants in

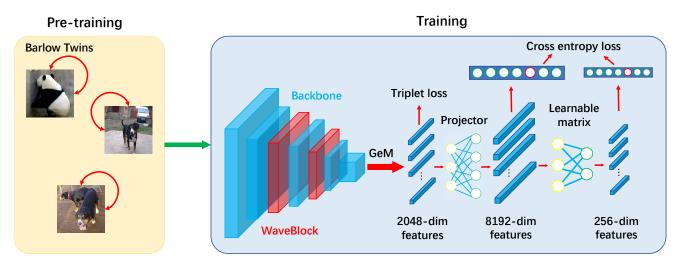


Figure 2. The bag of tricks and the strong baseline. A recent self-supervised learning method, Barlow-Twins [36], is performed for pretraining. During training, the built baseline includes GeM [26], WaveBlock [34], a high-dimension projector, a learnable matrix, two commonly-used losses, and a warming up with cosine annealing learning rate.

the Image Similarity Challenge: Descriptor Track at NeurIPS'21.

2. Related Work

2.1. Copy Detection

Although copy detection plays an important role in social media, the publication of copy detection is not well known because organizations want to keep copy detection techniques obscure, and the researchers often consider that the task is easy [8]. For classical approaches, some methods are used to extract global [17, 30, 12] and local descriptors [1, 3, 16]. For deep learning methods, a descriptor, or known as a feature, is extracted by convolutional neural networks [22, 38]. However, none of them gives a satisfactory performance on challenging, large benchmarks like ISC2021.

2.2. Unsupervised Pre-training

The unsupervised pre-trained models are from recent self-supervised learning methods. They are trained to extract image embedding unsupervisedly. MoCo [9] builds a dynamic dictionary with a queue and a moving-averaged encoder to conduct contrastive learning. BYOL [13] and its Momentum² Teacher version achieve a new state-of-the-art without negative pairs. Other self-supervised methods, such as Barlow Twins [36], SimSiam [5], and SwAV [4], also show promising performance.

For copy detection in ISC2021, we find that unsupervised pre-trained models show superior performance to their fully-supervised counterparts. That may be because the category defined in unsupervised pre-training is much more similar to that in copy detection than in fullysupervised one.

2.3. Deep Metric Learning

Learning a discriminative feature is a crucial component for many tasks, such as image retrieval [25, 18], face verification [28, 31], and object re-identification [29, 37]. The commonly-used loss functions can be divided into two classes: pair-based [11, 27, 23] and proxy-based [21, 32, 7] losses. Circle loss [28] gives a unified formula for two paradigms.

In our solution to ISC2021, we use two common losses, *i.e.* triplet loss with hard sample mining and cross-entropy loss. The two losses are proved to be simple but effective.

3. Proposed Method

In this section, we introduce each important component in the proposed baseline. In the training part, we discuss the tricks to train the baseline and the designed augmentations. In the test part, we discuss the proposed descriptor stretching. The whole baseline is shown in Fig. 2.

3.1. Unsupervised Pre-training

In the ISC2021, a category is defined at a very "tight" level, *i.e.* images generated by exact duplication, near-exact duplication, and edited copy are considered in the same category while two images that belong to the same instance or object are not in the same category. However, when using fully-supervised pre-training on the ImageNet, two images share the same instance or object are in one class. Therefore, the definition of the category is contradicted between the ISC2021 and ImageNet.




Figure 3. The set of basic augmentations. It includes random resized cropping, random rotation, random pixelization, random pixels shuffling, random perspective transformation, random padding, random image underlay, random color jitter, random blurring, random grayscale, random horizontal flipping, random Emoji overlay, random text overlay, random image overlay, and resizing. The first image is the resized original image.

Fortunately, the recent research on self-supervised learning provides a new direction. It defines every image as a category and uses invariance to data augmentation as their main training criterion [8]. Although it seems natural to directly adopt a self-supervised learning method to train a model for copy detection, we choose to give up this solution for two reasons. First, the self-supervised learning methods often cost a lot of days to get convergence results. For instance, on ImageNet, BYOL [13] or its Momentum² Teacher version [20] takes about two weeks to pre-train 300 epochs with ResNet-152 [10] backbone using 8 NVIDIA Tesla V100 32GB GPUs. In addition, when using sophisticated transformations online, the time becomes much longer, which is unaffordable. Second, even if the resource is unlimited, we do not get a satisfying performance only trained by self-supervised learning methods, which may be because that the hyper-parameters are not adjusted carefully.

As a result, we choose to use Barlow-Twins [36] to get the pre-trained model on ImageNet. The used augmentations follow the default setting in the original implementation.

3.2. Training Tricks

The original version of the baseline is from DomainMix [33]. To be more powerful, we introduce some recent methods and adapt them to the Image Similarity Challenge: Descriptor Track.

Generalized mean pooling. Generalized mean (GeM) pooling [26] is proposed to compute the generalized mean of a three-dim tensor:

$$\mathbf{f}^{(g)} = \left[\mathbf{f}_1^{(g)} \dots \mathbf{f}_k^{(g)} \dots \mathbf{f}_K^{(g)} \right]^\top, \tag{1}$$

$$\mathbf{f}_{k}^{(g)} = \left(\frac{1}{|\mathcal{X}_{k}|} \sum_{x \in \mathcal{X}_{k}} x^{p_{k}}\right)^{\frac{1}{p_{k}}},\tag{2}$$

where: p_k is a learnable pooling parameter. The GeM pooling degenerates to maxing pooling when $p_k \rightarrow \infty$, and mean pooling when $p_k = 1$. This can be easily proved by mathematical analysis. We experimentally set the initialization of the pooling parameter as 3. The network focuses on the salient area with a larger p_k , while it learns globally with a smaller p_k . For image copy detection, we find that p_k tends to increase, which shows that the matching of salient areas matters.

WaveBlock. The WaveBlock is proposed in AWB [34] to deal with the noise in pseudo-labels. We further discover WaveBlock can be regarded as a kind of augmentation method at the feature level. Following the original paper, the WaveBlocks are arranged after Stage 2 and Stage 3 when using ResNet50 [10]. The same hyper-parameters are also used. We argue that WaveBlocks enhance the model ability for unseen augmentations.

High-dimension projector. We design a projector to project a learned 2048-dim feature into 8192-dim via some linear and non-linear connections. Specifically, the projector adopts the structure of FC-BN-LeakyReLU-FC where the input dimension, hidden dimension, and output dimension are set to 2048, 4096, and 8192, respectively. Empirically, we find that when the IDs in the training set are small, learning from high dimension space is not very useful. However, when the IDs become larger, such as 100,000, the projector makes a difference.

Learnable Matrix. Per the official rule for Track 2, the maximum dimension of a descriptor is 256. Therefore, an 8192×256 matrix is learned during training. By using this matrix, the learned 8192-dim features can be transformed to 256-dim ones. This matrix is initialized randomly.

Losses. In this baseline, we use two commonly-used losses, *i.e.* triplet loss with hard sample mining and cross-entropy loss. The cross-entropy loss is used three times. First, it is used for the classification of 8192-dim features. Second, it is used for the classification of 256-dim features. Third, we also design a soft cross-entropy loss. The predic-

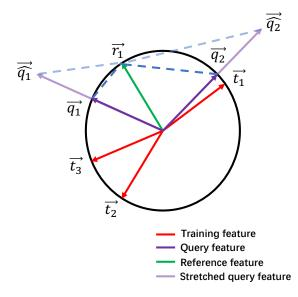


Figure 4. The illustration of the proposed descriptor stretching strategy. The L_2 norms of all the features except for the stretched ones are all equal to 1.

tion results of 8192-dim features are regarded as labels to conduct the learning process of 256-dim ones. The 2048-dim feature is used for triplet loss with hard sample mining.

Warming up with cosine annealing learning rate. The adopted learning rate is with warming up scheduling and cosine annealing. The basic learning rate is 3.5×10^{-4} . We train the baseline for 25 epochs. The ratio for scheduling is

$$ratio = \begin{cases} 0.99 \cdot epoch/5 + 0.01, 0 \le epoch < 5\\ 1, 5 \le epoch < 10\\ 0.5 \cdot \left(\cos\left(\frac{epoch-10}{25-10} \cdot \pi\right) + 1\right), 10 \le epoch < 25 \end{cases}$$
(3)

3.3. Augmentation

We design a set of augmentations to transform images. The set of basic augmentations includes random resized cropping, random rotation, random pixelization, random pixels shuffling, random perspective transformation, random padding, random image underlay, random color jitter, random blurring, random grayscale, random horizontal flipping, random Emoji overlay, random text overlay, random image overlay, and resizing. A display of using all the basic augmentations on one image is shown in Fig. 3. The first image is the resized original image.

3.4. Descriptor Stretching

In the Descriptor Track, the Euclidean distance is used as a matching score directly while the scores of different queries are not comparable. In Matching Track, this phenomenon also exists, and thus the score normalization [14] is used. However, in the Descriptor Track, score normalization, which applies to similarity scores, is no longer appropriate. To stabilize the scores of different queries, we propose a descriptor stretching strategy. The illustration of the strategy is shown in Fig. 4.

Given the feature of a query image $\vec{q_1}$, and a reference image $\vec{r_1}$, the original score s_1 is defined as

$$s_1 = |\vec{q_1} - \vec{r_1}|. \tag{4}$$

Similarly, we have:

$$s_2 = |\vec{q_2} - \vec{r_1}|. \tag{5}$$

If $s_1 > s_2$, $\vec{q_2}$ is more similar to $\vec{r_1}$ than $\vec{q_1}$, and vice versa. The definition of descriptor stretching is

$$\hat{q}_1 = \alpha \cdot s_{n_1} \cdot \vec{q}_1, \tag{6}$$

where: α is a hyper-parameter, and s_{n_1} is the mean of the top n inner product scores between $\vec{q_1}$ and the features of images from the training set. Then the stretched score $\hat{s_1}$ is defined as:

$$\hat{s}_1 = \left| \vec{q}_1 - \vec{r}_1 \right|.$$
 (7)

Similarly, we have:

$$\vec{q_2} = \alpha \cdot s_{n_2} \cdot \vec{q_2},\tag{8}$$

$$\hat{s}_2 = \left| \vec{q}_2 - \vec{r}_1 \right|.$$
 (9)

Therefore, after stretching, if $\hat{s_1} > \hat{s_2}$, $\vec{q_2}$ is more similar to $\vec{r_1}$ than $\vec{q_1}$, and vice versa. We use the stretched feature of a query image as its final descriptor.

Empirically, α equals 2.5, and *n* equals 5. Although from theory, it is still unclear that why the descriptor stretching strategy works so well on stabilizing the scores of different queries, its outstanding performance is crucial to our final ranking.

4. Experiments

5. Experimental Settings

In the unsupervised pre-training part, we choose Barlow-Twins [36], and the selected backbone is ResNet50 [10]. We do not re-train the model, and just use the model supplied by the official implement.

In training, we select 100,000 out of 1000,000 images from the official training set. The criterion is selecting one every 10. Each image is augmented 19 times, and thus for training, each ID has 20 images. The training process takes less than one day on 4 NVIDIA Tesla V100 32GB GPUs. Each training batch includes 128 images of 32 IDs. Adam optimizer [19] is used to optimize the networks. The image size is 256×256 . The model is trained for 25 epochs, and

Table 1. Comparison with state-of-the-art methods from the leaderboard in Phase 2. Recall@Precision 90 is a secondary metric provided for information purposes only as an indicator of a model's recall at a reasonably good precision level but is not used for ranking purposes. Our results are highlighted in bold.

Team	Score	
	Micro-average Precision	Recall@Precision 90
lyakaap	0.6354	0.6354
S-square	0.5905	0.5086
Ours	0.5788	0.4886
forthedream2	0.5736	0.4980
Zihao	0.5461	0.4813
separate	0.5312	0.3169
AITechnology	0.5253	0.4191
GIST [24]	0.0526	_

in each epoch, we have 8000 iterations. The basic learning rate is set to $3.5\times 10^{-4}.$

During testing, we use YOLOv5 [15] to detect overlay automatically. The detected overlays substitute the original images. For training YOLOv5 [15], we just generate some images with overlay augmentations and corresponding bounding boxes automatically from the training dataset. We test the trained models for four scales, *i.e.* 200 × 200, 256×256 , 320×320 , and 400×400 . To fuse these multiscale features, we firstly normalize them such that their L_2 norm equals 1, then the normalized features are averaged, and finally, an L_2 normalization is applied to produce the final descriptor [35]. Then, we use descriptor stretching to rescale all the fused query features. The fused training and reference features remain the same.

5.1. Comparison with State-of-the-Arts

To prove the superiority of the strong baseline, we compare the proposed model with state-of-the-art methods from the leaderboard in Phase 2. The comparison results are shown in Table 1. In the ISC2021, there are 526 participants, and 21 teams have submitted their final results. With a bag of tricks, the strong baseline shows promising performance.

5.2. Ablation Studies

The ablation studies are conducted on 25,000 query images in Phase 1 to prove the effectiveness of each component in our method. The evaluation metric is Micro-average Precision. The experimental results are displayed in Table 2.

Comparison between supervised pre-training and unsupervised pre-training. First, we discuss the improvement brought by unsupervised pre-training. The experimental results are denoted as "Supervised" and "Unsupervised" in Table 2, respectively. We can find that, instead of su-

Table 2. The ablation study about the proposed baseline. "Supervised" or "Unsupervised" denotes the supervised pre-training or unsupervised pre-training is used, respectively. "+ Des-Str" denotes adding descriptor stretching strategy. "+ Det" denotes adding overlay detection (YOLOv5 [15]). "+ Multi" denotes using multi-scale testing. The best results are highlighted in bold.

Method	Score	
	Micro-average Precision	Recall@Precision 90
Supervised	0.39089	0.18133
Unsupervised	0.53218	0.29693
+ Des-Str	0.70481	0.61631
+ Det	0.71487	0.62913
+ Multi	0.73017	0.63975

pervised pre-training, over 14% improvement has been obtained by using unsupervised pre-trained models. This phenomenon may be because the definition of category in unsupervised pre-training is similar to that in the task of copy detection.

The improvement from descriptor stretching. By using descriptor stretching, the Micro-average Precision can be improved by 17.26% significantly. To prove the significant performance indeed from the comparable scores, we also adopt two other metrics, *i.e.* Recall@Rank 1 and Recall@Rank 10. The two metrics are calculated according to per query separately. Therefore, the incomparable scores of queries cannot influence it. Before stretching, the two scores are 76.18% and 79.72%, respectively. After stretching, the two scores are 76.18% and 79.98%, respectively. Therefore, there is no improvement on these two scores, which shows the performance per query is not improved, and the overall performance improvement comes from comparable scores of queries.

The improvement from overlay detection and multiscale testing. We discover that when image A overlays on another image B, image A has a true match in the reference dataset while image B is the background. Therefore, when cropping the image from the background, about 1% improvement can be observed. Multi-scale testing is a common practice in computer vision, and it also shows the effectiveness in the ISC2021. By using multi-scale testing, the performance can be improved from 71.49% to 73.02%.

6. Conclusion

In this paper, we introduce our winning solution to the Image Similarity Challenge at NeurIPS'21. The proposed strong baseline uses recent self-supervised learning methods for pre-training instead of traditional supervised ones. Further, a descriptor stretching strategy is proposed to stabilize the scores of queries. We hope the proposed solution is beneficial for real-life applications including content tracing, copyright infringement, and misinformation.

References

- Laurent Amsaleg and Patrick Gros. Content-based retrieval using local descriptors: Problems and issues from a database perspective. *Pattern Analysis & Applications*, 4(2):108–124, 2001. 2
- [2] Maxim Berman, Hervé Jégou, Vedaldi Andrea, Iasonas Kokkinos, and Matthijs Douze. MultiGrain: a unified image embedding for classes and instances. *arXiv e-prints*, Feb 2019.
- [3] Sid-Ahmed Berrani, Laurent Amsaleg, and Patrick Gros. Robust content-based image searches for copyright protection. In *Proceedings of the 1st ACM international workshop on Multimedia databases*, pages 70–77, 2003. 2
- [4] Mathilde Caron, Ishan Misra, Julien Mairal, Priya Goyal, Piotr Bojanowski, and Armand Joulin. Unsupervised learning of visual features by contrasting cluster assignments. 2020.
 2
- [5] Xinlei Chen and Kaiming He. Exploring simple siamese representation learning. In *Proceedings of the IEEE/CVF Conference on Computer Vision and Pattern Recognition*, pages 15750–15758, 2021. 2
- [6] Jia Deng, Wei Dong, Richard Socher, Li-Jia Li, Kai Li, and Li Fei-Fei. Imagenet: A large-scale hierarchical image database. In 2009 IEEE conference on computer vision and pattern recognition, pages 248–255. Ieee, 2009. 1
- [7] Jiankang Deng, Jia Guo, Niannan Xue, and Stefanos Zafeiriou. Arcface: Additive angular margin loss for deep face recognition. In *Proceedings of the IEEE/CVF Conference on Computer Vision and Pattern Recognition*, pages 4690–4699, 2019. 2
- [8] Matthijs Douze, Giorgos Tolias, Ed Pizzi, Zoë Papakipos, Lowik Chanussot, Filip Radenovic, Tomas Jenicek, Maxim Maximov, Laura Leal-Taixé, Ismail Elezi, et al. The 2021 image similarity dataset and challenge. arXiv preprint arXiv:2106.09672, 2021. 1, 2, 3
- [9] Kaiming He, Haoqi Fan, Yuxin Wu, Saining Xie, and Ross Girshick. Momentum contrast for unsupervised visual representation learning. In *Proceedings of the IEEE/CVF Conference on Computer Vision and Pattern Recognition*, pages 9729–9738, 2020. 2
- [10] Kaiming He, Xiangyu Zhang, Shaoqing Ren, and Jian Sun. Deep residual learning for image recognition. In *Proceed-ings of the IEEE conference on computer vision and pattern recognition*, pages 770–778, 2016. 3, 4
- [11] Alexander Hermans, Lucas Beyer, and Bastian Leibe. In defense of the triplet loss for person re-identification. arXiv preprint arXiv:1703.07737, 2017. 2
- [12] Jen-Hao Hsiao, Chu-Song Chen, Lee-Feng Chien, and Ming-Syan Chen. A new approach to image copy detection based on extended feature sets. *IEEE Transactions on Image Processing*, 16(8):2069–2079, 2007. 2
- [13] Grill Jean-Bastien, Strub Florian, Altché Florent, Tallec Corentin, Pierre Richemond H., Buchatskaya Elena, Doersch Carl, Bernardo Pires Avila, Zhaohan Guo Daniel, Mohammad Azar Gheshlaghi, Piot Bilal, Kavukcuoglu Koray, Munos Rémi, and Valko Michal. Bootstrap your own latent

- a new approach to self-supervised learning. *NIPS 2020*, 2020. 2, 3

- [14] Hervé Jégou, Matthijs Douze, and Cordelia Schmid. Exploiting descriptor distances for precise image search. PhD thesis, INRIA, 2011. 4
- [15] Glenn Jocher. ultralytics/yolov5: v3.1 Bug Fixes and Performance Improvements. https://github.com/ ultralytics/yolov5, Oct. 2020. 5
- [16] Yan Ke, Rahul Sukthankar, and Larry Huston. Efficient nearduplicate detection and sub-image retrieval. In ACM multimedia, volume 4, page 5. Citeseer, 2004. 2
- [17] Changick Kim. Content-based image copy detection. Signal Processing: Image Communication, 18(3):169–184, 2003. 2
- [18] Sungyeon Kim, Dongwon Kim, Minsu Cho, and Suha Kwak. Proxy anchor loss for deep metric learning. In *Proceedings of the IEEE/CVF Conference on Computer Vision and Pattern Recognition*, pages 3238–3247, 2020. 2
- [19] Diederik P. Kingma and Jimmy Ba. Adam: A method for stochastic optimization. In *ICLR (Poster)*, 2015. 4
- [20] Zeming Li, Songtao Liu, and Jian Sun. Momentum² teacher: Momentum teacher with momentum statistics for self-supervised learning. *arXiv preprint arXiv:2101.07525*, 2021. 3
- [21] Weiyang Liu, Yandong Wen, Zhiding Yu, Ming Li, Bhiksha Raj, and Le Song. Sphereface: Deep hypersphere embedding for face recognition. In *The IEEE Conference on Computer Vision and Pattern Recognition (CVPR)*, 2017. 2
- [22] Xiaolong Liu, Jinchao Liang, Zi-Yi Wang, Yi-Te Tsai, Chia-Chen Lin, and Chih-Cheng Chen. Content-based image copy detection using convolutional neural network. *Electronics*, 9(12):2029, 2020. 2
- [23] Hyun Oh Song, Yu Xiang, Stefanie Jegelka, and Silvio Savarese. Deep metric learning via lifted structured feature embedding. In *Proceedings of the IEEE conference on computer vision and pattern recognition*, pages 4004–4012, 2016. 2
- [24] Aude Oliva and Antonio Torralba. Modeling the shape of the scene: A holistic representation of the spatial envelope. *International journal of computer vision*, 42(3):145–175, 2001. 5
- [25] Qi Qian, Lei Shang, Baigui Sun, Juhua Hu, Hao Li, and Rong Jin. Softtriple loss: Deep metric learning without triplet sampling. In *Proceedings of the IEEE/CVF International Conference on Computer Vision*, pages 6450–6458, 2019. 2
- [26] Filip Radenović, Giorgos Tolias, and Ondřej Chum. Finetuning cnn image retrieval with no human annotation. *IEEE* transactions on pattern analysis and machine intelligence, 41(7):1655–1668, 2018. 2, 3
- [27] Kihyuk Sohn. Improved deep metric learning with multiclass n-pair loss objective. In Advances in neural information processing systems, pages 1857–1865, 2016. 2
- [28] Yifan Sun, Changmao Cheng, Yuhan Zhang, Chi Zhang, Liang Zheng, Zhongdao Wang, and Yichen Wei. Circle loss: A unified perspective of pair similarity optimization. In Proceedings of the IEEE/CVF Conference on Computer Vision and Pattern Recognition (CVPR), June 2020. 2

- [29] Yifan Sun, Liang Zheng, Yi Yang, Qi Tian, and Shengjin Wang. Beyond part models: Person retrieval with refined part pooling (and a strong convolutional baseline). In *Proceedings of the European conference on computer vision* (ECCV), pages 480–496, 2018. 2
- [30] YH Wan, QL Yuan, SM Ji, LM He, and YL Wang. A survey of the image copy detection. In 2008 IEEE Conference on Cybernetics and Intelligent Systems, pages 738–743. IEEE, 2008. 2
- [31] Feng Wang, Xiang Xiang, Jian Cheng, and Alan Loddon Yuille. Normface: L2 hypersphere embedding for face verification. In *Proceedings of the 25th ACM international conference on Multimedia*, pages 1041–1049, 2017. 2
- [32] Hao Wang, Yitong Wang, Zheng Zhou, Xing Ji, Dihong Gong, Jingchao Zhou, Zhifeng Li, and Wei Liu. Cosface: Large margin cosine loss for deep face recognition. In *Proceedings of the IEEE conference on computer vision and pattern recognition*, pages 5265–5274, 2018. 2
- [33] Wenhao Wang, Shengcai Liao, Fang Zhao, Kangkang Cui, and Ling Shao. Domainmix: Learning generalizable person re-identification without human annotations. In *British Machine Vision Conference*, 2021. 3
- [34] Wenhao Wang, Fang Zhao, Shengcai Liao, and Ling Shao. Attentive waveblock: Complementarity-enhanced mutual networks for unsupervised domain adaptation in person reidentification and beyond. arXiv preprint arXiv:2006.06525, 2020. 2, 3
- [35] Min Yang, Dongliang He, Miao Fan, Baorong Shi, Xuetong Xue, Fu Li, Errui Ding, and Jizhou Huang. Dolg: Singlestage image retrieval with deep orthogonal fusion of local and global features. In *Proceedings of the IEEE/CVF International Conference on Computer Vision*, pages 11772– 11781, 2021. 5
- [36] Jure Zbontar, Li Jing, Ishan Misra, Yann LeCun, and Stéphane Deny. Barlow twins: Self-supervised learning via redundancy reduction. In *ICML*, 2021. 1, 2, 3, 4
- [37] Zhedong Zheng, Tao Ruan, Yunchao Wei, Yi Yang, and Tao Mei. Vehiclenet: Learning robust visual representation for vehicle re-identification. *IEEE Transactions on Multimedia*, 2020. 2
- [38] Zhili Zhou, Meimin Wang, Yi Cao, and Yuecheng Su. Cnn feature-based image copy detection with contextual hash embedding. *Mathematics*, 8(7):1172, 2020. 2