IMPROVING USUAL NAIVE BAYES CLASSIFIER PERFORMANCES WITH NEURAL NAIVE BAYES BASED MODELS

Elie Azeraf * Watson Department IBM France Paris, France elie.azeraf@ibm.com Emmanuel Monfrini Telecom SudParis Institut Polytechnique de Paris Paris, France emmanul.monfrini@telecom-sudparis.eu

 Wojciech Pieczynski Telecom SudParis Institut Polytechnique de Paris Paris, France
 wojciech.pieczynski@telecom-sudparis.eu

ABSTRACT

Naive Bayes is a popular probabilistic model appreciated for its simplicity and interpretability. However, the usual form of the related classifier suffers from two major problems. First, as caring about the observations' law, it cannot consider complex features. Moreover, it considers the conditional independence of the observations given the hidden variable. This paper introduces the original Neural Naive Bayes, modeling the parameters of the classifier induced from the Naive Bayes with neural network functions. This allows to correct the first problem. We also introduce new Neural Pooled Markov Chain models, alleviating the independence condition. We empirically study the benefits of these models for Sentiment Analysis, dividing the error rate of the usual classifier by 4.5 on the IMDB dataset with the FastText embedding.

Keywords Naive Bayes · Bayes classifier · Neural Naive Bayes · Pooled Markov Chain · Neural Pooled Markov Chain

1 Introduction

We consider the hidden random variable *X*, taking its values in the discrete finite set $\Lambda_X = {\lambda_1, ..., \lambda_N}$, and the observed random variables $Y_{1:T} = (Y_1, ..., Y_T), \forall t, Y_t \in \Omega_Y$. The Naive Bayes is a probabilistic model considering these variables. It is especially appreciated for its simplicity and interpretability, and is one of the most famous probabilistic graphical models (Koller and Friedman [2009], Wainwright and Jordan [2008]). This probabilistic model is defined with the following joint law:

$$p(X, Y_{1:T}) = p(X) \prod_{t=1}^{T} p(Y_t | X).$$
(1)

It can be represented in figure 1.

We consider the Maximum A Posteriori (MAP) criterion. The Bayes classifier (Devroye et al. [2013], Duda et al. [2006], Fukunaga [2013]) of the MAP can be written as follows, with the realization $y_{1:T}$ of $Y_{1:T}$ (we use the shortcut notation p(X = x) = p(x):

$$\phi(y_{1:T}) = \arg \max_{\lambda_i \in \Lambda_X} p(X = \lambda_i | y_{1:T})$$
⁽²⁾

^{*}Elie Azeraf is also a member of Telecom SudParis, Institut Polytechnique de Paris.

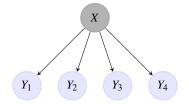


Figure 1: Probabilistic oriented graph of the Naive Bayes

Therefore, the MAP classifier induced from the Naive Bayes is based on the posterior law, $\forall \lambda_i \in \lambda_X$, $p(X = \lambda_i | y_{1:T})$, usually written as follows:

$$p(X = \lambda_i | y_{1:T}) = \frac{p(X = \lambda_i, y_{1:T})}{\sum\limits_{\lambda_j \in \Lambda_X} p(X = \lambda_j, y_{1:T})}$$
$$= \frac{p(X = \lambda_i) \prod\limits_{t=1}^T p(Y_t | X = \lambda_i)}{\sum\limits_{\lambda_j \in \Lambda_X} p(X = \lambda_j) \prod\limits_{t=1}^T p(Y_t | X = \lambda_j)}$$
$$= \frac{\pi(i) \prod\limits_{t=1}^T b_i^{(t)}(y_t)}{\sum\limits_{\lambda_j \in \Lambda_X} \pi(j) \prod\limits_{t=1}^T b_j^{(t)}(y_t)}$$
(3)

with, $\forall \lambda_i \in \Lambda_X, y \in \Omega_Y, t \in \{1, ..., T\}$:

•
$$\pi(i) = p(X = \lambda_i);$$

• $b_i^{(t)}(y) = p(Y_t = y | X = \lambda_i).$

We consider for all this paper the stationary case for all models considered, i.e., the different parameters are not depending on time *t*. Thus, for the Naive Bayes, we set $b_i^{(t)}(y) = b_i(y)$.

The classifier induced from the Naive Bayes for classification with supervised learning always use the form (3), depending on the parameters π and *b* (Jurafsky [2000], Ng and Jordan [2002], Metsis et al. [2006], Liu et al. [2013]). It is applied in many applications, such as Sentiment Analysis or Text Classification (Jurafsky [2000], Kim et al. [2006], McCallum et al. [1998]).

The classifier (3) is mainly criticized for two major drawbacks (Ng and Jordan [2002], Sutton and McCallum [2006]). First, through the parameter *b*, it cares about the observations' law. This implies that one cannot consider complex features with the usual Naive Bayes classifier. Indeed, assuming that $Y_t \in \mathbb{R}^d$, and modeling *b* by a Gaussian law, the number of parameters to learn is equal to:

$$d$$
 + d^2 for the mean for the covariance matrix

If it is tractable for relatively small values of d, it quickly becomes intractable when d increases. For example, with Natural Language Processing (NLP), it is common to convert words to numerical vectors of size 300 (Pennington et al. [2014]), 784 (Devlin et al. [2018]), or even 4096 (Akbik et al. [2018]), which becomes impossible to estimate. This process is called *word embedding* and is mandatory to achieve relevant results. One can suppose the independence between the different components, also called features, of Y_t , resulting in estimating d parameters for the covariance matrix, but this process achieves poor results. This "feature problem" also happens when the features belong to a discrete space, and approximation methods remain limited (Brants [2000], Azeraf et al. [2021a]).

Another main drawback of the Naive Bayes concerns the independence assumption of the observed random variables. It implies not considering the order of the different observations with the classifier induced from the stationary Naive Bayes model.

In this paper, inspired by the writing of the classifier in (Azeraf et al. [2021b]) and the Hidden Neural Markov Chain in (Azeraf et al. [2021c]), we propose the Neural Naive Bayes. This model consists of defining the classifier induced from

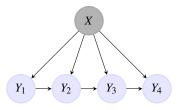


Figure 2: Probabilistic oriented graph of the Pooled Markov Chain

the Naive Bayes written in a discriminative manner with neural networks functions (LeCun et al. [2015], Ian Goodfellow and Courville [2016]). This neural model corrects the first default of the usual Naive Bayes classifier, as it can consider complex features of observations. Moreover, we propose the Neural Pooled Markov Chains, which are neural models assuming a conditional dependence of the observations given the hidden random variables, modeling them as a Markov chain. Therefore, they also correct the second drawback of the usual Naive Bayes classifier. Finally, we empirically study the contribution of these different innovations applied to the Sentiment Analysis task.

This paper is organized as follows. In the next section, we recall the classifier of the Naive Bayes written discriminatively, i.e., which does not use the observations' law, the Pooled Markov Chain (Pooled MC) and Pooled Markov Chain of order 2 (Pooled MC2) models and their classifiers. The third section presents our assumption to model the different parameters of these classifiers with neural network functions. Then, we empirically evaluate the contributions of our neural models applied to Sentiment Analysis. Conclusion and perspectives lie at the end of the paper.

To summarize our contributions, we present (1) three original neural models based on probabilistic models, and (2) we show their efficiency compared with the usual form of the Naive Bayes classifier for Sentiment Analysis.

2 Naive Bayes and Pooled Markov Chains

2.1 The classifier induced from the Naive Bayes written discriminatively

A classifier is considered "written generatively" if its form uses some $p(Y_A|X_B)$, with A, B non-empty sets. If it is not written generatively, a classifier is written discriminatively. These notions rejoins the usual one about generative and discriminative classifiers (Ng and Jordan [2002], Jebara [2012]). For example, (3) is the classifier induced from the Naive Bayes written generatively, as its form uses $b_i(y_t) = p(Y_t = y_t|X_t = \lambda_i)$.

(Azeraf et al. [2021b]) presents how to write the classifier induced from the Naive Bayes written discriminatively:

$$\phi^{NB}(y_{1:T}) = \arg\max_{\lambda_i \in \Lambda_X} \operatorname{norm}\left(\pi(i)^{1-T} \prod_{t=1}^T L_{y_t}(i)\right)$$
(4)

with, $\forall \lambda_i \in \Lambda_X, t \in \{1, ..., T\}, y \in \Omega_Y$:

$$L_{\mathbf{y}}(i) = p(X = \lambda_i | Y_t = \mathbf{y}),$$

and the norm function defined as, $\forall x \in \mathbb{R}^N$:

norm:
$$\mathbb{R} \to \mathbb{R}, x_i \to \frac{x_i}{\sum\limits_{j=1}^N x_j}$$

2.2 Pooled Markov Chain

We introduce the Pooled Markov Chain model, considering the same random variables as the Naive Bayes. It is defined with the following joint law:

$$p(X, Y_{1:T}) = p(X)p(Y_1|X)\prod_{t=1}^{T-1} p(Y_{t+1}|X, Y_t)$$
(5)

This model extends the Naive Bayes, supposing that the observed random variables follow a Markov chain given the hidden variable, while the Naive Bayes supposes the independence. It is represented in figure 2.

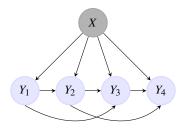


Figure 3: Probabilistic oriented graph of the Pooled Markov Chain of order 2

The classifier induced from the Pooled MC written discriminatively is defined as:

$$\phi^{MC}(y_{1:T}) = \arg\max_{\lambda_i \in \Lambda_X} \operatorname{norm} \left(L_{y_1}^{MC,1}(i) \prod_{t=1}^{T-1} \frac{L_{y_t, y_{t+1}}^{MC,2}(i)}{L_{y_t}^{MC,1}(i)} \right).$$
(6)

with the following parameter of the stationary Pooled MC, $\forall \lambda_i \in \Lambda_X, y_1, y_2 \in \Omega_Y$:

- $L_{y_1}^{MC,1}(i) = p(X = \lambda_i | Y_t = y_1);$ $L_{y_1,y_2}^{MC,2}(i) = p(X = \lambda_i | Y_t = y_1, Y_{t+1} = y_2).$

The proof is given in the appendix.

2.3 Pooled Markov Chain of order 2

The Pooled Markov Chain of order 2, represented in figure 3 is defined with the joint law:

$$p(X, Y_{1:T}) = p(X)p(Y_1|X)p(Y_2|X, Y_1)\prod_{t=1}^{T-2} p(Y_{t+2}|X, Y_t, Y_{t+1})$$
(7)

This probabilistic model extends the two others, considering the observations follow a Markov chain of order 2 given the hidden variable.

The classifier induced from the Pooled MC2 written discriminatively is defined as:

$$\phi^{MC2}(y_{1:T}) = \arg\max_{\lambda_i \in \Lambda_X} \operatorname{norm} \left(L_{y_1, y_2}^{MC2, 1}(i) \prod_{t=1}^{T-1} \frac{L_{y_t, y_{t+1}, y_{t+2}}^{MC2, 2}(i)}{L_{y_t, y_{t+1}}^{MC2, 1}(i)} \right).$$
(8)

with the following parameter of the stationary Pooled MC2, $\forall \lambda_i \in \Lambda_X, y_1, y_2, y_3 \in \Omega_Y$:

•
$$L_{y_1,y_2}^{MC2,1}(i) = p(X = \lambda_i | Y_t = y_1, Y_{t+1} = y_2);$$

•
$$L_{y_1,y_2,y_3}^{MC2,2}(i) = p(X = \lambda_i | Y_t = y_1, Y_{t+1} = y_2, Y_{t+2} = y_3).$$

The proof is also given in the appendix.

Neural Naive Bayes based models 3

3.1 Neural Naive Bayes

......

We consider the classifier induced from the Naive Bayes written discriminatively (4). We assume the functions π and L, allowing to define this classifiers, are strictly positive, and $\Omega_Y = \mathbb{R}^d, d \in \mathbb{N}^*$. (4) can be written as follows:

$$\Phi^{NB}(y_{1:T}) = \arg \max_{\lambda_i \in \Lambda_X} \operatorname{norm} \left(\pi(i)^{1-T} \prod_{t=1}^T L_{y_t}(i) \right)$$

= $\arg \max_{\lambda_i \in \Lambda_X} \operatorname{norm} \left(\pi(i) \prod_{t=1}^T \frac{L_{y_t}(i)}{\pi(i)} \right)$
= $\arg \max_{\lambda_i \in \Lambda_X} \operatorname{softmax} \left(\log(\pi(i)) + \sum_{t=1}^T \log\left(\frac{L_{y_t}(i)}{\pi(i)}\right) \right).$ (9)

with the softmax function defined as, $\forall x \in \mathbb{R}^N$:

softmax :
$$\mathbb{R} \to \mathbb{R}, x_i \to \frac{\exp(x_i)}{\sum\limits_{j=1}^{N} \exp(x_j)}$$
.

Moreover, we suppose, $\forall i \in \{1, ..., N\}$, that the influence of $\log(\pi(i))$ is negligible in (9), which is true if the classes of *X* have the same probability, or if *T* is big enough.

We set NN^{NB} a neural network function with y_t as input and the output of size N. We define it as follows:

$$NN^{NB}(y_t)_i = \log\left(\frac{L_{y_t}(i)}{\pi(i)}\right)$$

with $NN^{NB}(y_t)_i$ the i-th component of the vector $NN^{NB}(y_t)$.

Therefore, (4) is approximated with:

$$\phi^{NB}(y_{1:T}) \approx \arg\max_{\lambda_i \in \Lambda_X} \operatorname{sotfmax}\left(\sum_{t=1}^T NN^{NB}(y_t)_i\right)$$
(10)

As (10) is the classifier induced from the Naive Bayes parametrized with neural networks, we call this application the Neural Naive Bayes.

3.2 Neural Pooled Markov Chains

We consider the Pooled MC model, and we assume the same hypothesis as above about the parameter functions. The classifier of the Pooled MC (6) can be written:

$$\phi^{MC}(y_{1:T}) = \arg\max_{\lambda_i \in \Lambda_X} \operatorname{softmax}\left(\log\left(L_{y_1}^{MC,1}(i)\right) + \sum_{t=1}^{T-1}\log\left(\frac{L_{y_t,y_{t+1}}^{MC,2}(i)}{L_{y_t}^{MC,1}(i)}\right)\right).$$
(11)

As above, we suppose that $\log (L_{y_1}^{MC,1}(i))$ is negligible. We define a neural network function, NN^{MC} , with the concatenation of y_t and y_{t+1} as input, and an output of size N. It is used to model:

$$NN^{MC}(y_t, y_{t+1})_i = \log\left(\frac{L^{MC,2}_{y_t, y_{t+1}}(i)}{L^{MC,1}_{y_t}(i)}\right)$$

Therefore, (11) is approximated as follows:

$$\phi^{MC}(y_{1:T}) \approx \arg\max_{\lambda_i \in \Lambda_X} \operatorname{sotfmax}\left(\sum_{t=1}^{T-1} NN^{MC}(y_t, y_{t+1})_i\right)$$
(12)

We called (12) the Neural Poooled Markov Chain (Neural Pooled MC) function.

In the same idea, the Neural Pooled Markov Chain of order 2 (Neural Pooled MC2) is defined with:

$$\phi^{MC2}(y_{1:T}) \approx \arg\max_{\lambda_i \in \Lambda_X} \operatorname{sotfmax}\left(\sum_{t=1}^{T-2} NN^{MC2}(y_t, y_{t+1}, y_{t+2})_i\right)$$
(13)

with NN^{MC2} a neural function having the concatenation of y_t, y_{t+1} , and y_{t+2} as input, and an output of size N. To go further, $\forall k \in \mathbb{N}^*$, we introduce the Neural Pooled Markov Chain of order k (Neural Pooled MC(k)):

$$\phi^{MCk}(y_{1:T}) \approx \arg\max_{\lambda_i \in \Lambda_X} \operatorname{sotfmax}\left(\sum_{t=1}^{T-k} NN^{MCk}(y_t, y_{t+1}, \dots, y_{t+k})_i\right)$$
(14)

with NN^{MCk} a neural function having the concatenation of y_t to y_{t+k} as input, and an output of size N.

		Usual Naive Bayes	Neural Naive Bayes	Neural Pooled MC	Neural Pooled MC2
ĺ	FastText	49.49%	$12.46\% \pm 0.19$	$11.37\% \pm 0.24$	$11.01\% \pm 0.05$
	ExtVec	46.64%	$13.40\% \pm 0.34$	$12.68\% \pm 0.17$	$12.34\% \pm 0.14$

Table 1: Accuracy error of the usual classifier induced from the Naive Bayes and our proposed neural models on IMDB dataset with FastText and ExtVec embeddings

	Usual Naive Bayes	Neural Naive Bayes	Neural Pooled MC	Neural Pooled MC2
FastText	48.00%	$15.32\% \pm 0.20$	$14.50\% \pm 0.17$	$14.10\% \pm 0.26$
ExtVec	49.80%	$17.22\% \pm 0.22$	$16.14\% \pm 0.29$	$15.88\% \pm 0.14$

Table 2: Accuracy error of the usual classifier induced from the Naive Bayes and our proposed neural models on SST-2 dataset with FastText and ExtVec embeddings

	Usual Naive Bayes	Neural Naive Bayes	Neural Pooled MC	Neural Pooled MC2
FastText	60.38%	$24.73\% \pm 0.16$	$24.10\% \pm 0.17$	$23.96\% \pm 0.16$
ExtVec	60.38%	$30.01\% \pm 0.22$	$28.42\% \pm 0.18$	$28.32\% \pm 0.14$

Table 3: Accuracy error of the usual classifier induced from the Naive Bayes and our proposed neural models on TweetEval dataset with FastText and ExtVec embeddings

4 Application to sentiment analysis

Sentiment Analysis is a NLP task consisting of predicting the sentiment of a given text. In this section, we are going to apply the usual classifier induced from the Naive Bayes (3), the Neural Naive Bayes (10), the Neural Pooled MC (12), and the Neural Pooled MC2 (13) for Sentiment Analysis. The goal is to observe the improvement brought by our new classifiers compared to the one usually used.

We use two different embedding methods: FastText (Bojanowski et al. [2017]) and ExtVec (Komninos and Manandhar [2016]), allowing to convert each word in a given sentence to a vector of size 300. Therefore, $\Omega_Y = \mathbb{R}^{300}$ is this use-case.

Every parameter of neural models, NN^{NB} , NN^{MC} , NN^{MC2} , is a feedforward neural network with the adapted input size, a hidden layer of size 64 followed by the ReLU (Nair and Hinton [2010]) activation function, and an output layer of size N, the latter depending on the dataset.

4.1 Dataset description

We use three datasets for our experiments:

- the IMDB dataset (Maas et al. [2011]), composed of movie reviews, with a train set of 25000 texts and a test set of the same size, with $\Lambda_X = \{Positive, Negative\}$.
- the SST-2 dataset (Socher et al. [2013]) from GLUE Wang et al. [2019], also composed of movie reviews, with a train set of 67349 texts, a test set of 1821 texts, and a validation set of 872 texts, with $\Lambda_X = \{Positive, Negative\}$;
- the TweetEval emotion dataset (Barbieri et al. [2020], Mohammad et al. [2018]), composed with Twitter data, with a train set of 3257 texts, a test set of 1421 texts, and a validation set of 374 texts, with $\Lambda_X = \{Anger, Joy, Optimism, Sadness\};$

All these datasets are freely available with the datasets library (Lhoest et al. [2021]).

4.2 Parameter learning and implementation details

On the one hand, the parameter π and *b* from (3) are learned with maximum likelihood estimation. For π , it consists of estimating it by counting the frequencies of the different patterns:

$$\pi(i) = \frac{N_i}{\sum_j N_j}$$

with N_i the number of times $X = \lambda_i$ in the training set. We model b with a gaussian law. As the estimation of the covariance matrix of size 300×300 for each class is intractable, we select the vector's mean as the observation

of each word. It results to have to estimate a mean and a variance of size 1 for each class. Therefore, for each $\lambda_i \in \Lambda_X, b_i \sim \mathcal{N}(\mu_i, \sigma_i)$, with μ_i and σ_i estimated by maximum likelihood.

About the parameters *NN^{NB}*, *NN^{MC}*, and *NN^{MC2}*, they are estimated with stochastic gradient descent algorithm using Adam (Kingma and Ba [2014]) optimizer with back-propagation (Rumelhart et al. [1986], LeCun et al. [1989]). We minimize the Cross-Entropy loss function with a learning rate of 0.001 and a mini-batch size of 64. For the IMDB dataset, where the validation set is not directly given, we construct it with 25% of the train set, drawn randomly. For each experiment, we train our model for 5 epochs, and we keep the one achieving the best score on the validation set for testing. As it is a stochastic algorithm, every experiment with a Neural Naive Bayes based model is realized five times, and we report the mean and the 95% confidence interval.

About the implementation details, all the codes are written in python. We use the Flair (Akbik et al. [2019]) library for the word embedding methods, and PyTorch (Paszke et al. [2019]) for neural functions and automatic differentiation. All experiments are realized with a CPU having 16Go RAM.

4.3 Results

We apply the usual classifier induced from Naive Bayes, the Neural Naive Bayes, the Neural Pooled MC, and the Neural Pooled MC2 to the three datasets. The accuracy errors are available in Table 1, 2, and 3, for the IMDB, SST-2, and TweetEval datasets, respectively.

As expected, one can observe an important error reduction with the neural models related to the usual classifier induced from the Naive Bayes. Indeed, for example, with FastText embedding on the IMDB dataset, this error is divided by about 4.5 with the Neural Pooled MC2. Thus, it confirms the importance of considering complex features and shows the potential of our neural models for Sentiment Analysis.

Moreover, as one can observe in Table 1, 2, and 3, increasing the Markov chain's order allows to improve results. It shows the effect of alleviating the conditional independence condition. This observation is expected as the model becomes more complex and extended. Indeed, for each $k \in \mathbb{N}$, the Pooled Markov Chain of order k is a particular case of the Pooled Markov Chain of order k + 1. To observe the limits of this case, we also apply the Neural Pooled MC(k), with $k \in \{3, 5, 7, 10\}$. All these models achieve slightly equivalent results as the Neural Pooled MC2, without significant improvements, showing the empirical limits of this method.

5 Conclusion and perspectives

In this paper, we present the original Neural Naive Bayes and Neural Pooled Markov Chain models. These models significantly improve the usual Naive Bayes classifier's performances, considering complex observations' features without constraints, modeling their parameters with Neural Network functions, and alleviating the conditional independence hypothesis. They allow to combine performance and simplicity, and present a original way to combine neural networks with probabilistic models.

Moreover, these new neural models can be viewed as original pooling methods for textual data. Indeed, starting from word embedding methods, a usual way for text embedding consists of summing the embedding of the words of the text. Our methods, which benefit from being computationally light, propose a new way to do this document embedding process and can be included in any neural architecture. Therefore, going further in this direction can be a promising perspective.

References

Daphne Koller and Nir Friedman. Probabilistic graphical models: principles and techniques. 2009.

- Martin J Wainwright and Michael Irwin Jordan. *Graphical models, exponential families, and variational inference*. Now Publishers Inc, 2008.
- Luc Devroye, László Györfi, and Gábor Lugosi. *A probabilistic theory of pattern recognition*, volume 31. Springer Science & Business Media, 2013.
- Richard O Duda, Peter E Hart, et al. Pattern classification. John Wiley & Sons, 2006.

Keinosuke Fukunaga. Introduction to statistical pattern recognition. Elsevier, 2013.

Dan Jurafsky. Speech & language processing. Pearson Education India, 2000.

Andrew Y Ng and Michael I Jordan. On discriminative vs. generative classifiers: A comparison of logistic regression and naive bayes. In *Advances in neural information processing systems*, pages 841–848, 2002.

- Vangelis Metsis, Ion Androutsopoulos, and Georgios Paliouras. Spam filtering with naive bayes-which naive bayes? In *CEAS*, volume 17, pages 28–69. Mountain View, CA, 2006.
- Bingwei Liu, Erik Blasch, Yu Chen, Dan Shen, and Genshe Chen. Scalable sentiment classification for big data analysis using naive bayes classifier. In 2013 IEEE international conference on big data, pages 99–104. IEEE, 2013.
- Sang-Bum Kim, Kyoung-Soo Han, Hae-Chang Rim, and Sung Hyon Myaeng. Some effective techniques for naive bayes text classification. *IEEE transactions on knowledge and data engineering*, 18(11):1457–1466, 2006.
- Andrew McCallum, Kamal Nigam, et al. A comparison of event models for naive bayes text classification. In AAAI-98 workshop on learning for text categorization, volume 752, pages 41–48. Citeseer, 1998.
- Charles Sutton and Andrew McCallum. An introduction to conditional random fields for relational learning. *Introduction to statistical relational learning*, 2:93–128, 2006.
- Jeffrey Pennington, Richard Socher, and Christopher D Manning. Glove: Global vectors for word representation. In *Proceedings of the 2014 conference on empirical methods in natural language processing (EMNLP)*, pages 1532–1543, 2014.
- Jacob Devlin, Ming-Wei Chang, Kenton Lee, and Kristina Toutanova. Bert: Pre-training of deep bidirectional transformers for language understanding. *arXiv preprint arXiv:1810.04805*, 2018.
- Alan Akbik, Duncan Blythe, and Roland Vollgraf. Contextual string embeddings for sequence labeling. In *COLING* 2018, 27th International Conference on Computational Linguistics, pages 1638–1649, 2018.
- Thorsten Brants. Tnt-a statistical part-of-speech tagger. arXiv preprint cs/0003055, 2000.
- Elie Azeraf, Emmanuel Monfrini, Emmanuel Vignon, and Wojciech Pieczynski. Highly fast text segmentation with pairwise markov chains. In 2020 6th IEEE Congress on Information Science and Technology (CiSt), pages 361–366. IEEE, 2021a.
- Elie Azeraf, Emmanuel Monfrini, and Wojciech Pieczynski. Using the naive bayes as a discriminative model. In 2021 13th International Conference on Machine Learning and Computing, pages 106–110, 2021b.
- Elie Azeraf, Emmanuel Monfrini, Emmanuel Vignon, and Wojciech Pieczynski. Introducing the hidden neural markov chain framework. *arXiv preprint arXiv:2102.11038*, 2021c.
- Yann LeCun, Yoshua Bengio, and Geoffrey Hinton. Deep learning. nature, 521(7553):436-444, 2015.
- Yoshua Bengio Ian Goodfellow and Aaron Courville. Deep Learning. MIT Press, 2016.
- Tony Jebara. Machine learning: discriminative and generative, volume 755. Springer Science & Business Media, 2012.
- Piotr Bojanowski, Edouard Grave, Armand Joulin, and Tomas Mikolov. Enriching word vectors with subword information. *Transactions of the Association for Computational Linguistics*, 5:135–146, 2017.
- Alexandros Komninos and Suresh Manandhar. Dependency based embeddings for sentence classification tasks. In Proceedings of the 2016 conference of the North American chapter of the association for computational linguistics: human language technologies, pages 1490–1500, 2016.
- Vinod Nair and Geoffrey E Hinton. Rectified linear units improve restricted boltzmann machines. In Icml, 2010.
- Andrew L. Maas, Raymond E. Daly, Peter T. Pham, Dan Huang, Andrew Y. Ng, and Christopher Potts. Learning word vectors for sentiment analysis. In *Proceedings of the 49th Annual Meeting of the Association for Computational Linguistics: Human Language Technologies*, pages 142–150, Portland, Oregon, USA, June 2011. Association for Computational Linguistics. URL http://www.aclweb.org/anthology/P11-1015.
- Richard Socher, Alex Perelygin, Jean Wu, Jason Chuang, Christopher D Manning, Andrew Y Ng, and Christopher Potts. Recursive deep models for semantic compositionality over a sentiment treebank. In *Proceedings of the 2013 conference on empirical methods in natural language processing*, pages 1631–1642, 2013.
- Alex Wang, Amanpreet Singh, Julian Michael, Felix Hill, Omer Levy, and Samuel R. Bowman. GLUE: A multi-task benchmark and analysis platform for natural language understanding. 2019. In the Proceedings of ICLR.
- Francesco Barbieri, Jose Camacho-Collados, Luis Espinosa-Anke, and Leonardo Neves. TweetEval:Unified Benchmark and Comparative Evaluation for Tweet Classification. In *Proceedings of Findings of EMNLP*, 2020.
- Saif Mohammad, Felipe Bravo-Marquez, Mohammad Salameh, and Svetlana Kiritchenko. Semeval-2018 task 1: Affect in tweets. In *Proceedings of the 12th international workshop on semantic evaluation*, pages 1–17, 2018.
- Quentin Lhoest, Albert Villanova del Moral, Yacine Jernite, Abhishek Thakur, Patrick von Platen, Suraj Patil, Julien Chaumond, Mariama Drame, Julien Plu, Lewis Tunstall, Joe Davison, Mario Šaško, Gunjan Chhablani, Bhavitvya Malik, Simon Brandeis, Teven Le Scao, Victor Sanh, Canwen Xu, Nicolas Patry, Angelina McMillan-Major, Philipp Schmid, Sylvain Gugger, Clément Delangue, Théo Matussière, Lysandre Debut, Stas Bekman, Pierric

Cistac, Thibault Goehringer, Victor Mustar, François Lagunas, Alexander M. Rush, and Thomas Wolf. Datasets: A community library for natural language processing, 2021.

- Diederik P Kingma and Jimmy Ba. Adam: A method for stochastic optimization. *arXiv preprint arXiv:1412.6980*, 2014.
- David E Rumelhart, Geoffrey E Hinton, and Ronald J Williams. Learning representations by back-propagating errors. *nature*, 323(6088):533–536, 1986.
- Yann LeCun, Bernhard Boser, John S Denker, Donnie Henderson, Richard E Howard, Wayne Hubbard, and Lawrence D Jackel. Backpropagation applied to handwritten zip code recognition. *Neural computation*, 1(4):541–551, 1989.
- Alan Akbik, Tanja Bergmann, Duncan Blythe, Kashif Rasul, Stefan Schweter, and Roland Vollgraf. Flair: An easy-touse framework for state-of-the-art nlp. In *Proceedings of the 2019 Conference of the North American Chapter of the Association for Computational Linguistics (Demonstrations)*, pages 54–59, 2019.
- Adam Paszke, Sam Gross, Francisco Massa, Adam Lerer, James Bradbury, Gregory Chanan, Trevor Killeen, Zeming Lin, Natalia Gimelshein, Luca Antiga, et al. Pytorch: An imperative style, high-performance deep learning library. *Advances in neural information processing systems*, 32:8026–8037, 2019.

APPENDIX

Proof of the classifier induced from the Pooled MC written discriminatively

The joint law of the Pooled MC is given with (5). For all $\lambda_i \in \Lambda_X$ and the realization $Y_{1:T} = y_{1:T}$, it can be written:

$$p(X = \lambda_i, y_{1:T}) = p(X = \lambda_i)p(y_1|X = \lambda_i)\prod_{t=1}^{I-1} p(y_{t+1}|X = \lambda_i, y_t)$$

= $p(X = \lambda_i)\frac{p(X = \lambda_i, y_1)}{p(X = \lambda_i)}\prod_{t=1}^{T-1} \frac{p(X = \lambda_i, y_t, y_{t+1})}{p(X = \lambda_i, y_t)}$
= $p(y_1)p(X = \lambda_i|y_1)\prod_{t=1}^{T-1} \frac{p(y_t)p(y_{t+1}|y_t)p(X = \lambda_i|y_t, y_{t+1})}{p(y_t)p(X = \lambda_i|y_t)}$
= $p(y_1)\prod_{t=1}^{T-1} p(y_{t+1}|y_t)L_{y_1}^{MC,1}(i)\prod_{t=1}^{T-1} \frac{L_{y_t, y_{t+1}}^{MC,2}(i)}{L_{y_t}^{MC,1}(i)}$

Therefore, the posterior law of the Pooled MC can be written using the Bayes rule:

$$p(X = \lambda_i | y_{1:T}) = \frac{L_{y_1}^{MC,1}(i) \prod_{t=1}^{T-1} \frac{L_{y_t,y_{t+1}}^{MC,1}(i)}{L_{y_t,y_{t+1}}^{MC,1}(i)}}{\sum_{\lambda_j \in \Lambda_X} L_{y_1}^{MC,1}(j) \prod_{t=1}^{T-1} \frac{L_{y_t,y_{t+1}}^{MC,2}(j)}{L_{y_t}^{MC,1}(j)}}$$
(15)

Thus, (15) allows to define the Bayes classifier with the MAP criterion of the Pooled MC as (6), ending the proof.

Proof of the classifier induced from the Pooled MC2 written discriminatively

The joint law of the Pooled MC2 is given with (7). For all $\lambda_i \in \Lambda_X$ and the realization $Y_{1:T} = y_{1:T}$, it can be written:

$$p(X = \lambda_{i}, y_{1:T}) = p(X = \lambda_{i})p(y_{1}|X = \lambda_{i})p(y_{2}|X = \lambda_{i}, y_{1})\prod_{t=1}^{T-2} p(y_{t+2}|X = \lambda_{i}, y_{t}, y_{t+1})$$

$$= p(X = \lambda_{i})\frac{p(X = \lambda_{i}, y_{1})}{p(X = \lambda_{i})}\frac{p(X = \lambda_{i}, y_{1}, y_{2})}{p(X = \lambda_{i}, y_{1})}\prod_{t=1}^{T-2} \frac{p(X = \lambda_{i}, y_{t}, y_{t+1}, y_{t+2})}{p(X = \lambda_{i}, y_{t}, y_{t+1})}$$

$$= p(y_{1}, y_{2})p(X = \lambda_{i}|y_{1}, y_{2})\prod_{t=1}^{T-2} \frac{p(y_{t+2}|y_{t}, y_{t+1})p(X = \lambda_{i}|y_{t}, y_{t+1}, y_{t+2})}{p(X = \lambda_{i}|y_{t}, y_{t+1})}$$

$$= p(y_{1}, y_{2})\prod_{t=1}^{T-2} p(y_{t+2}|y_{t}, y_{t+1})L_{y_{1}, y_{2}}^{MC2,1}(i)\prod_{t=1}^{T-2} \frac{L_{y_{t}, y_{t+1}, y_{t+2}}^{MC2,2}(i)}{L_{y_{t}, y_{t+1}, (i)}^{MC2,1}(i)}$$
(16)

Therefore, the posterior law of the Pooled MC2 can be written using the Bayes rule and (16):

$$p(X = \lambda_t | y_{1:T}) = \frac{L_{y_1, y_2}^{MC2, 1}(i) \prod_{t=1}^{T-2} \frac{L_{y_t, y_{t+1}, y_{t+2}}^{MC2, 2}(i)}{L_{y_t, y_{t+1}}^{MC1, 1}(i)}}{\sum_{\lambda_j \in \Lambda_X} L_{y_1, y_2}^{MC2, 1}(j) \prod_{t=1}^{T-2} \frac{L_{y_t, y_{t+1}, y_{t+2}}^{MC2, 2}(j)}{L_{y_t, y_{t+1}}^{MC1, 1}(j)}}$$
(17)

Thus, (17) allows to define the Bayes classifier with the MAP criterion of the Pooled MC2 as (8), ending the proof.