Robust and Accurate Object Detection via Self-Knowledge Distillation

Weipeng Xu¹ Pengzhi Chu¹ Renhao Xie¹ Xiongziyan Xiao¹ Hongcheng Huang^{1*}

¹Shanghai Jiao Tong University

Abstract

Object detection has achieved promising performance on clean datasets, but how to achieve better tradeoff between the adversarial robustness and clean precision is still under-explored. Adversarial training is the mainstream method to improve robustness, but most of the works will sacrifice clean precision to gain robustness than standard training. In this paper, we propose Unified Decoupled Feature Alignment (UDFA), a novel fine-tuning paradigm which achieves better performance than existing methods, by fully exploring the combination between self-knowledge distillation and adversarial training for object detection. We first use decoupled fore/back-ground features to construct self-knowledge distillation branch between clean feature representation from pretrained detector (served as teacher) and adversarial feature representation from student detector. Then we explore the self-knowledge distillation from a new angle by decoupling original branch into a self-supervised learning branch and a new selfknowledge distillation branch. With extensive experiments on the PASCAL-VOC and MS-COCO benchmarks, the evaluation results show that UDFA can surpass the standard training and state-of-the-art adversarial training methods for object detection. For example, compared with teacher detector, our approach on GFLV2 with ResNet-50 improves clean precision by 2.2 AP on PASCAL-VOC; compared with SOTA adversarial training methods, our approach improves clean precision by 1.6 AP, while improving adversarial robustness by 0.5 AP. Our code will be available at https://github.com/grispeut/udfa.

1. Introduction

Deep learning has made a significant breakthrough in many computer vision tasks such as classification [12, 14, 19], object detection [25, 26, 28] and instance segmentation [4, 18]. However, adversarial samples [9, 15, 42, 49] are still viewed as a troublesome threat to deep learning models. Adversarial samples are crafted for leading deep learning



Figure 1. Vanilla (standard training) v.s. UDFA on different settings. Top: For clean images, UDFA can correctly detect some objects (e.g., "pottedplant" and "bus") missed by the vanilla detector, especially in an image which exists multiple objects. Middle: For adversarial images, UDFA can reduce false detection result (e.g., "person") and increase the confidence of true detection result (e.g., "train"). Bottom: For natural corrupted images, UDFA generates more precise location for "horse" and the vanilla detector produces a false positive for "train" after the image is corrupted by blur. Zoom in for more visual details.

models to make wrong predictions by adding imperceptible perturbations to clean images. Generally, when the knowledge of structures and parameters of a given model is available, various methods can successfully fool the model with so called white-box attack [15, 27, 33, 49].

In order to improve the model robustness, many efforts have been made to defend adversarial attack [15, 32, 33, 35, 37, 44]. Among them, adversarial training [15, 33] has been

^{*}Corresponding author.

demonstrated to be the most effective method so far. Based on adversarial training, a number of approaches have been proposed to enhance its performance further. For example, AWP [47] forms a double-perturbation mechanism in the adversarial training framework; TRADES [54] optimizes an upper bound of adversarial risk to balance accuracy and robustness; MART [45] adds an extra regularization of misclassified examples in adversarial training. Although the above approaches have verified their effectiveness on classification task, they do not extend their work to the object detection task. Compared with classification task, detection requires predicting the locations of semantic objects, which is complicated but also important.

To improve the robustness of object detection models, Zhang et al. [53] first present a method to combine adversarial training with detection tasks by using task oriented domain to generate adversarial samples in adversarial training (denoted as TOD-AT). Chen et al. [5] further propose classwise adversarial training especially for the situations where multiple objects of different classes exist in single image. The above two works can indeed enhance adversarial robustness of detectors than standard training. However, performance on clean datasets drops significantly (about a drop of 20% mAP on PASCAL-VOC [13]), which is not conductive to real-world applications. In order to balance clean precision and robustness, Feature Alignment [51] proposes to guide the outputs of middle layers for better adversarial training (denoted as Vanilla-FA), which builds on adversarial training, knowledge distillation, and self-supervised learning. Although Vanilla-FA can mitigate the drop of clean precision and boost robustness of detectors, the clean precision is still lower than standard training. For robust and accurate object detection, Det-AdvProp [8] combines TOD-AT with AdvProp [48], making clean precision and robustness outperform standard training. To the best of our knowledge, Det-AdvProp is the state-of-the-art (SOTA) result in adversarial-training-based algorithms for object detection, which does not sacrifice clean accuracy to gain robustness. However, on PASCAL-VOC benchmark, we find that Det-AdvProp fails to obtain improvements over pretrained detector on clean precision when we apply corrupted augmentation [36] (an effective way to boost natural corrupted robustness) during training.

This paper aims at building more accurate and robust detectors. Motivated by Vanilla-FA, we propose a Unified Decoupled Feature Alignment (UDFA) framework, which can largely improve the performance than Vanilla-FA. Besides, UDFA outperforms standard training (shown in Figure 1) and Det-AdvProp in terms of clean precision and robustness. Vanilla-FA uses additional Knowledge-Distilled Feature Alignment (KDFA) branch and Self-Supervised Feature Alignment (SSFA) branch to promote adversarial training. KDFA constructs contrastive loss between student and teacher; SSFA constructs contrastive loss between adversarial images and clean images from student. However, the interactions and dependencies of two branches have not been explored. They directly push student to imitate different feature representations from knowledge distillation and self-supervised learning, which will result in conflicts or competitions. We conjecture that the inner compromise leads to the sub-optimal results. Potential conflict in Vanilla-FA will be analyzed in Section 3.1. In light of the lessons above, we propose to unify the two independent branches by knowledge distillation. We find that original KDFA branch can essentially be viewed as a self-supervised learning branch and a new knowledge distillation branch (described in Section 3.2). Therefore, our UDFA framework is composed of an original KDFA branch and two decoupled sub-branches, which can address the conflict in theory. This paper aims at exploring a novel fine-tuning paradigm by self-knowledge distillation, so we use pretrained detector as teacher. In addition, we adopt DeFeat [16] to fit it into the feature alignment framework. We show that decoupled features can improve the performance than global pooling feature used in Vanilla-FA. With extensive experiments on PASCAL-VOC [13] and MS-COCO [30] benchmarks, the results demonstrate that our UDFA can effectively improve the clean accuracy and robustness than SOTA algorithms. To push the limit of our approach, we also verify the effectiveness of UDFA on natural corrupted datasets. The main contributions of our work can be summarized as follows:

- To our best knowledge, our approach is the first distillation-based approach which does not sacrifice clean precision to gain robustness in adversarial training. This work demonstrates the strength of knowledge distillation in the field of adversarial training.
- We explain the self-knowledge distillation in adversarial training from a new perspective by viewing self-supervised learning as a sub-branch of original self-knowledge distillation branch. Then we propose UDFA, a unified framework, which surpasses the SOTA adversarial-training-based methods on PASCAL-VOC and MS-COCO.

2. Related Work

Adversarial Attack. Adversarial attack for classification and object detection has been extensively studied recently [15, 21–23, 27, 33, 34, 49]. Existing approaches in adversarial attack can be categorized into two groups: whitebox attack [15, 27, 33, 49] and black-box attack [21–23, 34]. White-box attack is more effective in testing the robustness of deep learning models, and black-box attack is more important in testing the transferability and strength of adversarial attack. Projected gradient descent (PGD) [33] is a

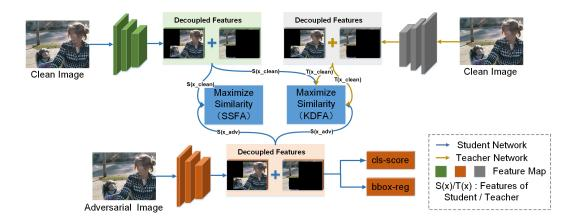


Figure 2. The overall pipeline of UDFA. The SSFA module constructs feature loss from student detector, and the KDFA module constructs feature loss between teacher and student. Several feature alignment branches can be viewed as a unified self-distillation process.

powerful white-box attack when network structures and parameters are available.

Adversarial Training in Object Detection. Adversarial training [15,33] is mainstream method to improve adversarial robustness of deep learning models. For the robustness of object detector, Zhang et al. [53] take an initial step towards adversarially robust detector training. They decompose adversarial training into classification and localization domains to fit it into detection tasks. [5] proposes classwise adversarial training by decomposing the overall loss into class-wise losses. [51] proposes Feature Alignment to balance clean precision and robustness, which uses extra knowledge distillation branch and self-supervised learning branch in adversarial training. The above works all sacrifice clean accuracy more or less in adversarial training than standard training. Det-AdvProp [8] extends AdvProp [48] to the the scenario of object detection, which can get higher clean precision and robustness than standard training and AutoAugment [10].

Knowledge Distillation and Self-Supervised Learning in Object Detection. Knowledge distillation has been widely adopted in model compression [20, 31, 39]. For compressing detection models, [2] proposes to distill all components across neck features and detection heads. [24] proposes to distill the feature knowledge from region proposals. [43] proposes to distill fine-grained features from foreground object regions. [16] proposes to decouple the fore/back-ground features during knowledge distillation. Self-supervised contrastive learning has achieved SOTA performance in image classification [6, 7, 17]. Recently, some works focus on advancing self-supervised learning for object detection. Instance Localization [52] proposes to learn region-level representations by copy-pasting instances onto background images. DetCo [50] proposes to build contrastive loss across the global and local representations.

3. Methods

In this section, we first analyze the potential drawbacks in Vanilla-FA [51], and then propose decoupled knowledgedistilled feature alignment branches to tackle the conflict. Finally, we introduce UDFA shown in Figure 2.

3.1. Potential Conflict in Vanilla-FA

Vanilla-FA proposes Knowledge-Distilled Feature Alignment (KDFA) and Self-Supervised Feature Alignment (SSFA) to guide the output of intermediate feature layer. Without loss of generality, the norm $\|\cdot\|$ is used to measure the distance between two feature vectors, which can be formulated as follows:

$$\mathcal{L}_{\text{feal}} = \|S(x_{adv}) - T(x_{clean})\|_p, \tag{1}$$

$$\mathcal{L}_{\text{fea2}} = \|S(x_{adv}) - S(x_{clean})\|_p, \tag{2}$$

where x_{clean} , x_{adv} , $S(\cdot)$, $T(\cdot)$ are clean images, adversarial images, feature extractor of student and teacher. And p specifies a particular norm. \mathcal{L}_{fea1} denotes KDFA branch, which guides $S(x_{adv})$ to imitate $T(x_{clean})$. \mathcal{L}_{fea2} denotes SSFA branch between $S(x_{adv})$ and $S(x_{clean})$, which are generated from student detector.

 $S(x_{clean})$ and $T(x_{clean})$ are served as soft labels to guide the learning of $S(x_{adv})$. Nevertheless, KDFA and SSFA are two independent branches and $S(x_{clean})$ is mutable during the training process. Therefore we can not ensure the credibility of $S(x_{clean})$ in the guiding process. Intuitively, mutable $S(x_{clean})$ will make SSFA task easier to achieve than KDFA. We conjecture the inconsistency of KDFA and SSFA can bring imbalanced competitions during training, which is the main reason why clean precision is lower than standard training in Vanilla-FA. Moreover, inconsistent soft labels might hurt the distillation performance, leading to further potential conflicts and suboptimal results.

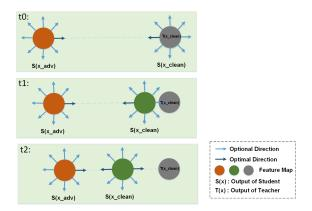


Figure 3. The states of feature vectors from different source during the training process.

3.2. Decoupled Knowledge-Distilled Feature Alignment Branches

We propose decoupled knowledge-distilled feature alignment branches to avoid potential conflict between vanilla KDFA and SSFA branch. Following the triangle inequality, we can disentangle vanilla KDFA branch into two sub-branches, which can be expressed as follows:

$$\mathcal{L}_{\text{fea3}} = \|S(x_{clean}) - T(x_{clean})\|_p, \tag{3}$$

$$\mathcal{L}_{\text{fea1}} \le \mathcal{L}_{\text{fea2}} + \mathcal{L}_{\text{fea3}},\tag{4}$$

where $\mathcal{L}_{\text{fea3}}$ denotes a new KDFA branch between $S(x_{clean})$ and $T(x_{clean})$. In feature alignment framework, initial state can be expressed as subfigure t0 in Figure 3 when we use the teacher detector to initialize student detector. In that case $S(x_{clean})$ and $T(x_{clean})$ are completely coincident in feature space. When we minimize $\mathcal{L}_{\text{fea2}} + \mathcal{L}_{\text{fea3}}$, the optimal directions of $S(x_{clean})$ and $S(x_{adv})$ can be determined, as shown in subfigure t0 and subfigure t1 of Figure 3. Finally, $\mathcal{L}_{\text{fea2}} + \mathcal{L}_{\text{fea3}}$ will converge in a balanced state in total loss function, as shown in subfigure t2 of Figure 3. During the training process, $S(x_{adv}) - S(x_{clean})$ and $S(x_{clean}) - T(x_{clean})$ are always the same direction in feature space. Specifically, $\mathcal{L}_{\text{fea1}}$ and $\mathcal{L}_{\text{fea2}} + \mathcal{L}_{\text{fea3}}$ are exactly equivalent when p = 1.

Theoretically, minimizing \mathcal{L}_{fea1} and minimizing $\mathcal{L}_{fea2} + \mathcal{L}_{fea3}$ have the same optimal solutions, namely $S(x_{adv})$, $S(x_{clean})$ and $T(x_{clean})$ coinciding in feature space. However, the parameters of student model are different from teacher during the training process. Therefore the optimal solutions are almost impossible to obtain under total loss function in detection task. However, when $\mathcal{L}_{fea2} + \mathcal{L}_{fea3}$ or \mathcal{L}_{fea1} converges in a balanced state, $S(x_{clean})$ and $S(x_{adv})$ will be constrained to the manifold of $T(x_{clean})$ in feature space. [41] demonstrates that on-manifold adversarial samples can boost generalization capability in classification. Also we argue that decoupled knowledge-distilled feature alignment branches constrains $S(x_{adv})$, $S(x_{clean})$ and $T(x_{clean})$ in the same manifold, which can boost generalization capability across adversarial samples and clean samples in object detection.

3.3. UDFA Framework

Based on the above analysis, UDFA is designed by adding a new KDFA branch between $S(x_{clean})$ and $T(x_{clean})$ based on Vanilla-FA. The overall architecture of UDFA is illustrated in Figure 2. The teacher detector is trained on clean datasets with standard training setting, and served as pretrained model to initialize student in adversarial training. For fair comparisons, we do not use more powerful teacher in our UDFA framework. Therefore, UDFA is essentially a self-distillation process, which aims at exploring more information from pretrained detector. Unlike traditional knowledge distillation, our framework also involves self-supervised learning branch to improve robustness, and aims at addressing the conflict between original knowledge distillation task and self-supervised learning task. $S(x_{clean})$ in \mathcal{L}_{fea2} will be conducted stop-grad operation inspired by SimSiam [7]. In order to improve the effectiveness of distillation, we adopt decoupled fore/background features [16] instead of global pooling feature used in Vanilla-FA. Compare with global pooling feature, decoupled features contains location information by distinguishing foreground and background feature, more friendly to object detection task. The overall training targets can be summarized as:

$$\mathcal{L}_{total} = \alpha * (\mathcal{L}_{cls}(x_{clean}) + \mathcal{L}_{loc}(x_{clean})) + (1 - \alpha) * (\mathcal{L}_{cls}(x_{adv}) + \mathcal{L}_{loc}(x_{adv})) + \beta * \mathcal{L}_{fea}(x_{clean}, x_{adv}),$$
(5)

where $\mathcal{L}_{loc}(\cdot)$ is the location loss of detector (e.g., GIoU loss [38]) and $\mathcal{L}_{cls}(\cdot)$ is the classification loss (e.g., focal loss [29]). α is the weight to balance the detection loss of clean images and adversarial images. $\mathcal{L}_{fea}(\cdot)$ is the feature alignment loss in UDFA. β controls the trade-off between detection loss and feature alignment loss.

Feature Alignment Loss. Feature alignment loss \mathcal{L}_{fea} is composed of (1) KDFA loss $\mathcal{L}_{\text{fea1}}$ between $S(x_{adv})$ and $T(x_{clean})$; (2) SSFA loss $\mathcal{L}_{\text{fea2}}$ between $S(x_{adv})$ and $S(x_{clean})$; (3) KDFA loss $\mathcal{L}_{\text{fea3}}$ between $S(x_{clean})$ and $T(x_{clean})$. The complete feature alignment loss can be expressed as follows:

$$\mathcal{L}_{\text{fea}}(x_{clean}, x_{adv}) = \lambda * \mathcal{L}_{\text{fea3}}(S(x_{clean}), T(x_{clean})) + \mathcal{L}_{\text{fea1}}(S(x_{adv}), T(x_{clean})) + \mathcal{L}_{\text{fea2}}(S(x_{adv}), S(x_{clean})).$$
(6)

Specifically, λ is equal to 1 in UDFA framework, and $\lambda = 0$ is the case of Vanilla-FA.

For feature alignment loss, UDFA uses ℓ_2 norm to measure the distance of feature maps, namely p = 2. Unlike

Algorithm 1: UDFA with AdvProp

Input: Dataset \mathcal{D}

Output: Learned model parameter θ

- 1: **for** each training epoch **do**
- 2: Sample a random batch $x_{clean} \sim \mathcal{D}$
- 3: Generate x_{adv} with auxiliary batchnorm based on Eq (8)
- 4: Generate $S(x_{adv})$ with auxiliary batchnorm
- 5: Generate $S(x_{clean})$ with main batchnorm
- 6: Compute $\mathcal{L}_{cls}(x_{adv})$ and $\mathcal{L}_{loc}(x_{adv})$ with auxiliary batchnorm
- 7: Compute $\mathcal{L}_{cls}(x_{clean})$ and $\mathcal{L}_{loc}(x_{clean})$ with mian batchnorm
- 8: Compute total loss \mathcal{L}_{total} based on Eq (5)
- 9: Perform a step of gradient descent min \mathcal{L}_{total}
- 10: end for

Vanilla-FA only using the output of backbone, UDFA uses multi-level features from feature pyramid network to transfer dark knowledge, which can provide more powerful supervised information to guide feature alignment. Motivated by [16], \mathcal{L}_{feai} is defined as follows:

$$\mathcal{L}_{feai}(\mathcal{S}, \mathcal{T}) = \frac{\gamma_{bg}}{N_{bg}} \sum_{h=1}^{H} \sum_{w=1}^{W} (1 - M_{h,w}) \left(\mathcal{S}_{h,w} - \mathcal{T}_{h,w}\right)^{2} + \frac{\gamma_{fg}}{N_{fg}} \sum_{h=1}^{H} \sum_{w=1}^{W} M_{h,w} \left(\mathcal{S}_{h,w} - \mathcal{T}_{h,w}\right)^{2}, \quad i = 1, 2, 3$$
(7)

where S and T denote feature map from student or teacher. N_{fg} and N_{bg} are the number of elements in foreground regions and background regions. γ_{fg} and γ_{bg} are trade-off parameters in fore/back-ground features. M is the binary mask of feature map corresponding to input image. h and w denote the size of feature map.

Adversarial Attack in UDFA. In this paper, we use typical and powerful PGD to generate adversarial samples. Generally, the k-step PGD (PGD-k) attack can be expressed as follows:

$$x^{t+1} = \mathcal{P}(x^t + \frac{\varepsilon}{k}\operatorname{sign}(\nabla_x(\mathcal{L}_{\operatorname{cls}}(x^t) + \mathcal{L}_{\operatorname{loc}}(x^t)))), \quad (8)$$

where ε is the perturbation budget. k is PGD steps, equivalent to the number of iterations to generate final adversarial samples for a given image. \mathcal{P} denotes projection operation $\{x^t \mid ||x^t - x_{clean}||_{\infty} \le \varepsilon\}$. x^0 is equivalent to x_{clean} . During training, we adopt PGD-1 to generate x_{adv} . During test, different PGD steps are utilized to evaluate the adversarial robustness of detectors.

UDFA with AdvProp. Similar to AdvProp, we use one auxiliary batchnorm to take account of adversarial samples during training, and use the main batchnorm for inference. More concretely, x_{adv} , $\mathcal{L}_{cls}(x_{adv})$, $\mathcal{L}_{loc}(x_{adv})$ and $S(x_{adv})$ are computed with auxiliary batchnorm. $\mathcal{L}_{cls}(x_{clean})$, $\mathcal{L}_{loc}(x_{clean})$ and $S(x_{clean})$ are computed with the main batchnorm. The overall framework of UDFA with AdvProp is described in Algorithm 1.

4. Experiment

4.1. Datasets and Metrics

PASCAL-VOC. PASCAL-VOC dataset contains 20 object classes, and we adopt the standard "07+12" protocol. The training set is the union of VOC 2007 trainval and VOC 2012 trainval with a total of 16,551 images. The test set is VOC 2007 test with a total of 4,952 images.

MS-COCO. MS-COCO dataset contains 80 object classes. We use train2017 and minitrain2017 [40] for training. The train2017 set contains a total of 118,287 images. The minitrain2017 set is used for more ablation studies, containing 25K images. For testing adversarial robustness, we use val2017 with a total of 5K images. For testing clean precision, we use val2017 and test-dev2017.

Natural Corruptions Benchmark. [36] presents a benchmark for assessing the impact of image quality degradation on the performance of detection models. The benchmark includes 15 types of algorithmically generated corruptions from noise, blur, weather and digital categories. Each type of corruption has 5 severity levels with a total of 75 distinct corruptions.

Metrics. We consider typical Average Precision as evaluation metric, i.e., AP(IoU = .50 : .05 : .95), AP50, AP75. For natural corrupted robustness, we use mean performance under corruption (mPC) as evaluation metric, which can be expressed as follows:

mPC =
$$\frac{1}{N_c} \sum_{c=1}^{N_c} \frac{1}{N_s} \sum_{s=1}^{N_s} P_{c,s},$$
 (9)

where $P_{c,s}$ is the performance with corruption c under severity level s. N_c and N_s denote the number of corruptions and severity levels.

4.2. Implementation Details

We conduct experiments across one-stage detectors (e.g. GFLV1 [26] and GFLV2 [25]) and two-stage detectors (e.g. Faster-RCNN [28]) with ResNet [19] backbone of different scales. We use MMDetection [3] as the codebase and provide a modified version for various adversarial training algorithms. All the pre-trained detectors (also served as teacher detectors in our work) fine-tuned from ImageNet

meth	bod		clean AP			adv AP	
meur	lou	AP	AP50	AP75	AP	AP50	AP75
	PRE	50.6	74.1	54.8	5.0	16.3	1.9
	STD	49.4 (-1.2)	71.6 (-2.5)	53.7 (-1.1)	5.9 (+0.9)	18.9 (+2.6)	2.5 (+0.6)
	Vanilla-AT	48.8 (-1.8)	70.5 (-3.6)	52.3 (-2.5)	10.3 (+5.3)	25.9 (+9.6)	6.4 (+4.5)
GFLV1-Res18	TOD-AT	49.0 (-1.6)	70.2 (-3.9)	53.2 (-1.6)	10.5 (+5.5)	25.7 (+9.4)	6.9 (+5.0)
	Vanilla-FA	49.4 (-1.2)	71.4 (-2.7)	53.5 (-1.3)	10.8 (+5.8)	29.3 (+13.0)	5.9 (+4.0)
	Det-AdvProp	51.0 (+0.4)	73.7 (-0.4)	55.5 (+0.7)	7.5 (+2.5)	22.1 (+5.8)	3.7 (+1.8)
	UDFA (ours)	51.5 (+0.9)	74.1 (+0.0)	56.0 (+1.2)	11.0 (+6.0)	29.5 (+13.2)	5.9 (+4.0)
	PRE	51.1	74.6	55.3	5.9	17.1	3.2
	STD	50.1 (-1.0)	72.5 (-2.1)	54.3 (-1.0)	7.2 (+1.3)	20.4 (+3.3)	3.9 (+0.7)
	Vanilla-AT	48.7 (-2.4)	70.4 (-4.2)	52.3 (-3.0)	10.4 (+4.5)	25.9 (+8.8)	6.7 (+3.5)
GFLV2-Res18	TOD-AT	48.7 (-2.4)	70.3 (-4.3)	52.4 (-2.9)	10.7 (+4.8)	26.6 (+9.5)	7.2 (+4.0)
	Vanilla-FA	49.4 (-1.7)	71.4 (-3.2)	53.1 (-2.2)	11.2 (+5.3)	28.9 (+11.8)	6.8 (+3.6)
	Det-AdvProp	51.4 (+0.3)	73.8 (-0.8)	55.5 (+0.2)	8.1 (+2.2)	22.7 (+5.6)	4.6 (+1.4)
	UDFA (ours)	52.2 (+1.1)	74.8 (+0.2)	56.3 (+1.0)	12.4 (+6.5)	31.2 (+14.1)	7.6 (+4.4)
	PRE	54.9	77.6	59.7	7.2	20.2	3.9
	STD	53.9 (-1.0)	75.7 (-1.9)	58.5 (-1.2)	8.5 (+1.3)	23.9 (+3.7)	4.7 (+0.8)
	Vanilla-AT	53.1 (-1.8)	74.3 (-3.3)	58.0 (-1.7)	13.7 (+6.5)	32.6 (+12.4)	9.4 (+5.5)
GFLV2-Res34	TOD-AT	53.4 (-1.5)	74.9 (-2.7)	57.8 (-1.9)	14.4 (+7.2)	33.8 (+13.6)	10.0 (+6.1)
	Vanilla-FA	53.6 (-1.3)	75.3 (-2.3)	58.5 (-1.2)	14.1 (+6.9)	33.9 (+13.7)	9.3 (+5.4)
	Det-AdvProp	55.8 (+0.9)	77.3 (-0.3)	61.4 (+1.7)	10.3 (+3.1)	27.5 (+7.3)	6.2 (+2.3)
	UDFA (ours)	56.1 (+1.2)	77.8 (+0.2)	61.3 (+1.6)	14.8 (+7.6)	35.6 (+15.4)	9.9 (+6.0)

Table 1. Evaluation results on PASCAL-VOC. PRE is pretrained detector. STD denotes standard training. Our proposed UDFA consistently outperforms existing methods under AP(IoU = .50 : .05 : .05) and AP50 metric.

[11] pre-trained classifiers. The experiments of standard training and various adversarial training methods use the same hyper-parameter settings. To be more specific, we use SGD optimizer with initial learning rate, 10^{-2} , momentum, 0.9, weight decay 0.0001. For adversarial training, α , β are set to 0.5, 1.0 respectively. In order to reduce the catastrophic overfitting phenomenon [1, 46], we use a small step size in PGD-1 training following Vanilla-FA [51]. The step size is set to 2/255 for training. In particular, original TOD-AT uses a large step size (8/255) and only uses adversarial samples for training. Experiments in [51] demonstrate that adding clean samples and using a small step size can largely improve performance over results in the work of Zhang et al. [53]. For PASCAL-VOC and minitrain2017 of MS-COCO datasets, we repeat sampling each image three times during each epoch. Unless otherwise stated, we apply standard 1x learning schedule (12 epochs), which decays at 9th and 12th epochs respectively with decay factor 0.1.

4.3. Comparison with Existing Methods

We first verify the effectiveness of our proposed UDFA on typical one-stage detector GFLV1 and GFLV2. Comparison of the results on PASCAL-VOC benchmark are shown in Table 1. For adversarial robustness, we use different PGD steps to generate adversarial samples with a standard perturbation budget setting (8/255) for test, i.e., $\varepsilon = 8$. Without loss of generality, we also report the average adversarial AP under different steps (1,2,4), which is denoted as adv AP. See Appendix A for the corresponding performance under different PGD steps. We also use standard settings (without adversarial training) to fine-tune pretrained detector for a fair comparison, and denote it as STD. It is observed that STD obtains lower clean AP and higher adv AP than pretrained detector. According to our previous experience, we will attribute the decline in clean precision to the overfitting phenomenon. However, the improvement on robustness demonstrates that there might be a tradeoff between clean accuracy and robustness even without adversarial training settings. For adversarial training algorithms, similar to the previous observations, Vanilla-AT, TOD-AT and Vanilla-FA will hurt clean average precision than standard training. Det-AdvProp can improve clean average precision and robustness than standard training. We can find that for the APand AP50 metric, our UDFA achieves the best performance across clean dataset and adversarial dataset. For more strict AP75 metric, UDFA can achieve better or comparable performance compared with existing methods. In particular, UDFA can improve student by about 1.0 clean AP than teacher detector across GFLV1 and GFLV2. Also UDFA can improve adv AP by at least 6.0 points over teacher.

4.4. Influence of Hyper-parameters

We further examine the impacts of different hyperparameters on clean precision and robustness. There are three main hyper-parameters in the UDFA, λ , γ_{fg} and γ_{bg} . In order to verify the effectiveness of decoupled features and decoupled branches, we explore different combinations of hyper-parameters for ablation study. Considering that the magnitude of gradients from foreground regions are larger than that from background regions, γ_{bg} is larger than γ_{fg} to balance gradients in our experiments.

As shown in Table 2, we can find that decoupled

	\ \		γ_{bg}		clean A	Р		adv AP				
model		γ_{fg}	γ_{bg}	AP	AP50	AP75	AP	AP50	AP75			
	V	anilla-I	FA	49.4	71.4	53.5	10.8	29.3	5.9			
	0.0	0.0	6.0	49.8	71.6	53.8	10.6	28.7	5.8			
	0.0	1.0	6.0	50.4	71.9	55.1	10.9	29.1	6.5			
GFLV1-R18	0.0	1.0	8.0	50.3	72.6	54.5	10.8	29.5	6.0			
	1.0	0.0	6.0	51.1	73.3	55.9	11.1	30.3	6.0			
	1.0	1.0	6.0	51.5	74.1	56.0	11.0	29.5	5.9			
	1.0	1.0	8.0	51.5	74.0	55.9	11.0	30.7	6.2			
	Vanilla-		FA	49.4	71.4	53.1	11.2	28.9	6.8			
	0.0	0.0	6.0	50.3	72.3	54.7	11.7	29.3	7.6			
	0.0	1.0	6.0	50.8	73.0	54.7	11.8	29.9	7.5			
GFLV2-R18	0.0	1.0	8.0	51.0	73.7	55.5	11.3	29.6	6.7			
	1.0	0.0	6.0	51.9	74.3	56.4	12.8	31.6	8.1			
	1.0	1.0	6.0	52.2	74.8	56.3	12.4	31.2	7.6			
	1.0	1.0	8.0	52.2	74.8	56.8	12.2	31.1	7.6			
	V	anilla-I	FA	53.6	75.3	58.5	14.1	33.9	9.3			
	0.0	0.0	6.0	54.8	76.8	59.7	15.5	36.4	11.3			
	0.0	1.0	6.0	54.9	76.5	59.8	15.0	35.4	10.8			
GFLV2-R34	0.0	1.0	8.0	55.1	76.6	60.0	15.5	36.2	11.2			
	1.0	0.0	6.0	55.8	77.4	60.7	14.0	34.2	9.0			
	1.0	1.0	6.0	56.1	77.8	61.3	14.8	35.6	9.9			
	1.0	1.0	8.0	56.0	77.8	60.9	14.5	34.7	10.0			

Table 2. Different combinations of hyper-parameters for ablation study. Compared with Vanilla-FA, the decoupled features and decoupled feature alignment branches can obtain improvements under different settings.

fore/back-ground features ($\gamma_{fg} > 0$ or $\gamma_{bg} > 0$) and the decoupled knowledge-distilled feature alignment branches ($\lambda = 1$) can both improve the clean precision than Vanilla-FA. More concretely, when we use default setting $\gamma_{fg} = 1$ and $\gamma_{bg} = 6$, decoupled features boosts GFLV1 and GFLV2 by 1.0 to 1.4 clean AP, and decoupled branches can further improve 2.1 to 2.8 clean AP than Vanilla-FA. Specifically, if we only use background feature to distill knowledge, there are also an improvement in clean AP than Vanilla-FA. But combining background feature with foreground feature can get better results. We can also see that the clean AP is not sensitive to different (γ_{fg}, γ_{bg}) pairs in a certain range.

For robustness, the result of adv AP is shown is Table 2, and performance under different PGD steps is shown in Appendix A. On GFLV1-Res18, decoupled features can obtain comparable robustness than Vanilla-FA, and overall UDFA can improve robustness by 0.2 adv AP. On GFLV2-Res18, decoupled features and decoupled branches can consistently improve the robustness than Vanilla-FA. On GFLV2-Res34, although adding decoupled branches lowers accuracy by 0.2 adv AP than only using decoupled features in the default setting $\gamma_{fg} = 1$ and $\gamma_{bg} = 6$, overall UDFA still improve 0.7 adv AP than Vanilla-FA baseline.

4.5. Combine UDFA with AdvProp

Based on UDFA framework, we further explore the effectiveness of combining UDFA with AdvProp. To verify this, we conduct more experiments on GFLV2 and Faster-RCNN with various backbones. The results of GFLV2 are presented in Table 3. It is observed that the version of UDFA with AdvProp improves the clean precision by

method	backbone		clean AF)	adv AP					
		AP	AP50	AP75	AP	AP50	AP75			
PRE	Res-18	51.1	74.6	55.3	5.9	17.1	3.2			
STD	Res-18	50.1	72.5	54.3	7.2	20.4	3.9			
Det-AdvProp	Res-18	51.4	73.8	55.5	8.1	22.7	4.6			
UDFA (ours)	Res-18	52.9	75.9	57.6	9.1	24.6	5.1			
PRE	Res-34	54.9	77.6	59.7	7.2	20.2	3.9			
STD	Res-34	53.9	75.7	58.5	8.5	23.9	4.7			
Det-AdvProp	Res-34	55.8	77.3	61.4	10.3	27.5	6.2			
UDFA (ours)	Res-34	57.3	79.0	62.6	10.6	28.4	6.2			
PRE	Res-50	53.6	76.4	58.6	7.5	22.4	3.6			
STD	Res-50	51.7	73.2	56.5	8.5	24.1	4.4			
Det-AdvProp	Res-50	54.2	75.1	59.1	10.9	29.6	6.3			
UDFA (ours)	Res-50	55.8	77.2	60.8	11.4	30.9	6.7			

Table 3. Verify effectiveness of UDFA with AdvProp on one-stage detector (GFLV2).

method	backbone		clean AF	•	adv AP						
method	buckbone	AP	AP50	AP75	AP	AP50	AP75				
PRE	Res-18	48.5	77.0	52.2	1.8	6.0	0.9				
STD	Res-18	47.4	74.0	51.9	2.0	6.8	0.7				
Det-AdvProp	Res-18	48.5	75.3	52.8	3.4	10.1	1.8				
UDFA (ours)	Res-18	50.8	77.3	55.7	3.9	11.0	2.2				
PRE	Res-34	52.9	78.5	58.3	3.2	9.5	1.5				
STD	Res-34	51.8	76.8	57.4	3.4	10.0	1.3				
Det-AdvProp	Res-34	53.6	77.8	59.4	5.8	15.0	3.8				
UDFA (ours)	Res-34	55.7	79.9	62.1	5.9	15.0	4.1				
PRE	Res-50	51.4	78.3	56.2	3.0	9.4	1.4				
STD	Res-50	49.9	75.7	54.5	2.8	9.3	1.0				
Det-AdvProp	Res-50	51.8	76.9	56.7	5.3	14.6	3.0				
UDFA (ours)	Res-50	54.0	78.7	60.2	5.2	14.7	3.1				

Table 4. Verify effectiveness of UDFA with AdvProp on two-stage detector (Faster-RCNN).

 $+1.5 \sim +1.6$ AP than SOTA algorithm Det-AdvProp. For robustness, our approach improves by $+0.3 \sim +1.0$ AP.

For Faster-RCNN, considering that Det-AdvProp does not conduct experiments on two-stage detectors, we first extend Det-AdvProp to Faster-RCNN. Det-AdvProp disentangles classification and localization loss to generate adversarial samples for training. Intuitively, we set \mathcal{L}_{loc} consisting of $\mathcal{L}_{roi-loc}$ and $\mathcal{L}_{rpn-loc}$, \mathcal{L}_{cls} consisting of $\mathcal{L}_{roi-cls}$ and $\mathcal{L}_{rpn-cls}$. As shown in Table 4, we can find that our approach can improve at least 2.1 clean AP while obtain comparable adversarial robustness.

4.6. Results on MS-COCO

We further conduct experiments on MS-COCO to verify our approach. The pretrained detector is trained with 1x schedule, and other methods are trained with 3x (36 epochs) schedule. The results of GFLV2-Res34 trained on train2017 are summarized in Table 5. It is observed that UDFA obtains consistent improvement on val2017 and testdev2017. For example, UDFA improves clean precision by 1.7 AP over Det-AdvProp on val2017 set, and improves clean precision by 1.9 AP on test-dev2017. For eablation

method	dataset	AP	AP50	AP75	APl	APm	APs
PRE	val2017	39.7	56.9	43.3	52.5	43.5	22.1
STD	val2017	38.6	56.2	41.6	52.0	41.1	20.6
Det-AdvProp	val2017	40.1	57.8	43.3	53.2	42.5	22.1
UDFA (ours)	val2017	41.8	59.6	45.2	55.7	44.9	23.9
PRE	test-dev2017	40.0	57.5	43.5	50.5	42.9	21.9
STD	test-dev2017	38.9	56.5	41.9	50.2	40.7	20.7
Det-AdvProp	test-dev2017	40.4	58.1	43.7	52.4	42.1	21.2
UDFA (ours)	test-dev2017	42.3	60.3	46.0	53.9	44.8	23.1

Table 5. Clean precision on coco val2017 and test-dev2017.

method	backbone	0	1	2	3	4	5	6	7	8
STD	Res-18	28.3	6.6	5.8	5.4	5.2	5.2	5.2	5.2	5.2
Det-AdvProp	Res-18	28.5	6.5	5.8	5.6	5.5	5.5	5.6	5.7	5.7
UDFA (ours)	Res-18	31.7	8.8	7.4	7.0	6.8	6.8	6.8	6.9	6.9
STD	Res-34	31.6	8.3	7.2	6.8	6.7	6.7	6.7	6.8	6.8
Det-AdvProp	Res-34	32.2	9.2	8.2	7.9	7.9	7.9	8.0	8.1	8.2
UDFA (ours)	Res-34	34.6	11.1	9.6	9.1	8.9	8.9	8.9	9.0	9.0
STD	Res-50	31.2	8.2	7.3	7.1	7.0	7.1	7.1	7.2	7.2
Det-AdvProp	Res-50	31.9	9.6	8.8	8.6	8.6	8.6	8.7	8.9	8.9
UDFA (ours)	Res-50	34.4	11.0	9.9	9.6	9.5	9.6	9.7	9.8	10.0
STD	Res-101	33.2	10.2	8.9	8.5	8.4	8.4	8.5	8.5	8.5
Det-AdvProp	Res-101	34.0	11.9	10.7	10.4	10.3	10.4	10.4	10.5	10.6
UDFA (ours)	Res-101	36.9	13.9	12.2	11.7	11.6	11.5	11.5	11.6	11.7

Table 6. Evaluation results under different attack strengths.

method	backbone		clean AF)		mPC	
method	buckbone	AP	AP50	AP75	AP	AP50	AP75
PRE	Res-18	55.2	77.8	60.2	37.2	55.6	39.4
STD	Res-18	54.6	77.0	59.5	37.1	55.1	39.2
Det-AdvProp	Res-18	55.1	77.2	60.0	39.9	58.9	42.4
UDFA (ours)	Res-18	56.8	78.7	62.1	40.0	58.6	42.7
PRE	Res-34	58.9	80.6	64.6	40.5	59.0	43.2
STD	Res-34	58.1	79.3	63.6	40.2	58.4	42.7
Det-AdvProp	Res-34	58.2	79.4	63.6	42.9	61.6	45.9
UDFA (ours)	Res-34	60.3	81.4	66.5	43.2	61.7	46.4
PRE	Res-50	58.7	80.5	64.4	39.7	58.2	42.3
STD	Res-50	57.7	79.2	63.6	39.1	57.1	41.7
Det-AdvProp	Res-50	58.3	79.8	64.1	43.1	62.2	46.1
UDFA (ours)	Res-50	59.9	81.1	65.7	43.5	62.5	46.6

Table 7. Evaluation results on GFLV2 with corrupted augmentation.

studies, we conduct more experiments on GFLV2 trained with minitrain2017. In Table 6, we report the performance on val2017 under different attack strengths. Although there are still large gaps between clean precision and adversarial robustness, our approach achieves better clean precision and robustness than exiting methods.

4.7. Results with Natural Corrupted Augmentation

To push the limit of our approach, we further evaluate models on natural corruptions dataset. We apply the same corrupted augmentation scheme in all methods during training. Specifically, at each iteration, we randomly select one corrupted augmentation from 15 types of corruptions. The severity level is set to 1 during training augmentation. Corrupted augmentation can improve clean AP on standard

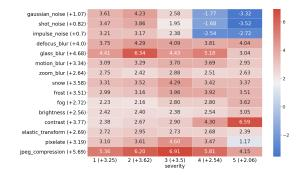


Figure 4. Performance gains of UDFA over standard training on different types of corruptions and severity levels.

training and adversarial training methods as shown in Table 3 and Table 7. However, evaluation results of clean AP reveal that Det-AdvProp fails to obtain consistent improvements than pretrained detector with corrupted augmentation. Our approach performs generally well across different backbones and metrics than existing methods even with corrupted augmentation, which further proves the generalization ability of our approach. To further break down the improvement into different types of corruptions, severity levels and classes, the performance gain achieved by UDFA is shown in Figure 4 and Appendix B. We can find that our approach outperforms the standard training on all 15 corruptions and 20 classes on PASCAL-VOC benchmark. We can observe that the largest improvement when the samples are corrupted by jpeg compression (+5.69 AP).

5. Conclusion

In this paper, we propose a new adversarial training framework for building more accurate and robust detector. The proposed UDFA is specifically designed for the fine-tuning process, and benefits from pretrained detector by self-knowledge distillation. From the view of knowledge distillation, we decouple knowledge distillation branch into two sub-branches, which unify knowledge distillation task and self-supervised learning task to avoid potential conflict. Additionally, we adopt decoupled fore/background features for effective distillation and feature alignment. With extensive experiments on PASCAL-VOC and MS-COCO benchmarks, the evaluation results demonstrate that our UDFA can obtain higher clean precision and robustness than standard training, and can obtain higher clean precision and comparable or higher robustness than SOTA adversarial-training-based algorithms.

6. Acknowledgement

Authors would like to appreciate the Student Innovation Center of SJTU for providing GPUS.

References

- Maksym Andriushchenko and Nicolas Flammarion. Understanding and improving fast adversarial training. In Advances in Neural Information Processing Systems, 2020.
- [2] Guobin Chen, Wongun Choi, Xiang Yu, Tony X. Han, and Manmohan Chandraker. Learning efficient object detection models with knowledge distillation. In *Advances in Neural Information Processing Systems*, 2017. 3
- [3] Kai Chen, Jiaqi Wang, Jiangmiao Pang, Yuhang Cao, Yu Xiong, Xiaoxiao Li, Shuyang Sun, Wansen Feng, Ziwei Liu, Jiarui Xu, Zheng Zhang, Dazhi Cheng, Chenchen Zhu, Tianheng Cheng, Qijie Zhao, Buyu Li, Xin Lu, Rui Zhu, Yue Wu, Jifeng Dai, Jingdong Wang, Jianping Shi, Wanli Ouyang, Chen Change Loy, and Dahua Lin. Mmdetection: Open mmlab detection toolbox and benchmark. *CoRR*, abs/1906.07155, 2019. 5
- [4] Liang-Chieh Chen, Yukun Zhu, George Papandreou, Florian Schroff, and Hartwig Adam. Encoder-decoder with atrous separable convolution for semantic image segmentation. In Vittorio Ferrari, Martial Hebert, Cristian Sminchisescu, and Yair Weiss, editors, *European Conference on Computer Vision*, 2018. 1
- [5] Pin-Chun Chen, Bo-Han Kung, and Jun-Cheng Chen. Classaware robust adversarial training for object detection. In *Conference on Computer Vision and Pattern Recognition*, 2021. 2, 3
- [6] Ting Chen, Simon Kornblith, Mohammad Norouzi, and Geoffrey E. Hinton. A simple framework for contrastive learning of visual representations. In *International Conference on Machine Learning*, 2020. 3
- [7] Xinlei Chen and Kaiming He. Exploring simple siamese representation learning. In *Conference on Computer Vision and Pattern Recognition*, 2021. 3, 4
- [8] Xiangning Chen, Cihang Xie, Mingxing Tan, Li Zhang, Cho-Jui Hsieh, and Boqing Gong. Robust and accurate object detection via adversarial learning. In *Conference on Computer Vision and Pattern Recognition*, 2021. 2, 3
- [9] Francesco Croce and Matthias Hein. Reliable evaluation of adversarial robustness with an ensemble of diverse parameter-free attacks. In *International Conference on Machine Learning*, 2020. 1
- [10] Ekin D. Cubuk, Barret Zoph, Dandelion Mané, Vijay Vasudevan, and Quoc V. Le. Autoaugment: Learning augmentation strategies from data. In *Conference on Computer Vi*sion and Pattern Recognition, 2019. 3
- [11] Jia Deng, Wei Dong, Richard Socher, Li-Jia Li, Kai Li, and Li Fei-Fei. Imagenet: A large-scale hierarchical image database. In *Conference on Computer Vision and Pattern Recognition*, 2009. 6
- [12] Alexey Dosovitskiy, Lucas Beyer, Alexander Kolesnikov, Dirk Weissenborn, Xiaohua Zhai, Thomas Unterthiner, Mostafa Dehghani, Matthias Minderer, Georg Heigold, Sylvain Gelly, Jakob Uszkoreit, and Neil Houlsby. An image is worth 16x16 words: Transformers for image recognition at scale. In *International Conference on Learning Representations*, 2021. 1

- [13] Mark Everingham, Luc Van Gool, Christopher K. I. Williams, John M. Winn, and Andrew Zisserman. The pascal visual object classes (VOC) challenge. *Int. J. Comput. Vis.*, 2010. 2
- [14] Shanghua Gao, Ming-Ming Cheng, Kai Zhao, Xin-Yu Zhang, Ming-Hsuan Yang, and Philip H. S. Torr. Res2net: A new multi-scale backbone architecture. *IEEE Trans. Pattern Anal. Mach. Intell.*, 2021. 1
- [15] Ian J. Goodfellow, Jonathon Shlens, and Christian Szegedy. Explaining and harnessing adversarial examples. In *International Conference on Learning Representations*, 2015. 1, 2, 3
- [16] Jianyuan Guo, Kai Han, Yunhe Wang, Han Wu, Xinghao Chen, Chunjing Xu, and Chang Xu. Distilling object detectors via decoupled features. In *Conference on Computer Vision and Pattern Recognition*, 2021. 2, 3, 4, 5
- [17] Kaiming He, Haoqi Fan, Yuxin Wu, Saining Xie, and Ross B. Girshick. Momentum contrast for unsupervised visual representation learning. In *Conference on Computer Vi*sion and Pattern Recognition, 2020. 3
- [18] Kaiming He, Georgia Gkioxari, Piotr Dollár, and Ross B. Girshick. Mask R-CNN. In *International Conference on Computer Vision*, 2017. 1
- [19] Kaiming He, Xiangyu Zhang, Shaoqing Ren, and Jian Sun. Deep residual learning for image recognition. In *Conference* on Computer Vision and Pattern Recognition, 2016. 1, 5
- [20] Geoffrey E. Hinton, Oriol Vinyals, and Jeffrey Dean. Distilling the knowledge in a neural network. CoRR, abs/1503.02531, 2015. 3
- [21] Zhichao Huang and Tong Zhang. Black-box adversarial attack with transferable model-based embedding. In *International Conference on Learning Representations*, 2020. 2
- [22] Huichen Li, Xiaojun Xu, Xiaolu Zhang, Shuang Yang, and Bo Li. QEBA: query-efficient boundary-based blackbox attack. In *Conference on Computer Vision and Pattern Recognition*, 2020. 2
- [23] Nannan Li and Zhenzhong Chen. Toward visual distortion in black-box attacks. *Trans. Image Process.*, 2021. 2
- [24] Quanquan Li, Shengying Jin, and Junjie Yan. Mimicking very efficient network for object detection. In *Conference on Computer Vision and Pattern Recognition*, 2017. 3
- [25] Xiang Li, Wenhai Wang, Xiaolin Hu, Jun Li, Jinhui Tang, and Jian Yang. Generalized focal loss V2: learning reliable localization quality estimation for dense object detection. In *Conference on Computer Vision and Pattern Recognition*, 2021. 1, 5
- [26] Xiang Li, Wenhai Wang, Lijun Wu, Shuo Chen, Xiaolin Hu, Jun Li, Jinhui Tang, and Jian Yang. Generalized focal loss: Learning qualified and distributed bounding boxes for dense object detection. In Advances in Neural Information Processing Systems, 2020. 1, 5
- [27] Yuezun Li, Daniel Tian, Ming-Ching Chang, Xiao Bian, and Siwei Lyu. Robust adversarial perturbation on deep proposal-based models. In *British Machine Vision Conference*, 2018. 1, 2
- [28] Tsung-Yi Lin, Piotr Dollár, Ross B. Girshick, Kaiming He, Bharath Hariharan, and Serge J. Belongie. Feature pyramid

networks for object detection. In *Conference on Computer Vision and Pattern Recognition*, 2017. 1, 5

- [29] Tsung-Yi Lin, Priya Goyal, Ross B. Girshick, Kaiming He, and Piotr Dollár. Focal loss for dense object detection. In *International Conference on Computer Vision*, 2017. 4
- [30] Tsung-Yi Lin, Michael Maire, Serge J. Belongie, James Hays, Pietro Perona, Deva Ramanan, Piotr Dollár, and C. Lawrence Zitnick. Microsoft COCO: common objects in context. In *Europeon Conference on Computer Vision*, 2014.
- [31] Zhuang Liu, Jianguo Li, Zhiqiang Shen, Gao Huang, Shoumeng Yan, and Changshui Zhang. Learning efficient convolutional networks through network slimming. In *International Conference on Computer Vision*, 2017. 3
- [32] Xingjun Ma, Bo Li, Yisen Wang, Sarah M. Erfani, Sudanthi N. R. Wijewickrema, Grant Schoenebeck, Dawn Song, Michael E. Houle, and James Bailey. Characterizing adversarial subspaces using local intrinsic dimensionality. In *International Conference on Learning Representations*, 2018.
- [33] Aleksander Madry, Aleksandar Makelov, Ludwig Schmidt, Dimitris Tsipras, and Adrian Vladu. Towards deep learning models resistant to adversarial attacks. In *International Conference on Learning Representations*, 2018. 1, 2, 3
- [34] Thibault Maho, Teddy Furon, and Erwan Le Merrer. Surfree: A fast surrogate-free black-box attack. In *Conference on Computer Vision and Pattern Recognition*, 2021. 2
- [35] Jan Hendrik Metzen, Tim Genewein, Volker Fischer, and Bastian Bischoff. On detecting adversarial perturbations. In *International Conference on Learning Representations*, 2017. 1
- [36] Claudio Michaelis, Benjamin Mitzkus, Robert Geirhos, Evgenia Rusak, Oliver Bringmann, Alexander S. Ecker, Matthias Bethge, and Wieland Brendel. Benchmarking robustness in object detection: Autonomous driving when winter is coming. *CoRR*, abs/1907.07484, 2019. 2, 5
- [37] Nicolas Papernot, Patrick D. McDaniel, Xi Wu, Somesh Jha, and Ananthram Swami. Distillation as a defense to adversarial perturbations against deep neural networks. In Symposium on Security and Privacy, 2016. 1
- [38] Hamid Rezatofighi, Nathan Tsoi, JunYoung Gwak, Amir Sadeghian, Ian D. Reid, and Silvio Savarese. Generalized intersection over union: A metric and a loss for bounding box regression. In *Conference on Computer Vision and Pattern Recognition*, 2019. 4
- [39] Adriana Romero, Nicolas Ballas, Samira Ebrahimi Kahou, Antoine Chassang, Carlo Gatta, and Yoshua Bengio. Fitnets: Hints for thin deep nets. In *International Conference* on Learning Representations, 2015. 3
- [40] Nermin Samet, Samet Hicsonmez, and Emre Akbas. Houghnet: Integrating near and long-range evidence for bottom-up object detection. In *European Conference on Computer Vi*sion, 2020. 5
- [41] David Stutz, Matthias Hein, and Bernt Schiele. Disentangling adversarial robustness and generalization. In *Confer*ence on Computer Vision and Pattern Recognition, 2019. 4
- [42] Christian Szegedy, Wojciech Zaremba, Ilya Sutskever, Joan Bruna, Dumitru Erhan, Ian J. Goodfellow, and Rob Fergus.

Intriguing properties of neural networks. In *International Conference on Learning Representations*, 2014. 1

- [43] Tao Wang, Li Yuan, Xiaopeng Zhang, and Jiashi Feng. Distilling object detectors with fine-grained feature imitation. In *Conference on Computer Vision and Pattern Recognition*, 2019. 3
- [44] Yisen Wang, Xingjun Ma, James Bailey, Jinfeng Yi, Bowen Zhou, and Quanquan Gu. On the convergence and robustness of adversarial training. In *International Conference on Machine Learning*, 2019. 1
- [45] Yisen Wang, Difan Zou, Jinfeng Yi, James Bailey, Xingjun Ma, and Quanquan Gu. Improving adversarial robustness requires revisiting misclassified examples. In *International Conference on Learning Representations*, 2020. 2
- [46] Eric Wong, Leslie Rice, and J. Zico Kolter. Fast is better than free: Revisiting adversarial training. In *International Conference on Learning Representations*, 2020. 6
- [47] Dongxian Wu, Shu-Tao Xia, and Yisen Wang. Adversarial weight perturbation helps robust generalization. In Hugo Larochelle, Marc'Aurelio Ranzato, Raia Hadsell, Maria-Florina Balcan, and Hsuan-Tien Lin, editors, Advances in Neural Information Processing Systems, 2020. 2
- [48] Cihang Xie, Mingxing Tan, Boqing Gong, Jiang Wang, Alan L. Yuille, and Quoc V. Le. Adversarial examples improve image recognition. In *Conference on Computer Vision* and Pattern Recognition, 2020. 2, 3
- [49] Cihang Xie, Jianyu Wang, Zhishuai Zhang, Yuyin Zhou, Lingxi Xie, and Alan L. Yuille. Adversarial examples for semantic segmentation and object detection. In *International Conference on Computer Vision*, 2017. 1, 2
- [50] Enze Xie, Jian Ding, Wenhai Wang, Xiaohang Zhan, Hang Xu, Zhenguo Li, and Ping Luo. Detco: Unsupervised contrastive learning for object detection. *CoRR*, abs/2102.04803, 2021. 3
- [51] Weipeng Xu, Hongcheng Huang, and Shaoyou Pan. Using feature alignment can improve clean average precision and adversarial robustness in object detection. In *International Conference on Image Processing*, 2021. 2, 3, 6
- [52] Ceyuan Yang, Zhirong Wu, Bolei Zhou, and Stephen Lin. Instance localization for self-supervised detection pretraining. In *Conference on Computer Vision and Pattern Recognition*, 2021. 3
- [53] Haichao Zhang and Jianyu Wang. Towards adversarially robust object detection. In *International Conference on Computer Vision*, 2019. 2, 3, 6
- [54] Hongyang Zhang, Yaodong Yu, Jiantao Jiao, Eric P. Xing, Laurent El Ghaoui, and Michael I. Jordan. Theoretically principled trade-off between robustness and accuracy. In *International Conference on Machine Learning*, 2019. 2

A. Attack under Different Number of PGD Steps

Comparison with existing methods is shown as Table 8. Influence of hyper-parameters is shown as Table 9.

B. Results with Natural Corrupted Augmentation

Performance gain of UDFA over standard training on different classes is shown as Figure 8.

Metl	ad		PGD-1			PGD-2			PGD-4	1
Wieu	lou	AP	AP50	AP75	AP	AP50	AP75	AP	AP50	AP75
	PRE	10.6	29.3	5.5	3.0	13.3	0.3	1.3	6.3	0.0
	STD	11.9	31.6	6.3	4.2	16.4	1.1	1.7	8.8	0.1
	Vanilla-AT	19.8	38.5	16.7	6.8	22.2	1.9	4.3	16.9	0.5
GFLV1-Res18	TOD-AT	18.9	35.6	17.5	7.3	22.3	2.7	5.2	19.3	0.6
	Vanilla-FA	19.3	41.2	15.2	7.6	25.5	1.8	5.6	21.3	0.6
	Det-AdvProp	15.1	36.0	10.3	5.4	19.8	0.8	2.0	10.4	0.1
	UDFA (ours)	19.4	41.1	15.2	8.2	26.6	1.9	5.5	20.8	0.6
	PRE	12.3	30.7	8.4	3.5	12.7	1.0	1.8	7.8	0.1
	STD	13.9	33.0	9.6	5.0	17.4	1.7	2.8	10.9	0.4
	Vanilla-AT	18.4	35.9	16.2	7.2	22.2	2.5	5.6	19.7	1.5
GFLV2-Res18	TOD-AT	19.2	38.6	16.9	7.4	22.4	3.0	5.6	18.7	1.7
	Vanilla-FA	20.0	41.8	15.9	7.7	24.2	2.7	5.8	20.8	1.8
	Det-AdvProp	16.1	37.1	11.5	5.6	20.1	1.7	2.6	11.0	0.5
	UDFA (ours)	21.0	43.1	17.3	9.3	27.4	3.9	6.8	23.1	1.5
	PRE	15.1	36.2	10.2	4.3	15.6	0.8	2.2	8.7	0.6
	STD	16.4	37.8	11.9	5.7	20.2	1.5	3.4	13.6	0.8
	Vanilla-AT	22.7	44.1	20.4	10.9	29.6	5.6	7.4	24.1	2.1
GFLV2-Res34	TOD-AT	23.2	44.6	20.6	11.2	30.9	5.7	8.7	25.9	3.6
	Vanilla-FA	23.3	46.2	20.0	11.3	30.5	5.4	7.7	25.0	2.4
	Det-AdvProp	20.0	43.4	15.8	7.6	24.7	2.0	3.3	14.5	0.7
	UDFA (ours)	22.6	45.3	19.2	12.4	33.2	6.9	9.4	28.2	3.7

Table 8. Comparison with existing methods.

model	λ	0 / -	0/-		PGD-1			PGD-2			PGD-4	1
model		γ_{fg}	γ_{bg}	AP	AP50	AP75	AP	AP50	AP75	AP	AP50	AP75
	V	anilla-l	FA	19.3	41.2	15.2	7.6	25.5	1.8	5.6	21.3	0.6
	0.0	0.0	6.0	18.7	41.0	14.2	7.7	24.8	2.3	5.4	20.3	1.0
	0.0	1.0	6.0	19.8	41.8	16.3	7.9	25.3	2.4	5.0	20.2	0.7
GFLV1-Res18	0.0	1.0	8.0	19.6	42.2	15.7	7.7	25.8	1.8	5.2	20.5	0.6
	1.0	0.0	6.0	19.2	42.3	15.0	8.6	27.8	2.3	5.6	20.9	0.8
	1.0	1.0	6.0	19.4	41.1	15.2	8.2	26.6	1.9	5.5	20.8	0.6
	1.0	1.0	8.0	19.2	41.4	15.3	8.2	26.6	2.7	5.5	21.1	0.6
	V	anilla-I	FA	20.0	41.8	15.9	7.7	24.2	2.7	5.8	20.8	1.8
	0.0	0.0	6.0	20.2	41.5	17.1	9.0	26.4	4.2	5.8	19.9	1.6
	0.0	1.0	6.0	20.3	42.5	16.8	8.9	26.3	3.7	6.2	21.0	2.1
GFLV2-Res18	0.0	1.0	8.0	20.0	42.1	15.7	8.2	25.1	2.8	5.8	21.6	1.6
	1.0	0.0	6.0	21.7	43.4	18.7	9.2	26.9	3.6	7.5	24.6	2.1
	1.0	1.0	6.0	21.0	43.1	17.3	9.3	27.4	3.9	6.8	23.1	1.5
	1.0	1.0	8.0	20.5	42.8	17.1	9.2	27.4	3.8	6.8	23.1	1.9
	V	anilla-I	FA	23.3	46.2	20.0	11.3	30.5	5.4	7.7	25.0	2.4
	0.0	0.0	6.0	24.6	48.1	22.1	12.8	33.1	7.7	9.1	27.9	4.1
	0.0	1.0	6.0	24.4	47.4	21.9	12.3	32.4	7.4	8.3	26.3	3.1
GFLV2-Res34	0.0	1.0	8.0	25.6	48.6	23.2	12.3	32.8	7.1	8.7	27.1	3.4
	1.0	0.0	6.0	21.9	44.2	18.8	11.8	32.2	5.5	8.2	26.2	2.7
	1.0	1.0	6.0	22.6	45.3	19.2	12.4	33.2	6.9	9.4	28.2	3.7
	1.0	1.0	8.0	22.5	45.0	19.6	12.0	32.0	6.6	9.0	27.0	3.7

Table 9. Influence of hyper-parameters.

gaussian_noise (+1.07)	0.93	0.92	1.29	0.93	4.08			-0.28	3.49	1.91	2.41	2.10		0.99	1.40	-1.18	2.31	-1.55	-0.80	1.93		
shot_noise (+0.82)	-0.39	0.84	1.29	1.54	4.16	-0.12			2.79	2.25	2.12	1.44		1.09	1.11		1.03		-1.65			- 8
impulse_noise (+0.7)	0.06	0.69	1.11	0.72	2.72	-1.29	-0.82	0.68	3.46	1.93		2.01	1.19		1.09		1.95					
defocus_blur (+4.0)	3.55	3.25	5.52	2.86	3.36	3.79	3.49	4.73	2.43	4.51	4.80	3.84		3.19	3.32	3.11	4.81		4.40	2.19		- 6
glass_blur (+4.68)	4.96	2.63	4.17	2.33	3.24	5.82	4.63	8.80	4.81	3.34				4.32	5.83	0.76	2.99	4.73	6.11	3.37		.0
motion_blur (+3.34)	2.64	3.87	2.84	2.30	4.32	3.09	1.53	3.32	3.73	2.12	5.09	2.42	2.54	3.33	2.28	2.01	3.61		3.86	5.06		
zoom_blur (+2.64)	0.47	2.77	2.22	3.13	1.46	3.38	0.76	3.30	2.84	1.78	3.26	2.93	4.04	3.96	2.12	2.06	0.49	5.36	2.46	3.97		- 4
snow (+3.58)	4.16	2.95	3.86	2.88	4.30	3.82	2.88	2.88	4.38	4.10	3.86	1.31	3.00	4.49	2.01	3.54	2.92	3.46		4.53		
frost (+3.51)	4.27	2.89	5.82	4.36	4.57	3.17	2.01	3.95	4.46	4.73	4.88	2.74	1.54	1.90	2.25	2.14	2.46	4.70	4.39	2.90		
fog (+2.72)	2.61	1.54	3.90	4.81	3.79	2.40	1.64	3.11	3.72	4.58	2.30	3.02	1.46	1.33	2.27	1.50	1.72	4.08	2.72	1.94		- 2
brightness (+2.56)	3.76	1.35	3.12	3.70	4.29	2.34	1.51	3.44	3.91	2.99	1.86	3.28	1.44	0.86	1.79	2.10	2.20	2.79	1.53	2.88		
contrast (+3.77)	3.65	2.61	5.08	5.02	5.38	3.73	2.35	3.97	5.63		3.71	3.89	3.58	2.60	3.09	2.20	2.86	4.02	3.11	2.39		
elastic_transform (+2.69)	0.92	1.48	4.91	1.97	4.07	2.63	1.11	2.79	2.72	4.68	2.95	4.56	2.10	4.34	2.51	1.25	1.93	2.50	1.59	2.85	-	- 0
pixelate (+3.19)	2.28	2.27	3.51	2.51	3.83	5.66	3.09	3.34	3.65	4.01	2.68	2.10	3.17	2.76	2.66	2.20	2.78	4.15	5.63	1.49		
jpeg_compression (+5.69)	4.03	6.06	5.31	4.20	6.28	6.86	5.69	6.41	3.64		5.97	5.91	8.57	5.94	5.58	4.31	5.33	4.48		5.74		
	^{aeroplan} e (+2.53)	bicycle (+2.41)	bird (+3.6)	boat (+2.88)	bottle (+3.99)	bus (+3.06)	(+2:02)	^{cat} (+3.35)	chair (+3.71)	(+3.72)	^{ulnin} gtable (+3.58)	dog (+3.2)	horse (+3.03)	^{motorbik} e (+2.73)	person (+2.62)	Pottedplant (+1.74)	^{sheep} (+2.63)	^{50fa} (+3.31)	train (+3.05)	^{tymonit} or (+2.78)		

Figure 5. Performance gains of UDFA over standard training on different classes.