Evidence for spin current driven Bose-Einstein condensation of magnons

B. Divinskiy¹⁴, H. Merbouche²⁴, V. E. Demidov^{1*}, K.O. Nikolaev¹, L. Soumah², D. Gouéré²,

R. Lebrun², V. Cros², Jamal Ben Youssef³, P. Bortolotti², A. Anane², and S. O. Demokritov¹

¹Institute for Applied Physics, University of Muenster, Corrensstrasse 2-4, 48149 Muenster, Germany

²Unité Mixte de Physique, CNRS, Thales, Université Paris-Saclay, 91767, Palaiseau, France ³LABSTICC, UMR 6285 CNRS, Université de Bretagne Occidentale, 29238 Brest, France

The quanta of magnetic excitations – magnons – are known for their unique ability to undergo Bose-Einstein condensation at room temperature. This fascinating phenomenon reveals itself as a spontaneous formation of a macroscopic coherent state under the influence of incoherent stimuli. Spin currents have been predicted to offer electronic control of magnon Bose-Einstein condensates, but this phenomenon has not been experimentally evidenced up to now. Here we experimentally show that current-driven Bose-Einstein condensation can be achieved in nanometer-thick films of magnetic insulators with tailored dynamic magnetic nonlinearities and minimized magnon-magnon interactions. We demonstrate that, above a certain threshold, magnons injected by the spin current overpopulate the lowest-energy level forming a highly coherent spatially extended state. By accessing magnons with essentially different energies, we quantify the chemical potential of the driven magnon gas and show that, at the critical current, it reaches the energy of the lowest magnon level. Our results pave the way for implementation of integrated microscopic quantum magnonic and spintronic devices.

 \downarrow : authors that contributed equally to the work

For a long time, the only experimentally proven approach enabling observation of room-temperature Bose-Einstein condensation (BEC) of magnons was the approach based on the utilization of microwave pumping¹⁻¹⁰. This approach relies on the injection of low-energy non-equilibrium magnons within a relatively small interval of energies, followed by their thermalization and accumulation in the lowest-energy level. Although this process was shown to result in a formation of the quasi-equilibrium magnon gas, which can be described by a non-zero chemical potential and an effective temperature, it was found to predominantly affect low-energy magnons, which do not fully equilibrate with high-energy ones resulting in a very high effective temperature of the former⁵. Another recently demonstrated approach relies on the dynamic spectral redistribution of magnons in an overheated magnon gas caused by its rapid cooling¹¹. Due to its dynamic origin, this approach can only be used to create BEC-like states for a few tens of nanoseconds.

Alternative way to drive magnon gas into a steady quasi-equilibrium state characterized by a non-zero chemical potential¹²⁻¹⁵ can be based on the utilization of dc electric currents converted into pure spin currents by the spin-Hall effect (SHE)^{16,17}. In strong contrast to the microwave pumping, the spin torque exerted by the spin current simultaneously affects population of all magnon modes^{18,19}. Importantly, it hence allows avoiding strongly nonequilibrium transient states of the magnon gas. The possibility to create magnon BEC by using the above driving mechanism has been theoretically predicted long time ago²⁰⁻²². However, up to now, no direct experimental confirmation of the current-driven BEC has been reported. Here we demonstrate that this mechanism can indeed lead to the magnon BEC in a system that satisfies certain requirements.

The most striking and necessary manifestation of the magnon BEC is the spontaneous formation of a coherent dynamical state. However, the observation of such a state alone is insufficient to claim the BEC transition²³. Indeed, every magnetic oscillator driven by spin-transfer effects²⁴⁻³¹ exhibits more or less coherent magnetic oscillations. Although these

oscillations are formed spontaneously, the underlying mechanism is not necessarily BEC. Instead, it can be a strongly non-equilibrium process, similar to that responsible for generation of coherent optical radiation in lasers. Strictly speaking, an assertion of unambiguous BEC identification requires that the magnon gas remains in a (quasi-) equilibrium thermodynamic state: while the emergent coherent dynamics is described in terms of the overpopulation of the lowest-energy magnon level, the population of the rest of the magnon states follows the Bose-Einstein statistics. Additionally, formation of coherent magnetic dynamics via BEC, which is the condensation of particles in the phase space, is inconsistent with the formation of a dynamical bullet^{26,32} or droplet³³⁻³⁵, which represents the condensation of particles in the real space due to their attractive interaction. As a general rule of thumb, the nonlinear interactions between magnons is one of the main factors hindering the magnon BEC¹⁴.

In relatively thick films of Yttrium Iron Garnet (YIG), where microwave-driven BEC has been evidenced¹⁻¹⁰, the magnons at the lowest-energy level exhibit very weak nonlinear interactions resulting a stabilization of BEC by extrinsic effects^{10,36}. In contrast, in nanometer-thick YIG films, which can be efficiently driven by spin currents, the energy of the lowest magnon level contains a significant dynamic dipolar contribution, which results in a strong attractive interaction between magnons leading to spatial instabilities and collapses^{26,37}. The nonlinearities associated with dipolar effects have also been recently shown to be responsible for the strong scattering of magnons out from the lowest-energy state preventing its overpopulation³⁸.

Here we study a current-driven system based on a nanometer-thick Bi-substituted YIG film, in which the out-of-plane magnetic anisotropy has been engineered in order to fully compensate the dipolar demagnetizing field resulting in vanishing nonlinear magnon interactions. We show that, in such a system, the gas of weakly interacting magnons can undergo Bose-Einstein condensation under the influence of pure spin currents. The BEC

transition is documented by the observation of the overpopulation of the lowest-energy level resulting in a spatially extended dynamical state exhibiting high temporal and spatial coherence. Additional confirmation of the BEC nature of the observed transition is provided by the measurements of current-dependent density of high-energy magnons. In agreement with the BEC scenario, this density saturates, as the chemical potential of the magnon gas reaches the lowest magnon energy, while the density of lowest-energy magnons continues to grow. This observation indicates that the additionally injected magnons accumulate in the lowest-energy level, which is a clear signature of the BEC transition.

In Figure 1a, we show the schematics of our experiment. The studied system is based on 20-nm thick film of Bi-doped Yttrium Iron Garnet (BiYIG) (Bi₁Y₂Fe₅O₁₂) grown by the pulsed laser deposition on substituted Gallium Gadolinium Garnet (sGGG) substrate³⁹. The film is magnetized to saturation by a static in-plane magnetic field H_0 . It exhibits significant strain-induced perpendicular magnetic anisotropy (PMA) with the effective anisotropy field $\mu_0 H_a = 167$ mT, which is very close to the saturation magnetization of the film $\mu_0 M_s = 175$ mT. This leads to the compensation of the effects associated with the dipolar anisotropy and thus results in minimization of nonlinear magnon interactions³⁸. The spin system of the BiYIG film is driven out of the equilibrium by spin torque through the injection of the pure spin current I_s created by the SHE in the Pt electrode carrying dc electric current I. The injected spin current creates additional magnons within a broad interval of energies¹⁸, which distribute in the energy space according to the Bose-Einstein distribution with a non-zero chemical potential^{12,14}.

We experimentally evaluate the population of the magnon states by using the microfocus Brillouin light scattering (BLS) spectroscopy⁴⁰ (see Methods for details). The measured signal – the BLS intensity – is proportional to the spectral density of magnons at the position, where the probing laser light is focused (Fig. 1a). By moving the focal spot over the surface

of the BiYIG film, we additionally obtain information about the spatial variations of the spectral distribution of magnons.

Figure 1b shows the BLS spectrum recorded at $\mu_0H_0=100$ mT and I=0, describing magnons, which exist in the magnetic film due to thermal fluctuations at room temperature. Under these conditions, the magnon gas is at thermal equilibrium with the lattice and is characterized by zero chemical potential and room temperature¹. The recorded spectrum exhibits an asymmetric peak with the maximum at 2.9 GHz with the high-frequency tail extending to about 3.3 GHz and an additional nearly symmetrical peak located at 39 GHz.

Figure 1c shows the dispersion spectrum of magnons calculated according to Ref. 41, which allows identification of the peaks. The low-frequency part of the spectrum corresponds to magnons characterized by a nearly uniform distribution of the dynamic magnetization across the film thickness (see the inset in Fig. 1c). These magnons exhibit an anisotropic dispersion in the plane of the film, as seen from the essentially different dispersion curves corresponding to magnons with the wavevector *k* oriented parallel (solid curves) and perpendicular (dashed curves) to the direction of the static field. The two dispersion curves merge at k = 0 at the frequency of the uniform ferromagnetic resonance *f*_{FMR}. The dispersion curve characterizing magnons with $k \perp H_0$ shows a monotonous rise, while that for magnons with $k \parallel H_0$ shows non-monotonous behavior resulting in the appearance of a minimum at $k = 7.6 \,\mu\text{m}^{-1}$ and the frequency *f*_{min}, which is by 0.09 GHz smaller than *f*_{FMR}. The state corresponding to this minimum is the lowest-energy magnon state, where BEC is expected to take place.

As seen from the comparison of the data of Figs. 1b and 1c, the experimentally observed low-frequency peak has the maximum at f_{FMR} . This is due to the wavevector-dependent sensitivity of the BLS technique, which maximizes at k = 0 and gradually decreases with the increase of k. Accordingly, the BLS intensity decreases with the increase of the frequency and vanishes at frequencies corresponding to $k > k_{\text{max}}$, which is mainly

determined by the wavevector of the probing light. Note here that, at I = 0, the BLS intensity at f_{min} is significantly smaller than that at f_{FMR} due to the significantly smaller experimental sensitivity.

The small high-frequency BLS peak in Fig. 1b corresponds to the so-called perpendicular standing-wave (PSW) magnon modes^{42,43}, which possess a non-uniform distribution of the dynamic magnetization across the film thickness (see the inset in Fig. 1c). These modes are characterized by a nearly isotropic dispersion ($k \parallel H_0$ and $k \perp H_0$ curves are indistinguishable in Fig. 1c). As will be shown below, although these modes are located at frequencies far above the frequency of the lowest-energy magnon state, their analysis provides important information about the state of the current-driven magnon gas.

We now analyze the modifications of the magnon spectral distribution caused by the injection of the spin current. As seen from the data shown in Fig. 2a, at small currents, the population of all magnon states becomes increasingly enhanced with the maximum effect observed for states at lower frequencies. In particular, the shape of the spectrum recorded at I = 1.2 mA clearly indicates that the population of the states at frequencies close to f_{min} grows much faster in comparison with that at f_{FMR} , as expected for the chemical potential gradually approaching the minimum energy. Finally, at I > 1.3 mA, a narrow intense peak appears in the spectra (Fig. 2b) at the frequency, which is by about 0.08 GHz below f_{FMR} . This frequency difference is very close to the theoretically estimated value $f_{FMR} - f_{min} = 0.09$ GHz. This allows us to conclude that the observed peak corresponds to the overpopulated lowest-energy magnon state, which is a first indication of the onset of BEC in the driven magnon gas.

We emphasize that the frequency of the peak and its spectral width remain nearly constant within the entire range I = 1.3-2.0 mA (see Fig. 2c, which shows the normalized color-coded BLS spectra in the current-frequency coordinates), while the peak intensity increases by more than one order of magnitude (Fig. 2d). Note that, in magnetic films without

PMA, the frequency is known to exhibit a strong negative shift with the increase of the density of magnons^{32,44}. Generally, this means that the local increase of the particle density is energetically favorable, which corresponds to the attractive interaction between them causing local accumulation of particles in the real space followed by a collapse – the phenomenon, which is known to hinder formation of stable Bose-Einstein condensates^{45,46}. As follows from the independence of the frequency of the observed peak from its intensity (Figs. 2c and 2d), thanks to the effects of PMA, the attractive interactions are well suppressed in our system, enabling the BEC transition.

We then address the spectral coherence of the observed BEC. Because of the limited frequency resolution of the BLS apparatus, it is not possible to directly measure the spectral linewidth of the formed monochromatic oscillations. The fitting of the BLS spectra shown in Fig. 2b with the Gaussian function yields the full width at half maximum of 0.051 GHz. This value is very close to the frequency resolution of the BLS apparatus, which, for the used experimental arrangement, can be estimated as 0.04-0.05 GHz. Therefore, we can conclude that the spontaneously formed dynamical state is characterized by a high temporal coherence. To illustrate that the state is also coherent in the space domain, we perform spectral measurements at different spatial locations within the active area of the electrode. Figures 3a and 3b show the color-coded BLS spectra recorded by moving the probing spot along the *z*- and *x*-direction, as schematically shown in the corresponding insets. As seen from these data, the frequency and the linewidth of the BLS peak does not change noticeably across the entire $1 \times 2 \mu m^2$ -large active area, indicating that a spatially extended BEC is formed in the studied system.

Note here that, in contrast to most of the previously studied systems exhibiting currentdriven magnetic oscillations²⁴⁻³¹, our system does not show transitions to multi-frequency oscillations or mode jumps – behaviors, which are inconsistent with the BEC scenario, where all additional magnons created at large driving stimuli should accumulate in the single,

lowest-energy state. The latter condition can be unambiguously proven by analyzing the current-dependent population of a spectral state corresponding to the magnon energy far above the energy of the lowest state. To perform this analysis, we utilize the possibility to experimentally access PSW magnons at the frequency 39 GHz (Fig. 1b). In Figure 4a, we show the current-dependent intensity of the PSW peak together with the same dependence for the lowest magnon state at f_{min} . First, the data show that the small-current enhancement of the population of the high-frequency PSW states is significantly smaller than that of the state at f_{min} (note different vertical scales). At I = 1 mA, the enhancement of the BLS intensity of the PSW peak does not exceed 20%, while the intensity at f_{min} increases by nearly a factor of 10. This result is consistent with the assertion that the main effect of the spin current on the magnon gas is the increase of its chemical potential¹²⁻¹⁵. More importantly, at currents where the formation of the BLS intensity at f_{min} exhibits further strong growth. This result indicates that, in agreement with the BEC scenario, additional magnons created at large currents do not spread over the entire energy space, but instead overpopulate the lowest-energy state.

A key parameter to characterize the BEC transition is the chemical potential that we extract from the acquired data following the approach in Ref. 11. As seen from Fig. 4b, the chemical potential expressed in frequency units μ/h (here *h* is the Plank constant) monotonically increases at small currents, reaches f_{min} at $I = I_C = 1.3$ mA, where the formation of the narrow spectral peak is observed (Fig. 2b), and then saturates. This feature allows us to clearly identify the BEC transition.

Finally, we aim at determining the conditions of the BEC formation over a broad range of the static magnetic field H_0 . The experimental data show that the variation of the static field mainly influences the value of the critical current I_C , which is found to increase with the increase of H_0 . As seen from the data of Fig. 5, the field dependence of I_C is nearly linear and extrapolates to a finite value at $H_0 = 0$. This result is expectable, since the efficiency of the magnon creation by the spin torque depends on the magnon relaxation frequency ω_r , which can be written as a sum of two terms: the field-independent term ω_{r_0} originating from the influence of the inhomogeneity of the magnetic film, and the term $\alpha\gamma H_0$, which scales linearly with H_0 (here α is the Gilbert damping constant and γ is the gyromagnetic ratio)²⁸.

In conclusion, our experimental results provide the direct experimental evidence of roomtemperature BEC in a magnon gas driven by spin currents – the phenomenon, which was theoretically predicted nearly a decade ago and has been actively discussed in the scientific community since then. We show that stable spatially extended Bose-Einstein condensate of magnons can be created in systems, where nonlinear magnon interactions are minimized by using compensation of the dipolar effects by the anisotropy. These findings open new avenues for the studies of magnon BEC by demonstrating an approach enabling creation of magnon BEC without breaking the equilibrium between low-energy and high-energy magnons. The simple and robust driving method based on the utilization of SHE at the micrometer scale enables implementation of a large variety of new experiments. We believe that our findings will strongly move forward the field of magnon thermodynamics and quantum magnetic phenomena in general.

Methods

Sample fabrication.

The growth of BiYIG films by pulsed laser deposition (PLD) is realized using stoichiometric BiYIG target. The laser used is a frequency tripled Nd:YAG laser ($\lambda = 355$ nm), of a 2.5 Hz repetition rate and a fluency of about 1J/cm² and a substrate temperature of about 500°C. The distance between the target and the substrate is fixed at 44 mm. Prior to the deposition, the substrate is annealed at 700°C under 0.4 mbar of O₂. For the growth, the pressure is set at 0.25 mbar O₂ pressure. At the end of the growth, the sample is cooled down under 300 mbar of O₂. No post annealing is performed. Deposition of Pt is performed using dc magnetron sputtering. Prior to Pt deposition, a slight O₂ etch is performed to remove photo-resist residues and promote surface spin-transparency. The Pt electrode is 6 nm thick, its width is

reduced to 1 μ m over a length of 2 μ m. Hence, the current density and the resulting spin-orbit torque is maximum over this 1x2 μ m² constriction.

Micro-focus BLS measurements. All the measurements were performed at room temperature. The measurements of current-dependent magnon spectral distributions were based on the analysis of the inelastic scattering of laser light from magnons. The probing light with the wavelength of 532 nm and the power of 0.1 mW was produced by a single-frequency laser possessing the spectral linewidth <10 MHz. The light was focused through the sample substrate (sGGG) into a submicrometer-size diffraction-limited spot by using a 100x corrected microscope objective lens with the numerical aperture of 0.85. The scattered light was collected by the same lens and analysed by a six-pass Fabry-Perot interferometer. The lateral position of the probing spot was controlled by using a high-resolution custom-designed optical microscope and was actively stabilized with the precision better than 50 nm.

References

- 1. Demokritov, S. O. et al., Bose–Einstein condensation of quasi-equilibrium magnons at room temperature under pumping. *Nature* **443**, 430-433 (2006).
- Demidov, V. E. et al., Magnon Kinetics and Bose-Einstein Condensation Studied in Phase Space. *Phys. Rev. Lett.* 101, 257201 (2008).
- 3. Rezende, S. M., Theory of coherence in Bose-Einstein condensation phenomena in a microwave-driven interacting magnon gas. *Phys. Rev. B* **79**, 174411 (2009).
- Nowik-Boltyk. P., Dzyapko, O., Demidov, V. E., Berloff, N. G., & Demokritov, S. O., Spatially non-uniform ground state and quantized vortices in a two-component Bose-Einstein condensate of magnons. *Sci. Rep.* 2, 482 (2012).
- Serga, A. A. et al., Bose–Einstein condensation in an ultra-hot gas of pumped magnons. *Nat. Commun.* 5, 3452 (2013).
- Li, F., Saslow, W. M., & Pokrovsky, V. L., Phase Diagram for Magnon Condensate in Yttrium Iron Garnet Film. *Sci. Rep.* 3, 1372 (2013).
- Bozhko, D. A. et al., Supercurrent in a room-temperature Bose–Einstein magnon condensate. *Nature Phys.* 12, 1057-1062 (2016).

- Sun, C., Nattermann, T., & Pokrovsky, V. L., Unconventional Superfluidity in Yttrium Iron Garnet Films. *Phys. Rev. Lett.* 116, 257205 (2016).
- Dzyapko, O. et al., High-Resolution Magneto-Optical Kerr-Effect Spectroscopy of Magnon Bose–Einstein Condensate. *IEEE Magn. Lett.* 7, 3501805 (2016).
- Borisenko, I. V. et al., Direct evidence of spatial stability of Bose-Einstein condensate of magnons. *Nature Commun.* 11, 1691 (2020).
- Schneider, M., et al., Bose–Einstein condensation of quasiparticles by rapid cooling. *Nat. Nanotechnol.* 15, 457–461 (2020).
- Cornelissen, L. J., Peters, K. J. H., Bauer, G. E. W., Duine, R. A. & van Wees, B. J. Magnon spin transport driven by the magnon chemical potential in a magnetic insulator. *Phys. Rev. B* 94, 014412 (2016).
- Du, C. et al. Control and local measurement of the spin chemical potential in a magnetic insulator. *Science* 357, 195–198 (2016).
- Demidov, V. E. et al., Chemical potential of quasi-equilibrium magnon gas driven by pure spin current. *Nat. Commun.* 8, 1579 (2017).
- Wimmer, T. et al, Spin Transport in a Magnetic Insulator with Zero Effective Damping. *Phys. Rev. Lett.* **123**, 257201 (2019).
- Dyakonov, M. I. & Perel, V. I. Possibility of orienting electron spins with current. Sov. Phys. JETP Lett. 13, 467–469 (1971).
- 17. Hirsch, J. E. Spin Hall effect. Phys. Rev. Lett. 83, 1834–1837 (1999).
- Demidov, V.E. et al., Control of Magnetic Fluctuations by Spin Current. *Phys. Rev. Lett.* 107, 107204 (2011).
- Demidov, V. E. et al., Magnetization oscillations and waves driven by pure spin currents. *Phys. Rep.* 673, 1-31 (2017).
- Bender, S. A., Duine, R. A., & Tserkovnyak. Y., Electronic Pumping of Quasiequilibrium Bose-Einstein-Condensed Magnons. *Phys. Rev. Lett.* 108, 246601 (2012).

- Bender, S. A., Duine, R. A., Brataas, A., & Tserkovnyak, Y., Dynamic phase diagram of dc-pumped magnon condensates. *Phys. Rev. B* 90, 094409 (2014).
- Tserkovnyak, Y., Bender, S. A., Duine, R. A. & Flebus, B. Bose-Einstein condensation of magnons pumped by the bulk spin Seebeck effect. *Phys. Rev. B* 93, 100402 (2016).
- 23. Snoke, D., Coherent questions. *Nature* 443, 403–404 (2006).
- 24. Kiselev, S. I. et al., Microwave oscillations of a nanomagnet driven by a spin polarized current. *Nature* **425**, 380–383 (2003).
- Rippard, W. H., Pufall, M. R., Kaka, S., Russek, S. E. & Silva, T. J. Direct-current induced dynamics in Co90Fe10/Ni80Fe20 point contacts. *Phys. Rev. Lett.* 92, 027201 (2004).
- Demidov, V. E. et al., Magnetic nano-oscillator driven by pure spin current. *Nature Materials* 11, 1028-1031 (2012).
- Liu, L., Pai, C.-F., Ralph, D. C., & Buhrman, R. A., Magnetic Oscillations Driven by the Spin Hall Effect in 3-Terminal Magnetic Tunnel Junction Devices. *Phys. Rev. Lett.* 109, 186602 (2012).
- Collet, M. et al., Generation of coherent spin-wave modes in yttrium iron garnet microdiscs by spin-orbit torque. *Nature Commun.* 7, 10377 (2016).
- 29. Safranski, C. et al. Spin caloritronic nano-oscillator. Nat. Commun. 8, 117 (2017).
- Sato, N. et al., Domain Wall Based Spin-Hall Nano-Oscillators. *Phys. Rev. Lett.* 123, 057204 (2019).
- 31. Zahedinejad, M. et al., Two-dimensional mutually synchronized spin Hall nano-oscillator arrays for neuromorphic computing. *Nat. Nanotech.* **15**, 47-52 (2020).
- Slavin, A. & Tiberkevich, V. Spin wave mode excited by spin-polarized current in a magnetic nanocontact is a standing self-localized wave bullet. *Phys. Rev. Lett.* 95, 237201 (2005).
- 33. Ivanov, B. I. & Kosevich, A. M. Bound states of a large nuber of magnons in threedimensional ferromagnet (magnons drops). *JETP Lett.* 24, 454–458 (1977).
- Mohseni, S. M. et al. Spin Torque–Generated Magnetic Droplet Solitons. *Science* 339, 1295 (2013).

- 35. Macià, F., Backes, D., & Kent, A. D., Stable magnetic droplet solitons in spin-transfer nanocontacts. *Nat. Nanotechnol.* **9**, 992 (2014).
- 36. Dzyapko, O. et al., Magnon-magnon interactions in a room-temperature magnonic Bose-Einstein condensate. *Phys. Rev. B* 96, 064438 (2017).
- 37. Divinskiy, B. et al., Controllable excitation of quasi-linear and bullet modes in a spin-Hall nano-oscillator. *Appl. Phys. Lett.* **114**, 042403 (2019).
- Divinskiy, B., Urazhdin, S., Demokritov, S. O., & Demidov, V. E., Controlled nonlinear magnetic damping in spin-Hall nano-devices. *Nature Commun.* 10, 5211 (2019).
- Soumah, L. et al., Ultra-low damping insulating magnetic thin films get perpendicular. *Nat. Commun.* 9, 3355 (2018).
- Demidov, V. E. & Demokritov, S. O., Magnonic Waveguides Studied by Microfocus Brillouin Light Scattering. *IEEE Trans. Mag.* 51, 0800215 (2015).
- 41. Kalinikos, B. A., Kostylev, M. P., Kozhus', N. V., & Slavin, A. N., The dipole-exchange spin wave spectrum for anisotropic ferromagnetic films with mixed exchange boundary conditions. *J. Phys.:Condens. Matter* 2, 9861-9877 (1990).
- 42. Jorzick, J. et al., Brillouin light scattering from quantized spin waves in micron-size magnetic wires, *Phys. Rev. B* **60** 15194 (1999).
- Jorzick, J. et al., Spin wave wells in nonellipsoidal micrometer size magnetic elements, *Phys. Rev. Lett.* 88, 047204 (2002).
- 44. Rezende, S. M., de Aguiar, F. M. & Azevedo A. Spin-wave theory for the dynamics induced by direct currents in magnetic multilayers. *Phys. Rev. Lett.* **94**, 037202 (2005).
- 45. Gerton, J. M., Strekalov, D., Prodan, I. & Hulet, R. G. Direct observation of growth and collapse of a Bose-Einstein condensate with attractive interactions. *Nature* 408, 692–695 (2000).
- Donley, E. A. et al. Dynamics of collapsing and exploding Bose–Einstein condensates. *Nature* 412, 295–299 (2001).

Corresponding author: Correspondence and requests for materials should be addressed to V.E.D. (<u>demidov@uni-muenster.de</u>).

Acknowledgements

This work was supported by in part by the Deutsche Forschungsgemeinschaft (Project number 416727653) and by the ANR MAESTRO project, Grant No. 18-CE24-0021 of the French Agence Nationale de la Recherche. We also acknowledge financial support from the Horizon 2020 Framework Program of the European Commission under FET-Open Grant No. 899646 (k-NET).

Author Contributions: B.D., H.M., and K.O.N. performed measurements and data analysis. L.S., D.G., and J.B.Y. grew and characterized the films. H.M. performed the nanofabrication. R.L., V.C., and P.B. contributed to the design and implementation of the research. V.E.D., A.A., and S.O.D. formulated the experimental approach and supervised the project. All authors co-wrote the manuscript.

Additional Information: The authors have no competing financial interests.

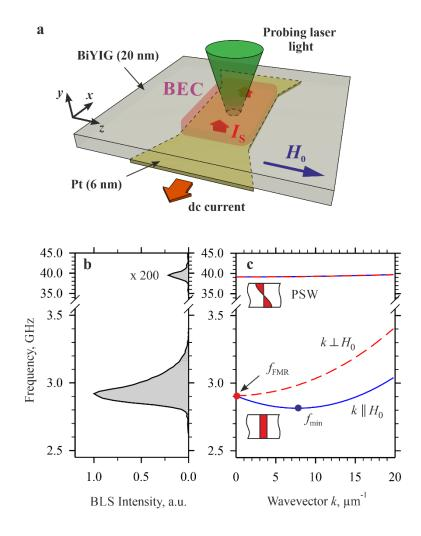


Figure 1 | **Experimental system** (a) Schematics of the experiment. Magnon gas in a BiYIG film with PMA is driven by the injection of the spin current I_s created by SHE in the Pt electrode with the active area of 1 x 2 μ m². Spectral distribution of magnons is measured by analysing the light inelastically scattered from magnons. Transparent sGGG substrate is not shown for clarity. (b) Normalized BLS spectrum of magnons in the BiYIG film measured at *I*=0 and μ_0H_0 =100 mT. (c) Calculated dispersion spectrum of magnons in the BiYIG film. Solid curves correspond to magnons with the wavevector *k* oriented parallel to H_0 . Dashed curves correspond to magnons with the ferromagnetic resonance. *f*_{min} marks the frequency of the lowest-energy magnon state. Insets schematically show the distributions of the dynamic magnetization across the film thickness for the fundamental and the PSW magnon mode.

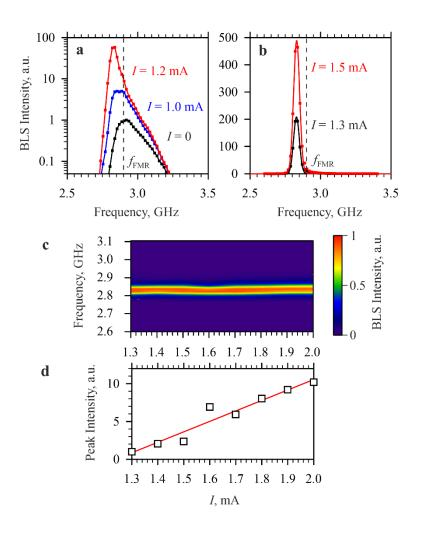


Figure 2 | Formation of the Bose-Einstein condensate of magnons. (a) and (b) Representative BLS spectra recorded at different currents in the Pt electrode, as labelled. Dashed lines mark the frequency of the ferromagnetic resonance. Note formation of the narrow intense spectral peak at I=1.3 mA. (c) and (d) Modifications of the formed peak at $I\ge 1.3$ mA. (c) Color-coded normalized BLS spectra in the current-frequency coordinates. (d) Current dependence of the peak intensity normalized by its value at I=1.3 mA. Solid line – guide for the eye. The data were obtained at $\mu_0H_0=100$ mT.

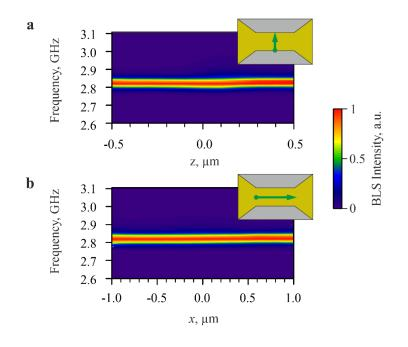


Figure 3 | Spatial characterization of the BEC state. (a) and (b) Color-coded normalized BLS spectra recorded by moving the probing spot along the *z*- and *x*-direction, as schematically shown in the corresponding insets. The data were obtained at I=1.3 mA and $\mu_0H_0=100$ mT.

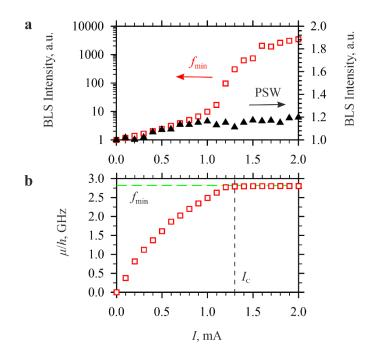


Figure 4 | Thermodynamic characteristics of the current-driven magnon gas. (a) Current dependences of the BLS intensity for the PSW peak and that for the lowest magnon state at f_{min} , as labelled. The data are normalized by the value at I=0. Note different vertical scales for the two dependences. The data were obtained at $\mu_0H_0=100$ mT. (b) Current dependence of the chemical potential expressed in frequency units. Horizontal dashed line marks the frequency of the lowest-energy magnon state f_{min} . Vertical dashed line marks the critical current I_C , at which the formation of the BEC peak is observed.

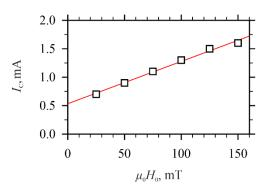


Figure 5 | **Dependence on the magnetic field.** Static-field dependence of the critical current *I*_C. Line is the linear fit of the experimental data.