# Pulsar-timing measurement of the circular polarization of the stochastic gravitational-wave background

Gabriela Sato-Polito<sup>1,\*</sup> and Marc Kamionkowski<sup>1</sup>

<sup>1</sup>Department of Physics and Astronomy, Johns Hopkins University,

Baltimore, MD 21218, USA

Pulsar-timing arrays (PTAs) are in the near future expected to detect a stochastic gravitationalwave background (SGWB) produced by a population of inspiralling super-massive black hole binaries. In this work, we consider a background that can be anisotropic and circularly polarized. We use the expansion of the intensity and the circular polarization in terms of spherical harmonics and the overlap reduction functions for each term in this expansion. We propose an unbiased real-space estimator that can separate the intensity and circular-polarization contributions of the SGWB to pulsar-timing-residual correlations and then validate the estimator on simulated data. We compute the signal-to-noise ratio of a circular-polarization component that has a dipole pattern under different assumptions about the PTA. We find that a nearly-maximal circular-polarization dipole may be detectable, which can aid in determining whether or not the background is dominated by a handful of bright sources.

### I. INTRODUCTION

Pulsar-timing arrays (PTAs) are a network of millisecond pulsars that can be used as a gravitational-wave detector on galactic scales [1, 2]. The measurement is based on the precise determination of arrival times of radio pulses, which feature spatially correlated fluctuations in the presence of gravitational waves (GWs). The primary source of GWs in the PTA band (roughly 1 – 100 nHz) is expected to be a stochastic gravitational-wave background (SGWB) produced by a population of inspiralling super-massive black hole binaries (SMBHBs)[3, 4]. Other sources include cosmic strings [5–8], phase transitions [9], and relic GWs from inflation [10, 11].

Current PTA collaborations include the European PTA (EPTA) [12], the North American Nanohertz Observatory for Gravitational Waves (NANOGrav) [13], and the Parkes Pulsar Timing Array (PPTA) [14], which together form the International Pulsar Timing Array (IPTA) [15]. While a detection of a SGWB is yet to be claimed, increasingly tight upper limits on the SGWB amplitude are being set and NANOGrav has recently reported evidence for a stochastic red-noise process across all pulsars. These limits have important consequences for the sources of the GW background (see, e.g., Refs. [16] and [17]).

If the origin of a stochastic background is cosmological or sourced by a large population of distant objects, the standard assumption of statistical isotropy is expected to be a good one. In this regime, the correlation between pulsar timing residuals depends only on their angular separation and is given by the Hellings and Downs curve [18]. However, some degree of statistical anisotropy is expected. For instance, the finite number of SMBHBs or the presence of a nearby bright source can lead to an anisotropic background [19–21]. Characterizing the anisotropy of the background can therefore be a powerful probe of this astrophysical population.

Another relevant feature of the SGWB that can be probed with PTAs is its polarization. Analogously to electromagnetism, one can define the Stokes parameters for GWs, and the focus of this work is the circularpolarization component. While the chirality of a background produced by many distant sources is expected to vanish, it may be non-negligible if a reduced number of bright sources dominate, since SMBHBs produce chiral GWs if the orbit is observed face-on. In this scenario, anisotropies in the circular polarization would also be produced, as in the case for intensities. Previous work has addressed the circular polarization of the SWGB in the context of measurements with ground and spacebased interferometers [22–25], astrometry [26], and PTAs [27, 28].

Ref. [27] studied the effect of intensity and circularpolarization anisotropies on the correlation between pulsar timing residuals. They propose a way to infer the spherical-harmonic coefficients of the circularpolarization anisotropy using linear combinations of two pulsar pairs, although a priori knowledge of the background is required. By describing the pulsar positions in the spherical-harmonic basis, Refs. [29] and [28] showed that intensity and circular-polarization anisotropies correspond to even and odd bipolar spherical harmonic multipoles and can therefore be measured independently. However, this bipolar-spherical-harmonic formalism relies on the assumption that one has a complete map of the sky at hand. Since the expansion is on the angular position of the pulsars, this would require a dense and uniform distribution of pulsars, which is incompatible with the current observational capabilities of PTAs.

Here we propose an estimator based on the real-space

<sup>\*</sup> gsatopo1@jhu.edu

correlation function, that can naturally separate the intensity and circular-polarization contributions. Since circular polarization is defined as the imaginary part of the cross-correlation between + and  $\times$  GW polarizations, it corresponds to an imaginary contribution to the correlation between pulsars in the frequency domain. Hence, we construct an estimator for the real and imaginary parts of the correlation function. We follow a similar approach to Ref. [30], but generalize the detection statistic to account for intensity and circular polarization anisotropies. Furthermore, we extend the result beyond the weaksignal regime, since any detection of circular-polarization anisotropy will require a level of sensitivity beyond the validity of this approximation.

This paper is organized as follows. We begin by outlining the general effect of GWs on pulsar timing residuals in Sec. II. In Sec. III we discuss the imprint of the SGWB on the correlation of timing residuals and define the Stokes parameters for GWs. We present the estimators for intensity and circular polarization in Sec. IV, apply this estimator for the simple case of detecting a circular polarization dipole in Sec. V and conclude in Sec. VI.

#### **II. TIMING RESIDUALS**

A gravitational wave (GW) propagating between the Earth and a pulsar will change the observed arrival time of pulses. The fractional frequency shift for a given pulsar, which we will label by a, at a position  $\hat{p}_a$  on the sky, induced by a metric perturbation  $h_{ij}(t, \hat{\Omega})$  from a GW propagating in the  $\hat{\Omega}$  direction, is given by [2, 30]

$$z_a(t, \hat{p}_a, \hat{\Omega}) = \frac{1}{2} \frac{\hat{p}_a^i \hat{p}_a^j}{1 + \hat{\Omega} \cdot \hat{p}_a} \Delta h_{ij}, \qquad (1)$$

where  $\Delta h_{ij} \equiv h_{ij}(t_e, \hat{\Omega}) - h_{ij}(t_p, \hat{\Omega})$  is the difference between the metric perturbation at the solar system barycenter, with coordinates  $(t_e, \vec{x}_e)$ , and at the pulsar, with coordinates  $(t_p, \vec{x}_p)$ . We choose a coordinate system in which the origin is at the center of the solar system and the pulsar is some distance  $L_a$  away, such that  $t_e = t$ ,  $\vec{x}_e = 0$ ,  $t_p = t - L_a$  and  $\vec{x}_p = L_a \hat{p}_a$ .

In the transverse-traceless gauge, the metric perturbation at each point can be written as the following superposition of plane waves [31]

$$h_{ij}(t,\hat{\Omega}) = \sum_{A=+,\times} \int_{-\infty}^{\infty} df \ h_A(f,\hat{\Omega}) e^{A}_{ij}(\hat{\Omega}) e^{2\pi i f(t-\hat{\Omega}\cdot\vec{x})},$$
(2)

where the index A labels the + and × polarizations and f is the frequency of the GW. The Fourier amplitudes  $h_A(f, \hat{\Omega})$  are complex functions that satisfy

$$h_A^*(f, \hat{\Omega}) = h_A(-f, \hat{\Omega}), \tag{3}$$

and the polarization tensors  $e^A_{ij}(\hat{\Omega})$  are given by

$$e_{ij}^{+}(\hat{\Omega}) = \hat{m}_i \hat{m}_j - \hat{n}_i \hat{n}_j,$$

$$e_{ij}^{\times}(\hat{\Omega}) = \hat{m}_i \hat{n}_j + \hat{n}_i \hat{m}_j,$$
(4)

where  $\hat{m}$  and  $\hat{n}$  are orthogonal unit vectors perpendicular to  $\hat{\Omega}$ .

The total frequency shift induced by a stochastic background comprised of GWs of all frequencies and coming from all directions is then given by

$$z_a(t) = \sum_{A=+,\times} \int_{-\infty}^{\infty} df \int d\hat{\Omega} \ h_A(f,\hat{\Omega}) F_a^A(\hat{\Omega}) e^{-2\pi i f t}$$

$$\times \left(1 - e^{2\pi i f L_a(1+\hat{\Omega}\cdot\hat{p}_a)}\right),$$
(5)

where a labels each pulsar and the antenna beam pattern is defined as

$$F_a^A(\hat{\Omega}) = \frac{\hat{p}_a^i \hat{p}_a^j e_{ij}^A(\hat{\Omega})}{2(1+\hat{\Omega}\cdot\hat{p}_a)}.$$
(6)

By taking the Fourier transform, we can finally write the timing residual in the frequency domain as

$$z_a(f) = \int d^2 \hat{\Omega} \left( 1 - e^{2\pi i f L_a(1+\hat{\Omega} \cdot \hat{p}_a)} \right) \sum_A h_A(f, \hat{\Omega}) F_a^A(\hat{\Omega}).$$
(7)

The explicit expressions for the antenna beam patterns are shown in App. A.

#### III. CORRELATIONS

The presence of a stochastic gravitational wave background induces correlations between the timing residuals of pulsars. Here we consider a background that is Gaussian and stationary, but that can be polarized and anisotropic. In this case, the correlation function between different GW polarizations can be written as

$$\langle h_A^*(f,\hat{\Omega})h_{A'}(f',\hat{\Omega}')\rangle = \delta^2(\hat{\Omega},\hat{\Omega}')\delta(f-f')\mathcal{P}_{AA'}(f,\hat{\Omega}),\tag{8}$$

where  $\mathcal{P}_{AA'}$  is the power spectrum and includes both frequency and angular dependence.

In analogy with electromagnetism, it is convenient to define the Stokes parameters for GWs as [27]

$$I = \frac{1}{2} \langle |h_{+}|^{2} + |h_{\times}|^{2} \rangle,$$

$$Q = \frac{1}{2} \langle |h_{+}|^{2} - |h_{\times}|^{2} \rangle,$$

$$U = \operatorname{Re} \langle h_{+}^{*} h_{\times} \rangle = \frac{1}{2} \langle h_{+}^{*} h_{\times} + h_{\times}^{*} h_{+} \rangle,$$

$$V = \operatorname{Im} \langle h_{+}^{*} h_{\times} \rangle = \frac{1}{2i} \langle h_{+}^{*} h_{\times} - h_{\times}^{*} h_{+} \rangle.$$
(9)

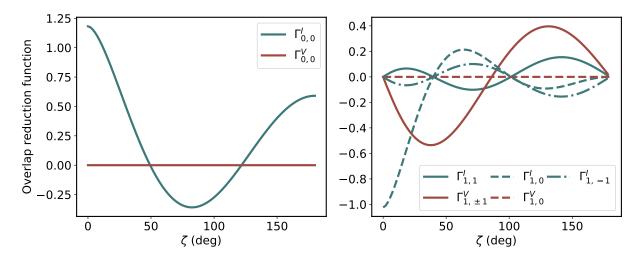


FIG. 1. Generalized overlap reduction functions in the computational frame for intensity and circular polarization as a function of pulsar angular separation. The monopole is shown on the left panel and the dipole is shown on the right.

In this work, we will consider only intensity and circular polarization and therefore assume that Q = U = 0.

With these definitions, the correlation function given in Eq. 8 can be decomposed as

$$\mathcal{P}^{AA'}(f,\hat{\Omega}) = \begin{pmatrix} I(f,\hat{\Omega}) + Q(f,\hat{\Omega}) & U(f,\hat{\Omega}) - iV(f,\hat{\Omega}) \\ U(f,\hat{\Omega}) + iV(f,\hat{\Omega}) & I(f,\hat{\Omega}) - Q(f,\hat{\Omega}) \end{pmatrix}$$
(10)

With Eq. 5, we can write the timing residual correlation between pulsars a and b. Substituting the definitions of the Stokes parameters in Eq. 9 and keeping only intensity and circular polarization, we get

$$\langle z_a^*(f)z_b(f')\rangle = \int d^2\hat{\Omega} \,\kappa_{ab}(f,\hat{\Omega})\delta(f-f')\Big\{I(f,\hat{\Omega})(F_a^{+*}F_b^+ + F_a^{\times *}F_b^{\times}) + iV(f,\hat{\Omega})(F_a^{+*}F_b^{\times} - F_a^{\times *}F_b^+)\Big\},\tag{11}$$

where we have defined

$$\kappa_{ab}(f,\hat{\Omega}) \equiv \left(1 - e^{2\pi i f L_a(1+\hat{\Omega}\cdot\hat{p}_a)}\right) \left(1 - e^{2\pi i f L_b(1+\hat{\Omega}\cdot\hat{p}_b)}\right).$$
(12)

We assume that the frequency and angular dependence of the intensity and circular polarization power spectra are separable and expand the angular dependence in spherical harmonics as follows

$$X(f,\hat{\Omega}) = X(f) \sum_{\ell m} c^X_{\ell m} Y_{\ell m}(\hat{\Omega}), \qquad (13)$$

where X = I, V. Similarly to Ref. [27], we can define the intensity and circular polarization overlap reduction functions (ORFs) as

$$^{(ab)}\Gamma^X = X(f)\sum_{\ell m} c^X_{\ell m}{}^{(ab)}\Gamma^X_{\ell m}$$
(14)

where we have defined

$${}^{(ab)}\Gamma^{I}_{\ell m} = \int d^{2}\hat{\Omega} Y_{\ell m}(\hat{\Omega})\kappa_{ab}(f,\hat{\Omega}) \left(F^{+*}_{a}F^{+}_{b} + F^{\times *}_{a}F^{\times}_{b}\right),$$
$${}^{(ab)}\Gamma^{V}_{\ell m} = \int d^{2}\hat{\Omega} Y_{\ell m}(\hat{\Omega})\kappa_{ab}(f,\hat{\Omega}) \left(F^{+*}_{a}F^{\times}_{b} - F^{\times *}_{a}F^{+}_{b}\right).$$
$$(15)$$

Note that we have adopted a slightly different convention for the definitions of the Stokes parameters, but the equations presented here are consistent with Ref. [27]. We take the standard assumption that  $L_a = L_b$  and that  $fL_a \gg 1$  [32, 33], such that

$$\kappa_{ab}(f,\hat{\Omega}) \to (1+\delta_{ab}),$$
 (16)

and therefore the functions  ${}^{(ab)}\Gamma^X_{\ell m}$  are independent of frequency. This approximation is equivalent to neglecting the pulsar term in the cross-correlations, and only including both Earth and pulsar terms in the auto-correlations. Notice that including the pulsar term adds a small change

in phase, which corresponds to an imaginary term in the pulsar correlations, and would therefore contaminate the circular polarization measurement.

Substituting the definitions above into the pulsar timing residual correlation, we get

$$\langle z_a^*(f)z_b(f')\rangle = \delta(f-f') \left[ I(f)^{(ab)}\Gamma^I + iV(f)^{(ab)}\Gamma^V \right].$$
(17)

We emphasize here that the quantity  $V(f)^{(ab)}\Gamma^V$  is defined to be real and that circular polarization therefore induces an imaginary contribution to the correlation function.

#### IV. ESTIMATORS FOR INTENSITY AND CIRCULAR POLARIZATION

In this section, we introduce the estimators for intensity and circular polarization of the SGWB. The key result is the signal-to-noise ratio of the circular polarization statistic when the optimal filter and inverse-variance weighting of pulsar pairs are employed [30, 31]. We consider the covariance between pulsars in the presence of a non-zero SGWB, thereby accounting for the variance of the background itself [34].

We assume that the timing residual signal from a given pulsar can be written as a sum of the contributions from the stochastic background and measurement noise as follows

$$s_a(f) = z_a(f) + n_a(f).$$
 (18)

We consider a simplified noise model in which the intrinsic pulsar red noise is omitted, and  $n_a$  is assumed to be an uncorrelated white Gaussian noise, characterized by the power spectra

$$\langle n_a^*(f)n_b(f')\rangle = \frac{1}{2}\delta_{ab}\delta(f-f')N_a(|f|),\qquad(19)$$

where  $N_a(f) = 2\sigma_a^2 \Delta t$  is the one-sided noise power spectrum of the *a*-th pulsar,  $\sigma_a^2$  is its noise variance, and  $\Delta t$  is the sampling period.

The intensity and circular polarization contributions to the background can be identified through the measurement of the real and imaginary parts of the crosscorrelation between timing residuals. The estimators for the two components can therefore be written as

$$\hat{I}_{ab} = \frac{1}{2} \int_{-\infty}^{\infty} df \int_{-\infty}^{\infty} df' \delta_T (f - f') \big[ s_a^*(f) s_b(f') \\
+ s_a(f) s_b^*(f') \big] Q_{ab}^I(f'),$$

$$\hat{V}_{ab} = \frac{1}{2i} \int_{-\infty}^{\infty} df \int_{-\infty}^{\infty} df' \delta_T (f - f') \big[ s_a^*(f) s_b(f') \\
- s_a(f) s_b^*(f') \big] Q_{ab}^V(f'),$$
(20)

where  $\delta_T(f) = \sin(\pi fT)/\pi f$ , and  $Q_I$  and  $Q_V$  are filters to be determined. We will focus our discussion on the circular polarization estimator, but note that the optimal estimator for the intensity can be derived in an identical manner.

Our goal is to derive an expression for the filters that maximize the signal-to-noise ratio, and combine the measurement from each pulsar pair in an optimal way. Due to the frequency integration, we require the filter for the intensity estimator to satisfy  $Q_I(f) = Q_I(-f)$  and for the circular polarization filter to satisfy  $-Q_V(f) = Q_V(-f)$ .

The mean of the circular polarization estimator is given by

$$\langle \hat{V}_{ab} \rangle = T \int_{-\infty}^{\infty} df \ V(f)^{(ab)} \Gamma^V Q_{ab}^V(f), \qquad (21)$$

and its covariance is shown in App. B. In order to shorten the notation, we write the variance for a pulsar pair given in Eq. B3 as

$$\sigma_{ab}^2 = \frac{T}{2} \int_{-\infty}^{\infty} df \left[ Q_{ab}^V(f) \right]^2 \mathcal{C}_{ab}(f), \qquad (22)$$

where  $C_{ab} \equiv C_{ab,ab}$ .

The optimal filter can be found by defining the inner product in the space of complex valued functions [35]

$$(A,B) = \int_{-\infty}^{\infty} df A^*(f) B(f) \mathcal{C}_{ab}(f).$$
(23)

By writing  $\langle \hat{V}_{ab} \rangle$  and  $\sigma_{ab}^2$  as an inner product, it can be shown using the Schwarz inequality that the optimal filter is given by

$$Q_{ab}(f) = \chi \frac{V(f)^{(ab)} \Gamma^V}{\mathcal{C}_{ab}(f)},$$
(24)

where the constant  $\chi$  is chosen so at to set the mean of the circular polarization estimator. The measurement from each pulsar pair, accounting for correlations, can then be optimally combined as follows (see, e.g. Ref [34])

$$\hat{V}_{\text{opt}} = \frac{\sum_{a} \sum_{b < a} \lambda_{ab} \hat{V}_{ab}}{\sum_{a} \sum_{b < a} \lambda_{ab}},$$
(25)

where

$$\lambda_{ab} = \sum_{c} \sum_{d < c} (C^{-1})_{ab,cd} \tag{26}$$

and the variance of the optimal estimator is given by

$$\sigma_{\rm opt}^2 = \frac{1}{\sum_{a} \sum_{b < a} \lambda_{ab}}.$$
 (27)

(30)

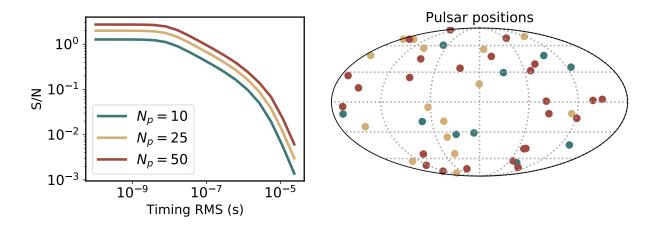


FIG. 2. Detectability of the circular polarization dipole as a function of the pulsar white noise. The panel on the left shows the signal-to-noise ratio as a function of the noise RMS for PTAs composed of 10, 25, and 50 pulsars sampled from a uniform spatial distribution. The panel on the right shows the positions of the pulsars on the sky. Note that the inclusion of pulsars is additive: the blue curve on the left panel includes only the blue dots in the map on the right panel, the yellow curve includes the 10 pulsars in blue plus the 15 pulsars in yellow, and the red curve includes all points in the map (blue+yellow+red).

given by

#### CASE STUDY: DETECTING A CIRCULAR v. POLARIZATION DIPOLE

To showcase the proposed circular polarization estimator, we consider a simple scenario in which the gravitational wave background is dominated by a monopole and a dipole that points in the  $\hat{z}$  direction. The background is therefore assumed to be

$$X(f,\hat{\Omega}) = X(f) \left( c_{00}^X Y_{00} + c_{10}^X Y_{10} \right)$$
(28)

in the cosmic rest-frame. We note that the crosscorrelation of pulsars is insensitive to an isotropic circularly polarized background, or, in other words,  ${}^{(ab)}\Gamma_{00}^{V} =$ 0. The inclusion of the  $\ell, m = 0$  term in the V component is therefore superfluous. We assume the fiducial value of the dipole coefficient to be 15% of the monopole for both I and V.

We further assume that the frequency spectrum for both intensity and circular polarization can be written  $\mathbf{as}$ 

$$X(f) = \frac{1}{16\pi} A_{\rm X}^2 \left(\frac{f}{f_{\rm 1yr}}\right)^{2\alpha_{\rm X}-1}.$$
 (29)

We choose the fiducial value of  $A_I = A_V = 10^{-15}$  and  $\alpha_I = \alpha_V = -2/3$ . We focus on estimating the amplitude of the circular polarization of the SGWB. In the dipole toy-model we consider here, the coefficient  $c_{10}$  is degenerate with the amplitude of the GW spectrum. Hence, we choose to normalize the circular polarization estimator such that  $\langle \hat{V}_{ab} \rangle = c_{10}^V A_V^2$ . The constant  $\chi$  is therefore

$$\chi = \frac{c_{10}^V A_V^2}{T} \left( \int_{-\infty}^{\infty} df \frac{\left( V(f)^{(ab)} \Gamma_{10}^V \right)^2}{\mathcal{C}_{ab}} \right)^{-1}.$$
 (30)  
We generate random pulsar positions uniformly dis-  
ibuted on the sky and assume that all pulsars have  
entical white noise. The integral over frequencies shown  
aroughout this work are, in practice, taken between min-

trik ide thre imum and maximum frequencies  $f_{\min}$  and  $f_{\max}$ . The frequency range is determined by the total observing time T and the cadence time  $\Delta t$  (the time between consecutive pulsar observations). We assume an observing time of 10 yr, which corresponds to  $f_{\rm min} \sim 3 \times 10^{-9}$ Hz, and a cadence of 2 weeks, resulting in  $f_{\rm max} \sim 8 \times 10^{-7}$ Hz.

We obtain the signal-to-noise ratio of the circular polarization amplitude in two different ways. First, analytically, by computing the covariance matrix given in Eq. B3 and the variance of the optimal estimator using Eq. 27. We then validate our results on simulated timing residuals that we generate using the method described in App. C. The estimator defined in Eq. 20 is then applied to the simulated data, and the signal and noise are given by the mean and standard deviation of the optimal estimator across various realizations of the simulated PTAs. We confirmed that our estimator is unbiased and that the variance matches our predicted value. We therefore choose to present only the predicted signal-to-noise ratio in the results shown in this work.

The signal-to-noise ratio of the circular polarization estimator is shown as a function of noise RMS in Fig. 2, for a network of 10, 25, and 50 pulsars. We can see three distinct regimes: weak-signal (noise-dominated), intermediate-signal, and high-signal (SGWB-dominated). The high-signal regime seen here corresponds to a "cosmic variance" limit of the circular

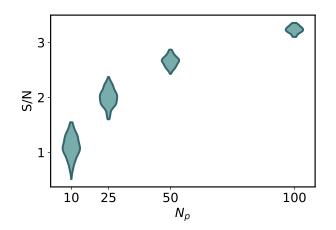


FIG. 3. Signal-to-noise ratio of the amplitude of a circular polSarization dipole as a function of the number of pulsars. The distributions correspond to the intrinsic variation in S/N due to different realizations of the pulsar spatial positions. The pulsars were generated assuming a uniform distribution of angles on the sky.

polarization measurements, which results in a  $S/N \sim 3$  for a PTA with 50 pulsars. The second data release by the IPTA [15] includes 65 pulsars with values of RMS between  $\sim 0.2 - 14\mu$ s, roughly corresponding to the intermediate-noise portion of Fig. 2 if such a dipolar background were present.

The results in Fig. 2 correspond to a single realization of pulsars on the sky. However, the expected signal-tonoise ratio depends on the positions of the pulsars relative to the SGWB dipole. A different realization of the pulsar positions would therefore lead to a different signal-tonoise estimate. We show in Fig. 3 the distributions of the signal-to-noise ratios for different numbers of pulsars in a PTA. We consider a measurement in the high-signal regime and assume all pulsars have an RMS of 1ns.

As expected, the distribution is the widest for the smallest PTA considered, with a median value around  $S/N \sim 1$ . As we increase the number of pulsars, the distribution narrows and reaches a signal-to-noise ratio of nearly  $S/N \sim 3$  for the largest array considered. In practice, the distribution of pulsars on the sky is not uniform and is clustered around the galactic plane. While the assumption of a uniform spatial distribution of pulsars overestimates the signal-to-noise ratio of the SGWB, Fig. 3 captures a sensible range of values for the dipole toy-model of GW anisotropy.

#### VI. CONCLUSIONS

Over the last decade, PTA consortia have been gathering increasingly precise timing data and are beginning to dip into an astrophysically interesting region of the SGWB parameter space. The prospect of detection in the near future and the expansion of both telescope-centered programs [36, 37] and new PTAs [38] motivates us to consider what are the next targets after an isotropic background is measured.

In this work, we address the circular polarization of the SGWB. By isolating the real and imaginary parts of the timing residual correlation, we construct an estimator that can naturally distinguish between the intensity and circular polarization contributions of the SGWB. The estimator is based on extracting the real and imaginary parts of the cross-correlation between pulsar timing residuals. We compute the optimal filter and the combination of pulsar pairs that maximizes the signal-to-noise ratio of the circular polarization component.

As a case study, we consider a simple toy-model in which the SGWB is dominated by a dipole that has 10% of the power of the monopole and that points in the  $\hat{z}$ direction. We then compute the expected signal-to-noise ratio of the circular polarization amplitude under different assumptions about the number of pulsars and their white noise. In order to validate our results, we also apply the proposed estimator on simulated timing residuals and recover the amplitude of the supposed circular polarization dipole.

By varying the pulsar noise RMS, we show where the three (low-signal, intermediate-signal, and high-signal) regimes fall in the dipole toy-model. Under idealized observational assumptions, we show that the dipole can be recovered with a significance  $\sim 3\sigma$  in an array that contains 50 pulsars in the SGWB-dominated high-signal regime. Finally, we show how the sensitivity of the PTA to the circular polarization amplitude varies with the locations of the pulsars on the sky. We compute the distribution of signal-to-noise ratios across multiple realizations for increasing numbers of pulsars.

The circular polarization of the SGWB can offer additional information about the astrophysical sources of the background and of more exotic parity-violating physics. In particular, it may be an important tool to distinguish between scenarios in which the background is dominated by multiple distant sources and a smaller number of nearby sources. This contribution is naturally present in the data set of PTAs and therefore extracting the circular polarization component may be an important step in maximizing the information recovered from timing data.

### ACKNOWLEDGMENTS

We thank Tristan L. Smith, Andrea Lommen, Chiara Mingarelli, and José Luis Bernal for useful discussions. GSP was supported by the National Science Foundation Graduate Research Fellowship under Grant No. DGE1746891. This work was supported at Johns Hopkins by NSF Grant No. 1818899 and the Simons Foundation.

direction. In this coordinate system, it can then be shown that the antenna beam functions are given by [40]

#### **Appendix A: Overlap Functions**

In order to compute the ORFs explicitly, we must specify a coordinate system for the pulsar positions and the gravitational wave propagation vector. Following the formalism of Ref. [39], we work in the computational frame, in which one pulsar is defined to be in the  $\hat{z}$  direction and the second pulsar in the x - z plane. That is, we work in the following coordinate system:

$$\begin{aligned} \hat{p} &= (0, 0, 1), \\ \hat{q} &= (\sin \zeta, 0, \cos \zeta), \\ \hat{\Omega} &= (\sin \theta \cos \phi, \sin \theta \sin \phi, \cos \theta), \\ \hat{m} &= (\sin \phi, -\cos \phi, 0), \\ \hat{n} &= (\cos \theta \cos \phi, \cos \theta \sin \phi, -\sin \theta), \end{aligned}$$
(A1)

where  $\zeta$  is the angular separation between pulsars a and b, and the angles  $\theta$  and  $\phi$  define the GW propagation

$$\begin{aligned} F_{\hat{p}}^{+}(\hat{\Omega}) &= -\frac{1}{2} \left( 1 - \cos \theta \right), \\ F_{\hat{p}}^{\times}(\hat{\Omega}) &= 0, \\ F_{\hat{q}}^{+}(\hat{\Omega}) &= \frac{1}{2} \frac{(\sin \phi \sin \zeta)^{2} - (\sin \zeta \cos \theta \cos \phi - \sin \theta \cos \zeta)^{2}}{1 + \cos \cos \zeta + \sin \theta \sin \zeta \cos \phi}, \\ F_{\hat{q}}^{\times}(\hat{\Omega}) &= \frac{(\sin \phi \sin \zeta) \left( \cos \theta \sin \zeta \cos \phi - \sin \theta \cos \zeta \right)}{1 + \cos \zeta + \sin \theta \sin \zeta \cos \phi}. \end{aligned}$$

$$(A2)$$

From the beam functions above, Ref.[40] computed the ORFs for intensity, which we quote below up to the dipole terms

$${}^{(ab)}\Gamma_{00}^{I} = \frac{\sqrt{\pi}}{2} \left[ 1 + \frac{\cos\zeta}{3} + 4\left(1 - \cos\zeta\right)\log\left(\sin\frac{\zeta}{2}\right) \right],$$

$${}^{(ab)}\Gamma_{1-1}^{I} = -\frac{1}{2}\sqrt{\frac{\pi}{6}} \left\{ (1 + \cos\zeta) + 3(1 - \cos\zeta) \left[ 1 + \frac{4}{(1 + \cos\zeta)}\log\left(\sin\frac{\zeta}{2}\right) \right] \right\},$$

$${}^{(ab)}\Gamma_{10}^{I} = -\frac{1}{2}\sqrt{\frac{\pi}{3}} \left\{ 1 + \cos\zeta + 3\left(1 - \cos\zeta\right) \left[ 1 + \cos\zeta + 4\log\left(\sin\frac{\zeta}{2}\right) \right] \right\},$$

$${}^{(ab)}\Gamma_{11}^{I} = -{}^{(ab)}\Gamma_{1-1}^{I}.$$

$$(A3)$$

Similarly, the ORFs for circular polarization were computed in Ref. [27], which we quote up to dipole terms as well:

The ORFs computed in the computational frame must then be rotated back into the cosmic-rest frame.

## **Appendix B: Covariance**

Here we compute the covariance between different pulsar pairs of the intensity and circular polarization estimators. The estimators in Eq. 20 are defined for each pulsar pair, which we label (ab) and (cd). The covariance for the circular polarization estimator is proportional to

$$C_{ab,cd} \propto \langle (s_a^* s_b - s_a s_b^*) (s_c^* s_d - s_c s_d^*) \rangle \\ - \langle s_a^* s_b - s_a s_b^* \rangle \langle s_c^* s_d - s_c s_d^* \rangle.$$
(B1)

For the sake of conciseness, we have denoted  $s(f, \hat{p}_a)$  as  $s_a$ . While the frequency dependence has been omitted, we note that each timing residual signal corresponds to a certain frequency, which must then be integrated over.

Under the assumption that the signal has a Gaussian distribution, we can use Wick's theorem to expand the expression above. Under the assumption that the only non-zero Stokes parameters are I and V, we are left with

using Eq. 17, as

$$\mathcal{M}_{ab}(f) = \frac{T}{2} \left[ I(f)^{(ab)} \Gamma^I + i V(f)^{(ab)} \Gamma^V \right], \qquad (C1)$$

where **M** is therefore a  $N_p \times N_p$  Hermitian matrix that is a function of frequency. Applying the Cholesky decomposition, we can find the matrix  $\mathbf{H}(f)$  such that

$$\mathbf{H}\mathbf{H}^{\mathrm{T}} = \mathbf{M} \tag{C2}$$

for each frequency. The timing residual of a pulsar a can then be written as

$$z_a(f) = \sum_b H_{ab}(f) w_b(f), \qquad (C3)$$

where  $w_a(f) = x_a(f) + iy_a(f)$  is random complex number and both  $x_a$  and  $y_a$  have zero mean and unit variance. The random variables  $w_a(f)$  therefore satisfy

$$\langle w_a^*(f)w_b(f')\rangle = \frac{2}{T}\delta_{ab}\delta(f-f').$$
 (C4)

We additionally include a source of uncorrelated white Gaussian noise, such that

$$\langle n_a^*(f)n_b(f')\rangle = \frac{1}{2}\delta_{ab}\delta(f-f')N_a,$$
 (C5)

where  $N_a$  is the noise spectral density. The pulsars simulated in this manner then have the desired cross-correlation

$$\langle z_a^*(f)z_b(f')\rangle = \left[I(f)^{(ab)}\Gamma^I + iV(f)^{(ab)}\Gamma^V\right].$$
 (C6)

(2013) 023516, arXiv:1304.2445 [astro-ph.CO].

- [7] K. Miyamoto and K. Nakayama, "Cosmological and astrophysical constraints on superconducting cosmic strings," <u>JCAP</u> 07 (2013) 012, arXiv:1212.6687 [astro-ph.CO].
- [8] S. Kuroyanagi, K. Miyamoto, T. Sekiguchi,
  K. Takahashi, and J. Silk, "Forecast constraints on cosmic strings from future CMB, pulsar timing and gravitational wave direct detection experiments," <u>Phys.</u> <u>Rev. D</u> 87 no. 2, (2013) 023522, arXiv:1210.2829 [astro-ph.CO]. [Erratum: Phys.Rev.D 87, 069903 (2013)].
- [9] C. Caprini, R. Durrer, and X. Siemens, "Detection of gravitational waves from the QCD phase transition with pulsar timing arrays," <u>Phys. Rev. D</u> 82 (2010) 063511, arXiv:1007.1218 [astro-ph.CO].
- [10] A. A. Starobinsky, "Spectrum of relict gravitational radiation and the early state of the universe," <u>JETP</u> Lett. **30** (1979) 682–685.
- [11] W. Zhao, Y. Zhang, X.-P. You, and Z.-H. Zhu, "Constraints of relic gravitational waves by pulsar timing arrays: Forecasts for the FAST and SKA

$$C_{ab,cd} = -\frac{1}{4} \int df_a \int df_b \int df_c \int df_d \ Q_{ab}^V(f_b) Q_{cd}^V(f_d) \times \left[ \langle s_a^* s_d \rangle \langle s_b s_c^* \rangle + \langle s_a s_d^* \rangle \langle s_b^* s_c \rangle - \langle s_a^* s_c \rangle \langle s_b s_d^* \rangle - \langle s_a s_c^* \rangle \langle s_b^* s_d \rangle \right].$$
(B2)

We can now substitute Eq. 18 for the timing residual and take the correlations, with Eq. 17 describing the GW signal and Eq. 19 describing the noise. We find that

$$C_{ab,cd} = \frac{T}{2} \int df \ Q_{ab}^{V}(f) Q_{cd}^{V}(f) \left\{ V^{2}(f) \left( \Gamma_{ac}^{V} \Gamma_{bd}^{V} - \Gamma_{ad}^{V} \Gamma_{bc}^{V} \right) \right. \\ \left. + \left( I(f) \Gamma_{ac}^{I} + \delta_{ac} N_{a} \right) \left( I(f) \Gamma_{bd}^{I} + \delta_{bd} N_{b} \right) \right. \\ \left. - \left( I(f) \Gamma_{ad}^{I} + \delta_{ad} N_{a} \right) \left( I(f) \Gamma_{bc}^{I} + \delta_{bc} N_{b} \right) \right\},$$
(B3)

where the pulsar pairs (ab) and (cd) may be 4 distinct pulsars, or may have one or both pulsars in common. For later convenience, we will call the term inside the brackets  $C_{ab,cd}$ , hence

$$C_{ab,cd} \equiv \frac{T}{2} \int df \ Q_{ab}^V(f) Q_{cd}^V(f) \mathcal{C}_{ab,cd}.$$
 (B4)

#### Appendix C: Simulated PTA

As a proof-of-concept, we apply the estimator proposed above to simulated PTA data [41]. Given a set of  $N_p$ pulsars, we begin by defining the correlation matrix **M** 

- M. V. Sazhin, "Opportunities for detecting ultralong gravitational waves," <u>Sov. Astron.</u> 22 (Feb., 1978) 36–38.
- S. Detweiler, "Pulsar timing measurements and the search for gravitational waves," <u>Astrophys. J.</u> 234 (Dec., 1979) 1100–1104.
- [3] M. Rajagopal and R. W. Romani, "Ultralow frequency gravitational radiation from massive black hole binaries," <u>Astrophys. J.</u> 446 (1995) 543–549, arXiv:astro-ph/9412038.
- [4] A. H. Jaffe and D. C. Backer, "Gravitational waves probe the coalescence rate of massive black hole binaries," <u>Astrophys. J.</u> 583 (2003) 616–631, arXiv:astro-ph/0210148.
- [5] S. Olmez, V. Mandic, and X. Siemens, "Gravitational-Wave Stochastic Background from Kinks and Cusps on Cosmic Strings," <u>Phys. Rev. D</u> 81 (2010) 104028, arXiv:1004.0890 [astro-ph.CO].
- [6] L. Sousa and P. P. Avelino, "Stochastic Gravitational Wave Background generated by Cosmic String Networks: Velocity-Dependent One-Scale model versus Scale-Invariant Evolution," <u>Phys. Rev. D</u> 88 no. 2,

projects," <u>Phys. Rev. D</u> 87 no. 12, (2013) 124012, arXiv:1303.6718 [astro-ph.CO].

- [12] G. Desvignes <u>et al.</u>, "High-precision timing of 42 millisecond pulsars with the European Pulsar Timing Array," <u>Mon. Not. Roy. Astron. Soc. 458</u> no. 3, (2016) 3341–3380, arXiv:1602.08511 [astro-ph.HE].
- [13] A. Brazier <u>et al.</u>, "The NANOGrav Program for Gravitational Waves and Fundamental Physics," arXiv:1908.05356 [astro-ph.IM].
- [14] M. Kerr <u>et al.</u>, "The Parkes Pulsar Timing Array project: second data release," <u>Publ. Astron. Soc.</u> <u>Austral.</u> **37** (2020) e020, arXiv:2003.09780 [astro-ph.IM].
- [15] B. B. P. Perera et al., "The International Pulsar Timing Array: Second data release," <u>Mon. Not. Roy. Astron.</u> <u>Soc.</u> 490 no. 4, (2019) 4666–4687, arXiv:1909.04534 [astro-ph.HE].
- [16] S. R. Taylor, J. Simon, and L. Sampson, "Constraints On The Dynamical Environments Of Supermassive Black-hole Binaries Using Pulsar-timing Arrays," <u>Phys.</u> <u>Rev. Lett.</u> **118** no. 18, (2017) 181102, arXiv:1612.02817 [astro-ph.GA].
- [17] S. Chen, A. Sesana, and C. J. Conselice, "Constraining astrophysical observables of Galaxy and Supermassive Black Hole Binary Mergers using Pulsar Timing Arrays," <u>Mon. Not. Roy. Astron. Soc.</u> 488 no. 1, (2019) 401–418, arXiv:1810.04184 [astro-ph.GA].
- [18] R. W. Hellings and G. S. Downs, "Upper limits on the isotropic gravitational radiation background from pulsar timing analysis.," <u>Astrophys. J. Lett.</u> 265 (Feb., 1983) L39–L42.
- [19] V. Ravi, J. S. B. Wyithe, G. Hobbs, R. M. Shannon, R. N. Manchester, D. R. B. Yardley, and M. J. Keith, "Does a 'stochastic' background of gravitational waves exist in the pulsar timing band?," <u>Astrophys. J.</u> 761 (2012) 84, arXiv:1210.3854 [astro-ph.CO].
- [20] N. J. Cornish and A. Sesana, "Pulsar Timing Array Analysis for Black Hole Backgrounds," <u>Class. Quant.</u> Grav. **30** (2013) 224005, arXiv:1305.0326 [gr-qc].
- [21] A. Sesana, A. Vecchio, and C. N. Colacino, "The stochastic gravitational-wave background from massive black hole binary systems: implications for observations with Pulsar Timing Arrays," Mon. Not. Roy. Astron. Soc. **390** (2008) 192, arXiv:0804.4476 [astro-ph].
- [22] N. Seto, "Quest for circular polarization of gravitational wave background and orbits of laser interferometers in space," Phys. Rev. D 75 (2007) 061302, arXiv:astro-ph/0609633.
- [23] N. Seto, "Prospects for direct detection of circular polarization of gravitational-wave background," <u>Phys.</u> <u>Rev. Lett.</u> 97 (2006) 151101, arXiv:astro-ph/0609504.
- [24] N. Seto and A. Taruya, "Measuring a Parity Violation Signature in the Early Universe via Ground-based Laser Interferometers," <u>Phys. Rev. Lett.</u> 99 (2007) 121101, arXiv:0707.0535 [astro-ph].
- [25] N. Seto and A. Taruya, "Polarization analysis of gravitational-wave backgrounds from the correlation signals of ground-based interferometers: Measuring a circular-polarization mode," <u>Phys. Rev. D</u> 77 (2008) 103001, arXiv:0801.4185 [astro-ph].
- [26] W. Qin, K. K. Boddy, M. Kamionkowski, and L. Dai, "Pulsar-timing arrays, astrometry, and gravitational waves," Phys. Rev. D 99 no. 6, (2019) 063002,

arXiv:1810.02369 [astro-ph.CO].

- [27] R. Kato and J. Soda, "Probing circular polarization in stochastic gravitational wave background with pulsar timing arrays," Phys. Rev. D 93 no. 6, (2016) 062003, arXiv:1512.09139 [gr-qc].
- [28] E. Belgacem and M. Kamionkowski, "Chirality of the gravitational-wave background and pulsar-timing arrays," <u>Phys. Rev. D</u> 102 no. 2, (2020) 023004, arXiv:2004.05480 [astro-ph.CO].
- [29] S. C. Hotinli, M. Kamionkowski, and A. H. Jaffe, "The search for anisotropy in the gravitational-wave background with pulsar-timing arrays," <u>Open J.</u> <u>Astrophys.</u> 2 no. 1, (2019) 8, arXiv:1904.05348 [astro-ph.CO].
- [30] M. Anholm, S. Ballmer, J. D. E. Creighton, L. R. Price, and X. Siemens, "Optimal strategies for gravitational wave stochastic background searches in pulsar timing data," <u>Phys. Rev. D</u> 79 (2009) 084030, arXiv:0809.0701 [gr-qc].
- [31] B. Allen and J. D. Romano, "Detecting a stochastic background of gravitational radiation: Signal processing strategies and sensitivities," <u>Phys. Rev. D</u> 59 (1999) 102001, arXiv:gr-qc/9710117.
- [32] C. M. F. Mingarelli and A. B. Mingarelli, "Proving the short-wavelength approximation in Pulsar Timing Array gravitational-wave background searches," Journal of Physics Communications 2 no. 10, (Oct., 2018) 105002, arXiv:1806.06979 [astro-ph.IM].
- [33] C. M. F. Mingarelli and T. Sidery, "Effect of small interpulsar distances in stochastic gravitational wave background searches with pulsar timing arrays," <u>Phys.</u> <u>Rev. D</u> 90 no. 6, (2014) 062011, arXiv:1408.6840 [astro-ph.HE].
- [34] J. D. Romano, J. S. Hazboun, X. Siemens, and A. M. Archibald, "Common-spectrum process versus cross-correlation for gravitational-wave searches using pulsar timing arrays," <u>Phys. Rev. D</u> 103 no. 6, (2021) 063027, arXiv:2012.03804 [gr-qc].
- [35] B. Allen, "The Stochastic Gravity-Wave Background: Sources and Detection," in <u>Relativistic Gravitation and</u> <u>Gravitational Radiation</u>, J.-A. Marck and J.-P. Lasota, eds., p. 373. Jan., 1997. arXiv:gr-qc/9604033 [gr-qc].
- [36] M. Bailes et al., "MeerTime the MeerKAT Key Science Program on Pulsar Timing," <u>PoS MeerKAT2016</u> (2018) 011, arXiv:1803.07424 [astro-ph.IM].
- [37] CHIME Pulsar Collaboration, C. Ng, "Pulsar science with the CHIME telescope," <u>IAU Symp.</u> 337 (2017) 179–182, arXiv:1711.02104 [astro-ph.IM].
- [38] A. Susobhanan et al., "pinta: The uGMRT Data Processing Pipeline for the Indian Pulsar Timing Array," Publ. Astron. Soc. Austral. 38 (2021) E017, arXiv:2007.02930 [astro-ph.IM].
- [39] B. Allen and A. C. Ottewill, "Detection of anisotropies in the gravitational wave stochastic background," <u>Phys.</u> <u>Rev. D</u> 56 (1997) 545–563, arXiv:gr-qc/9607068.
- [40] C. M. F. Mingarelli, T. Sidery, I. Mandel, and A. Vecchio, "Characterizing gravitational wave stochastic background anisotropy with pulsar timing arrays," <u>Phys. Rev. D</u> 88 no. 6, (2013) 062005, arXiv:1306.5394 [astro-ph.HE].
- [41] S. J. Chamberlin, J. D. E. Creighton, X. Siemens, P. Demorest, J. Ellis, L. R. Price, and J. D. Romano, "Time-domain implementation of the optimal

cross-correlation statistic for stochastic

gravitational-wave background searches in pulsar timing data," <u>Phys. Rev. D</u> **91** no. 4, (Feb., 2015) 044048, arXiv:1410.8256 [astro-ph.IM].