Sliced Recursive Transformer

Zhiqiang Shen^{1,2,3}, Zechun Liu^{2,4}, and Eric Xing^{1,3}

¹ Carnegie Mellon University, Pittsburgh, USA

² Hong Kong University of Science and Technology, Hong Kong, China

 $^3\,$ Mohamed bin Zayed University of Artificial Intelligence, Abu Dhabi, UAE $^4\,$ Reality Labs, Meta Inc.

zhiqiangshen@cse.ust.hk,zechunliu@fb.com,epxing@cs.cmu.edu

Abstract. We present a neat yet effective recursive operation on vision transformers that can improve parameter utilization without involving additional parameters. This is achieved by sharing weights across depth of transformer networks. The proposed method can obtain a substantial gain ($\sim 2\%$) simply using naïve recursive operation, requires no special or sophisticated knowledge for designing principles of networks, and introduces minimal computational overhead to the training procedure. To reduce the additional computation caused by recursive operation while maintaining the superior accuracy, we propose an approximating method through multiple sliced group self-attentions across recursive layers which can reduce the cost consumption by $10 \sim 30\%$ without sacrificing performance. We call our model Sliced **Re**cursive **T**ransformer (SReT), a novel and parameter-efficient vision transformer design that is compatible with a broad range of other designs for efficient ViT architectures. Our best model establishes significant improvement on ImageNet-1K over state-ofthe-art methods while containing fewer parameters. The proposed weight sharing mechanism by sliced recursion structure allows us to build a transformer with more than 100 or even 1000 shared layers with ease while keeping a compact size $(13 \sim 15 \text{M})$, to avoid optimization difficulties when the model is too large. The flexible scalability has shown great potential for scaling up models and constructing extremely deep vision transformers. Code is available at https://github.com/szq0214/SReT.

1 Introduction

The architectures of transformer have achieved substantively breakthroughs recently in the fields of natural language processing (NLP) [54], computer vision (CV) [16] and speech [15,56]. In the vision area, Dosovitskiy et al. [16] introduced a vision

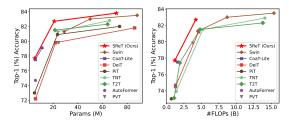


Fig. 1: Params/FLOPs vs. ImageNet-1K Acc.

transformer (ViT) model that splits a raw image into a patch sequence as input, and they directly adopt transformer model [54] for the image classification

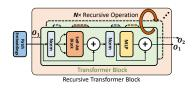


Fig. 2: Atomic Recursive Operation.

Table 1: Results using different numbers N of naïve recursive operation on ImageNet-1K dataset.

Method	Layers	#Params (M)	Top-1 Acc. (%)
DeiT-Tiny [52]	12	5.7	72.2
+ 1× naïve recursion	24	5.7	74.0
+ $2 \times$ naïve recursion	36	5.7	74.1
+ 3× naïve recursion	48	5.7	73.6

task. ViT achieved impressive results and has inspired many follow-up works. However, the benefits of a transformer often come with a large number of parameters and computational cost and it is always of great challenge to achieve the optimal trade-off between the accuracy and model complexity. In this work, we are motivated by the following question: How can we improve the parameter utilization of a vision transformer, i.e., the representation ability without increasing the model size? We observe recursive operation, as shown in Fig. 2, is a simple yet effective way to achieve this purpose. Our recursion-based vision transformer models significantly outperform state-of-the-art approaches while containing fewer parameters and FLOPs, as illustrated in Fig. 1.

Intrinsically, the classifier requires high-level abstracted features from the neural network to perform accurate classification, while the extraction of these features often requires multiple layers and deeper networks. This introduces parameter overhead into the model. Our motivation of this work stems from an interesting phenomenon of latent representation visualization. We observed that in the deep vision transformer network, the weights and activations of adjacent layers are similar with not much difference (a similar phenomenon is also discovered in [63]), which means they can be reused. The transformer with a fixed stack of distinct layers loses the inductive bias in the recurrent neural network which inspires us to share those weights in a recursive manner, forming an iterative or recursive vision transformer. Recursion can help extract stronger features without the need of increasing the parameters, and further improve the accuracy. In addition, this weight reuse or sharing strategy partially regularizes the training process by reducing the number of parameters to avoid overfitting and ill-convergence challenges, which will be discussed in the later sections.

Why do we need to introduce *sliced recursion*, i.e., the group selfattention, into transformers? (advantages and drawbacks) We usually push towards perfection on weight utilization of a network under a bounded range of parameters, thus, it can be used practically in the resource-limited circumstances like embedded devices. Recursion is a straightforward way to *compress* the feature representation in a cyclic scheme. The recursive neural networks also allow the branching of connections and structures with hierarchies. We found that it is intriguingly crucial for learning better representations on vision data in a hierarchical manner, as we will introduce in Fig. 10 of our experiments. Also, even the most simplistic recursive operation still improves the compactness of utilizing parameters without requiring to modify the transformer block structure, unlike others [50,61,24,55,57,37,31,59], that add more parameters or

3

involve additional fine-grained information from input [19]. However, such a recursion will incur more computational cost by its loops, namely, it *sacrifices the executing efficiency for better parameter representation utilization*. To address this shortcoming, we propose an approximating method for global self-attention through decomposing into multiple sliced group self-attentions across recursive layers, meanwhile, enjoying similar FLOPs and better representations, we also apply the spatial pyramid design to reduce the complexity of the network.

Feed-forward Networks, Recurrent Neural Networks and Recursive Neural Networks. Feed-forward networks, such as CNNs and transformers, are directed acyclic graphs (DAG), so the information path in the feed-forward processing is unidirectional. Recurrent networks (RNNs) are usually developed to process the time-series and other sequential data, and predict using current input and past memory. Recursive network is a less frequently used term compared to other two counterparts. Recursive refers to repeating or reusing a certain piece of a network⁵. Different from RNNs that repeat the same block throughout the whole network, recursive network selectively repeats critical blocks for particular purposes. The recursive transformer iteratively refines its representations for all patches in the sequence. We found that, through the designed recursion into the feed-forward transformer, we can dramatically enhance feature representation especially for structured data without including additional parameters.

The strong experimental results show that integrating the proposed sliced recursive operation in the transformer strike a competitive trade-off among accuracy, model size and complexity. To the best of our knowledge, there are barely existing works studying the effectiveness of recursive operation in vision transformers and proposing the approximation of self-attention method for reducing the complexity of recursive operation. We have done extensive experiments to derive a set of guidelines for the new design on vision task, and hope it is useful for future research. Moreover, since our method does not involve the sophisticated knowledge for modification of transformer block or additional input information, it is orthogonal and friendly to most of existing ViT designs and approaches. **Our contributions.**

- We investigate the feasibility of leveraging recursive operation with sliced group self-attention in the vision transformers, which is a promising direction for establishing efficient transformers and has not been well-explored before. We conducted in-depth studies on the roles of recursion in transformers and conclude an effective scheme to use them for better parameter utilization.

- We provide design principles, including the concrete format and comprehensive comparison to variants of SReT architectures, computational equivalency analysis, modified distillation, etc., in hope of enlightening future studies in compact transformer design and optimization.

- We verify our method across a variety of scenarios, including vision transformer, all-MLP architecture of transformer variant, and neural machine translation (NMT) using transformers. Our model outperforms the state-of-the-art methods by a significant margin with fewer parameters.

⁵ In a broader sense, the recurrent neural network is a type of recursive neural network.

2 Related Work

(i) Transformer [54] was originally designed for natural language processing tasks and has been the dominant approach [14,60,41,9,35] in this field. Recently, Vision Transformer (ViT) [16] demonstrates that such multi-head self attention blocks can completely replace convolutions and achieve competitive performance on image classification. While it relied on pre-training on large amounts of data and transferring to downstream datasets. DeiT [52] explored the training strategies and various data augmentation on ViT models, to train them on ImageNet-1K directly. Basically, DeiT can be regarded as a framework of ViT backbone + massive data augmentation + hyper-parameter tuning + hard distillation with tokens. After that, many extensions and variants of ViT models have emerged on image classification task, such as Bottleneck Transformer [50]. Multimodal Transformer [22], Tokens-to-Token Transformer [61], Spatial Pyramid Transformer [24,55], Class-Attention Transformer [53], Transformer in Transformer [19], Convolution Transformer [57], Shifted Windows Transformer [37], Co-Scale Conv-Attentional Transformer [59], etc. (ii) Recursive operation has been explored in NLP [34,12,6,5,7,28,11] and vision [32,26,18,36] areas. In particular, DEQ [5] proposed to find equilibrium points via root-finding in the weight-tied feedforward models like transformers and trellis for constant memory. UT [12] presented the transformer with recurrent inductive bias of RNNs which is similar to our SReT format. However, these works ignored the complexity increased by recursive operation in designing networks. In this paper, we focus on utilizing recursion properly by approximating self-attention through multiple group self-attentions for building compact and efficient vision transformers.

3 Recursive Transformer

Vanilla Transformer Block. A basic transformer block \mathcal{F} consists of a Multihead Self Attention (MHSA), Layer Normalization (LN), Feed-forward Network (FFN), and Residual Connections (RC). It can be formulated as:

$$\mathbf{z}_{\ell}' = \text{MHSA}\left(\text{LN}\left(\mathbf{z}_{\ell-1}\right)\right) + \mathbf{z}_{\ell-1}; \mathbf{z}_{\ell} = \text{FFN}\left(\text{LN}\left(\mathbf{z}_{\ell}'\right)\right) + \mathbf{z}_{\ell}'; i.e., \mathbf{z}_{\ell} = \mathcal{F}_{\ell-1}(\mathbf{z}_{\ell-1})$$
(1)

where \mathbf{z}'_{ℓ} and $\mathbf{z}_{\ell-1}$ are the intermediate representations. \mathcal{F}_{ℓ} indicates the transformer block at ℓ -th layer. $\ell \in \{0, 1, \ldots, L\}$ is the layer index and L is the number of hidden layers. The self-attention module is realized by the inner products with a scaling factor and a *softmax* operation, which is written as:

Attention
$$(Q, K, V) = \text{Softmax}\left(QK^{\top}/\sqrt{d_k}\right)V$$
 (2)

where Q, K, V are query, key and value vectors, respectively. $1/\sqrt{d_k}$ is the scaling factor for normalization. Multi-head self attention further concatenates the parallel attention layers to increase the representation ability:

MHSA $(Q, K, V) = \text{Concat}(\text{head}_1, \dots, \text{head}_h) W^O$, where $W^O \in \mathbb{R}^{hd_v \times d_{\text{model}}}$.

head_i = Attention $\left(QW_i^Q, KW_i^K, VW_i^V\right)$ are the projections with parameter matrices $W_i^Q \in \mathbb{R}^{d_{\text{model}} \times d_k}, W_i^K \in \mathbb{R}^{d_{\text{model}} \times d_k}, W_i^V \in \mathbb{R}^{d_{\text{model}} \times d_v}$. The FFN contains two linear layers with a GELU non-linearity [23] in between

$$FFN(x) = (GELU(\mathbf{z}W_1 + b_1))W_2 + b_2 \tag{3}$$

where \mathbf{z} is the input. W_1, b_1, W_2, b_2 are the two linear layers' weights and biases. **Recursive Operation.** In the original recursive module [49] for the language modality, the shared weights are recursively applied on a structured input which is among the complex inherent chains, so it is capable of learning deep structured knowledge. Recursive neural networks are made of architectural data and class, which is majorly proposed for model compositionality on NLP tasks. Here, we still use the sequence of patch tokens from the images as the inputs following the ViT model [16]. And, there are no additional inputs used for feeding into each recursive loop of recursive block as used on structured data. Take two loops as an example for building the network, the recursive operation can be simplified:

$$\mathbf{z}_{\ell} = \mathcal{F}_{\ell-1}(\mathcal{F}_{\ell-1}(\mathbf{z}_{\ell-1})) \tag{4}$$

The naïve recursive operation tends to learn a simple and trivial solution like the identity mapping by the optimizer, since the $\mathcal{F}_{\ell-1}$'s output and input are identical at the adjacent two depths (layers).

Non-linear Projection Layer (NLL). NLL is placed between two recursive operations to enable the non-linear transformation between each block's output and input, to avoid learning trivial status for these recursive blocks by forcing nonequivalence on neighboring output and input. NLL can be formulated as:

$$\mathrm{NLL}(\mathbf{z}_{\ell-1}) = \mathrm{MLP}\left(\mathrm{LN}\left(\mathbf{z}_{\ell-1}'\right)\right) + \mathbf{z}_{\ell-1}'$$
(5)

where MLP is a multi-layer projection as FFN, but has different *mlp ratio* for hidden features. We also use residual connection in it for better representation. As shown in Table 1, more recursions will not improve accuracy without NLL. **Recursive Transformer.** A recursive transformer with two loops in every block is:

$$\mathbf{z}_{\ell} = \mathrm{NLL}_2(\mathcal{F}_{\ell-1}(\mathrm{NLL}_1(\mathcal{F}_{\ell-1}(\mathbf{z}_{\ell-1})))) \tag{6}$$

where $\mathbf{z}_{\ell-1}$ and \mathbf{z}_{ℓ} are each recursive block's input and output. Different from MHSA and FFN that share parameters across all recursive operations within a block, NLL₁ and NLL₂ use the non-shared weights independently regardless of positioning within or outside the recursive blocks.

Recursive All-MLP [51] (an extension). We can formulate it as:

$$\mathbf{U}_{*,i} = \mathbf{X}_{*,i} + \mathbf{W}_2 * \operatorname{GELU} (\mathbf{W}_1 * \operatorname{LN} (\mathbf{X})_{*,i}),
\mathbf{Y}_{j,*} = \mathbf{U}_{j,*} + \mathbf{W}_4 * \operatorname{GELU} (\mathbf{W}_3 * \operatorname{LN} (\mathbf{U})_{j,*}),
\mathbf{Y}_{j,*} = \mathcal{M}_{\ell-1}(\mathcal{M}_{\ell-1}(\mathbf{X}_{*,i}))$$
(7)

where the first and second lines are *token-mixing* and *channel-mixing* from [51]. $\mathcal{M}_{\ell-1}$ is a MLP block, C is the hidden dimension and S is the number of nonoverlapping image patches. NLL is not used here for simplicity.

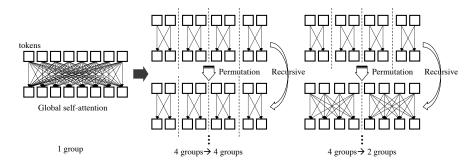


Fig. 3: Approximating global MHSA via sliced group MHSA with permutation.

Gradients in A Recursive Block. Here, we simply use explicit backpropagation through the exact operations in the forward pass like gradient descent method since SReT has no constraint to obtain the equilibrium of input-output in recursions like DEQ [5] and the number of loops can be small to control the network computation and depth. Our backward pass is more like UT [12]. In general, the gradient of the parameters in each recursive block can be:

$$\frac{\partial \mathcal{L}}{\partial \mathbf{W}_{\mathcal{F}}} = \frac{\partial \mathcal{L}}{\partial \mathbf{z}^{N}} \frac{\partial \mathbf{z}^{N}}{\partial \mathbf{W}_{\mathcal{F}}} + \frac{\partial \mathcal{L}}{\partial \mathbf{z}^{N}} \frac{\partial \mathbf{z}^{N}}{\partial \mathbf{z}^{N-1}} \frac{\partial \mathbf{z}^{N-1}}{\partial \mathbf{W}_{\mathcal{F}}} + \dots \frac{\partial \mathcal{L}}{\partial \mathbf{z}^{N}} \frac{\partial \mathbf{z}^{N}}{\partial \mathbf{z}^{N-1}} \dots \frac{\partial \mathbf{z}^{2}}{\partial \mathbf{z}^{1}} \frac{\partial \mathbf{z}^{1}}{\partial \mathbf{W}_{\mathcal{F}}}$$

$$= \sum_{i=1}^{N} \frac{\partial \mathcal{L}}{\partial \mathbf{z}^{N}} \left(\prod_{j=i}^{N-1} \frac{\partial \mathbf{z}^{j+1}}{\partial \mathbf{z}^{j}} \right) \frac{\partial \mathbf{z}^{i}}{\partial \mathbf{W}_{\mathcal{F}}}$$

$$(8)$$

where $\mathbf{W}_{\mathcal{F}}$ is the parameters of recursive block. \mathcal{L} is the objective function. Learnable Residual Connection (LRC) for Recursive Vision Transformers. He et al. [21] studied various strategies of shortcut connections on CNNs and found that the original residual design with pre-activation performs best. Here, we found simply adding learnable coefficients on each branch of residual connection can benefit to the performance of ViT following the similar discovery of literature [33]. Formally, Eq. 1 and Eq. 5 can be reformulated as:

$$\begin{aligned} \mathbf{z}'_{\ell} &= \alpha * \text{MHSA} \left(\text{LN} \left(\mathbf{z}_{\ell-1} \right) \right) + \beta * \mathbf{z}_{\ell-1}; \\ \mathbf{z}_{\ell} &= \gamma * \text{FFN} \left(\text{LN} \left(\mathbf{z}'_{\ell} \right) \right) + \delta * \mathbf{z}'_{\ell}; \end{aligned}$$
(9)

$$\operatorname{NLL}(\mathbf{z}_{\ell-1}) = \zeta * \operatorname{MLP}\left(\operatorname{LN}\left(\mathbf{z}_{\ell-1}'\right)\right) + \theta * \mathbf{z}_{\ell-1}'$$
(10)

where $\alpha, \beta, \gamma, \delta, \zeta, \theta$ are the learnable coefficients. They are initialized as 1 and trained with other model's parameters simultaneously without restrictions.

Extremely Deep Transformers. Weight-sharing mechanism allows us to build a transformer with more than 100 layers still keeping a small model. We demonstrate empirically that the proposed method can significantly simplify the optimization when the transformer is scaled up to an exaggerated number of layers.

4 Approximating Global MHSA via Multi-Group MHSA

Though recursive operation is adequate to provide better representation using the same number of parameters, the additional forward loop makes the overhead in training and inference increasing unnegligibly. To address the extra computational cost caused by recursion while maintaining the improved accuracy, we introduce an approximating method through multiple group self-attentions which is surprisingly effective in reducing FLOPs without compromising accuracy.

Approximating Global Self-Attention in SReT. As shown in Fig. 3, a regular self-attention layer can be decoupled through multiple group self-attentions in a recursion manner with similar or even smaller computational cost. In general, the number of groups in different recursion can be the same or different depending on the requirements of FLOPs and accuracy trade-off. Such a strategy will not change the number of parameters while more groups can enjoy lower FLOPs but slightly inferior performance. We empirically verified that the decoupling scheme can achieve similar performance with significantly fewer FLOPs if using proper splitting of self-attention in a tolerable scope, as shown in Appendix.

Computational Equivalency Analysis. In this subsection, we analyze the complexity of global (i.e., original) and sliced group self-attentions and compare with different values of groups in a vision transformer.

Theorem 1. (Equivalency of global and multiple group self-attentions with recursion on FLOPs.) Let $\{N_{\ell}, G_{\ell}\} \in \mathbb{R}^{1}$, when $N_{\ell} = G_{\ell}$, FLOPs(1 V-SA) = FLOPs($N_{\ell} \times Recursion$ with $G_{\ell} \times G$ -SAs). The complexity C of global and group self-attentions can be calculated as: (For simplicity, here we assume #groups and vector dimensions in each recursive operation are the same.)

$$\boldsymbol{C}_{G-SA} = \frac{\boldsymbol{N}_{\ell}}{\boldsymbol{G}_{\ell}} \times \boldsymbol{C}_{V-SA} \tag{11}$$

where N_{ℓ} and G_{ℓ} are the numbers of recursion and group MHSA in layer ℓ , i.e., ℓ -th recursive block. V-SA and G-SA represent the vanilla and group MHSA.

The proof is provided in Appendix. The insight provided by Theorem 1 is at the core of our method to control the complexity and its various benefits on better representations. Importantly, the computation of self-attention through the "slice" paralleling is equal to the vanilla self-attention. We can observe that when $N_{\ell} = G_{\ell}$, $C_{V-SA} \approx C_{G-SA}^{6}$ and if $N_{\ell} < G_{\ell}$, $C_{G-SA} < C_{V-SA}$, we can use this property to reduce the FLOPs in designing ViT.

Empirical observation: When $FLOPs(recursion + G-SA) \approx FLOPs(V-SA)$, Acc. (recursion + G-SAs) > Acc. (V-SA).

We employ ex-tiny model to evaluate the performance of global self-attention and sliced group self-attention with recursion. As shown in Table 2, we empirically verify that, with the similar computation, group self-attention with recursion can obtain better accuracy than vanilla self-attention.

⁶ In practice, the FLOPs of the two forms are not identical as self-attention module includes extra operations like softmax, multiplication with scale and attention values, which will be multiples by the recursive operation.

Table 2: Representation ability with global/group self-attentions.

Method	#Params (M)	FLOPs (B)	Top-1 Acc. (%)
Baseline (PiT [24])	4.9	0.7	73.0
SReT (global self-attention w/o loop)	4.0	0.7	73.6
SReT (group self-attentions w/ loops)	4.0	0.7	74.0

Analysis: Where is the benefit from in SReT? Theoretical analysis on recursion could further help understand the advantage behind, while it is difficult and prior literature on this always proves it empirically. Here, we provide some basic theoretical explanations from the optimization angle for better understanding this approach. One is the enhanced gradients accumulation. Let $g_t = \nabla_{\theta} f_t(\theta)$ denote the gradient, we take Adam optimizer [27] as an example, naïve parameter update is $\theta_t \leftarrow \theta_{t-1} - \alpha \cdot \hat{m}_t / (\sqrt{\hat{v}_t} + \epsilon)$ where the gradients w.r.t. stochastic objective at timestep t is $g_t \leftarrow \nabla_{\theta} f_t(\theta_{t-1})$, here we omit first and second moment estimate formulae. After involving recursion (here NLL guarantees \hat{m}_t^i , \hat{v}_t^i 's discrepancy), the new updating is: $\theta_t \leftarrow \theta_{t-1} - \sum_{i=1}^N \alpha \cdot \hat{m}_t^i / (\sqrt{\hat{v}_t^i} + \epsilon)$ where N is the number of recursion loops. Basically, recursion enables more updating/tuning of parameters in the same iteration, so that the learned weights are more aligned to the loss function, and the performance is naturally better.

5 Experiments

In this section, we first empirically verify the proposed SReT on image classification task with self-attention [54] and all-MLP [51] architectures, respectively. We also perform detailed ablation studies to explore the optimal hyper-parameters of our proposed network. Then, we extend it to the neural machine translation (NMT) task to further verify the generalization ability of the proposed approach. Finally, we visualize the evolution of learned coefficients in LRC and intermediate activation maps to better understand the behaviors and properties of our proposed model. Our experiments are conducted on CIAI cluster.

5.1 Datasets and Experimental Settings

(i) **ImageNet-1K** [13]: ImageNet-1K is a standard image classification dataset, which contains 1K classes with a total number of 1.2 million training images and 50K validation images. Our models are trained on this dataset solely without additional images; (ii) **IWSLT'14 German to English (De-En)** dataset [2]: It contains about 160K sentence pairs as the training set. We train and evaluate models following the protocol [1]; (iii) **WMT'14 English to German (En-De)** dataset [3]: The WMT'14 training data consists of 4.5M sentences pairs (116M English words, 110M German words). We use the same setup as [38].

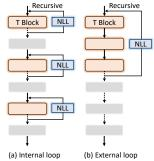
Settings: Our detailed training settings and hyper-parameters are shown in Appendix. On ImageNet-1K, our backbone network is a spatial pyramid [24] architecture with stem structure following [47].

Soft distillation strategy. On vision transformer, DeiT [52] proposed to distill tokens together with hard predictions from the teacher. They stated that using one-hot label with hard distillation can achieve the best accuracy. This seems counterintuitive since soft labels can provide more subtle differences and finegrained information of the input. In this work, through a proper distillation design, our soft label based distillation framework (one-hot label is not used) consistently obtained better performance than DeiT⁷. Our loss is a soft version of cross-entropy between teacher and student's outputs as used in [46,44,45,4]: $\mathcal{L}_{CE}(\mathcal{S}_{\mathbf{W}}) = -\frac{1}{N} \sum_{i=1}^{N} \mathbf{P}_{\mathcal{T}_{\mathbf{W}}}(\mathbf{z}) \log \mathbf{P}_{\mathcal{S}_{\mathbf{W}}}(\mathbf{z})$, where $\mathbf{P}_{\mathcal{T}_{\mathbf{W}}}$ and $\mathbf{P}_{\mathcal{S}_{\mathbf{W}}}$ are the outputs of teacher and student, respectively. More details can be referred to Appendix.

5.2 Naïve Recursion on Transformer

In this section, we examine the effectiveness of proposed recursion using DeiT training strategies. We verify the following two fashions of recursion.

Internal and external loops. As illustrated in Fig. 4, there are two possible recursion designs on transformer networks. One is the internal loop that repeats every block separately. Another one is the external loop that cyclically executes all blocks together. Although external loop design can force the model being more compact as it shares parameters across all blocks with fewer non-shared NLL lay-



across all blocks with fewer non-shared NLL lay-Fig. 4: Paradigms of recurers, we found such a structure is inflexible with sive designs in transformer. limited representation ability. We conducted a comparison with 12 layers of basic transformers with $2 \times$ recursive operation and the results are: external 67.0% (3.2M) vs. internal 67.6% (3.0M) | 70.3% (3.9M). In the following experiments, we use the internal recursive design as our default setting.

5.3 Ablation Studies

The overview of our ablation studies is shown in Table 3. The first row presents the baseline, the second group is the different structures indicated by the used factors. The last is the comparison of KD. We also verify the following designs.

⁷ We observed a minor issue of soft distillation implementation in DeiT (https: //github.com/facebookresearch/deit/blob/main/losses.py#L56). Basically, it is unnecessary to use *logarithm* for teacher's output (logits) according to the formulation of KL-divergence or cross-entropy. Adding *log* on both teacher and student's logits will make the results of KL to be extremely small and intrinsically negligible. We argue that soft labels can provide fine-grained information for distillation, and consistently achieve better results using soft labels in a proper way than *one-hot label* + *hard distillation*, as shown in Sec. 5.3.

	#Params (M)	Top-1 (%)	Table 3: Effectiveness
Baseline	5.7	72.2	of various designs on
Recursion w/o NLL	3.8	72.5	ImageNet-1K val set.
Recursion + NLL	5.0	74.7	Please refer to Sec. 5.3
Recursion + NLL - Class Token	5.0	75.0	and our Appendix for
Recursion + NLL + LRC	5.0	75.2	more details. In this
Recursion + NLL + Stem	5.0	76.0	ablation study, the
Recursion (Full Components)	5.0	76.8	backbone is SReT-TL
GT+Hard Distill [52]	5.0	77.5	model using spatial
Soft Distill (Ours)	5.0	77.9	pyramid architecture.

Architecture configuration. As in Table 5, SReT-T is our tiny model which has *mlp ratio* = 3.6 in FFN and 4.0 for SReT-TL. More details about these architectures are provided in our Appendix. To examine the effectiveness of recursive operation, we conduct different loops of naïve recursion on DeiT-T. The results of accuracy curves on validation data are shown in Fig. 5 (1), we can see $2\times$ is slightly better than $1\times$ and the further boost is marginal, while the $1\times$ is much faster for executing. Thus, we use this in the following experiments.

NLL configuration. NLL is a crucial factor for size and performance since the weights in it are not shared. To find an optimal trade-off between model compactness and accuracy, we explore the NLL ratios in Fig. 5 (2, 3). Generally, a larger NLL ratio can achieve better performance but the model size increases accordingly. We use 1.0 in our SReT-T and SReT-TL, and 2.0 in our SReT-S.

Different permutation designs and groups numbers. We explore the different permutation designs and the principle of choosing group numbers for better accuracy-FLOPs trade-off. We propose to insert permutation and inverse permutation layers to preserve the input's order information after the sliced group self-attention operation. The detailed formulation of this module, together with recursions and their result analyses are given in our Appendix.

Distillation. To examine the effectiveness of our proposed soft distillation method, we conduct the comparison of *one-hot label + hard distillation* and *soft distillation only*. The backbone network is SReT-T, all hyper-parameters are the same except the loss functions. The accuracy curves are shown in our Appendix. Our result 77.7% is significantly better than the baseline 77.1%.

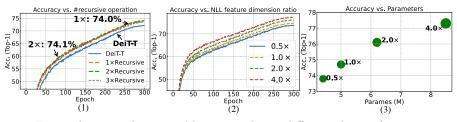


Fig. 5: A comprehensive ablation study on different design factors.

Table 4: Throughput evaluation of SReT and baselines.

	FLOPs:		#Params:				Throughput: 3283.49 img/s
SReT-ExT	FLOPs:	$0.7\mathrm{B}^{\downarrow 46.2\%}$	#Params:	4.0M ^{↓29.8%}	Acc.:	$74.0\%^{\uparrow 1.8\%}$	Throughput: 3473.43 img/s
Swin-T	FLOPs:		#Params:				Throughput: 1071.43 img/s
SReT-S	FLOPs:	4.2B ^{↓6.7%}	#Params:	$20.9\mathrm{M}^{\downarrow 27.9\%}$	Acc.:	$81.9\%^{\uparrow 0.6\%}$	Throughput: 1101.84 img/s

Throughput evaluation. In Table 4, we provide the throughput comparisons with DeiT and Swin on one NVIDIA GeForce RTX 3090 which can directly reflect the real inference speed and time consumption. We highlight that our method obtains significantly fewer params and FLOPs with better throughput.

5.4 Comparison with State-of-the-art Approaches

A summary of our main results is shown in Table 5, our SReT-ExT is better than PiT-T by 1.0% with 18.4% parameters. SReT-T also outperforms DeiT-T by 3.8% with 15.8% parameters and 15.4% FLOPs. Distillation can help improve the accuracy by 1.6% and fine-tuning on large resolution further boosts to 79.6%. Moreover, our SReT-S is consistently better than state-of-the-art Swin-T, T2T, etc., on accuracy, model size and FLOPs, which demonstrates the superiority and potential of our architectures in practice.

5.5 All-MLP Architecture

MLP-Mixer [51] (Baseline), MLP-Mixer+Recursion and MLP-Mixer+Recursion +LRC: Mixer is a recently proposed plain design that is based entirely on multilayer perceptrons (MLPs). We apply our recursive operation and LRC on MLP-Mixer to verify their generalization. Results are shown in Fig. 6 (1), our method is consistently better than the baseline using the same training protocol.

5.6 Neural Machine Translation

In this section, we compare the BLEU scores [39] of vanilla transformer [54] and ours on the WMT14 En-De and IWSLT'14 De-En (Appendix) using fairseq toolkit [17]. IWSLT'14 De-En is a relatively small dataset so the improvement is

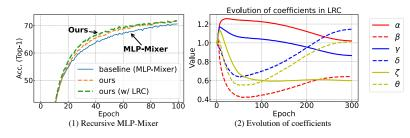


Fig. 6: (1) ImageNet-1K results on All-MLP. (2) Evolution of coefficients.

Table 5: Comparison of Top-1 (%) on ImageNet-1K with state-of-the-art methods. * denotes the model is trained without the proposed group self-attention approximation. *Fine-tuning on large resolution* is highlighted by gray color.

Method	Resolution	#Params (M)	FLOPs (B)	Top-1 (%)
DeiT-T [52]	224	5.7	1.3	72.2
PiT-T [24]	224	4.9	0.7	73.0
SReT-ExT (Ours)	224	4.0	0.7	74.0
DeiT-T [52]	224	5.7	1.3	72.2
SReT-*T (Ours)	224	$4.8^{\downarrow 15.8\%}$	1.4	76.1
SReT-T (Ours)	224	4.8	1.1 ^{↓21.4} %	76.0
$\text{DeiT-T}_{Distill}$ [52]	224	5.7	1.3	74.5
$SReT-*T_{Distill}$ (Ours)	224	4.8	1.4	77.7
$SReT-T_{Distill}$ (Ours)	224	4.8	$1.1^{\downarrow 21.4\%}$	77.6
SReT- * $\mathbf{T}_{Distill\&384\uparrow}$ (Ours)	384	4.9	6.4	79.7
\mathbf{SReT} - $\mathbf{T}_{Distill\&384\uparrow}$ (Ours)	384	4.9	4.3 ^{↓32.8} %	79.6
DeiT-T [52]	224	5.7	1.3	72.2
AutoFormer-Tiny [10]	224	5.7	1.3	74.7
CoaT-Lite Tiny [59]	224	5.7	1.6	76.6
SReT-*TL (Ours)	224	$5.0^{\downarrow 12.3\%}$	1.4	76.8
SReT-TL (Ours)	224	5.0	$1.2^{\downarrow 14.3\%}$	76.7
$SReT-*TL_{Distill}$ (Ours)	224	5.0	1.4	77.9
$SReT-TL_{Distill}$ (Ours)	224	5.0	1.2	77.7
SReT- *TL _{Distill&384\uparrow} (Ours)	384	5.1	6.6	80.0
$\mathbf{SReT-TL}_{Distill\&384\uparrow}$ (Ours)	384	5.1	4.4 ^{↓33.3%}	79.8
ViT-B/16 [16]	384	86.0	55.4	77.9
DeiT-S [52]	224	22.1	4.6	79.8
PVT-S [55]	224	24.5	3.8	79.8
PiT-S [24]	224	23.5	2.9	80.9
$T2T-ViT_t-14$ [61]	224	21.5	5.2	80.7
TNT-S [19]	224	23.8	5.2	81.3
Swin-T [37]	224	29.0	4.5	81.3
SReT-*S (Ours)	224	$20.9^{\downarrow 27.9\%}$	4.7	82.0
SReT-S (Ours)	224	20.9	$4.2^{\downarrow 10.6\%}$	81.9
$PiT-S_{Distill}$ [24]	224	23.5	2.9	81.9
$\text{DeiT-S}_{Distill}$ [52]	224	22.1	4.6	81.2
$T2T-ViT_t-14_{Distill}$ [61]	224	21.5	5.2	81.7
\mathbf{SReT} -* $\mathbf{S}_{Distill}$ (Ours)	224	20.9	4.7	82.8
$SReT-S_{Distill}$ (Ours)	224	20.9	$4.2^{\downarrow 10.6\%}$	82.7
SReT- $*S_{Distill\&384\uparrow}$ (Ours)	384	21.0	18.5	83.8
$\mathbf{SReT}\text{-}*\mathbf{S}_{Distill\&512\uparrow} \ \mathbf{(Ours)}$	512	21.3	42.8	84.3

not as significant as on WMT14 En-De. The results are shown in Fig. 7, we can see our method is favorably better than the baseline. Without LRC, the model slightly converges faster, but the final accuracy is inferior to using LRC. Also, LRC makes the training process more stable, as shown in the red dashed box.

5.7 Landscape Visualizations of DeiT and Our Mixed-depth SReT

Explicit mixed-depth training. The recursive neural network enables to train the model in a mixed-depth scheme. As shown in Fig. 8 (d), the left branch is the subnetwork containing recursive blocks, while the right is the blocks without sharing the weights on depth, but their weights are re-used with the left branch. In this structure, the two branches take inputs from the same stem block. Mixed-

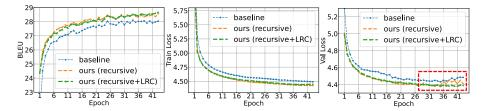


Fig. 7: Comparison of BLEU, training loss and val loss on WMT14 En-De.

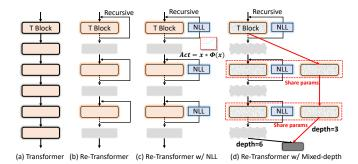


Fig. 8: Illustration of recursive transformer with different designs.

depth training offers simplified optimization by performing operations parallelly and prevents under-optimizing when the network is extremely deep.

Benefits of mixed-depth training. The spin-off benefit of sliced recursion is the feasibility of mixed-depth training, which essentially is an *explicit deep supervision* scheme as the shallow branch receives stronger supervision that is closer to the final loss layer, meanwhile, weights are shared with the deep branch.

Inspired by [30], we visualize the landscape of baseline DeiT-108 and our SReT-108 & SReT-108 mixed-depth models to examine and analyze the difficulty of optimization on these three architectures. The results are illustrated in Fig. 9, we can observe that DeiT-108 is more chaotic and harder for optimization with a deeper local minimum than our mixed-depth network. This verifies the advantage of our proposed network structure for simpler optimization.

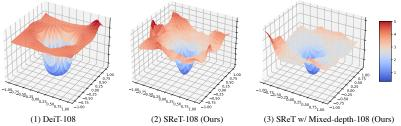


Fig. 9: The actual optimization landscape from DeiT-108, our SReT-108 and SReT-108 mixed-depth models.

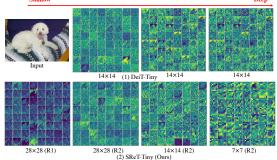


Fig. 10: Illustration of activation distributions on shallow, middle and deep layers of DeiT-Tiny and our SReT-T networks. Under each subfigure, 14×14 , 28×28 and 7×7 are the resolutions of feature maps. "R1/2" indicates the index of recursive operations in each block.

5.8 Analysis and Understanding

Here, we provide two visualizations regarding LRC and learned response maps. **Evolution of LRC coefficients.** As shown in Fig. 6 (2), we plot the evolution of learned coefficients in the first block. We can observe that the coefficients on the identity mapping (α, γ, ζ) first go up and then down as the training continues. This phenomenon indicates that, at the beginning of model training, the identify mapping plays a major role in the representations. After ~50 epochs of training, the main branch is becoming increasingly important. Once the training is complete, in FFN and NLL, the main branch exceeds the residual connection branch while on MHSA it is the opposite. We believe this phenomenon can inspire us to design a more reasonable residual connection structure in ViT.

Learned response maps. We visualize the activation maps of DeiT-T and our SReT-T model at shallow and deep layers. As shown in Fig. 10, DeiT is a network with uniform resolution of feature maps (14×14) . While, our spatial pyramid structure has different sizes of feature maps along with the depth of the network, i.e., the resolution of feature maps decreases when the depth increases. More interesting observations are discussed in Appendix.

6 Conclusion

It is worthwhile considering how to improve the efficiency of parameter utilization for a vision transformer with minimum overhead. In this work, we have summarized and explained several behaviors observed while training such networks. We focused on building an efficient vision transformer with a compact model size through the recursive operation, and the proposed group self-attention approximation method allows us to train in a more efficient manner with recursive transformers. We highlight such a training scheme has not been well-explored yet in previous literature. We attributed the superior performance of sliced recursive transformer to its ability of intensifying the representation quality of intermediate features. We conducted comprehensive experiments to establish the success of our method on the image classification and neural machine translation tasks, not just verifying it in the vision domain, but proving the capability to generalize for multiple modalities and architectures, such as MLP-Mixer.

Appendix

In this appendix, we provide details omitted in the main text, including:

• Section A: Proof for equivalency of global self-attention and sliced group self-attention with recursive operation on FLOPs. (Sec. 4 "Approximating Global Self-Attention via Permutation of Group/Local Self-Attentions" of the main paper.)

• Section B: Results of SReT on ImageNet ReaL [8] and ImageNetV2 [43] datasets. (Sec. 5 "Experiments and Analysis" of the main paper.)

• Section C: More ablation results on different permutation designs and numbers of groups when approximating global self-attention on ImageNet-1K. (Sec. 5.3 "Ablation Studies" of the main paper.)

• Section D: Pseudocode for implementing sliced group self-attention. (Sec. 4 "Approximating Global Self-Attention via Permutation of Group/Local Self-Attentions" of the main paper.)

• Section E: Implementation details of training on ImageNet-1K. (Sec. 5.1 "Datasets and Experimental Settings" of the main paper.)

• Section F: Hyper-parameters setting for training language models on WMT14 En-De and IWSLT14 De-En datasets. (Sec. 5.1 "Datasets and Experimental Settings" and Sec. 5.6 "Neural Machine Translation" of the main paper.)

• Section G: Details of our SReT-T, SReT-TL, SReT-S and SReT-B architectures. (Sec. 3 "Recursive Transformer" and Sec. 5.3. "Ablation Studies" of the main paper.)

• Section H: Details of All-MLP structure. (Sec. 5.5 "All-MLP Architecture" of the main paper.)

• Section I: Ablation study on different LRC designs. (Sec. 3 "Recursive Transformer" and Sec. 5.8 "Analysis and Understanding" of the main paper.)

• Section J: Observations of Response Maps. (Sec. 5.8 "Analysis and Understanding" of the main paper.)

• Section K: More evolution visualization of LRC coefficients on ImageNet-1K dataset. (Sec. 5.8 "Analysis and Understanding" of the main paper.)

• Section L: Evolution visualization of LRC coefficients in language model on WMT14 En-De dataset. (Sec. 5.6 "Neural Machine Translation" and Sec. 5.8 "Analysis and Understanding" of the main paper.)

• Section M: More ablation results on directly expanding the depth of baseline DeiT model on ImageNet-1K dataset. (Sec. 5.8 "Analysis and Understanding" of the main paper.)

• Section N: More definitions of "Feed-forward Networks, Recurrent Neural Networks and Recursive Neural Networks" and explanations of difference to prior arts. (Sec. 1 "Introduction" and Sec. 2 "Related Work" of the main paper.)

A FLOPs Analysis

One of the key benefits of our SReT is to control the complexity of a recursive network. We analyze the FLOPs of global (i.e., original) and sliced group selfattentions and compare them with different circumstances of groups in a vision

transformer. In this section, we provide a proof to Theorem 1 which we restate below.

Theorem 1. (Equivalency of global self-attention and group selfattention with recursive operation on FLOPs.) Let $\{N_{\ell}, G_{\ell}\} \in \mathbb{R}^{1}$, when $N_{\ell} = G_{\ell}$, FLOPs $(1 \ V-SA) = FLOPs(N_{\ell} \times \text{Recursive with } G_{\ell} \times G-SAs)$. The complexity of regular and group self-attentions can be calculated as: (For simplicity, here we assume #groups and vector dimensions in each recursive operation are the same.)

$$C_{G-SA} = \frac{N_{\ell}}{G_{\ell}} \times C_{V-SA}$$
 (12)

where N_{ℓ} is the number of recursive operation and G_{ℓ} is the number of group self-attentions in layer ℓ , i.e., ℓ -th recursive block. **V-SA** and **G-SA** represent the vanilla and group self-attentions, respectively.

Proof. (*Theorem* 1) The complexity C of regular self-attention can be calculated as:

$$\boldsymbol{C}_{V-SA} = \mathcal{O}(\boldsymbol{L}_{\ell}^2 \times \boldsymbol{D}_{\ell}) \tag{13}$$

where L_{ℓ} is the sequence length and D_{ℓ} is the dimensionality of the latent representations.

The complexity of simple recursive operation without group will be:

$$\boldsymbol{C}_{recursive} = \mathcal{O}(\boldsymbol{N}_{\ell} \times \boldsymbol{L}_{\ell}^2 \times \boldsymbol{D}_{\ell})$$
(14)

where N_{ℓ} is the number of recursive operation.

The complexity of sliced group self-attentions with a recursive block can be calculated as:

$$C_{G-SA} = \mathcal{O}(\sum_{i}^{N_{\ell}} (\boldsymbol{g}_{\ell}^{i} \times (\frac{\boldsymbol{L}_{\ell}}{\boldsymbol{g}_{\ell}^{i}})^{2} \times \boldsymbol{d}_{\ell}^{i}))$$

$$= \mathcal{O}(\sum_{i}^{N_{\ell}} (\frac{\boldsymbol{L}_{\ell}^{2}}{\boldsymbol{g}_{\ell}^{i}} \times \boldsymbol{d}_{\ell}^{i}))$$
(15)

where $g_{\ell}^{i} \in \{G_{\ell}\}, d_{\ell}^{i} \in \{D_{\ell}\}, i = 1, ..., N_{\ell}.$

Consider the condition of #groups g_{ℓ}^i and vector dimension d_{ℓ}^i in each recursive operation are the same. The complexity of group self-attentions can be re-formulated as:

$$\boldsymbol{C}_{G-SA} = \mathcal{O}(\boldsymbol{N}_{\ell} \times \frac{\boldsymbol{L}_{\ell}^{2}}{\boldsymbol{G}_{\ell}} \times \boldsymbol{D}_{\ell}) = \frac{\boldsymbol{N}_{\ell}}{\boldsymbol{G}_{\ell}} \times \boldsymbol{C}_{V-SA}$$
(16)

where G_{ℓ} is the number of group self-attentions. When $N_{\ell} = G_{\ell}$, $C_{V-SA} = C_{G-SA}$ and if $N_{\ell} < G_{\ell}$, $C_{G-SA} < C_{V-SA}$.

B More Results and Comparisons on ImageNet ReaL [8] and ImageNetV2 [43] Datasets

In this section, we provide results on ImageNet ReaL [8] and ImageNetV2 [43] datasets. On ImageNetV2 [43], we verify our SReT models on three metrics "Top-Images", "Matched Frequency", and "Threshold 0.7". The results are shown in Table 6, we achieve consistent improvement over DeiT on various network architectures.

Method	Network	#Parames	FLOPs	ImageNet	ReaL	ImageNetV2 Top-images	ImageNetV2 Matched-frequency	ImageNetV2 Threshold-0.7
DeiT [52]	Tiny	5.7	1.3	72.2	80.1	74.4	59.9	68.5
\mathbf{SReT}	Tiny	4.8	1.1	76.0	83.1	77.9	64.0	72.8
DeiT [52]	Tiny+Distill	5.7	1.3	74.5	82.1	77.0	62.3	71.1
\mathbf{SReT}	Tiny+Distill	4.8	1.1	77.6	84.4	79.6	65.7	74.2
DeiT [52]	Small	22.1	4.6	79.8	85.7	81.0	68.1	76.4
\mathbf{SReT}	Small	20.9	4.2	81.9	86.7	82.8	70.3	78.1
DeiT [52]	Small+Distill	22.1	4.6	81.2	86.8	82.5	69.7	77.5
\mathbf{SReT}	Small+Distill	20.9	4.2	82.7	88.1	84.0	72.3	79.9

Table 6: More Comparison of SReT on ReaL [8] and ImageNetV2 [43] datasets.

C Ablation Results on Different Permutation Designs and Groups Numbers

In this section, we explore the different permutation designs and the principle of choosing group numbers for the best accuracy-FLOPs trade-off. We propose to insert an inverse permutation layer to preserve the input order information after the sliced group self-attention operation. The formulation of this operation is shown in Fig. 11 and the ablation results for this design are given in Table 7 of the first group. In the table, "P" represents the permutation layer, "I" represents the inverse permutation layer and "L" indicates that we did not involve permutation and inverse permutation in the last stage of models when the number of groups equals 1. We use SReT-T and SReT-TL as the base structures for the ablation of different groups. In the **Groups** column of the table, we applied two loops of recursion in each recursive block according to the ablation study in Table 1 of our main text. In each pair of the square brackets, the values denote the number of groups for each recursion, and each pair of square brackets represents one stage of blocks in the spatial pyramid based backbone network. We use [8,2][4,1][1,1]as our final SReT structure design since it has the best trade-off on accuracy and computational cost.

D Pseudocode for Sliced Group Self-attention

The PyTorch pseudocode for implementation of our sliced group self-attention is shown in Algorithm 1.

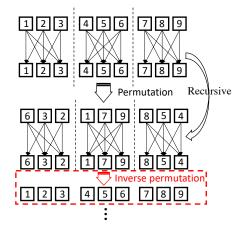


Fig. 11: Details of group self-attention with permutation designs.

Groups	Net	Layers	Params (M)	#FLOPs (B)	Top-1 (%)
[8,8][4,4][1,1]	Р	20	4.99	1.08	75.41
[8,8][4,4][1,1]	P+I	20	4.99	1.08	75.94
[8,8][4,4][1,1]	P+I-L	20	4.99	1.08	76.06
[1,1][1,1][1,1]	SReT-*T	20	4.76	1.38	76.07
[8,8][4,4][1,1]	SReT-T	20	4.76	1.03	75.73
[16,2][4,2][1,1]	SReT-T	20	4.76	1.01	75.79
[8,2][4,1][1,1]	SReT-T	20	4.76	1.12	75.97
[1,1][1,1][1,1]	SReT-*TL	20	4.99	1.43	76.78
[8,8][4,4][1,1]	SReT-TL	20	4.99	1.08	76.06
[8,4][4,2][1,1]	SReT-TL	20	4.99	1.14	76.16
[8,2][4,1][1,1]	SReT-TL	20	4.99	1.18	76.65
[8,1][4,1][1,1]	SReT-TL	20	4.99	1.25	76.72
[16,1][14,1][1,1]	SReT-TL	20	4.99	1.24	76.56
[49,1][28,1][1,1]	SReT-TL	20	4.99	1.23	76.30

Table 7: Ablation results of SReT-T and SReT-TL with different group designs.

E Training Details on ImageNet-1K

On ImageNet-1K, we conduct experiments on three training schemes: (1) conventional training with one-hot labels; (2) distillation with soft labels from a pre-trained teacher; (3) finetuning from distilled parameters with higher resolution. Our training settings and hyper-parameters mainly follow the designs of DeiT [52]. A detailed introduction of these settings is shown in Table 8, 9 and 10 with an item-by-item comparison.

Conventional Training from Scratch with One-hot Label. As shown in Table 8, we use batch-sizes of 512/1024 for training our models and the default initial learning rate is 1*e*-3, while from our experiments, larger initial lr of 2*e*-3 with more warmup epochs of 30 can favorably improve the accuracy. Other settings are following [52].

Table 9: Hyper-parameter details of soft distillation training.

Method	DeiT	SReT
Label	one-hot+hard distillation	soft distillation
Epoch	300	300
Batch size	1024	1024
Optimizer	AdamW	AdamW
Learning rate	0.001	0.001

Epoch	300	300	300	
Batch size	1024	1024	512	-
Optimizer	AdamW	AdamW	AdamW	
Learning rate	0.001	0.001	0.001	ł
Weight decay	0.05	0.05	0.05	-
Warmup epochs	5	5	5	
Label smoothing	0.1	0.1	0.1	

SReT-T SReT-TL SReT-S

0.1

0.2

Table 8: Hyper-parameter details

0.1

of conventional training.

Method

We Wa Lał Stoch. Depth

Table 10: Hyper-parameter details of higher-resolution finetuning.

Method	DeiT	SReT
Resolution	384	384
Weight decay	1e-8	0.0
Learning rate	5e-6	5e-6




Fig. 12: Comprehensive ablation study on different design factors.

Distillation Strategy. Knowledge distillation [25] is a popular way to boost the performance of a student network. Recently, many promising results [40,48,58] have been achieved using this technique. On vision transformer, DeiT [52] proposed to distill tokens together with hard predictions from the teacher, and it claimed that using one-hot label with hard distillation can achieve the best accuracy. This seems counterintuitive since soft labels can provide more subtle differences and fine-grained information of the input. In this work, through a proper distillation scheme, our soft label based distillation framework (one-hot label is not used) consistently obtained better performance than DeiT. Our loss is a soft version of cross-entropy between teacher and student's outputs as used in [44,4,46]:

$$\mathcal{L}_{CE}(\mathcal{S}_{\mathbf{W}}) = -\frac{1}{N} \sum_{i=1}^{N} \mathbf{P}_{\mathcal{T}_{\mathbf{W}}}(\mathbf{z}) \log \mathbf{P}_{\mathcal{S}_{\mathbf{W}}}(\mathbf{z})$$
(17)

where $\mathbf{P}_{\mathcal{T}_{\mathbf{W}}}$ and $\mathbf{P}_{\mathcal{S}_{\mathbf{W}}}$ are the outputs of teacher and student, respectively. **Distillation from Scratch.** As shown in Table 9, we use soft predictions solely from RegNetY-16GF [42] as a teacher instead of one-hot label + hard distillation used in [52]. The ablation study on this point is provided in Fig. 12 (1) with SReT-T.

Spatial Pyramid (SP) Design. Pyramids [29,20] are an effective design in conventional vision tasks. The resolution of the shallow stage in a network is usually large, SP can help to redistribute the computation from shallow to deep

stages of a network according to their representation ability. Here, we follow the construction principles [24] but replacing the first patch embedding layer with a *Stem block* (i.e., a stack of three 3×3 convolution layers with stride = 2) following [47].

Other Small Modifications. Considering the unique properties of vision modality compared to the language, we further apply some minor modifications on our network design, some of them have been proven useful on CNNs in the vision domain, including: (i) We remove the class token and replace with a *global average pooling (GAP)* on the last output together with a fullyconnected layer; (ii) We also remove the distillation token if the training process involves KD, which means we use the same feature embedding for both the groundtruth labels in standard training, and dis-

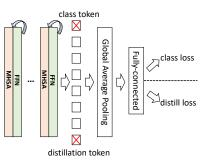


Fig. 13: Our modifications by removing class token and distillation token.

tillation with soft labels from the teacher. (iii) When fine-tuning from low resolution (224×224) to high resolution (384×384) [52], following the perspective of [48] that to increase the capacity of a model, we do not apply *weight decay* (set it as 0) during fine-tuning. Generally, the above modifications can slightly save parameters, boost the performance and significantly improve the simplicity of the whole framework. The illustration of these modifications is shown in Fig. 13.

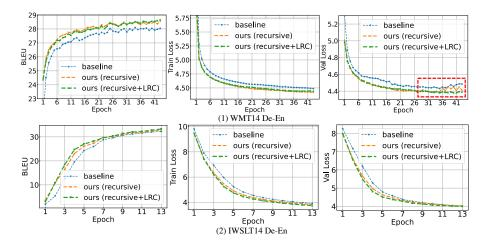


Fig. 14: Comparison of BLEU, training loss and val loss on WMT14 En-De (top) and IWSLT14 De-En datasets (bottom). The red dashed box indicates that LRC makes training more stable.

Method	IWSLT14 De-En	WMT14 En-De
arch	transformer_iwslt_de_en	transformer_wmt_en_de
share decoder input output embed	True	True
optimizer	Adam	Adam
adam-betas	(0.9, 0.98)	(0.9, 0.98)
clip-norm	0.0	0.0
learning rate	5e-4	5e-4
lr scheduler	inverse sqrt	inverse sqrt
warmup updates	4K	$4 \mathrm{K}$
dropout	0.3	0.3
weight decay	0.0001	0.0001
criterion	label smoothed cross-entropy	label smoothed cross-entropy
label smoothing	0.1	0.1
max tokens	4096	4096

Table 11: Training details of our language models. The architectures we used are in Fairseq [17].

F Hyper-parameter Settings of Language Models

We test our proposed method on two public language datasets: IWSLT14 De-En and WMT14 En-De translation tasks. We describe experimental settings in detail in Table 11.

Network Configurations. We use the Transformer [54] implemented in Fairseq [17] that shares the decoder input and output embedding as the basic NMT model.

G Details of Our SReT Architectures

The details of our SReT-T, SReT-TL, SReT-S and SReT-B architectures are shown in Table 12. In each recursive transformer block $[[.] \times A] \times B$, A is the number of blocks with self-contained (non-shared) parameters, B is the number of recursive operations for each block. For $C \times FFN$ and $D \times NLL$, C and D are the dimensions (ratios) of hidden features between the two fully-connected layers.

H All-MLP Structure

We use B/16 in Mixer architectures [51] as our backbone network. In particular, it contains 12 layers, the patch resolution is 16×16 , the hidden size C is 768, the sequence length S is 196, the MLP dimension D_C and D_S are 3072 and 384, respectively.

I Ablation Study on Different LRC Designs

In this section, we verify the effectiveness of different LRC designs as shown in Fig. 15, including: (1) learnable coefficients on the identity mapping branch;

22 Zhiqiang Shen et al.

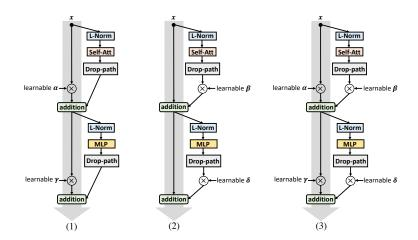


Fig. 15: Ablation study on different LRC designs.

(2) learnable coefficients on the main self-attention/MLP branch; (3) our used design in the main text, i.e., including learnable coefficients on both branches.

The quantitative results of different LRC designs are shown in Table 13, we can observe that strategy (1) is slightly better than (2), while, (3) can achieve consistent improvement over (1) and (2), and it is applied in our main text. We further visualize more evolution visualizations on various layers/depths of our SReT-TL architecture. The results are shown in Fig. 16 and the analysis is provided in Sec. K.

J Observations of Response Maps

We have a few interesting observations on the visualizations of Fig. 8 (main text): (1) In the uniform size of transformer DeiT, information in the shallow layers is basically vague, blurry and lacks details. In contrast, the high-level layers contain stronger semantic information and are more aligned with the input. However, our model has a completely different behavior: first, in the same block but with different recursive operations, we can observe that the features are hierarchical (in Fig. 8 of main text (2)). Taken as a whole, shallow layers can capture more details like edges, shapes and contours and deep layers focus on the high-level semantic information, which is similar to CNNs. We emphasize such hierarchical representation enabled by recursion and spatial pyramid is critical for vision modality like images.

K More Evolution Visualization of LRC Coefficients on ImageNet-1K Dataset

The visualizations of coefficients evolution at different recursive blocks and layers are shown in Fig. 15. Intriguingly, we can observe in the deep layers of recursive

	Layers	Output S	Size	SR	eT-T				SReT-TL	
	Conv-BN-ReLU	32×112×	112	3×3 con	v, stride	2			3×3 conv, stride 2	
Stem	Conv-BN-ReLU	64×56×	56	3×3 con	v, stride	2			3×3 conv, stride 2	
	Conv-BN-ReLU	64×28×	28	3×3 con	v, stride	2			3×3 conv, stride 2	
	Recursive T Block			64-dim M	HSA			Π	64-dim MHSA	1
	(1)	64×28×	28	3.6×FFN/1.0)×NLL	$\times 2$	$\times 2$		$4.0 \times FFN/1.0 \times NLL$ × 2	X
С	onv-Pooling Layer (1)	128×14>	(14	3×3 conv, str	ide 2, gi	oup (64		3×3 conv, stride 2, group	64
	Recursive T Block			128-dim N				ГГ	128-dim MHSA	1
	(2)	128×14>	(14	3.6×FFN/1.0		$\times 5$	$\times 2$		$4.0 \times FFN/1.0 \times NLL$ × 5	X
C	onv-Pooling Layer (2)	256×7>		3×3 conv, stri		oup 1	28		3×3 conv, stride 2, group	」 128
	Recursive T Block	200/17	 	256-dim N				ГŤ	256-dim MHSA	1
	(3)	256×7>	(7	3.6×FFN/1.0		$\times 3$	$\times 2$		$4.0 \times FFN/1.0 \times NLL$ × 3	X
	lobal Average Pooling	256×1>	.1	, ,		-1			/	
G	<u>_</u>	230×1>	.1	Adaptiv	eavgro				AdaptiveAvgPool	
	Linear Layer				0.14	1000	,		5035	
	#Params (M)				8 M		5.0 M			
	Accuracy (%)				6.1				76.8	
	Distilled Accuracy (%)				7.7				77.9	
Finet	uning Accuracy †384 ((%)		7	9.7				80.0	
	Layers	Output Size		SReT-S		Out	put Siz	ze	SReT-B	
	Conv-BN-ReLU	63×112×112		3×3 conv, stride	. 2	96×	112×11		3×3 conv, stride 2	
Stem				5×5 conv, stride	- 4			12		
	Conv-BN-ReLU	$126 \times 56 \times 56$		3×3 conv, stride		168	$\times 56 \times 56$		$3{\times}3$ conv, stride 2	
	Conv-BN-ReLU	$126 \times 56 \times 56$ $126 \times 28 \times 28$		3×3 conv, stride 3×3 conv, stride	e 2		$\times 56 \times 56 \times 28 \times 2$	6	3×3 conv, stride 2	
	Conv-BN-ReLU Recursive T Block			3×3 conv, stride 3×3 conv, stride 26-dim MHSA	e 2 e 2	336		6 8	3×3 conv, stride 2 336-dim MHSA × 2	× 2
	Conv-BN-ReLU Recursive T Block (1)	126×28×28 126×28×28	3.0>	3×3 conv, stride 3×3 conv, stride 26-dim MHSA FFN/2.0×NLL		336 2 336	×28×28	6 8 8	$ \begin{array}{ c c c c c }\hline & 3\times3 \text{ conv, stride 2} \\ \hline & 336\text{-dim MHSA} \\ \hline & 3.0\times\text{FFN}/2.0\times\text{NLL} \\ \hline & \times 2 \end{array} $	
C	Conv-BN-ReLU Recursive T Block (1) onv-Pooling Layer (1)	126×28×28	3.0> 3×3	3×3 conv, stride 3×3 conv, stride 26-dim MHSA (FFN/2.0×NLL conv, stride 2, gr		336 2 336	×28×28	6 8 8	$ \begin{array}{ c c c c c c c c c c c c c c c c c c c$	
C	Conv-BN-ReLU Recursive T Block (1)	126×28×28 126×28×28	3.0> 3×3	3×3 conv, stride 3×3 conv, stride 26-dim MHSA FFN/2.0×NLL	$\begin{array}{c c} 2 \\ 2 \\ 2 \\ 2 \\ 2 \\ 2 \\ 2 \\ 2 \\ 2 \\ 2 $	336 2 336 672	×28×28	6 8 8 4	$ \begin{array}{ c c c c c }\hline & 3\times3 \text{ conv, stride 2} \\ \hline & 336\text{-dim MHSA} \\ \hline & 3.0\times\text{FFN}/2.0\times\text{NLL} \\ \hline & \times 2 \end{array} $	
	Conv-BN-ReLU Recursive T Block (1) onv-Pooling Layer (1) Recursive T Block	$ \begin{array}{r} 126 \times 28 \times 28 \\ 126 \times 28 \times 28 \\ 252 \times 14 \times 14 \end{array} $	3.0> 3×3 3.0>	3×3 conv, stride 3×3 conv, stride 26-dim MHSA (FFN/2.0×NLL conv, stride 2, gr 52-dim MHSA	$\begin{array}{c c} 2 & 2 \\ \hline 2 & 2 \\ \hline \times & 2 \\ \hline \end{array} \\ \begin{array}{c} \times & 5 \\ \hline \end{array} \\ \begin{array}{c} \times & 5 \\ \hline \end{array} \\ \begin{array}{c} \times & 5 \\ \end{array} \\ \end{array} \\ \begin{array}{c} \times & 5 \\ \end{array} \\ \begin{array}{c} \times & 5 \\ \end{array} \\ \end{array} \\ \begin{array}{c} \times & 5 \\ \end{array} \\ \begin{array}{c} \times & 5 \\ \end{array} \\ \end{array} \\ \begin{array}{c} \times & 5 \\ \end{array} \\ \end{array} \\ \begin{array}{c} \times & 5 \\ \end{array} \\ \end{array} \\ \begin{array}{c} \times & 5 \\ \end{array} \\ \end{array} \\ \begin{array}{c} \times & 5 \\ \end{array} \\ \end{array} \\ \begin{array}{c} \times & 5 \\ \end{array} \\ \end{array} \\ \begin{array}{c} \times & 5 \\ \end{array} \\ \end{array} \\ \end{array} $ \\ \begin{array}{c} \times & 5 \\ \end{array} \\ \end{array} \\ \end{array} \\ \begin{array}{c} \times & 5 \\ \end{array} \\ \end{array} \\ \end{array} \\ \begin{array}{c} \times & 5 \\ \end{array} \\ \end{array} \\ \begin{array}{c} \times & 5 \\ \end{array} \\ \end{array} \\ \end{array} \\ \end{array}	336 2 336 672 2 672	×28×28 ×28×28	6 8 4 4	$\begin{array}{c c} 3\times3 \text{ conv, stride 2} \\ \hline & 336\text{-dim MHSA} \\ 3.0\times\text{FFN}/2.0\times\text{NLL} \\ \hline & 3\times3 \text{ conv, stride 2, group 3} \\ \hline & 672\text{-dim MHSA} \\ \hline & \times 5 \end{array}$	36 × 2
	Conv-BN-ReLU Recursive T Block (1) onv-Pooling Layer (1) Recursive T Block (2)	126×28×28 126×28×28 252×14×14 252×14×14	3.0> 3×3 3.0> 3.0> 3×3 5	3×3 conv, stride 3×3 conv, stride 26-dim MHSA FFN/2.0×NLL conv, stride 2, gr 52-dim MHSA FFN/2.0×NLL	$\begin{array}{c c} 2 & 2 \\ \hline 2 & 2 \\ \hline \times & 2 \\ \hline \end{array} \\ \begin{array}{c} \times & 5 \\ \hline \end{array} \\ \begin{array}{c} \times & 5 \\ \hline \end{array} \\ \begin{array}{c} \times & 5 \\ \end{array} \\ \end{array} \\ \begin{array}{c} \times & 5 \\ \end{array} \\ \begin{array}{c} \times & 5 \\ \end{array} \\ \end{array} \\ \begin{array}{c} \times & 5 \\ \end{array} \\ \begin{array}{c} \times & 5 \\ \end{array} \\ \end{array} \\ \begin{array}{c} \times & 5 \\ \end{array} \\ \end{array} \\ \begin{array}{c} \times & 5 \\ \end{array} \\ \end{array} \\ \begin{array}{c} \times & 5 \\ \end{array} \\ \end{array} \\ \begin{array}{c} \times & 5 \\ \end{array} \\ \end{array} \\ \begin{array}{c} \times & 5 \\ \end{array} \\ \end{array} \\ \begin{array}{c} \times & 5 \\ \end{array} \\ \end{array} \\ \end{array} $ \\ \begin{array}{c} \times & 5 \\ \end{array} \\ \end{array} \\ \end{array} \\ \begin{array}{c} \times & 5 \\ \end{array} \\ \end{array} \\ \end{array} \\ \begin{array}{c} \times & 5 \\ \end{array} \\ \end{array} \\ \begin{array}{c} \times & 5 \\ \end{array} \\ \end{array} \\ \end{array} \\ \end{array}	336 2 336 672 2 672 134	$\times 28 \times 28$ $\times 28 \times 28$ $\times 14 \times 14$ $\times 14 \times 14$ $\times 14 \times 7 \times 7$	6 8 4 4 7	$\begin{array}{c c} 3\times3 \ {\rm conv}, {\rm stride} \ 2\\ \hline & 336{\rm -dim} \ {\rm MHSA}\\ 3.0\times{\rm FFN}/2.0\times{\rm NLL} \end{array} \times 2\\ 3\times3 \ {\rm conv}, {\rm stride} \ 2, {\rm group} \ 3\\ \hline & 672{\rm -dim} \ {\rm MHSA}\\ 3.0\times{\rm FFN}/2.0\times{\rm NLL} \end{array} \times 5 \end{array}$	36 × 2
C	Conv-BN-ReLU Recursive T Block (1) onv-Pooling Layer (1) Recursive T Block (2) onv-Pooling Layer (2) Recursive T Block	126×28×28 126×28×28 252×14×14 252×14×14 504×7×7	3.0> 3×3 3.0> 3.0> 3×3 5	3×3 conv, stride 3×3 conv, stride 26-dim MHSA FFN/2.0×NLL conv, stride 2, gr 52-dim MHSA FFN/2.0×NLL conv, stride 2, gr 04-dim MHSA	$\begin{array}{c c} 2 \\ 2 \\ $	336: 2 336: 672: 2 672: 134 2 134	$\times 28 \times 28$ $\times 28 \times 28$ $\times 14 \times 14$ $\times 14 \times 14$ $\times 14 \times 7 \times 7$	6 8 4 4 7 7	$\begin{array}{c} 3\times3 \text{ conv, stride 2} \\ \hline 336\text{-dim MHSA} \\ 3.0\timesFFN/2.0\timesNLL \\ \hline 3\times3 \text{ conv, stride 2, group 3} \\ \hline 672\text{-dim MHSA} \\ 3.0\timesFFN/2.0\timesNLL \\ \hline 3\times3 \text{ conv, stride 2, group 6} \\ \hline 1344\text{-dim MHSA} \\ \hline \times 3 \\ \hline \end{array}$	36 × 2 72
C	Conv-BN-ReLU Recursive T Block (1) onv-Pooling Layer (1) Recursive T Block (2) onv-Pooling Layer (2) Recursive T Block (3)	$\begin{array}{c} 126 \times 28 \times 28 \\ 126 \times 28 \times 28 \\ 252 \times 14 \times 14 \\ 252 \times 14 \times 14 \\ 504 \times 7 \times 7 \\ 504 \times 7 \times 7 \end{array}$	3.0> 3×3 3.0> 3.0> 3×3 5	3×3 conv, stride 3×3 conv, stride 26-dim MHSA FFN/2.0×NLL conv, stride 2, gr 52-dim MHSA FFN/2.0×NLL conv, stride 2, gr 04-dim MHSA FFN/2.0×NLL	$\begin{array}{c c} 2 \\ \hline 2 \hline$	336: 2 336: 672: 2 672: 134 2 134	×28×28 ×28×28 ×14×14 ×14×14 4×7×7 4×7×7	6 8 4 4 7 7	$\begin{array}{c} 3\times3 \ {\rm conv, \ stride \ 2} \\ \hline 336 \ {\rm dim \ MHSA} \\ 3.0\times {\rm FFN}/2.0\times {\rm NLL} \\ \hline 3\times3 \ {\rm conv, \ stride \ 2, \ group \ 3} \\ \hline & \left[\begin{array}{c} 672 \ {\rm dim \ MHSA} \\ 3.0\times {\rm FFN}/2.0\times {\rm NLL} \\ 3\times3 \ {\rm conv, \ stride \ 2, \ group \ 6} \\ \hline & \left[\begin{array}{c} 1344 \ {\rm dim \ MHSA} \\ 3.0\times {\rm FFN}/2.0\times {\rm NLL} \\ \end{array} \right] \times 3 \end{array} \right] \\ \end{array}$	36 × 2 72
C	Conv-BN-ReLU Recursive T Block (1) onv-Pooling Layer (1) Recursive T Block (2) onv-Pooling Layer (2) Recursive T Block (3) lobal Average Pooling	$\begin{array}{c} 126 \times 28 \times 28 \\ 126 \times 28 \times 28 \\ 252 \times 14 \times 14 \\ 252 \times 14 \times 14 \\ 504 \times 7 \times 7 \\ 504 \times 7 \times 7 \end{array}$	3.0> 3×3 3.0> 3.0> 3×3 5	3×3 conv, stride 3×3 conv, stride 26-dim MHSA FFN/2.0×NLL conv, stride 2, gr 52-dim MHSA FFN/2.0×NLL conv, stride 2, gr 04-dim MHSA FFN/2.0×NLL	$\begin{array}{c c} 2 \\ \hline 2 \hline$	336: 2 336: 2 336: 672: 2 672: 134 2 134 134	×28×28 ×28×28 ×14×14 ×14×14 4×7×7 4×7×7	6 8 4 4 7 7	$\begin{array}{c} 3\times3 \ {\rm conv, \ stride \ 2} \\ \hline 336 \ {\rm dim \ MHSA} \\ 3.0\times {\rm FFN}/2.0\times {\rm NLL} \\ \hline 3\times3 \ {\rm conv, \ stride \ 2, \ group \ 3} \\ \hline & \left[\begin{array}{c} 672 \ {\rm dim \ MHSA} \\ 3.0\times {\rm FFN}/2.0\times {\rm NLL} \\ 3\times3 \ {\rm conv, \ stride \ 2, \ group \ 6} \\ \hline & \left[\begin{array}{c} 1344 \ {\rm dim \ MHSA} \\ 3.0\times {\rm FFN}/2.0\times {\rm NLL} \\ \end{array} \right] \times 3 \end{array} \right] \\ \end{array}$	36 × 2 72
C	Conv-BN-ReLU Recursive T Block (1) onv-Pooling Layer (1) Recursive T Block (2) onv-Pooling Layer (2) Recursive T Block (3) lobal Average Pooling Linear Layer	$\begin{array}{c} 126 \times 28 \times 28 \\ 126 \times 28 \times 28 \\ 252 \times 14 \times 14 \\ 252 \times 14 \times 14 \\ 504 \times 7 \times 7 \\ 504 \times 7 \times 7 \end{array}$	3.0> 3×3 3.0> 3.0> 3×3 5	3×3 conv, stride 3×3 conv, stride 26-dim MHSA FFN/2.0×NLL conv, stride 2, gr 52-dim MHSA FFN/2.0×NLL conv, stride 2, gr 04-dim MHSA FFN/2.0×NLL AdaptiveAvgPo	$\begin{array}{c c} 2 \\ \hline 2 \hline$	336: 2 336: 2 336: 672: 2 672: 134 2 134 134	×28×28 ×28×28 ×14×14 ×14×14 4×7×7 4×7×7	6 8 4 4 7 7	$\begin{array}{c} 3\times3 \ {\rm conv}, {\rm stride} \ 2\\ \hline 336 \ {\rm dim} \ {\rm MHSA}\\ 3.0\times {\rm FFN}/2.0\times {\rm NLL} \end{array} \times 2\\ 3\times3 \ {\rm conv}, {\rm stride} \ 2, {\rm group} \ 3\\ \hline \\ \hline 3.0\times {\rm FFN}/2.0\times {\rm NLL} \end{array} \times 5\\ \hline \\ 3.0\times {\rm FFN}/2.0\times {\rm NLL} \end{array} \times 5\\ \hline \\ \hline \\ 3.10\times {\rm FFN}/2.0\times {\rm NLL} \end{array} \times 3\\ \hline \\ \hline \\ \hline \\ \hline \\ {\rm AdaptiveAvgPool} \end{array}$	36 × 2 72
C	Conv-BN-ReLU Recursive T Block (1) onv-Pooling Layer (1) Recursive T Block (2) onv-Pooling Layer (2) Recursive T Block (3) lobal Average Pooling Linear Layer #Params (M)	$\begin{array}{c} 126 \times 28 \times 28 \\ 126 \times 28 \times 28 \\ 252 \times 14 \times 14 \\ 252 \times 14 \times 14 \\ 504 \times 7 \times 7 \\ 504 \times 7 \times 7 \end{array}$	3.0> 3×3 3.0> 3.0> 3×3 5	3×3 conv, stride 3×3 conv, stride 26-dim MHSA FFN/2.0×NLL conv, stride 2, gr 52-dim MHSA FFN/2.0×NLL conv, stride 2, gr 04-dim MHSA FFN/2.0×NLL AdaptiveAvgPo 20.9 M	$\begin{array}{c c} 2 \\ \hline 2 \hline$	336: 2 336: 2 336: 672: 2 672: 134 2 134 134	×28×28 ×28×28 ×14×14 ×14×14 4×7×7 4×7×7	6 8 4 4 7 7	$\begin{array}{c} 3\times3 \ {\rm conv}, {\rm stride} \ 2\\ \hline 336-{\rm dim} \ {\rm MHSA}\\ 3.0\times {\rm FFN}/2.0\times {\rm NLL} \end{array} \times 2\\ 3\times3 \ {\rm conv}, {\rm stride} \ 2, {\rm group} \ 3\\ \hline \\ 3.0\times {\rm FFN}/2.0\times {\rm NLL} \end{array} \times 5\\ \hline \\ 3.0\times {\rm FFN}/2.0\times {\rm NLL} \end{array} \times 3\\ \hline \\ 3.0\times {\rm FFN}/2.0\times {\rm NLL} \end{array} \times 3\\ \hline \\ 3.0\times {\rm FFN}/2.0\times {\rm NLL} \end{array} \times 3\\ \hline \\ {\rm AdaptiveAvgPool} \\ \hline \\ \hline \\ \hline \\ 71.2 \ {\rm M} \end{array}$	36 × 2 72

Table 12: SReT architectures (Input size is $3 \times 224 \times 224$, sliced group self-attention is not included for simplicity.)

blocks, α tends to be one stably during the whole training. Other coefficients on the identity mapping (γ and ζ) are holding fixed values that are also close to one during the training. This phenomenon indicates that the identity mapping branch tends to pass the original signal with small scaling. Moreover, it seems the contributions of the two branches have a particular proportion for the particular depth of layers.

L Evolution Visualization of LRC Coefficients on Language Model

The visualization of coefficients evolution on the language model is shown in Fig. 17. Different from the evolution in vision transformer models, the coefficients

Method	#Params (M)	Top-1 Acc. (%)
Baseline (SReT-TL w/o LRC)	5.0	74.7
on x branch (1)	5.0	75.0
on f branch (2)	5.0	74.9
on both (3)	5.0	75.2

Table 13: Ablation study on different LRC designs.

in language model are more stable during training with small variance. Also, they are symmetrical with value one.

M More Ablation Results on Directly Enlarging Depth of Baseline DeiT Model

In this section, we provide the results by directly expanding the depth of baseline DeiT model, as shown in Table 14. We can see deeper naïve DeiT could not bring additional gain on performance since the deeper and heavier network is usually more difficult to learn meaningful and diverse intermediate features, while our recursive operation through sharing/reusing parameters is an effective way to enlarge the depth of a transformer, meanwhile, obtaining extra improvement.

Table 14: More ablation results on directly expanding depth of baseline DeiT model. * indicates that the total number layers of our network is 20 (recursive transformer blocks) + 10 (NLL) + 3 (image patch embeddings). Permutation and inverse permutation layers are not included.

Method	#Layers	#Params (M)	Top-1 Acc. (%)
DeiT-Tiny [52]	12	5.7	72.20
+ extend depth	24	11.55	77.35
+ extend depth	36	16.39	77.18
+ extend depth	48	21.73	75.89
Ours (SReT-S)	33*	20.90	81.90

N More Definitions and Explanations to Prior Arts

Feed-forward Networks, Recurrent Neural Networks and Recursive Neural Networks. To clarify the definition of proposed recursive operation, we distinct recursive neural networks from feed-forward networks and recurrent neural networks. Feed-forward networks, such as CNNs and transformers, are directed acyclic graphs (DAG). The information path in the feed-forward processing is unidirectional, making the feed-forward networks hard to tackle the structured data with long-span correlations. Recurrent neural networks (RNNs) are usually developed to process the time-series and other sequential data. They output predictions based on the current input and past memory, so they are capable of processing data that contains long-term interdependent compounds like language. Recursive network is a less frequently used term compared to other two counterparts. Recursive refers to repeating or reusing a certain piece of a network. Different from RNNs that repeat the same block throughout the whole network, recursive neural network selectively repeats critical blocks for particular purposes. The recursive transformer iteratively refines its representations for all image patches in the sequence.

Difference to Prior Arts: On CNNs, ShuffleNet [62] uses inerratic *shuffle* for efficient design while it is not truly random. Thus, there is no *inverse* operation involved. In contrast, our *permutation* is entirely stochastic and *inverse* is crucial since self-attention is sensitive to tokens' order. The naïve group self-attention only has interaction within the window, Swin [37] addresses this using shifted windows across *different layers*. While, we solve it by integrating "slice+permutation+recursion" on the *same layer's parameters*, so each layer enables to interact with all other windows, not across layers as Swin.

Algorithm 1 PyTorch-like Code for Sliced Group MHSA with $2 \times$ Recursion.

```
# num_groups1 and num_groups2: numbers of groups in different
          recursions
# recursion: recursive indicator
class SG_Attention(nn.Module):
# numbers of groups in different recursions
self.num_groups1 = num_groups1
self.num_groups2 = num_groups2
head_dim = dim // num_heads
self.scale = qk_scale or head_dim ** -0.5
self.qkv = nn.Linear(dim, dim * 3, bias=qkv_bias)
self.attn_drop = nn.Dropout(attn_drop)
self.proj = nn.Linear(dim, dim)
self.proj_drop = nn.Dropout(proj_drop)
def forward(self, x, recursion):
B, N, C = x.shape
if recursion == False:
num_groups = self.num_groups1
uum_groups = self.num_groups2
# we will not do permutation and inverse permutation if #group=1
if num_groups != 1:
idx = teach === (***)
idx = torch.randperm(N)
# perform permutation
# perform performance
x = x[:,idx,:]
# prepare for inverse permutation
inverse = torch.argsort(idx)
qkv = self.qkv(x).reshape(B, num_groups, N // num_groups, 3, self.
    num_heads, C // self.num_heads).permute(3, 0, 1, 4, 2, 5)
q, k, v = qkv[0], qkv[1], qkv[2] # make torchscript happy (cannot use
          tensor as tuple)
attn = (q @ k.transpose(-2, -1)) * self.scale
attn = attn.softmax(dim=-1)
attn = self.attn_drop(attn)
x = (attn @ v).transpose(2, 3).reshape(B, num_groups, N // num_groups,
        C)
x = x.permute(0, 3, 1, 2).reshape(B, C, N).transpose(1, 2)
if recursion == True and num_groups != 1:
# perform inverse permutation
x = x[:,inverse,:]
x = self.proj(x)
x = self.proj_drop(x)
return x
 . . .
```

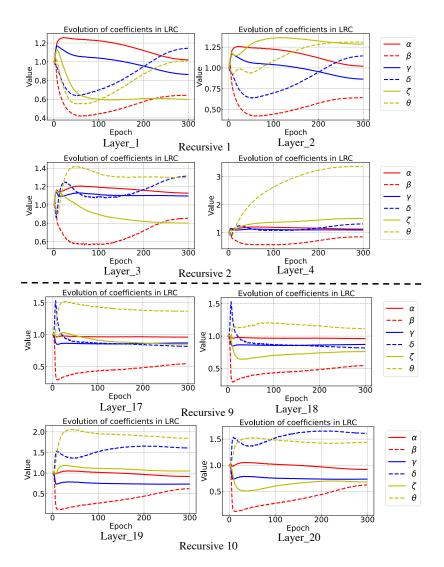


Fig. 16: Evolution of coefficients at different recursive blocks and layers.

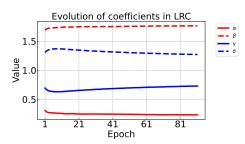


Fig. 17: Evolution of coefficients on language of WMT14 En-De dataset.

References

- https://github.com/pytorch/fairseq/blob/master/examples/translation/ README.md 8
- 2. https://workshop2014.iwslt.org/downloads/proceeding.pdf 8
- 3. https://www.statmt.org/wmt14/translation-task.html 8
- Bagherinezhad, H., Horton, M., Rastegari, M., Farhadi, A.: Label refinery: Improving imagenet classification through label progression. arXiv preprint arXiv:1805.02641 (2018) 9, 19
- 5. Bai, S., Kolter, J.Z., Koltun, V.: Deep equilibrium models. In: Proceedings of the International Conference on Neural Information Processing Systems (2019) 4, 6
- Bai, S., Kolter, J.Z., Koltun, V.: Trellis networks for sequence modeling. In: ICLR (2019) 4
- Bai, S., Koltun, V., Kolter, J.Z.: Multiscale deep equilibrium models. In: Proceedings of the International Conference on Neural Information Processing Systems (2020) 4
- Beyer, L., Hénaff, O.J., Kolesnikov, A., Zhai, X., Oord, A.v.d.: Are we done with imagenet? arXiv preprint arXiv:2006.07159 (2020) 15, 17
- Brown, T.B., Mann, B., Ryder, N., Subbiah, M., Kaplan, J., Dhariwal, P., Neelakantan, A., Shyam, P., Sastry, G., Askell, A., et al.: Language models are few-shot learners. arXiv preprint arXiv:2005.14165 (2020) 4
- Chen, M., Peng, H., Fu, J., Ling, H.: Autoformer: Searching transformers for visual recognition. In: Proceedings of the IEEE/CVF International Conference on Computer Vision (ICCV) (2021) 12
- Chowdhury, J.R., Caragea, C.: Modeling hierarchical structures with continuous recursive neural networks. In: Proceedings of the 38th International Conference on Machine Learning. pp. 1975–1988 (2021) 4
- Dehghani, M., Gouws, S., Vinyals, O., Uszkoreit, J., Kaiser, L.: Universal transformers. In: International Conference on Learning Representations (2018) 4, 6
- Deng, J., Dong, W., Socher, R., Li, L.J., Li, K., Fei-Fei, L.: Imagenet: A largescale hierarchical image database. In: 2009 IEEE conference on computer vision and pattern recognition. pp. 248–255. Ieee (2009) 8
- Devlin, J., Chang, M.W., Lee, K., Toutanova, K.: Bert: Pre-training of deep bidirectional transformers for language understanding. In: Proceedings of the 2019 Conference of the North American Chapter of the Association for Computational Linguistics: Human Language Technologies. pp. 4171–4186 (2019) 4
- Dong, L., Xu, S., Xu, B.: Speech-transformer: A no-recurrence sequence-tosequence model for speech recognition. In: 2018 IEEE International Conference on Acoustics, Speech and Signal Processing (ICASSP). pp. 5884–5888 (2018) 1
- Dosovitskiy, A., Beyer, L., Kolesnikov, A., Weissenborn, D., Zhai, X., Unterthiner, T., Dehghani, M., Minderer, M., Heigold, G., Gelly, S., Uszkoreit, J., Houlsby, N.: An image is worth 16x16 words: Transformers for image recognition at scale. In: International Conference on Learning Representations (2021) 1, 4, 5, 12
- 17. FAIR: https://github.com/pytorch/fairseq 11, 21
- Guo, Q., Yu, Z., Wu, Y., Liang, D., Qin, H., Yan, J.: Dynamic recursive neural network. In: Proceedings of the IEEE/CVF Conference on Computer Vision and Pattern Recognition. pp. 5147–5156 (2019) 4
- 19. Han, K., Xiao, A., Wu, E., Guo, J., Xu, C., Wang, Y.: Transformer in transformer. arXiv preprint arXiv:2103.00112 (2021) 3, 4, 12

- He, K., Zhang, X., Ren, S., Sun, J.: Spatial pyramid pooling in deep convolutional networks for visual recognition. IEEE transactions on pattern analysis and machine intelligence **37**(9), 1904–1916 (2015) 19
- He, K., Zhang, X., Ren, S., Sun, J.: Identity mappings in deep residual networks. In: European conference on computer vision. pp. 630–645 (2016) 6
- Hendricks, L.A., Mellor, J., Schneider, R., Alayrac, J.B., Nematzadeh, A.: Decoupling the role of data, attention, and losses in multimodal transformers. arXiv preprint arXiv:2102.00529 (2021) 4
- Hendrycks, D., Gimpel, K.: Gaussian error linear units (gelus). arXiv preprint arXiv:1606.08415 (2016) 5
- Heo, B., Yun, S., Han, D., Chun, S., Choe, J., Oh, S.J.: Rethinking spatial dimensions of vision transformers. arXiv preprint arXiv:2103.16302 (2021) 2, 4, 8, 9, 12, 20
- 25. Hinton, G., Vinyals, O., Dean, J.: Distilling the knowledge in a neural network. arXiv preprint arXiv:1503.02531 (2015) 19
- Kim, J., Lee, J.K., Lee, K.M.: Deeply-recursive convolutional network for image super-resolution. In: Proceedings of the IEEE conference on computer vision and pattern recognition. pp. 1637–1645 (2016) 4
- Kingma, D.P., Ba, J.: Adam: A method for stochastic optimization. arXiv preprint arXiv:1412.6980 (2014)
- Lan, Z., Chen, M., Goodman, S., Gimpel, K., Sharma, P., Soricut, R.: Albert: A lite bert for self-supervised learning of language representations. arXiv preprint arXiv:1909.11942 (2019) 4
- Lazebnik, S., Schmid, C., Ponce, J.: Beyond bags of features: Spatial pyramid matching for recognizing natural scene categories. In: 2006 IEEE Computer Society Conference on Computer Vision and Pattern Recognition (CVPR'06). vol. 2, pp. 2169–2178 (2006) 19
- Li, H., Xu, Z., Taylor, G., Studer, C., Goldstein, T.: Visualizing the loss landscape of neural nets. In: Proceedings of the 32nd International Conference on Neural Information Processing Systems. pp. 6391–6401 (2018) 13
- Li, Y., Zhang, K., Cao, J., Timofte, R., Van Gool, L.: Localvit: Bringing locality to vision transformers. arXiv preprint arXiv:2104.05707 (2021) 2
- Liang, M., Hu, X.: Recurrent convolutional neural network for object recognition. In: Proceedings of the IEEE conference on computer vision and pattern recognition. pp. 3367–3375 (2015) 4
- Liu, F., Gao, M., Liu, Y., Lei, K.: Self-adaptive scaling for learnable residual structure. In: Proceedings of the 23rd Conference on Computational Natural Language Learning (CoNLL) (2019) 6
- 34. Liu, S., Yang, N., Li, M., Zhou, M.: A recursive recurrent neural network for statistical machine translation. In: Proceedings of the 52nd Annual Meeting of the Association for Computational Linguistics (Volume 1: Long Papers). pp. 1491–1500 (2014) 4
- Liu, Y., Ott, M., Goyal, N., Du, J., Joshi, M., Chen, D., Levy, O., Lewis, M., Zettlemoyer, L., Stoyanov, V.: Roberta: A robustly optimized bert pretraining approach. arXiv preprint arXiv:1907.11692 (2019) 4
- Liu, Y., Wang, Y., Wang, S., Liang, T., Zhao, Q., Tang, Z., Ling, H.: Cbnet: A novel composite backbone network architecture for object detection. In: Proceedings of the AAAI conference on artificial intelligence. vol. 34, pp. 11653–11660 (2020) 4
- 37. Liu, Z., Lin, Y., Cao, Y., Hu, H., Wei, Y., Zhang, Z., Lin, S., Guo, B.: Swin transformer: Hierarchical vision transformer using shifted windows. arXiv preprint arXiv:2103.14030 (2021) 2, 4, 12, 25

- 30 Zhiqiang Shen et al.
- Luong, M.T., Pham, H., Manning, C.D.: Effective approaches to attention-based neural machine translation. In: Proceedings of the 2015 Conference on Empirical Methods in Natural Language Processing. pp. 1412–1421 (2015) 8
- Papineni, K., Roukos, S., Ward, T., Zhu, W.J.: Bleu: a method for automatic evaluation of machine translation. In: Proceedings of the 40th Annual Meeting of the Association for Computational Linguistics (2002) 11
- Pham, H., Dai, Z., Xie, Q., Luong, M.T., Le, Q.V.: Meta pseudo labels. arXiv preprint arXiv:2003.10580 (2020) 19
- Radford, A., Wu, J., Child, R., Luan, D., Amodei, D., Sutskever, I.: Language models are unsupervised multitask learners. OpenAI blog 1(8), 9 (2019) 4
- Radosavovic, I., Kosaraju, R.P., Girshick, R., He, K., Dollár, P.: Designing network design spaces. In: Proceedings of the IEEE/CVF Conference on Computer Vision and Pattern Recognition. pp. 10428–10436 (2020) 19
- Recht, B., Roelofs, R., Schmidt, L., Shankar, V.: Do imagenet classifiers generalize to imagenet? In: International Conference on Machine Learning. pp. 5389–5400. PMLR (2019) 15, 17
- 44. Romero, A., Ballas, N., Kahou, S.E., Chassang, A., Gatta, C., Bengio, Y.: Fitnets: Hints for thin deep nets. arXiv preprint arXiv:1412.6550 (2014) 9, 19
- Shen, Z., He, Z., Xue, X.: Meal: Multi-model ensemble via adversarial learning. In: Proceedings of the AAAI Conference on Artificial Intelligence. vol. 33, pp. 4886–4893 (2019) 9
- 46. Shen, Z., Liu, Z., Xu, D., Chen, Z., Cheng, K.T., Savvides, M.: Is label smoothing truly incompatible with knowledge distillation: An empirical study. In: International Conference on Learning Representations (2021) 9, 19
- 47. Shen, Z., Liu, Z., Li, J., Jiang, Y.G., Chen, Y., Xue, X.: Dsod: Learning deeply supervised object detectors from scratch. In: Proceedings of the IEEE international conference on computer vision. pp. 1919–1927 (2017) 9, 20
- Shen, Z., Savvides, M.: Meal v2: Boosting vanilla resnet-50 to 80%+ top-1 accuracy on imagenet without tricks. In: NeurIPS Workshop (2020) 19, 20
- Sperduti, A., Starita, A.: Supervised neural networks for the classification of structures. IEEE Transactions on Neural Networks 8(3), 714–735 (1997) 5
- 50. Srinivas, A., Lin, T.Y., Parmar, N., Shlens, J., Abbeel, P., Vaswani, A.: Bottleneck transformers for visual recognition. arXiv preprint arXiv:2101.11605 (2021) 2, 4
- Tolstikhin, I., Houlsby, N., Kolesnikov, A., Beyer, L., Zhai, X., Unterthiner, T., Yung, J., Keysers, D., Uszkoreit, J., Lucic, M., Dosovitskiy, A.: Mlp-mixer: An all-mlp architecture for vision. arXiv preprint arXiv:2105.01601 (2021) 5, 8, 11, 21
- Touvron, H., Cord, M., Douze, M., Massa, F., Sablayrolles, A., Jégou, H.: Training data-efficient image transformers & distillation through attention. arXiv preprint arXiv:2012.12877 (2020) 2, 4, 9, 10, 12, 17, 18, 19, 20, 24
- 53. Touvron, H., Cord, M., Sablayrolles, A., Synnaeve, G., Jégou, H.: Going deeper with image transformers. arXiv preprint arXiv:2103.17239 (2021) 4
- Vaswani, A., Shazeer, N., Parmar, N., Uszkoreit, J., Jones, L., Gomez, A.N., Kaiser, L., Polosukhin, I.: Attention is all you need. In: NIPS (2017) 1, 4, 8, 11, 21
- 55. Wang, W., Xie, E., Li, X., Fan, D.P., Song, K., Liang, D., Lu, T., Luo, P., Shao, L.: Pyramid vision transformer: A versatile backbone for dense prediction without convolutions. arXiv preprint arXiv:2102.12122 (2021) 2, 4, 12
- Wang, Y., Shi, Y., Zhang, F., Wu, C., Chan, J., Yeh, C.F., Xiao, A.: Transformer in action: a comparative study of transformer-based acoustic models for large scale speech recognition applications. In: ICASSP 2021-2021 IEEE International Conference on Acoustics, Speech and Signal Processing (ICASSP). pp. 6778–6782. IEEE (2021) 1

- Wu, H., Xiao, B., Codella, N., Liu, M., Dai, X., Yuan, L., Zhang, L.: Cvt: Introducing convolutions to vision transformers. arXiv preprint arXiv:2103.15808 (2021) 2, 4
- Xie, Q., Luong, M.T., Hovy, E., Le, Q.V.: Self-training with noisy student improves imagenet classification. In: Proceedings of the IEEE/CVF Conference on Computer Vision and Pattern Recognition. pp. 10687–10698 (2020) 19
- 59. Xu, W., Xu, Y., Chang, T., Tu, Z.: Co-scale conv-attentional image transformers. arXiv preprint arXiv:2104.06399 (2021) 2, 4, 12
- 60. Yang, Z., Dai, Z., Yang, Y., Carbonell, J., Salakhutdinov, R.R., Le, Q.V.: Xlnet: Generalized autoregressive pretraining for language understanding. Advances in Neural Information Processing Systems (2019) 4
- Yuan, L., Chen, Y., Wang, T., Yu, W., Shi, Y., Tay, F.E., Feng, J., Yan, S.: Tokensto-token vit: Training vision transformers from scratch on imagenet. arXiv preprint arXiv:2101.11986 (2021) 2, 4, 12
- 62. Zhang, X., Zhou, X., Lin, M., Sun, J.: Shufflenet: An extremely efficient convolutional neural network for mobile devices. In: Proceedings of the IEEE conference on computer vision and pattern recognition. pp. 6848–6856 (2018) 25
- Zhou, D., Kang, B., Jin, X., Yang, L., Lian, X., Jiang, Z., Hou, Q., Feng, J.: Deepvit: Towards deeper vision transformer. arXiv preprint arXiv:2103.11886 (2021) 2