Tightening the Approximation Error of Adversarial Risk with Auto Loss Function Search

PENGFEI XIA, University of Science and Technology of China ZIQIANG LI, University of Science and Technology of China BIN LI, University of Science and Technology of China

Despite achieving great success, Deep Neural Networks (DNNs) are vulnerable to adversarial examples. How to accurately evaluate the adversarial robustness of DNNs is critical for their deployment in real-world applications. An ideal indicator of robustness is adversarial risk. Unfortunately, since it involves maximizing the 0-1 loss, calculating the true risk is technically intractable. The most common solution for this is to compute an approximate risk by replacing the 0-1 loss with a surrogate one. Some functions have been used, such as Cross-Entropy (CE) loss and Difference of Logits Ratio (DLR) loss. However, these functions are all manually designed and may not be well suited for adversarial robustness evaluation. In this paper, we leverage AutoML to tighten the error (gap) between the true and approximate risks. Our main contributions are as follows. First, AutoLoss-AR, the first method to search for surrogate losses for adversarial risk, with an elaborate search space, is proposed. The experimental results on 10 adversarially trained models demonstrate the effectiveness of the proposed method: the risks evaluated using the best-discovered losses are 0.2% to 1.6% better than those evaluated using the handcrafted baselines. Second, 5 surrogate losses with clean and readable formulas are distilled out and tested on 7 unseen adversarially trained models. These losses outperform the baselines by 0.8% to 2.4%, indicating that they can be used individually as some kind of new knowledge. Besides, the possible reasons for the better performance of these losses are explored.

Keywords: Deep Neural Networks, Adversarial Examples, Adversarial Risk, Approximation Error, Auto Loss Function Search.

1 INTRODUCTION

Numerous studies [6, 16, 31, 40, 49] have demonstrated that Deep Neural Networks (DNNs) are vulnerable to *adversarial examples*: by adding a small, imperceptible perturbation to a clean input, the model's prediction can be easily misled. With the growing demand for DNNs in security-sensitive applications, such as autonomous vehicles [17] and biometric identification systems [39], this vulnerability has attracted widespread attention. A key issue in this field is how to accurately evaluate the adversarial robustness of DNNs. Unfortunately, as revealed by recent studies [4, 5, 8, 41, 42], this is not an easy task to tackle, and an inappropriate evaluation method may lead to a false sense of robustness.

One factor that affects the quality of the evaluation is the surrogate loss. Specifically, the adversarial robustness of a DNN f can be measured by its adversarial risk [16, 31, 42, 48], that is:

$$R(f, D, B, \epsilon) = \mathbb{E}_{(x, y) \sim D} \left[\max_{x' \in B(x, \epsilon)} \ell_{0-1}(f(x'), y) \right], \quad (1)$$

where $(x, y) \sim D$ denote the input and its ground-truth label sampled from the joint distribution D, $B(x, \epsilon)$ denotes the perceptually similar set of x with the hyperparameter ϵ , e.g., within a L_p -norm sphere $||x' - x||_p \leq \epsilon$, and ℓ_{0-1} denotes the 0-1 loss. This formula defines the worst-case risk of funder given D, B, and ϵ , and is a solid indicator of adversarial robustness. However, since optimizing the discontinuous 0-1 loss is computationally intractable [3], it is common to approximate the true risk by replacing the 0-1 loss with a surrogate function ℓ_s , that is:

$$R'(f, D, B, \epsilon, \ell_s) = \mathbb{E}_{(x, y) \sim D} \left[\ell_{0-1}(f(x'), y) \right].$$

$$s.t. x' = \underset{x' \in B(x, \epsilon)}{\operatorname{argmax}} \ell_s(f(x'), y)$$
(2)

In fact, it is still challenging to compute R', because obtaining the global maximum on f is generally impossible. Thus, one has to compromise further: using gradient descent [31] or other algorithms [2, 38] to find a suboptimal solution, that is:

$$R''(f, D, B, \epsilon, \ell_s, m) = \mathbb{E}_{(x, y) \sim D} \left[\ell_{0-1}(f(x'), y) \right], \qquad (3)$$

s.t. $x' = m(f, x, y, B, \epsilon, \ell_s)$

where *m* denotes a specific algorithm. We define the approximation error (gap) between *R* and R'' as:

$$E(f, D, B, \epsilon, \ell_s, m) = R(f, D, B, \epsilon) - R''(f, D, B, \epsilon, \ell_s, m).$$
(4)

The impact of the surrogate loss on *E* is twofold. First, it determines the theoretical gap between *R* and *R'*. Second, the degree of matching between ℓ_s and *m* affects the gap between *R'* and *R''*. Many functions have been used as surrogate losses to reduce the approximation error. For example,

Authors' addresses: Pengfei Xia, xpengfei@mail.ustc.edu.cn, University of Science and Technology of China, Hefei, China; Ziqiang Li, iceli@mail.ustc. edu.cn, University of Science and Technology of China, Hefei, China; Bin Li, binli@ustc.edu.cn, University of Science and Technology of China, Hefei, China.

^{2022.} XXXX-XXXX/2022/4-ART \$15.00 https://doi.org/10.1145/nnnnnnnnnnn

several studies [11, 16, 31, 40] adopt Cross-Entropy (CE) loss to construct adversarial examples to evaluate DNNs. Carlini and Wagner [6] tested and compared the performance of 7 handcrafted (CW) functions. Croce and Hein [8] proposed Difference of Logits Ratio (DLR) loss to alleviate the gradient masking problem [4, 32] that often occurs in the evaluation.

However, the above functions are all manually designed and may not be well suited for adversarial robustness evaluation. Inspired by recent advances [26–28] in AutoML, we wonder if it is possible to automatically design surrogate losses that are suitable for adversarial risk. Li et al. [27] propose AutoLoss-Zero, a tree-based framework for finding losses for generic learning tasks, such as semantic segmentation [30] and object detection [14]. We customize it to evaluate the adversarial robustness of DNNs and propose AutoLoss-AR. The main contributions of this paper are:

- AutoLoss-AR, the first method to search for surrogate losses for adversarial robustness evaluation, is proposed. To ensure the effectiveness and efficiency of the search, a search space and a fitness evaluation procedure are customized. The experimental results on 10 adversarially trained models show that the proposed method can find functions with smaller approximation errors than the handcrafted baselines.
- 5 surrogate losses with clean and readable formulas are distilled out. These losses outperform the hand-crafted baselines on 7 *unseen* adversarially trained models, which suggests that they can be used independently of AutoLoss-AR, as some kind of new knowledge. Besides, the possible reasons why these losses perform better than the baselines are explored by visualizing the local loss landscape.

The rest of this paper is organized as follows. The next section briefly reviews the relevant studies. In Section 3, we detail the proposed AutoLoss-AR. Our experimental settings and results are depicted in Section 4. Section 5 concludes this paper.

2 RELATED WORK

2.1 Adversarial Examples

By adding almost imperceptible perturbations to clean inputs, adversarial examples can mislead DNNs with high confidence. Such examples were first noticed by Szegedy et al. [40] and have attracted much attention. Goodfellow et al. [16] attributed the existence of adversarial examples to the linear nature of DNNs and proposed a single-step attack named Fast Gradient Sign Method (FGSM) to construct them. Several studies [11, 25, 31] extended this single-step attack to multi-step iterations. Among them, Project Gradient Descent (PGD) attack proposed by Madry et al. [31] is the most typical one and has shown a strong attack capability. Carlini and Wagner [6] developed a powerful class of target attacks, named C&W attacks, by transforming the constrained problem into an unconstrained one with a penalty item. Su et al. [38] demonstrated that DNNs can be fooled by modifying only one pixel in the input image.

One of the primary principles for constructing adversarial examples is that the instances with or without perturbations should be perceptually similar to humans. The methods mentioned above satisfy this principle by limiting the L_p -norm of the difference between a clean sample and its adversary to a small value. Some other methods maintain high perceptual similarity without the L_p -norm restriction. For example, Engstrom et al. [13] found that DNNs are fragile to simple image transformations, such as rotation and translation. Xiao et al. [50] proposed to construct adversarial examples by slightly flowing the position of each pixel in the input images.

Regardless of the form used to generate adversarial examples, these attack methods evaluate the adversarial robustness of a DNN by computing an approximation of the true adversarial risk, which involves the choice of the surrogate loss.

2.2 Adversarial Training

To improve the adversarial robustness of DNNs, many defense methods have been developed, such as data preprocessing [18, 22], feature squeezing [51], and gradient regularization [35, 47]. Among these methods, the most intuitive and effective one is to reuse adversarial examples as augmented data to train DNNs, i.e., Adversarial Training (AT). The original AT can be formulated as:

$$\theta^* = \underset{\theta}{\operatorname{argmin}} \underset{(x,y)\sim D}{\mathbb{E}} \left[\max_{x' \in B(x,\epsilon)} \ell(f_{\theta}(x'), y) \right]$$
(5)

where θ denotes the parameters of f and ℓ denotes a loss function. This type of method was first introduced by Good-fellow et al. [16]. Madry et al. [31] developed it by training DNNs with stronger adversarial examples generated by PGD. Subsequent studies have mainly focused on accelerating the training [37, 52] or improving the resistance [46, 53].

In this paper, we use sixteen adversarially trained models to verify the effectiveness of AutoLoss-AR and the discovered surrogate losses.

2.3 Auto Loss Function Search

Auto loss function search, which belongs to AutoML [19, 55], has raised the interest of researchers in recent years. At present, all studies concentrate on how to find a loss function to train a model with better performance. For example, Li et al. [26] and Wang et al. [43] proposed to optimize a loss function for face recognition, where the search is performed on specific hyper-parameters in a fixed formula. Li et al. [28] and Liu et al. [29] introduced this idea to semantic segmentation and object detection, respectively. More recently, Li et al.

Tightening the Approximation Error of Adversarial Risk with Auto Loss Function Search • 3

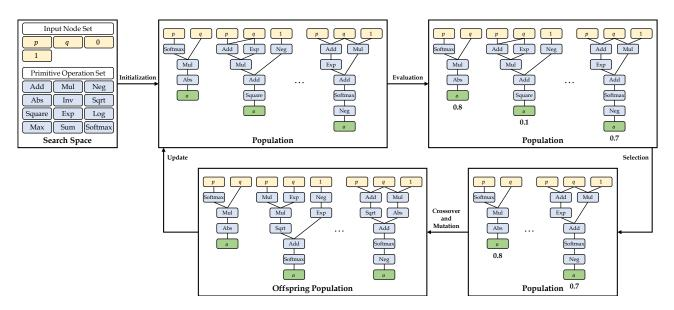


Fig. 1. Pipeline of AutoLoss-AR. The search space and the search algorithm are two important parts of AutoLoss-AR, where the former is composed of two sets and the latter is composed of 5 steps.

[27] proposed AutoLoss-Zero, a general framework for learning tasks. They verified the effectiveness of AutoLoss-Zero on four tasks, i.e., semantic segmentation, object detection, instance segmentation, and pose estimation.

We customize AutoLoss-Zero to tighten the approximation error of adversarial risk and propose AutoLoss-AR. To better fit the evaluation task, we design a search space and a fitness evaluation procedure.

3 METHODOLOGY

3.1 Problem Formulation

Our goal is to find a surrogate loss ℓ_s that minimizes the approximation error *E*. It can be formulated as:

$$\ell_{s} = \underset{\ell_{s} \in S}{\operatorname{argmin}} E(f, D, B, \epsilon, \ell_{s}, m)$$

=
$$\underset{\ell_{s} \in S}{\operatorname{argmin}} R(f, D, B, \epsilon) - R''(f, D, B, \epsilon, \ell_{s}, m),$$
(6)

where S denotes the search space of the loss function. Since under given f, D, B, and ϵ , R is an unknown constant, and $R \ge R''$, optimizing Equation 6 is equivalent to optimizing:

$$\ell_s = \operatorname*{argmax}_{\ell_s \in \mathcal{S}} R''(f, D, B, \epsilon, \ell_s, m). \tag{7}$$

3.2 AutoLoss-AR

To solve the above problem, each function is expressed as a tree, and Genetic Programming (GP) [23] is adopted to find a suitable solution in the search space. Our method is customized from AutoLoss-Zero [27], and is dubbed as AutoLoss-AR, which stands for Auto Loss function search for Adversarial Risk. The main difference is that AutoLoss-AR uses a search space and a fitness evaluation procedure specifically designed for adversarial robustness evaluation to ensure the effectiveness and efficiency of the search. The pipeline of AutoLoss-AR is shown in Figure 1, where the search space and the search algorithm are two important parts. More details are described in the following.

3.2.1 Search Space. The search space, consisting of the input node set and the primitive operation set, determines the domain that an algorithm searches. To design a suitable space, we refer to some handcrafted loss functions that are often used for adversarial robustness evaluation, including CE loss [16, 31, 40], CW losses [6], Margin Logit (ML) loss [42], and DLR loss [8]. Besides these two sets, another factor that affects the search space is the maximum depth of a tree.

1) Input Node Set: We consider to evaluate the adversarial robustness of classification models in this paper. The input node set contains two variables, p and q, and two constants, 0 and 1, where p denotes the logits of the model output f(x) and q denotes the one-hot form of the true label y. p and q are of the same shape (1, C), where C is the number of categories. The purpose of using the logits instead of f(x) and adding two constants is to expand the search space for a possible better solution. Since $f(x) = \operatorname{softmax}(p)$, to ensure that the losses with f(x) as input are easy to explore, we have added Softmax to the primitive operation set.

2) Primitive Operation Set: The primitive operations, including the element-wise and aggregation operations, are listed in Table 1. Since the loss calculation is usually performed on a batch, we define the inputs of each operation to be of

Operation	Expression	Arity
Add	<i>a</i> + <i>b</i>	2
Mul	$a \times b$	2
Neg	-a	1
Abs	a	1
Inv	$\operatorname{sign}(a)/(a +\gamma)$	1
Sqrt	$\operatorname{sign}(a) \times \sqrt{ a + \gamma}$	1
Square	a^2	1
Exp	$\exp(a)$	1
Log	$\operatorname{sign}(a) \times \log(a + \gamma)$	1
Max	$\max(a)$	1
Sum	sum(a)	1
Softmax	softmax(a)	1

Table 1. Primitive operation set. The shape of *a* and *b* is (N, C) or (N, 1), where *N* denotes the batch size and *C* denotes the number of categories. γ is a small constant to avoid dividing by zero.

shape (N, C) or (N, 1), where N denotes the batch size. For the element-wise operations, including Add, Mul, Neg, Abs, Inv, Sqrt, Square, Exp, and Log, the output dimension is the same as the input dimension. The aggregation operations, including Max, Sum, and Softmax, are performed on the second dimension and keep that dimension without reduction. It is worth noting that for each expression coded by a tree, the output o is a matrix of shape (N, C) or (N, 1), so it needs to be calculated to a real number by:

$$\ell_{\rm s} = \frac{1}{N} \sum_{n=1}^{N} \sum_{c=1}^{C \text{ or } 1} o_{nc}.$$
 (8)

A surrogate loss comprises a tree-encoded expression and fixed aggregation operations in Equation 8.

3.2.2 Search Algorithm. We adopt GP, a population-based algorithm, to find a suitable surrogate loss to tighten the approximation error in the search space. As shown in Figure 1, the search algorithm consists of 5 steps: initialization, evaluation, selection, crossover, and mutation.

1) *Initialization:* In the initialization step, a number of expression trees are randomly generated to form the initial population.

2) Evaluation: The fitness evaluation procedure is shown in Figure 2. During the evaluation process, the generated expressions may be infeasible to compute, such as invalid values NaN, Inf, etc. At this point, we set their fitness to 0. Since the optimization objective is Equation 7, we directly calculate R'' for each valid tree as its fitness, where the value is between 0 and 1. The calculation of R'' is shown in Equation 3, and we choose PGD-10 [31] as the algorithm *m*. To further reduce the time consumption, the approximate risk

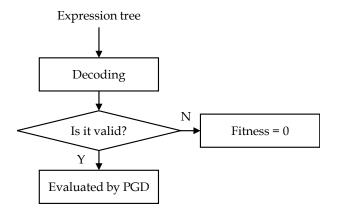


Fig. 2. Fitness evaluation procedure used in AutoLoss-AR.

of an expression is calculated over 1000 images during the search. When testing the losses discovered, we calculate the approximate risk on the entire test set.

3) Selection: We adopt the tournament [15] as the selection strategy in AutoLoss-AR. It involves holding several tournaments among a few individuals randomly chosen from the population. The winner of each tournament, i.e., the one with the maximum fitness, is selected for the next step. Two hyperparameters, i.e., the size of the tournament and the number of times it is held, are used to control the selection process.

4) Crossover and Mutation: The crossover and mutation steps are used to generate the offspring population. These expression trees are randomly subjected to one-point crossover and independent mutation, where the probabilities of mating and mutating are two hyperparameters.

4 EXPERIMENTS

4.1 Purpose

The purpose of our experiments is to answer:

- Under given conditions, i.e., f, D, B, and ϵ , can AutoLoss-AR obtain a better solution than the handcrafted losses for tightening the approximation error?
- Can the best-searched losses be used in other conditions, such as an *unseen* model *f*?
- if the searched surrogate losses perform better than the handcrafted baselines, then why?

4.2 Setup

To test the performance of AutoLoss-AR and the searched surrogate losses, we evaluate the robustness of 17 adversarially trained models¹, using CIFAR-10 [24] and CIFAR-100 [24] as datasets. Of these, 10 models are used for white-boxing

¹All the adversarially trained models used in this paper are obtained from https://robustbench.github.io.

Table 2. Adversarial accuracy of 10 adversarially trained models in white-box setting. The PGD_{BS} column is the results of the best-searched losses with PGD-100. The Diff. column is the differences between the best-handcrafted losses and the best-searched losses, where the negative values indicate that the searched losses perform better than the handcrafted baselines.

Methods	Clean	PGD _{CE}	PGD _{CW}	APGD _{CE}	APGD _{CW}	APGD _{DLR}	PGD _{BS}	Diff.
CIEAD 10 L	0/055							
CIFAR-10, L_{∞} , $\epsilon =$	8/255							
Addepalli2021 [1]	80.24	55.78	51.70	55.78	51.72	51.75	51.31	-0.39
Cui2021 [9]	88.22	53.97	53.77	53.89	53.75	56.05	<u>52.79</u>	-0.96
Huang2020 [21]	83.48	55.92	53.95	55.83	53.97	54.42	53.10	-0.85
Sehwag2021[36]	84.38	57.42	56.43	57.30	56.37	56.92	54.76	-1.61
Wu2020[46]	85.36	58.80	56.82	58.86	56.80	56.90	56.32	-0.48
Zhang2019 [53]	84.92	54.91	53.58	54.79	53.54	53.69	52.94	-0.60
CIFAR-10, L_2 , $\epsilon =$	0.5							
Sehwag2021 [36]	89.52	74.13	74.09	74.15	74.15	74.26	73.48	-0.60
Wu2020[46]	88.51	74.74	73.91	74.73	74.73	73.91	73.69	-0.22
CIFAR-100, L_{∞} , ϵ	= 8/255							
Addepalli2021 [1]	62.02	32.83	27.98	32.87	27.95	28.05	27.36	-0.59
Cui2021 [9]	70.25	30.13	28.20	29.90	28.10	29.59	27.16	-0.94

Table 3. Hyperparameters of AutoLoss-AR used in this paper.

Hyperparameter	Value
Number of generations	50
Maximum depth of a tree	25
Population size	100
Tournament size	3
Crossover rate	0.5
Mutation rate	0.3

testing, i.e., searching for losses directly on these models using AutoLoss-AR. The other 7 models are used for black-box testing, i.e., their robustness is evaluated using the previously searched functions.

Both searching for surrogate losses and using the searched losses for adversarial robustness evaluation involve the selection of an algorithm *m*. In the search process of AutoLoss-AR, considering the time consumption, we choose 10-step PGD (PGD-10) [31] as the algorithm *m*. Once the search is completed, the best-searched losses are combined with 100-step PGD (PGD-100) [31] and 100-step Auto-PGD (APGD-100) [8] to evaluate the adversarial robustness of a model.

To provide a comparison, CE loss [11, 16, 31], CW loss [6], and DLR loss [8] are selected as the handcrafted baselines. Carlini and Wagner [6] tested 7 different losses, and here we choose only the one with the best performance. Since

our goal is to find a surrogate loss suitable for adversarial robustness evaluation, the most straightforward measure for the performance of a loss is the approximate risk evaluated using this function, i.e., R''. However, to be consistent with previous studies [5, 8, 16, 31], we use adversary accuracy as the measure, which is equal to 1 - R''.

AutoLoss-AR is based on tree coding and GP algorithm. Some hyperparameters of AutoLoss-AR used in this paper are shown in Table 3. Our experiments are implemented with PyTorch [33] and DEAP [10], and run on 4 Tesla V100 GPUs.

4.3 White-box Results

Under given f, D, B, and ϵ , can AutoLoss-AR obtain a better solution than the handcrafted losses for tightening the approximation error? To answer this question, we use the proposed method to find surrogate losses on 10 adversarially trained models. The results are shown in Table 2. As we can see, the adversarial accuracy evaluated using the searched losses outperforms the accuracy evaluated using the baselines for all models. The improvements are around 0.2% to 1.6%. These results suggest that the answer to the question is: yes, AutoLoss-AR can obtain better surrogate losses than the manual design baselines for closer approximations of the true adversarial risk.

Another point of interest is the search efficiency of AutoLoss-AR. We perform 15 independent searches with the proposed method on six models trained using CIFAR-10 and L_{∞} -norm

Searched Los	ss Formula
BS1	$\exp(10 \times \operatorname{softmax}(p)/\operatorname{max}(\operatorname{softmax}(p)))$
BS2	$\exp(-\max(\operatorname{softmax}(p+2 \times \operatorname{softmax}(5 \times p)))))$
BS3	$\operatorname{softmax}(-\operatorname{softmax}(\exp(p) \times 2 \times p)) \times (\operatorname{softmax}(2 \times p) + 2 \times q)$
BS4	$(\text{softmax}(\text{softmax}(2 \times p) + p - q) - q)^2$
BS5	$\exp(-\max(\operatorname{softmax}(\exp(\operatorname{softmax}(\exp(p) + p) + 1) + p) + 1))$

Table 4. Formulas of the simplified best-searched surrogate losses.

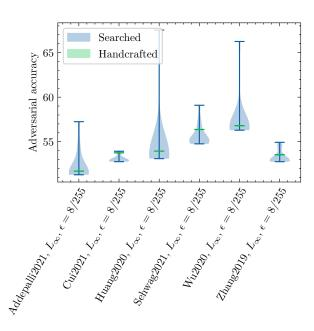


Fig. 3. Adversarial accuracy of the losses searched by AutoLoss-AR in 15 independent runs. The green lines represent the besthandcrafted baselines.

adversarial training, and the results are shown in Figure 3. The run rates that can search for surrogate losses better than the best-handcrafted baselines are 9/15, 12/15, 12/15, 12/15, 8/15, 12/15 for the six models, respectively.

4.4 Black-box Results

Can the searched loss function be used in other conditions? This problem is of practical interest because it determines when evaluating the adversarial robustness of a new model, whether the search losses can be used independently as some new knowledge without going through a time-consuming search process. We try to figure it out in this section.

First, we simplify the searched functions in white-box setting and extract 5 clear and readable formulas, as shown in Table 4. It can be seen that these functions have some common features, i.e., they frequently use exp, max, and softmax as the operator units. Then, these losses are used to evaluate

, Vol. 1, No. 1, Article . Publication date: April 2022.

the adversarial robustness of 7 *unseen* adversarially trained models, and the results are shown in Figure 5.

Some observations are summarized as follows:

- The searched losses performed better than the handcrafted baselines in the vast majority of cases. Of the 210 adversarial accuracies evaluated using the searched losses, only 3 performed worse than the manual ones. The best-discovered losses outperform the best baselines by 0.8% to 2.4%.
- BS5, BS3, and BS2 are the top 3 best-performing losses among these 5 simplified functions. BS5 and BS2 have similar formulas, as shown in Table 4, where they both contain exp(-max(softmax(···))).
- The loss functions searched by using PGD-10 as *m* can also be well suitable for PGD-100 and APGD-100.
- The loss functions searched by using 8/255 as ϵ can also be well suitable for 10/255 and 12/255.

The above results and observations illustrate that the simplified 5 losses can be used individually as some kind of new knowledge. The robustness of the model evaluated using them is in most cases more accurate than the hand-designed baselines.

4.5 Attribution Study

If the searched surrogate losses perform better than the handcraft ones, then why? To answer this question, we visualize the local loss landscapes, as shown in Figure 4. We first generate the adversarial examples, i.e., x'_{HC} and x'_{BS} of the clean input *x* by the handcraft losses and the searched losses, respectively, and keep $f(x'_{HC}) = y$ and $f(x'_{BS}) \neq y$. Then, we calculate the loss values by:

$$\ell(\alpha,\beta) = \operatorname{clamp}_{0,1}(\alpha \times (x'_{\mathrm{HC}} - x) + \beta \times (x'_{\mathrm{BS}} - x)), \quad (9)$$

where $0 \le \alpha \le 1$ and $0 \le \beta \le 1$. In Figure 4, $\ell_{0-1}(\alpha, \beta)$, $\ell_{CE}(\alpha, \beta)$, $\ell_{CW}(\alpha, \beta)$, $\ell_{BS3}(\alpha, \beta)$, and $\ell_{BS5}(\alpha, \beta)$ are drawn.

The results indicate that there may be two reasons. The first one is the local consistency between the searched loss and the 0-1 loss is better than the handcrafted loss. For example, as shown in Figure 4(a), maximizing CE loss does not maximize the 0-1 loss. The second one is the specific algorithm m, such as PGD-100 used here, cannot guarantee to find the global Table 5. Adversarial accuracy of 7 adversarially trained models in black-box setting. The PGD_{BSi} column is the results of the BSi loss with PGD-100, where i = 1, 2, 3, 4, 5. The APGD_{BSi} column is the results of the BSi loss with APGD-100. The Diff. column is the differences between the best-handcrafted losses and the best-searched losses, where the negative values indicate that the searched losses perform better than the handcrafted baselines.

Methods	II Clean	Clean PGD.cr	PGDour	APGDOF	APGDour	APGDEATE PGDE64	ll PGDnc.	PGDneo	PGDne.	PGDnc.4	PGDner	APGDnc.	APGDnea	APGDness	APGDnc.4	APGDner	Diff
			M	TH COLE	M) AD	NUL OC TI		700.00	200 Do	- CD D04	l cedara	Independent	700 - 00 - 00 - 00 - 00 - 00 - 00 - 00	CODDAT	#00 Do #1		
CIFAR-10, L_{∞} , $\epsilon = 8/255$	/255																
Carmon2019 [7]	89.69	61.87	60.60	61.85	60.64	60.87	59.95	59.80	59.90	59.82	59.84	59.98	59.82	59.82	59.81	59.80	-0.80
Engstrom2019 [12]	87.03	51.85	52.40	51.77	52.34	53.11	50.64	50.11	50.42	50.18	50.17	50.65	50.07	50.41	50.17	50.12	-1.70
Hendrycks2019 [20]	87.11	57.25	56.54	57.20	56.39	57.18	55.30	55.20	55.21	55.22	55.17	55.27	55.20	55.13	55.16	55.17	-1.26
Rice2020 [34]	85.34	57.01	55.38	56.92	55.33	56.04	54.13	53.87	53.81	53.90	53.83	54.15	53.81	53.80	53.88	53.86	-1.53
Wang2019 [44]	87.50	61.81	58.30	61.74	58.12	58.95	57.43	57.54	57.30	57.80	57.48	57.35	57.54	57.23	57.73	57.31	-0.89
Wong2020 [45]	83.34	46.01	45.96	45.91	45.95	47.15	44.17	43.65	43.73	43.76	43.67	44.09	<u>43.61</u>	43.72	43.72	43.62	-2.30
znang2020 [34]	70.40	0/.0c	06.40	0/.00	10.40	11.40	//.cc	70.00	4 /.cc	76.00	//.cc	c/.cc	10.00	7/.00	00.00	c/.cc	0/.0-
CIFAR-10, L_{∞} , $\epsilon = 10/255$	0/255																
Carmon2019 [7]	69.68	51.19	50.41	51.00	50.50	50.88	49.25	49.03	49.12	49.01	49.00	49.25	48.89	48.97	48.93	48.92	-1.52
Engstrom2019 [12]	87.03	40.08	41.28	39.80	41.09	42.53	39.27	38.60	39.05	38.80	38.62	39.14	38.38	38.86	38.66	38.36	-1.44
Hendrycks2019 [20]	87.11	47.41	46.69	47.33	46.55	47.70	44.94	44.64	44.76	44.60	44.79	44.82	44.59	44.67	44.57	44.67	-1.98
Rice2020 [34]	85.34	46.82	45.53	46.72	45.38	46.48	43.83	43.53	43.65	43.54	43.64	43.84	43.49	43.56	43.42	43.52	-1.96
Wang2019 [44]	87.50	52.35	49.05	52.00	48.89	50.12	47.81	47.81	47.59	48.05	47.83	47.62	47.74	47.59	47.93	47.55	-1.34
Wong2020 [45]	83.34	35.28	35.94	35.22	35.86	37.40	33.81	33.38	33.60	33.46	33.32	33.75	33.25	33.53	33.34	33.14	-2.08
Zhang2020 [54]	84.52	48.32	46.30	48.25	46.20	46.57	45.18	45.00	44.93	45.12	44.99	45.13	44.97	44.92	45.02	44.95	-1.28
CIFAR-10, L_{∞} , $\epsilon = 12/255$	2/255																
Carmon2019 [7]	69.69	40.97	41.01	40.73	40.81	41.33	39.60	38.85	39.28	38.94	39.02	39.41	38.86	39.16	38.91	38.84	-1.89
Engstrom2019 [12]	87.03	29.65	31.69	29.43	31.38	32.96	29.55	28.83	29.54	29.12	28.79	29.50	28.69	29.32	29.02	28.56	-0.87
Hendrycks2019 [20]	87.11	36.52	37.05	36.37	36.86	38.34	34.97	34.30	34.65	34.55	34.36	34.82	34.24	34.58	34.40	34.25	-2.13
Rice2020 [34]	85.34	36.14	35.99	36.14	35.80	37.15	34.08	33.52	33.90	33.65	33.49	33.92	33.44	33.70	33.46	33.43	-2.37
Wang2019 [44]	87.50	42.20	39.21	41.89	39.12	40.53	38.01	38.18	38.03	38.32	38.20	37.89	37.97	37.72	38.07	37.91	-1.40
Wong2020 [45]	83.34	25.24	26.75	25.04	26.54	28.14	24.62	23.71	24.27	23.98	23.86	24.42	23.63	24.10	23.93	23.62	-1.42
Zhang2020 [54]	84.52	37.81	54.50	39.51	37.64	37.95	36.67	36.53	36.51	36.55	36.43	36.53	36.34	36.37	36.33	36.37	-1.31

, Vol. 1, No. 1, Article . Publication date: April 2022.

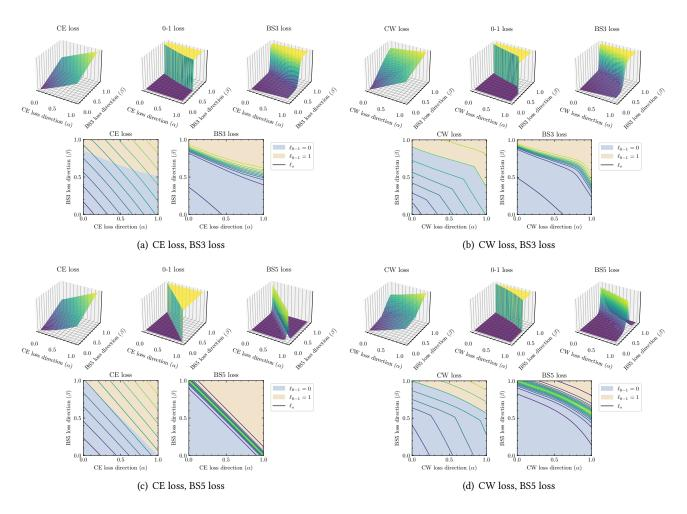


Fig. 4. Local loss landscapes on Wong2020 [45].

optimum, although the handcrafted loss has good consistency with the 0-1 loss, such as Figure 4(b). The searched surrogate is easier for the algorithm to find a more suitable adversarial example. Interestingly, we find that both BS3 and BS5 are doing their best to smoothly simulate the steep 0-1 loss (for BS5, the part that rises from $\alpha = 0$ and $\beta = 0$ looks like this). Perhaps such losses are better fit with the algorithm *m* and easier to find adversarial examples.

4.6 Qualitative Results

Some qualitative examples are shown in Figure 5, where the adversarial examples generated using BS5 loss can misled the model and are visually similar to clean images.

5 CONCLUSION

We establish the tightening of the approximation error as an optimization problem and solve it with AutoML. Specifically,

, Vol. 1, No. 1, Article . Publication date: April 2022.

we focus on the surrogate loss in adversarial robustness evaluation and propose AutoLoss-AR to find a possible solution with tree coding and GP algorithm. The experiments on 10 adversarially trained models are conducted to verify the effectiveness and efficiency of the proposed method. The results show that the risks evaluated using the best-discovered losses are 0.2% to 1.6% better than those evaluated using the handcrafted baselines. Meanwhile, 5 surrogate losses with clean and readable formulas are distilled out. The experimental results demonstrate that they perform well on unseen adversarially trained models. Besides, we also identify two reasons why the searched losses are better than the baselines by visualizing the local loss landscapes: (1) the local consistency between the searched loss and the 0-1 loss is better, and (2) the searched loss is easier to optimize to find a deceptive adversarial example.

Tightening the Approximation Error of Adversarial Risk with Auto Loss Function Search • 9




Fig. 5. Qualitative examples of adversarial examples generated with CW loss and BS5 loss.

ACKNOWLEDGMENT

The work was supported in part by the National Natural Science Foundation of China under Grands U19B2044 and 61836011.

REFERENCES

- Sravanti Addepalli, Samyak Jain, Gaurang Sriramanan, and Venkatesh Babu Radhakrishnan. 2021. Towards Achieving Adversarial Robustness Beyond Perceptual Limits. (2021).
- [2] Moustafa Alzantot, Yash Sharma, Ahmed Elgohary, Bo-Jhang Ho, Mani Srivastava, and Kai-Wei Chang. 2018. Generating natural language adversarial examples. arXiv preprint arXiv:1804.07998 (2018).
- [3] Sanjeev Arora, László Babai, Jacques Stern, and Z Sweedyk. 1997. The hardness of approximate optima in lattices, codes, and systems of linear equations. J. Comput. System Sci. 54, 2 (1997), 317–331.
- [4] Anish Athalye, Nicholas Carlini, and David Wagner. 2018. Obfuscated gradients give a false sense of security: Circumventing defenses to adversarial examples. In *International conference on machine learning*. PMLR, 274–283.
- [5] Nicholas Carlini, Anish Athalye, Nicolas Papernot, Wieland Brendel, Jonas Rauber, Dimitris Tsipras, Ian Goodfellow, Aleksander Madry, and Alexey Kurakin. 2019. On evaluating adversarial robustness. arXiv preprint arXiv:1902.06705 (2019).
- [6] Nicholas Carlini and David Wagner. 2017. Towards evaluating the robustness of neural networks. In 2017 ieee symposium on security and privacy (sp). IEEE, 39–57.
- [7] Yair Carmon, Aditi Raghunathan, Ludwig Schmidt, John C Duchi, and Percy S Liang. 2019. Unlabeled data improves adversarial robustness. *Advances in Neural Information Processing Systems* 32 (2019).
- [8] Francesco Croce and Matthias Hein. 2020. Reliable evaluation of adversarial robustness with an ensemble of diverse parameter-free attacks. In *International conference on machine learning*. PMLR, 2206–2216.
- [9] Jiequan Cui, Shu Liu, Liwei Wang, and Jiaya Jia. 2021. Learnable boundary guided adversarial training. In *Proceedings of the IEEE/CVF International Conference on Computer Vision*. 15721–15730.
- [10] François-Michel De Rainville, Félix-Antoine Fortin, Marc-André Gardner, Marc Parizeau, and Christian Gagné. 2012. Deap: A python framework for evolutionary algorithms. In Proceedings of the 14th annual conference companion on Genetic and evolutionary computation. 85–92.
- [11] Yinpeng Dong, Fangzhou Liao, Tianyu Pang, Hang Su, Jun Zhu, Xiaolin Hu, and Jianguo Li. 2018. Boosting adversarial attacks with momentum. In Proceedings of the IEEE conference on computer vision and pattern recognition. 9185–9193.

- [12] Logan Engstrom, Andrew Ilyas, Shibani Santurkar, and Dimitris Tsipras. [n.d.]. Robustness (python library), 2019. URL https://github. com/MadryLab/robustness 4, 4 ([n.d.]), 4–3.
- [13] Logan Engstrom, Brandon Tran, Dimitris Tsipras, Ludwig Schmidt, and Aleksander Madry. 2018. A rotation and a translation suffice: Fooling cnns with simple transformations. (2018).
- [14] Ross Girshick. 2015. Fast r-cnn. In Proceedings of the IEEE international conference on computer vision. 1440–1448.
- [15] David E Goldberg and Kalyanmoy Deb. 1991. A comparative analysis of selection schemes used in genetic algorithms. In *Foundations of genetic algorithms*. Vol. 1. Elsevier, 69–93.
- [16] Ian J Goodfellow, Jonathon Shlens, and Christian Szegedy. 2014. Explaining and harnessing adversarial examples. arXiv preprint arXiv:1412.6572 (2014).
- [17] Sorin Grigorescu, Bogdan Trasnea, Tiberiu Cocias, and Gigel Macesanu. 2020. A survey of deep learning techniques for autonomous driving. *Journal of Field Robotics* 37, 3 (2020), 362–386.
- [18] Chuan Guo, Mayank Rana, Moustapha Cisse, and Laurens Van Der Maaten. 2017. Countering adversarial images using input transformations. arXiv preprint arXiv:1711.00117 (2017).
- [19] Xin He, Kaiyong Zhao, and Xiaowen Chu. 2021. AutoML: A Survey of the State-of-the-Art. *Knowledge-Based Systems* 212 (2021), 106622.
- [20] Dan Hendrycks, Kimin Lee, and Mantas Mazeika. 2019. Using pretraining can improve model robustness and uncertainty. In *International Conference on Machine Learning*. PMLR, 2712–2721.
- [21] Lang Huang, Chao Zhang, and Hongyang Zhang. 2020. Self-adaptive training: beyond empirical risk minimization. Advances in neural information processing systems 33 (2020), 19365–19376.
- [22] Connie Kou, Hwee Kuan Lee, Ee-Chien Chang, and Teck Khim Ng. 2019. Enhancing transformation-based defenses against adversarial attacks with a distribution classifier. In *International Conference on Learning Representations*.
- [23] John R Koza. 1992. Genetic programming: on the programming of computers by means of natural selection. Vol. 1. MIT press.
- [24] Alex Krizhevsky, Geoffrey Hinton, et al. 2009. Learning multiple layers of features from tiny images. (2009).
- [25] Alexey Kurakin, Ian Goodfellow, and Samy Bengio. 2016. Adversarial machine learning at scale. arXiv preprint arXiv:1611.01236 (2016).
- [26] Chuming Li, Xin Yuan, Chen Lin, Minghao Guo, Wei Wu, Junjie Yan, and Wanli Ouyang. 2019. Am-lfs: Automl for loss function search. In Proceedings of the IEEE/CVF International Conference on Computer Vision. 8410–8419.
- [27] Hao Li, Tianwen Fu, Jifeng Dai, Hongsheng Li, Gao Huang, and Xizhou Zhu. 2021. AutoLoss-Zero: Searching Loss Functions from Scratch for Generic Tasks. arXiv preprint arXiv:2103.14026 (2021).

, Vol. 1, No. 1, Article . Publication date: April 2022.

- 10 Pengfei Xia, Ziqiang Li, and Bin Li
- [28] Hao Li, Chenxin Tao, Xizhou Zhu, Xiaogang Wang, Gao Huang, and Jifeng Dai. 2020. Auto Seg-Loss: Searching Metric Surrogates for Semantic Segmentation. arXiv preprint arXiv:2010.07930 (2020).
- [29] Peidong Liu, Gengwei Zhang, Bochao Wang, Hang Xu, Xiaodan Liang, Yong Jiang, and Zhenguo Li. 2021. Loss Function Discovery for Object Detection via Convergence-Simulation Driven Search. arXiv preprint arXiv:2102.04700 (2021).
- [30] Jonathan Long, Evan Shelhamer, and Trevor Darrell. 2015. Fully convolutional networks for semantic segmentation. In *Proceedings of the IEEE conference on computer vision and pattern recognition*. 3431–3440.
- [31] Aleksander Madry, Aleksandar Makelov, Ludwig Schmidt, Dimitris Tsipras, and Adrian Vladu. 2017. Towards deep learning models resistant to adversarial attacks. arXiv preprint arXiv:1706.06083 (2017).
- [32] Nicolas Papernot, Patrick McDaniel, Ian Goodfellow, Somesh Jha, Z Berkay Celik, and Ananthram Swami. 2017. Practical black-box attacks against machine learning. In Proceedings of the 2017 ACM on Asia conference on computer and communications security. 506–519.
- [33] Adam Paszke, Sam Gross, Soumith Chintala, Gregory Chanan, Edward Yang, Zachary DeVito, Zeming Lin, Alban Desmaison, Luca Antiga, and Adam Lerer. 2017. Automatic differentiation in pytorch. (2017).
- [34] Leslie Rice, Eric Wong, and Zico Kolter. 2020. Overfitting in adversarially robust deep learning. In *International Conference on Machine Learning*. PMLR, 8093–8104.
- [35] Andrew Ross and Finale Doshi-Velez. 2018. Improving the adversarial robustness and interpretability of deep neural networks by regularizing their input gradients. In Proceedings of the AAAI Conference on Artificial Intelligence, Vol. 32.
- [36] Vikash Sehwag, Saeed Mahloujifar, Tinashe Handina, Sihui Dai, Chong Xiang, Mung Chiang, and Prateek Mittal. 2021. Improving adversarial robustness using proxy distributions. arXiv preprint arXiv:2104.09425 (2021).
- [37] Ali Shafahi, Mahyar Najibi, Amin Ghiasi, Zheng Xu, John Dickerson, Christoph Studer, Larry S Davis, Gavin Taylor, and Tom Goldstein. 2019. Adversarial training for free! arXiv preprint arXiv:1904.12843 (2019).
- [38] Jiawei Su, Danilo Vasconcellos Vargas, and Kouichi Sakurai. 2019. One pixel attack for fooling deep neural networks. *IEEE Transactions on Evolutionary Computation* 23, 5 (2019), 828–841.
- [39] Kalaivani Sundararajan and Damon L Woodard. 2018. Deep learning for biometrics: A survey. ACM Computing Surveys (CSUR) 51, 3 (2018), 1–34.
- [40] Christian Szegedy, Wojciech Zaremba, Ilya Sutskever, Joan Bruna, Dumitru Erhan, Ian Goodfellow, and Rob Fergus. 2013. Intriguing properties of neural networks. arXiv preprint arXiv:1312.6199 (2013).
- [41] Florian Tramer, Nicholas Carlini, Wieland Brendel, and Aleksander Madry. 2020. On adaptive attacks to adversarial example defenses. arXiv preprint arXiv:2002.08347 (2020).
- [42] Jonathan Uesato, Brendan O'donoghue, Pushmeet Kohli, and Aaron Oord. 2018. Adversarial risk and the dangers of evaluating against weak attacks. In *International Conference on Machine Learning*. PMLR, 5025–5034.
- [43] Xiaobo Wang, Shuo Wang, Cheng Chi, Shifeng Zhang, and Tao Mei. 2020. Loss function search for face recognition. In *International Conference on Machine Learning*. PMLR, 10029–10038.
- [44] Yisen Wang, Difan Zou, Jinfeng Yi, James Bailey, Xingjun Ma, and Quanquan Gu. 2019. Improving adversarial robustness requires revisiting misclassified examples. In *International Conference on Learning Representations*.
- [45] Eric Wong, Leslie Rice, and J Zico Kolter. 2020. Fast is better than free: Revisiting adversarial training. arXiv preprint arXiv:2001.03994 (2020).

- [46] Dongxian Wu, Shu-Tao Xia, and Yisen Wang. 2020. Adversarial weight perturbation helps robust generalization. Advances in Neural Information Processing Systems 33 (2020), 2958–2969.
- [47] Pengfei Xia and Bin Li. 2021. Improving resistance to adversarial deformations by regularizing gradients. *Neurocomputing* 455 (2021), 38–46.
- [48] Pengfei Xia, Ziqiang Li, Hongjing Niu, and Bin Li. 2021. Understanding the error in evaluating adversarial robustness. arXiv preprint arXiv:2101.02325 (2021).
- [49] Pengfei Xia, Hongjing Niu, Ziqiang Li, and Bin Li. 2021. On the receptive field misalignment in CAM-based visual explanations. *Pattern Recognition Letters* 152 (2021), 275–282.
- [50] Chaowei Xiao, Jun-Yan Zhu, Bo Li, Warren He, Mingyan Liu, and Dawn Song. 2018. Spatially transformed adversarial examples. arXiv preprint arXiv:1801.02612 (2018).
- [51] Weilin Xu, David Evans, and Yanjun Qi. 2017. Feature squeezing: Detecting adversarial examples in deep neural networks. arXiv preprint arXiv:1704.01155 (2017).
- [52] Dinghuai Zhang, Tianyuan Zhang, Yiping Lu, Zhanxing Zhu, and Bin Dong. 2019. You only propagate once: Accelerating adversarial training via maximal principle. arXiv preprint arXiv:1905.00877 (2019).
- [53] Hongyang Zhang, Yaodong Yu, Jiantao Jiao, Eric Xing, Laurent El Ghaoui, and Michael Jordan. 2019. Theoretically principled tradeoff between robustness and accuracy. In *International Conference on Machine Learning*. PMLR, 7472–7482.
- [54] Jingfeng Zhang, Xilie Xu, Bo Han, Gang Niu, Lizhen Cui, Masashi Sugiyama, and Mohan Kankanhalli. 2020. Attacks which do not kill training make adversarial learning stronger. In *International conference* on machine learning. PMLR, 11278–11287.
- [55] Barret Zoph and Quoc V Le. 2016. Neural architecture search with reinforcement learning. arXiv preprint arXiv:1611.01578 (2016).