Sequential Kernel Embedding for Mediated and Time-Varying Dose Response Curves

Rahul Singh^{*} MIT Economics

Liyuan Xu Gatsby Unit, UCL Arthur Gretton Gatsby Unit, UCL

July 21, 2023

Abstract

We propose simple nonparametric estimators for mediated and time-varying dose response curves based on kernel ridge regression. By embedding Pearl's mediation formula and Robins' g-formula with kernels, we allow treatments, mediators, and covariates to be continuous in general spaces, and also allow for nonlinear treatmentconfounder feedback. Our key innovation is a reproducing kernel Hilbert space technique called sequential kernel embedding, which we use to construct simple estimators for complex causal estimands. Our estimators preserve the generality of classic identification while also achieving nonasymptotic uniform rates. In nonlinear simulations with many covariates, we demonstrate strong performance. We estimate mediated and time-varying dose response curves of the US Job Corps, and clean data that may serve as a benchmark in future work. We extend our results to mediated and time-varying treatment effects and counterfactual distributions, verifying semiparametric efficiency and weak convergence.

Keywords: Treatment-Confounder Feedback; Continuous Treatment; Reproducing Kernel Hilbert Space.

^{*}Rahul Singh is a PhD Candidate at MIT, Cambridge, MA 02143 (e-mail: rahul.singh@mit.edu); Liyuan Xu is a PhD Candidate at UCL, London, UK W1T 4JG (e-mail: liyuan.jo.19@ucl.ac.uk); Arthur Gretton is a Professor at UCL, London, UK W1T 4JG (e-mail: arthur.gretton@gmail.com). Material in this draft previously appeared in a working paper presented at the non-archival 2020 NeurIPS Workshop on ML for Economic Policy. We have divided the original working paper into two projects: one paper focusing on one-stage settings [Singh et al., 2020] and this paper focusing on multistage settings. Arthur Gretton acknowledges funding from the Gatsby Charitable Foundation.

1 Introduction

We study mediation analysis and time-varying treatment effects with possibly continuous treatments. Mediation analysis asks, how much of the total effect of the treatment Don the outcome Y is mediated by a particular mechanism M that takes place between the treatment and outcome? Time-varying analysis asks, what would be the effect of a sequence of treatments $D_{1:T}$ on the outcome Y, even when that sequence may not have been implemented? We consider nonparametric causal functions of continuous treatments. For example, the time-varying dose response curve of two continuous treatments is the function $\theta_0^{GF}(d_1, d_2) := E\{Y^{(d_1, d_2)}\}$, which may refer to medical dosages, lifestyle habits, occupational exposures, or training durations.

The time-varying dose response curve arises when evaluating social programs from several rounds of surveys. For example, the National Job Corps Study randomized access to a large scale job training program in the US and collected several rounds of surveys [Schochet et al., 2008]. Individuals could decide whether to participate and for how many hours, possibly over multiple years. We model class hours in different years as a sequence of continuous treatments subject to treatment-confounder feedback. In other words, we consider the possibility that class hours in one year may affect health behaviors such as drug use in a subsequent year, which may then affect subsequent class hours. Though several rounds of Job Corps surveys were collected, economists typically study only the initial survey due to a concern for treatment-confounder feedback, and a lack of simple yet flexible estimators that can adjust for it, while allowing treatments to be continuous. We propose such an estimator using kernels, establish its properties, share a cleaned data set that includes the additional surveys, and carry out empirical analysis on the cleaned data as well as on simulated data. Previous methods using kernels for continuous treatments [Singh et al., 2020] do not handle treatment-confounder feedback, and therefore cannot analyze the additional surveys. This paper's technical innovation is a sequential kernel embedding to do so.

While mediated and time-varying causal functions are identified in theory, they are challenging to estimate in practice. For example, under standard assumptions on time-varying covariates $X_{1:T}$, the time-varying dose response is identified as the g-formula, i.e. the sequential integral $\theta_0^{GF}(d_1, d_2) = \int \gamma_0(d_1, d_2, x_1, x_2) dP(x_2|d_1, x_1) dP(x_1)$, where $\gamma_0(d_1, d_2, x_1, x_2) = E(Y|D_1 = d_1, D_2 = d_2, X_1 = x_1, X_2 = x_2)$ [Robins, 1986]. When treatments are continuous, the functional $\gamma \mapsto \int \gamma(d_1, d_2, x_1, x_2) dP(x_2|d_1, x_1) dP(x_1)$ is generally not bounded [van der Vaart, 1991, Newey, 1994] or pathwise differentiable [Bickel et al., 1993, ch. 3 and 5]. Popular estimators restrict attention to a binary treatment, parametric models, Markov simplifications, or constrained effect modification for tractability, and may even redefine the estimand. See [Vansteelandt and Joffe, 2014] for a review. Each of these restrictions simplifies the sequential integral in order to simplify estimation. Our research question is: can we devise simple machine learning estimators that preserve the richness of the sequential integral, and therefore the generality of classic identification, while also achieving nonasymptotic uniform rates for causal functions?

In this paper, we match the generality of mediated and time-varying identification with the flexibility and simplicity of kernel ridge regression estimation. We propose a new family of nonparametric estimators for causal inference over short horizons. Our algorithms combine kernel ridge regressions, so they inherit the practical and theoretical virtues that make kernel ridge regression widely used. Crucially, we preserve the nonlinearity, dependence, and effect modification of identification theory. Our contribution has three aspects.

First, we introduce an algorithmic technique that appears to be an innovation in the reproducing kernel Hilbert space (RKHS) literature: sequential kernel embeddings, i.e. RKHS representations of mediator and covariate conditional distributions given a hypothetical treatment sequence. For example, we introduce the sequential embedding $\mu_{x_1,x_2}(d_1)$ such that the inner product $\langle f, \mu_{x_1,x_2}(d_1) \rangle$ in an appropriately defined Hilbert space equals the g-formula's sequential integral $\int f(x_1, x_2) dP(x_2|d_1, x_1) dP(x_1)$. We prove that the sequential kernel embedding exists because the RKHS restores boundedness of the g-formula's functional $\gamma \mapsto \int \gamma(d_1, d_2, x_1, x_2) dP(x_2|d_1, x_1) dP(x_1)$, even when the treatments are continuous.

Second, we use our new technique to derive estimators with simple closed forms that combine kernel ridge regressions, extending the regression product [Baron and Kenny, 1986] and recursive regression [Bang and Robins, 2005] insights to machine learning. We use sequential embeddings to propose machine learning estimators of time-varying dose response curves without restrictive linearity, Markov, or no-effect-modification assumptions, which to our knowledge is new. As extensions, we propose what may be the first unrestricted incremental response curves and counterfactual distributions for time-varying treatments, relaxing the restrictions of the structural nested distribution model [Robins, 1992]. In Supplement B, for discrete treatments, we use sequential embeddings to propose simpler nuisance parameter estimators for known inferential procedures. In particular, we avoid multiple levels of sample splitting and iterative fitting.

Third, we prove that our simple estimators based on sequential embedding achieve nonasymptotic uniform rates for causal functions. Specifically, for the continuous treatment case, we prove uniform consistency with finite sample rates that combine minimax rates for kernel ridge regression [Caponnetto and De Vito, 2007, Fischer and Steinwart, 2020, Li et al., 2022]. The rates do not directly depend on the data dimension, but rather smoothness and effective dimension, generalizing Sobolev rates. We extend these results to incremental response curves and counterfactual outcome distributions. We relate our results to semiparametric analysis in Supplement B. In particular, for the discrete treatment case, we verify $n^{-1/2}$ Gaussian approximation and semiparametric efficiency, articulating a double spectral robustness whereby some kernels may have higher effective dimensions as long as others have sufficiently low effective dimensions.

We illustrate the practicality of our approach by conducting comparative simulations and estimating the mediated and time-varying response curves of the Jobs Corps. In nonlinear simulations over short horizons, the algorithms reliably outperform some state of the art alternatives. Under standard identifying assumptions, our direct and indirect dose response curve estimates suggest that job training reduces arrests via social mechanisms besides employment. By allowing for continuous treatments and treatment-confounder feedback, our time-varying response curve estimates suggest that relatively few class hours in the first and second year confer most of the benefit to counterfactual employment. Of independent interest, we clean and share a version of the Job Corps data that may serve as a benchmark for new approaches to time-varying estimation.

2 Related work

In seminal works, [Robins and Greenland, 1992, Pearl, 2001, Imai et al., 2010] and [Robins, 1986] rigorously develop identification theory for mediation analysis and time-varying treatment effects, respectively. A rich class of mediated and time-varying causal functions are estimable in principle if the analyst has a sufficiently rich set of covariates over time $X_{1:T}$. Treatments may be continuous; relationships among the outcome, treatments, and covariates may be non-linear; and dependences may include treatment-confounder feedback and effect modification by time-varying confounders [Gill and Robins, 2001, VanderWeele and Vansteelandt, 2009].

For continuous treatments, existing nonparametric estimators for mediated response curves [Huber et al., 2020, Ghassami et al., 2021] use density estimation, which can be challenging as dimension increases. Existing machine learning estimators for time-varying dose response curves [Lewis and Syrgkanis, 2020] rely on restrictive linearity, Markov, and no-effect-modification assumptions, which imply additive effects of time-varying treatments.

For binary treatments, a rich literature provides abstract conditions for $n^{-1/2}$ semiparametric estimation, to which we relate our results in Supplement B; see e.g. [Scharfstein et al., 1999, van der Laan and Rubin, 2006, Zheng and van der Laan, 2011, van der Laan and Gruber, 2012, Tchetgen Tchetgen and Shpitser, 2012, Petersen et al., 2014, Molina et al., 2017, Luedtke et al., 2017, Rotnitzky et al., 2017, Chernozhukov et al., 2018, Farbmacher et al., 2020, Bodory et al., 2020, Singh, 2021b] and references therein. Still, estimators that preserve the full generality of identification for binary treatments are not widely used in empirical research [Vansteelandt and Joffe, 2014], perhaps due to the complexity of nuisance parameter estimation.

Unlike previous work that incorporates the RKHS into causal inference, we provide a framework for mediated and time-varying estimands. Existing work incorporates the RKHS into time-fixed causal inference. [Nie and Wager, 2021, Foster and Syrgkanis, 2019, Kennedy, 2020] propose methods based on orthogonal loss minimization for heterogeneous treatment effects, and [Wong and Chan, 2018, Zhao, 2019, Kallus, 2020, Hirshberg et al., 2019, Singh, 2021a] propose methods based on balancing weights for average treatment effects. [Muandet et al., 2017] propose counterfactual distributions for a binary treatment, while [Singh et al., 2020] propose dose responses and counterfactual distributions for a continuous

5

treatment. Whereas previous work studies the time-fixed setting, we study sequential settings and prove similarly strong results despite treatment-confounder feedback and effect modification by time-varying confounders.

Material in this draft appeared in a working paper at the non-archival 2020 NeurIPS Workshop on ML for Economic Policy. We divided the working paper into two projects: one paper on time-fixed settings [Singh et al., 2020] and this paper on sequential settings [Singh et al., 2021].

3 RKHS assumptions

We summarize RKHS notation, interpretation, and assumptions that we use in this paper. Let $k : \mathcal{W} \times \mathcal{W} \to \mathbb{R}$ be a function that is continuous, symmetric, and positive definite. We call k the kernel, and we call $\phi : w \mapsto k(w, \cdot)$ the feature map. The kernel is the inner product of features $k(w, w') = \langle \phi(w), \phi(w') \rangle_{\mathcal{H}}$, and we formally define the inner product below. The RKHS is the closure of the span of the features $\{\phi(w)\}_{w\in\mathcal{W}}$. As such, the features are interpretable as the dictionary of basis functions for the RKHS: for $f \in \mathcal{H}$, we have that $f(w) = \langle f, \phi(w) \rangle_{\mathcal{H}}$.

Kernel ridge regression uses the RKHS \mathcal{H} as the hypothesis space in an infinite dimensional optimization problem with a ridge penalty, and it has a well known closed form solution:

$$\hat{f} := \underset{f \in \mathcal{H}}{\operatorname{argmin}} \frac{1}{n} \sum_{i=1}^{n} \{Y_i - f(W_i)\}^2 + \lambda \|f\|_{\mathcal{H}}^2; \quad \hat{f}(w) = Y^\top (K_{WW} + n\lambda I)^{-1} K_{Ww}, \quad (1)$$

where $K_{WW} \in \mathbb{R}^{n \times n}$ is the kernel matrix with (i, j)th entry $k(W_i, W_j)$ and $K_{Ww} \in \mathbb{R}^n$ is the kernel vector with *i*th entry $k(W_i, w)$. To tune the ridge penalty hyperparameter λ , both generalized cross validation and leave one out cross validation have closed form solutions, and the former is asymptotically optimal [Li, 1986]. To analyze the bias and variance of kernel ridge regression, the statistical learning literature places assumptions on the smoothness of f_0 and effective dimension of \mathcal{H} . Both assumptions describe the kernel's spectrum, which we now define.

Denote by $\mathbb{L}^2_{\nu}(\mathcal{W})$ the space of square integrable functions with respect to the measure ν . Consider the convolution operator $L : \mathbb{L}^2_{\nu}(\mathcal{W}) \to \mathbb{L}^2_{\nu}(\mathcal{W}), f \mapsto \int k(\cdot, w) f(w) d\nu(w)$. By

the spectral theorem, we define its spectrum, where (η_j) are weakly decreasing eigenvalues and (φ_j) are orthonormal eigenfunctions that form a basis of $\mathbb{L}^2_{\nu}(\mathcal{W})$. The space \mathcal{H} is the subset of $\mathbb{L}^2_{\nu}(\mathcal{W})$ for which higher order terms in (φ_j) have a smaller contribution, subject to ν satisfying the conditions of Mercer's theorem [Steinwart and Scovel, 2012]. Under those conditions, $k(w, w') = \sum_{j=1}^{\infty} \eta_j \varphi_j(w) \varphi_j(w')$; (η_j) and (φ_j) describe the kernel's spectrum.

An analyst can place smoothness and effective dimension assumptions on the spectral properties of a statistical target f_0 estimated in the RKHS \mathcal{H} [Caponnetto and De Vito, 2007, Fischer and Steinwart, 2020]. These assumptions are formalized by parameters (b, c):

$$f_0 \in \mathcal{H}^c := \left(f = \sum_{j=1}^{\infty} f_j \varphi_j : \sum_{j=1}^{\infty} \frac{f_j^2}{\eta_j^c} < \infty \right) \subset \mathcal{H}, \quad c \in (1, 2]; \quad \eta_j \le Cj^{-b}, \quad b \ge 1.$$
(2)

The value c quantifies how well the leading terms in (φ_j) approximate f_0 ; a larger value of c corresponds to a smoother target f_0 . A larger value of b corresponds to a faster rate of spectral decay and therefore a lower effective dimension. Both (b, c) are joint assumptions on the kernel and data distribution. Correct specification implies $c \ge 1$ and a bounded kernel implies $b \ge 1$ [Fischer and Steinwart, 2020, Lemma 10]. Minimax optimal rates for regression are governed by (b, c) [Fischer and Steinwart, 2020, Li et al., 2022], with faster rates corresponding to higher values. In our analysis of causal estimands, we obtain nonparametric rates and semiparametric rate conditions that combine regression rates in terms of (b, c).

Spectral assumptions are easy to interpret in Sobolev spaces [Fischer and Steinwart, 2020]. Let $\mathcal{W} \subset \mathbb{R}^p$. Denote by \mathbb{H}_2^s the Sobolev space with s > p/2 square integrable derivatives, which can be generated by the Matèrn kernel. Suppose $\mathcal{H} = \mathbb{H}_2^s$ is chosen as the RKHS for estimation. If $f_0 \in \mathbb{H}_2^{s_0}$, then $c = s_0/s$; c quantifies the additional smoothness of f_0 relative to \mathcal{H} . In this Sobolev space, b = 2s/p > 1. The effective dimension is increasing in the original dimension p and decreasing in the degree of smoothness s. The minimax optimal regression rates are

$$n^{-\frac{1}{2}\frac{c}{c+1/b}} = n^{-\frac{s_0}{2s_0+p}} \text{ in } \mathbb{L}^2 \text{ norm}, \quad n^{-\frac{1}{2}\frac{c-1}{c+1/b}} = n^{-\frac{s_0-s}{2s_0+p}} \text{ in Sobolev norm}, \tag{3}$$

and both are achieved by kernel ridge regression with $\lambda = n^{-1/(c+1/b)} = n^{-2s/(2s_0+p)}$.

We place five types of assumptions in this paper, generalizing the standard RKHS learning theory assumptions from kernel ridge regression to mediated and time-varying causal inference: identification, RKHS regularity, original space regularity, smoothness, and effective dimension. We formally instantiate these assumptions for mediated responses in Section 4, time-varying responses in Section 5, and counterfactual distributions in Supplement C. We uncover a double spectral robustness in related semiparametric inferential theory in Supplement B: some kernels may have higher effective dimensions, as long as other kernels have lower effective dimensions.

4 Mediated response curves

4.1 Pearl's mediation formula

Mediation analysis decomposes the total effect of a treatment D on an outcome Y into the direct effect versus the indirect effect mediated via the mechanism M. The problem is sequential since D causes M and Y, then M also causes Y. We denote the counterfactual mediator $M^{(d)}$ given a hypothetical intervention on the treatment D = d. We denote the counterfactual outcome $Y^{(d,m)}$ given a hypothetical intervention on the treatment D = dand the mediator M = m.

Definition 1 (Pure mediated response curves [Robins and Greenland, 1992]). Suppose the treatment D is continuous. (i) The total response $\theta_0^{TE}(d, d') = E[Y^{\{d', M^{(d')}\}} - Y^{\{d, M^{(d)}\}}]$ is the total effect of a new treatment value d' compared to an old value d. (ii) The indirect response $\theta_0^{IE}(d, d') = E[Y^{\{d', M^{(d')}\}} - Y^{\{d', M^{(d)}\}}]$ is the component of the total response mediated by M. (iii) The direct response $\theta_0^{DE}(d, d') = E[Y^{\{d', M^{(d)}\}} - Y^{\{d, M^{(d)}\}}]$ is the component of the total response mediated by M. (iii) The direct response $\theta_0^{DE}(d, d') = E[Y^{\{d', M^{(d)}\}} - Y^{\{d, M^{(d)}\}}]$ is the component of the total response that is not mediated by M. (iv) The mediated response $\theta_0^{ME}(d, d') = E[Y^{\{d', M^{(d)}\}}]$ is the counterfactual mean outcome in the thought experiment that the treatment is set at a new value D = d' but the mediator M follows the distribution it would have followed if the treatment were set at its old value D = d. Likewise we define incremental response curves, e.g. $\theta_0^{ME, \nabla}(d, d') = E[\nabla_{d'}Y^{\{d', M^{(d)}\}}]$.

Remark 1 (Interventional mediated response curves). Definition 1 considers cross world counterfactuals that involve different treatment values for the potential outcomes and potential mediators [Robins and Greenland, 1992, Pearl, 2001, Imai et al., 2010]. An alternative paradigm instead considers interventional counterfactuals; see e.g. [Robins and Richardson, 2010,

Richardson and Robins, 2013, Robins et al., 2022] and references therein. The alternative view avoids defining potential mediators and instead supposes that the treatment can be decomposed into multiple separable components. Though these two paradigms define different mediated response curves, when they are identified, their identifying formulae coincide as Pearl's mediation formula, which we quote in Lemma 1 as the starting point for our analysis. As such, our estimation results apply to both important paradigms for mediation analysis.

 $\theta_0^{TE}(d, d')$ generalizes average total effects. The average total effect of a binary treatment is $E[Y^{\{1,M^{(1)}\}} - Y^{\{0,M^{(0)}\}}]$. For a continuous treatment, the vector $E[Y^{\{d,M^{(d)}\}}]$ may be infinite dimensional, which makes this problem fully nonparametric.

An analyst may wish to measure how much of the total effect is indirect: how much of the total effect would be achieved by simply intervening on the distribution of the mediator M? For example, in Section 6, we investigate the extent to which employment mediates the effect of job training on arrests. With a binary treatment, the indirect effect is $E[Y^{\{1,M^{(1)}\}} - Y^{\{1,M^{(0)}\}}]$. In the former term, the mediator follows the counterfactual distribution under the intervention D = 1, and in the latter, it follows the counterfactual distribution under the intervention D = 0.

The remaining component of the total effect is the direct effect: if the mediator were held at the original distribution corresponding to D = d, what would be the impact of the treatment D = d'? For example, in Section 6, we investigate the effect of job training on arrests holding employment at the original distribution. With a binary treatment, the direct effect is $E[Y^{\{1,M^{(0)}\}} - Y^{\{0,M^{(0)}\}}]$.

The final target parameter is $\theta_0^{ME}(d, d')$. It is useful because $\theta_0^{TE}(d, d')$, $\theta_0^{IE}(d, d')$, and $\theta_0^{DE}(d, d')$ can be expressed in terms of $\theta_0^{ME}(d, d')$. With a binary treatment, this quantity is a matrix in $\mathbb{R}^{2\times 2}$. With a continuous treatment, it is a surface over $\mathcal{D} \times \mathcal{D}$.

Proposition 1 (Convenient expressions). Mediated response curves can be expressed in terms of $\theta_0^{ME}(d, d')$: (i) $\theta_0^{TE}(d, d') = \theta_0^{DE}(d, d') + \theta_0^{IE}(d, d')$; (ii) $\theta_0^{IE}(d, d') = \theta_0^{ME}(d', d') - \theta_0^{ME}(d, d')$; (iii) $\theta_0^{DE}(d, d') = \theta_0^{ME}(d, d') - \theta_0^{ME}(d, d)$.

In seminal works, [Robins and Greenland, 1992, Pearl, 2001, Imai et al., 2010] state sufficient conditions under which the mediated response curves can be measured from the outcome Y, treatment D, mediator M, and covariates X, which we call selection on observables for mediation. We modestly extend the classic identification result from $\theta_0^{ME}(d, d')$ to its incremental version $\theta_0^{ME, \nabla}(d, d')$. Let $\gamma_0(d, m, x) = E(Y|D = d, M = m, X = x)$.

Lemma 1 (Pearl's mediation formula). Under selection on observables for mediation, (i) $\theta_0^{ME}(d, d') = \int \gamma_0(d', m, x) dP(m|d, x) dP(x)$ [Robins and Greenland, 1992, Pearl, 2001, Imai et al., 2010] and (ii) $\theta_0^{ME, \nabla}(d, d') = \int \nabla_{d'} \gamma_0(d', m, x) dP(m|d, x) dP(x)$.

See Supplement E for the identifying assumptions and proof of our extension. Proposition 1 identifies the other quantities in Definition 1. For subsequent analysis, it helps to define $\omega_0(d, d'; x) = \int \gamma_0(d', m, x) dP(m|d, x)$, so that $\theta_0^{ME}(d, d') = \int \omega_0(d, d'; x) dP(x)$.

Remark 2 (Pearl's mediation formula is unbounded over \mathbb{L}^2 when the treatment is continuous). Define the functional $F : \mathbb{L}^2 \to \mathbb{R}, \gamma \mapsto \int \gamma(d', m, x) dP(m|d, x) dP(x)$. When the treatment is continuous, F is generally unbounded, i.e. there does not exists some $C < \infty$ such that $F(\gamma) \leq C \|\gamma\|_{\mathbb{L}^2}$ for all $\gamma \in \mathbb{L}^2$ [van der Vaart, 1991, Newey, 1994]. This technical challenge is well documented in the causal inference literature; see [van der Laan et al., 2018] for references.

Remark 3 (Mediational g-formula). A rich literature defines mediated response curves in the context of time-varying treatments; see e.g. [VanderWeele and Tchetgen Tchetgen, 2017, Malinsky et al., 2019] and references therein. The mediational g-formula synthesizes Pearl's mediation formula in Lemma 1 and Robins' g-formula in Lemma 2. Our framework generalizes to these more complex causal functions, using the techniques in Supplement D.

4.2 Sequential kernel embedding

Lemma 1 makes precise how each mediated response curve is identified as a sequential integral of the form $\int \gamma_0(d', m, x) dQ$ for the distribution Q = P(m|d, x)P(x). Since xappears in $\gamma_0(d', m, x)$, P(m|d, x), and P(x), the sequential integral is coupled and therefore challenging to estimate. Our key insight is that, with the appropriate RKHS construction, the components $\gamma_0(d', m, x)$, P(m|d, x), and P(x) can be decoupled. Moreover, the sequential distribution Q can be encoded by a sequential kernel embedding, which appears to be an innovation. We use these techniques to reduce sequential causal inference into the combination of kernel ridge regressions, which then allows us to propose estimators with closed form solutions.

To begin, we construct the appropriate RKHS for γ_0 . In our construction, we define RKHSs for the treatment D, mediator M, and covariates X, then assume that the regression is an element of a certain composite space. To lighten notation, we will suppress subscripts when arguments are provided. We assume the regression γ_0 is an element of the RKHS \mathcal{H} with the kernel $k(d, m, x; d', m'; x') = k_{\mathcal{D}}(d, d')k_{\mathcal{M}}(m, m')k_{\mathcal{X}}(x, x')$. Formally, this choice of kernel corresponds to the tensor product: $\gamma_0 \in \mathcal{H} = \mathcal{H}_{\mathcal{D}} \otimes \mathcal{H}_{\mathcal{M}} \otimes \mathcal{H}_{\mathcal{X}}$, with the tensor product dictionary of basis functions $\phi(d) \otimes \phi(m) \otimes \phi(x)$. As such, $\gamma_0(d, m, x) = \langle \gamma_0, \phi(d) \otimes$ $\phi(m) \otimes \phi(x) \rangle_{\mathcal{H}}$ and $\|\phi(d) \otimes \phi(m) \otimes \phi(x)\|_{\mathcal{H}} = \|\phi(d)\|_{\mathcal{H}_{\mathcal{D}}} \|\phi(m)\|_{\mathcal{H}_{\mathcal{M}}} \|\phi(x)\|_{\mathcal{H}_{\mathcal{X}}}$. We place regularity conditions on this RKHS construction in order to prove our decoupling result. Anticipating Supplement C, we include conditions for an outcome RKHS in parentheses.

Assumption 1 (RKHS regularity conditions). Assume (i) $k_{\mathcal{D}}, k_{\mathcal{M}}, k_{\mathcal{X}}$ (and $k_{\mathcal{Y}}$) are continuous and bounded, i.e. $\sup_{d\in\mathcal{D}} \|\phi(d)\|_{\mathcal{H}_{\mathcal{D}}} \leq \kappa_d$, $\sup_{m\in\mathcal{M}} \|\phi(m)\|_{\mathcal{H}_{\mathcal{M}}} \leq \kappa_m$, $\sup_{x\in\mathcal{X}} \|\phi(x)\|_{\mathcal{H}_{\mathcal{X}}} \leq \kappa_x$ {and $\sup_{y\in\mathcal{Y}} \|\phi(y)\|_{\mathcal{H}_{\mathcal{Y}}} \leq \kappa_y$ }; (ii) $\phi(d), \phi(m), \phi(x)$ {and $\phi(y)$ } are measurable; (iii) $k_{\mathcal{M}}, k_{\mathcal{X}}$ (and $k_{\mathcal{Y}}$) are characteristic [Sriperumbudur et al., 2010]. For incremental responses, further assume $\mathcal{D} \subset \mathbb{R}$ is an open set and $\nabla_d \nabla_{d'} k_{\mathcal{D}}(d, d')$ exists and is continuous, hence $\sup_{d\in\mathcal{D}} \|\nabla_d \phi(d)\|_{\mathcal{H}} \leq \kappa'_d$.

Commonly used kernels are continuous and bounded. Measurability is a similarly weak condition. The characteristic property means that different distributions will have different embeddings in the RKHS. For example, the indicator kernel is characteristic over a discrete domain, while the exponentiated quadratic kernel is characteristic over a continuous domain.

Theorem 1 (Decoupling via sequential kernel embeddings). Suppose the conditions of Lemma 1 hold. Further suppose Assumption 1 holds and $\gamma_0 \in \mathcal{H}$. Then (i) $\omega_0(d, d'; x) = \langle \gamma_0, \phi(d') \otimes \mu_m(d, x) \otimes \phi(x) \rangle_{\mathcal{H}}$, (ii) $\theta_0^{ME}(d, d') = \langle \gamma_0, \phi(d') \otimes \mu_{m,x}(d) \rangle_{\mathcal{H}}$, and (iii) $\theta_0^{ME, \nabla}(d, d') = \langle \gamma_0, \nabla_{d'}\phi(d') \otimes \mu_{m,x}(d) \rangle_{\mathcal{H}}$, where $\mu_m(d, x) = \int \phi(m) dP(m|d, x)$ and $\mu_{m,x}(d) = \int \{\mu_m(d, x) \otimes \phi(x)\} dP(x)$.

sketch. Consider $\omega_0(d, d'; x) = \int \gamma_0(d', m, x) dP(m|d, x)$. We show $\omega_0(d, d'; x) = \int \langle \gamma_0, \phi(d') \otimes \phi(m) \otimes \phi(x) \rangle_{\mathcal{H}} dP(m|d, x) = \langle \gamma_0, \phi(d') \otimes \mu_m(d, x) \otimes \phi(x) \rangle_{\mathcal{H}}.$ Sequentially repeating this technique for $\theta_0^{ME}(d, d') = \int \omega_0(d, d'; x) dP(x)$,

$$\theta_0^{ME}(d,d') = \int \langle \gamma_0, \phi(d') \otimes \mu_m(d,x) \otimes \phi(x) \rangle_{\mathcal{H}} \mathrm{d}P(x) = \langle \gamma_0, \phi(d') \otimes \mu_{m,x}(d) \rangle_{\mathcal{H}}.$$

See Supplement F for the proof. The quantity $\mu_m(d,x) = \int \phi(m) dP(m|d,x)$ embeds the conditional distribution P(m|d,x) as an element of the RKHS $\mathcal{H}_{\mathcal{M}}$, which is a popular technique in the RKHS literature. It has the property that, for $f \in \mathcal{H}_{\mathcal{M}}$, $\langle f, \mu_m(d,x) \rangle_{\mathcal{H}_{\mathcal{M}}} = \int f(m) dP(m|d,x)$. The quantity $\mu_{m,x}(d)$ is a sequential kernel embedding that encodes the counterfactual distribution of the mediator M and covariates X when the treatment is D = d, and it appears to be an innovation. It has the property that, for $f \in \mathcal{H}_{\mathcal{M}} \otimes \mathcal{H}_{\mathcal{X}}$, $\langle f, \mu_{m,x}(d) \rangle_{\mathcal{H}_{\mathcal{M}} \otimes \mathcal{H}_{\mathcal{X}}} = \int f(m,x) dP(m|d,x) dP(x)$, implementing Pearl's mediation formula.

Remark 4 (Pearl's mediation formula is bounded over \mathcal{H} when the treatment is continuous). Define the functional $F : \mathcal{H} \to \mathbb{R}, \gamma \mapsto \int \gamma(d', m, x) dP(m|d, x) dP(x)$. Under Assumption 1, we show that F is bounded even when the treatment is continuous, i.e. there exists some $C < \infty$ such that $F(\gamma) \leq C ||\gamma||_{\mathcal{H}}$ for all $\gamma \in \mathcal{H}$. This observation generalizes the observation of [Singh et al., 2020] for time-fixed dose response curves. It follows immediately from the definition of the RKHS as the space of functions for which the functional $\gamma \mapsto \gamma(d', m, x)$ is bounded [Berlinet and Thomas-Agnan, 2004]. Boundedness of the functional is what guarantees the existence of the sequential kernel embeddings in Theorem 1.

Theorem 1 decouples $\gamma_0(d', m, x)$, P(m|d, x), and P(x), providing a blueprint for estimation that avoids density estimation and sequential integration. Our estimator will be $\hat{\theta}^{ME}(d, d') = \langle \hat{\gamma}, \phi(d') \otimes \hat{\mu}_{m,x}(d) \rangle_{\mathcal{H}} = \langle \hat{\gamma}, \phi(d') \otimes n^{-1} \sum_{i=1}^{n} \{ \hat{\mu}_m(d, X_i) \otimes \phi(X_i) \} \rangle_{\mathcal{H}}$. The estimator $\hat{\gamma}$ is a standard kernel ridge regression. The estimator $\hat{\mu}_m(d, x)$ is an appropriately generalized kernel ridge regression. We combine them by averaging and taking the product.

Algorithm 1 (Nonparametric estimation of mediated response curves). Denote the kernel matrices by K_{DD} , K_{MM} , $K_{XX} \in \mathbb{R}^{n \times n}$. Let \odot be the elementwise product. Mediated response curves have closed form solutions: (i) $\hat{\omega}(d, d'; x) = Y^{\top}(K_{DD} \odot K_{MM} \odot K_{XX} + n\lambda I)^{-1}[K_{Dd'} \odot \{K_{MM}(K_{DD} \odot K_{XX} + n\lambda_1 I)^{-1}(K_{Dd} \odot K_{Xx})\} \odot K_{Xx}]$ and (ii) $\hat{\theta}^{ME}(d, d') = n^{-1} \sum_{i=1}^{n} \hat{\omega}(d, d'; X_i)$, where (λ, λ_1) are ridge regression penalty parameters. For mediated

incremental response curve estimators, we replace $K_{Dd'}$ with $\nabla_{d'}K_{Dd'}$ where $(\nabla_{d'}K_{Dd'})_i = \nabla_{d'}k(D_i, d')$.

sketch. Consider $\omega_0(d, d'; x)$. Analogously to (1), the kernel ridge regression estimators of the regression γ_0 and the conditional kernel embedding $\mu_m(d, x)$ are

$$\hat{\gamma} = \underset{\gamma \in \mathcal{H}}{\operatorname{argmin}} \frac{1}{n} \sum_{i=1}^{n} [Y_i - \langle \gamma, \phi(D_i) \otimes \phi(M_i) \otimes \phi(X_i) \rangle_{\mathcal{H}}]^2 + \lambda \|\gamma\|_{\mathcal{H}}^2,$$

$$\hat{E} = \underset{E \in \mathcal{L}_2(\mathcal{H}_{\mathcal{M}}, \mathcal{H}_{\mathcal{D}} \otimes \mathcal{H}_{\mathcal{X}})}{\operatorname{argmin}} \frac{1}{n} \sum_{i=1}^{n} [\phi(M_i) - E^* \{\phi(D_i) \otimes \phi(X_i)\}]^2 + \lambda_1 \|E\|_{\mathcal{L}_2(\mathcal{H}_{\mathcal{M}}, \mathcal{H}_{\mathcal{D}} \otimes \mathcal{H}_{\mathcal{X}})}^2,$$

where $\hat{\mu}_m(d, x) = \hat{E}^* \{ \phi(d) \otimes \phi(x) \}$ and E^* is the adjoint of E. The closed forms are

$$\hat{\gamma}(d',\cdot,x) = Y^{\top}(K_{DD} \odot K_{MM} \odot K_{XX} + n\lambda I)^{-1}(K_{Dd'} \odot K_{M} \odot K_{Xx})$$
$$[\hat{\mu}_m(d,x)](\cdot) = K_{\cdot M}(K_{DD} \odot K_{XX} + n\lambda_1 I)^{-1}(K_{Dd} \odot K_{Xx}).$$

To arrive at the main result, match the empty arguments (\cdot) of the kernel ridge regressions.

We derive this algorithm in Supplement F. We give theoretical values for (λ, λ_1) that optimally balance bias and variance in Theorem 2 below. Supplement I gives practical tuning procedures with closed form solutions to empirically balance bias and variance, one of which is asymptotically optimal. We formally define the operator space $\mathcal{L}_2(\mathcal{H}_M, \mathcal{H}_D \otimes \mathcal{H}_X)$ below.

4.3 Uniform consistency with finite sample rates

Towards a guarantee of uniform consistency, we place regularity conditions on the original spaces. Anticipating Supplement C, we include conditions for the outcome in parentheses.

Assumption 2 (Original space regularity conditions). Assume (i) \mathcal{D} , \mathcal{M} , \mathcal{X} (and \mathcal{Y}) are Polish spaces; (ii) $\mathcal{Y} \subset \mathbb{R}$ and $|Y| \leq C$ almost surely.

A Polish space is a separable and completely metrizable topological space. Random variables supported in a Polish space may be discrete or continuous and even texts, graphs, or images. Boundedness of the outcome Y can be relaxed. Next, we place assumptions on the smoothness of the regression γ_0 and the effective dimension of \mathcal{H} the sense of (2).

Assumption 3 (Smoothness and effective dimension of the regression). Assume $\gamma_0 \in \mathcal{H}^c$ with $c \in (1, 2]$, and $\eta_j(\mathcal{H}) \leq C j^{-b}$ with $b \geq 1$.

See Supplement G for alternative ways of writing and interpreting Assumption 3 in the tensor product space \mathcal{H} . We place similar conditions on the conditional kernel embedding $\mu_m(d, x)$, which is a generalized regression. We articulate this assumption abstractly for the conditional kernel embedding $\mu_a(b) = \int \phi(a) dP(a|b)$ where $a \in \mathcal{A}_{\ell}$ and $b \in \mathcal{B}_{\ell}$. As such, all one has to do is specify \mathcal{A}_{ℓ} and \mathcal{B}_{ℓ} to specialize the assumption. For $\mu_m(d, x)$, $\mathcal{A}_1 = \mathcal{M}$ and $\mathcal{B}_1 = \mathcal{D} \times \mathcal{X}$. We parametrize the effective dimension and smoothness of $\mu_a(b)$ by (b_{ℓ}, c_{ℓ}) .

Formally, define the conditional expectation operator $E_{\ell} : \mathcal{H}_{\mathcal{A}_{\ell}} \to \mathcal{H}_{\mathcal{B}_{\ell}}, f(\cdot) \mapsto E\{f(A_{\ell})|B_{\ell} = \cdot\}$. By construction, E_{ℓ} encodes the same information as $\mu_a(b)$ since

$$\mu_a(b) = \int \phi(a) \mathrm{d}P(a|b) = [E_\ell\{\phi(\cdot)\}](b) = [E_\ell^*\{\phi(b)\}](\cdot), \quad a \in \mathcal{A}_\ell, \quad b \in \mathcal{B}_\ell,$$

where E_{ℓ}^* is the adjoint of E_{ℓ} . We denote the space of Hilbert–Schmidt operators between $\mathcal{H}_{\mathcal{A}_{\ell}}$ and $\mathcal{H}_{\mathcal{B}_{\ell}}$ by $\mathcal{L}_2(\mathcal{H}_{\mathcal{A}_{\ell}}, \mathcal{H}_{\mathcal{B}_{\ell}})$. Here, $\mathcal{L}_2(\mathcal{H}_{\mathcal{A}_{\ell}}, \mathcal{H}_{\mathcal{B}_{\ell}})$ is an RKHS in its own right, for which we place smoothness and effective dimension assumptions in the sense of (2). See [Grünewälder et al., 2013, Appendix B] and [Singh et al., 2019, Appendix A.3] for details.

Assumption 4 (Smoothness and effective dimension of a conditional kernel embedding). Assume $E_{\ell} \in \mathcal{L}_2(\mathcal{H}_{\mathcal{A}_{\ell}}, \mathcal{H}^{c_{\ell}}_{\mathcal{B}_{\ell}})$ with $c_{\ell} \in (1, 2]$, and $\eta_j(\mathcal{H}_{\mathcal{B}_{\ell}}) \leq Cj^{-b_{\ell}}$ with $b_{\ell} \geq 1$.

Just as we place approximation assumptions for γ_0 in terms of \mathcal{H} , which provides the features onto which we project Y, we place approximation assumptions for E_{ℓ} in terms of $\mathcal{H}_{\mathcal{B}_{\ell}}$, which provides the features $\phi(B_{\ell})$ onto which we project $\phi(A_{\ell})$. Under these conditions, we arrive at our first main theoretical guarantee.

Theorem 2 (Uniform consistency of mediated response curves). Suppose the conditions of Theorem 1 hold, as well as Assumptions 2, 3, and 4 with $\mathcal{A}_1 = \mathcal{M}$ and $\mathcal{B}_1 = \mathcal{D} \times \mathcal{X}$. Set $(\lambda, \lambda_1) = \{n^{-1/(c+1/b)}, n^{-1/(c_1+1/b_1)}\}$, which is rate optimal regularization. Then $\|\hat{\theta}^{ME} - \theta_0^{ME}\|_{\infty} = O_p \left[n^{-(c-1)/\{2(c+1/b)\}} + n^{-(c_1-1)/\{2(c_1+1/b_1)\}}\right]$ and $\|\hat{\theta}^{ME,\nabla} - \theta_0^{ME,\nabla}\|_{\infty} = O_p \left[n^{-(c-1)/\{2(c+1/b)\}} + n^{-(c_1-1)/\{2(c_1+1/b_1)\}}\right]$.

See Supplement G for the proof. By Proposition 1, the quantities in Definition 1 are uniformly consistent with the same rate, which combines optimal rates for standard [Fischer and Steinwart, 2020, Theorem 2] and generalized [Li et al., 2022, Theorem 3] kernel ridge regression in RKHS norm. Supplement G gives the exact finite sample rate and the explicit specialization of Assumption 4. The rate is at best $n^{-1/4}$ when $(c, c_1) = 2$ and $(b, b_1) \rightarrow \infty$, i.e. when (γ_0, μ_m) are very smooth with finite effective dimensions. The rates reflect the challenge of a sup norm guarantee, which is much stronger than an \mathbb{L}^2 norm guarantee and is useful for policymakers who may be concerned about each treatment value. See (3) to specialize these rates for Sobolev spaces.

5 Time-varying response curves

5.1 Robins' g-formula

So far we have considered the effect of a single treatment D. Next, we consider the effect of a sequence of time-varying treatments $D_{1:T} = d_{1:T}$ on the counterfactual outcome $Y^{(d_{1:T})}$. If the sequence of treatment values $d_{1:T}$ is observed in the data, this problem may be called on-policy planning; if not, it may be called off-policy planning.

Definition 2 (Time-varying dose response curves [Robins, 1986]). Suppose the treatments $D_{1:T}$ are continuous. (i) The time-varying response $\theta_0^{GF}(d_{1:T}) = E\{Y^{(d_{1:T})}\}$ is the counterfactual mean outcome given the interventions $D_{1:T} = d_{1:T}$ for the entire population. (ii) With distribution shift, $\theta_0^{DS}(d_{1:T}, \tilde{P}) = E_{\tilde{P}}\{Y^{(d_{1:T})}\}$ is the counterfactual mean outcome given the interventions $D_{1:T} = d_{1:T}$ for the entire population. (ii) With distribution shift, $\theta_0^{DS}(d_{1:T}, \tilde{P}) = E_{\tilde{P}}\{Y^{(d_{1:T})}\}$ is the counterfactual mean outcome given the interventions $D_{1:T} = d_{1:T}$ for an alternative population with the data distribution \tilde{P} . Likewise we define incremental response curves, e.g. $\theta_0^{GF,\nabla}(d_{1:T}) = E\{\nabla_{d_T}Y^{(d_{1:T})}\}$.

Remark 5 (Randomized dynamic policies). For clarity, we focus on the deterministic, static counterfactual policy $d_{1:T}$. It is deterministic in that it is nonrandom. It is static in that it does not depend on the observed sequence of covariates $X_{1:T}$. The time-varying treatment effect literature extends to policies that may be randomized and dynamic [Robins, 1986]. Our approach may extend to randomized and dynamic policies with additional notation; see Remark 7.

Whereas much of the semiparametric literature restricts d_t to be discrete, we allow d_t to be continuous and consider a nonparametric approach to time-varying response curves [Gill and Robins, 2001]. For example, in Section 6, we estimate the effect of d_1 class hours in year one, and d_2 class hours in year two, on counterfactual employment, with treatmentconfounder feedback. In the spirit of off-policy planning, we consider a distribution shift from P to \tilde{P} .

In seminal work, [Robins, 1986] states sufficient conditions under which time-varying responses can be measured from the outcome Y, treatments $D_{1:T}$, and covariates $X_{1:T}$. We refer to this collection of conditions as sequential selection on observables. We modestly extend the classic identification result by considering incremental responses.

Lemma 2 (Robins' g-formula). Under sequential selection on observables and a distribution shift condition, $\theta_0^{GF}(d_{1:T}) = \int \gamma_0(d_{1:T}, x_{1:T}) dP(x_1) \prod_{t=2}^T dP\{x_t | d_{1:(t-1)}, x_{1:(t-1)}\}$ [Robins, 1986, Gill and Robins, 2001] and $\theta_0^{DS}(d_{1:T}, \tilde{P}) = \int \gamma_0(d_{1:T}, x_{1:T}) d\tilde{P}(x_1) \prod_{t=2}^T d\tilde{P}\{x_t | d_{1:(t-1)}, x_{1:(t-1)}\}$ [Pearl and Bareinboim, 2014]. For incremental response curves, we replace $\gamma_0(d_{1:T}, x_{1:T})$ with $\nabla_{d_T} \gamma_0(d_{1:T}, x_{1:T})$.

See Supplement E for the identifying assumptions and proof of our extension. We consider a fully nonparametric g-formula with possibly continuous treatments that allows for distribution shift. Lemma 2 handles auxiliary Markov restrictions as special cases, e.g. if covariates follow a Markov process, then θ_0^{GF} simplifies by setting $P\{x_t|d_{1:(t-1)}, x_{1:(t-1)}\} = P(x_t|d_{t-1}, x_{t-1}).$

Remark 6 (Robins' g-formula is unbounded over \mathbb{L}^2 when the treatments are continuous). Define the functional $F : \mathbb{L}^2 \to \mathbb{R}, \gamma \mapsto \int \gamma(d_{1:T}, x_{1:T}) dP(x_1) \prod_{t=2}^T dP\{x_t | d_{1:(t-1)}, x_{1:(t-1)}\}$. When the treatments are continuous, F is generally unbounded in the sense of Remark 2 [van der Vaart, 1991, Newey, 1994, van der Laan et al., 2018].

Remark 7 (Randomized dynamic policies). To accommodate randomized dynamic policies, the product in Lemma 2 will include factors for the conditional distributions of treatments. Specifically, the integral will replace d_t with $g_t : \{d_{1:(t-1)}, x_{1:t}\} \mapsto G\{d_t | d_{1:(t-1)}, x_{1:t}\}$ where G is the distribution induced by the randomized dynamic policy (g_t) .

5.2 Sequential kernel embedding

Similar to Lemma 1, Lemma 2 identifies each time-varying response as a sequential integral of the form $\int \gamma_0(d_{1:T}, x_{1:T}) dQ$ for the distribution $Q = P(x_1) \prod_{t=2}^T P\{x_t | d_{1:(t-1)}, x_{1:(t-1)}\}$

or $Q = \tilde{P}(x_1) \prod_{t=2}^T \tilde{P}\{x_t | d_{1:(t-1)}, x_{1:(t-1)}\}$. As before, components of the sequential integral are coupled and therefore challenging to estimate, since x_1 appears in $\gamma_0(d_{1:T}, x_{1:T})$, $P\{x_t | d_{1:(t-1)}, x_{1:(t-1)}\}$, and $P(x_1)$. As in Section 4, our key insight is to construct an appropriate RKHS to decouple these components, then to encode Q by a sequential kernel embedding. With these techniques, we again reduce sequential causal inference into the combination of kernel ridge regressions. For clarity, we present the algorithm with T = 2, and we define $\omega_0(d_1, d_2; x_1) = \int \gamma_0(d_1, d_2, x_1, x_2) dP(x_2 | d_1, x_1)$ so that $\theta_0^{GF}(d_1, d_2) = \int \omega_0(d_1, d_2; x_1) dP(x_1)$. We consider T > 2 in Supplement D, which also showcases the role of Markov assumptions and demonstrates the connection to [Bang and Robins, 2005].

To construct the RKHS for γ_0 , we define RKHSs for each treatment D_t and each covariate X_t . Using identical notation as Section 4, we assume the regression γ_0 is an element of the RKHS \mathcal{H} with the kernel $k(d_1, d_2, x_1, x_2; d'_1, d'_2, x'_1, x'_2) = k_{\mathcal{D}}(d_1, d'_1)k_{\mathcal{D}}(d_2, d'_2)k_{\mathcal{X}}(x_1, x'_1)k_{\mathcal{X}}(x_2, x'_2)$, i.e. $\gamma_0 \in \mathcal{H} = \mathcal{H}_{\mathcal{D}} \otimes \mathcal{H}_{\mathcal{X}} \otimes \mathcal{H}_{\mathcal{X}}$. As such, $\gamma_0(d_1, d_2, x_1, x_2) = \langle \gamma_0, \phi(d_1) \otimes \phi(d_2) \otimes \phi(x_1) \otimes \phi(x_2) \rangle_{\mathcal{H}}$ and $\|\phi(d_1) \otimes \phi(d_2) \otimes \phi(x_1) \otimes \phi(x_2)\|_{\mathcal{H}} = \|\phi(d_1)\|_{\mathcal{H}_{\mathcal{D}}} \|\phi(d_2)\|_{\mathcal{H}_{\mathcal{D}}} \|\phi(x_1)\|_{\mathcal{H}_{\mathcal{X}}} \|\phi(x_2)\|_{\mathcal{H}_{\mathcal{X}}}$. Under regularity conditions on this RKHS construction, we prove an analogous decoupling result.

Theorem 3 (Decoupling via sequential kernel embeddings). Suppose the conditions of Lemma 2 hold. Further suppose Assumption 1 holds and $\gamma_0 \in \mathcal{H}$. Then (i) $\omega_0(d_1, d_2; x_1) = \langle \gamma_0, \phi(d_1) \otimes \phi(d_2) \otimes \phi(x_1) \otimes \mu_{x_2}(d_1, x_1) \rangle_{\mathcal{H}}$; (ii) $\theta_0^{GF}(d_1, d_2) = \langle \gamma_0, \phi(d_1) \otimes \phi(d_2) \otimes \mu_{x_1, x_2}(d_1) \rangle_{\mathcal{H}}$ where $\mu_{x_2}(d_1, x_1) = \int \phi(x_2) dP(x_2 | d_1, x_1)$ and $\mu_{x_1, x_2}(d_1) = \int \{\phi(x_1) \otimes \mu_{x_2}(d_1, x_1)\} dP(x_1)$; (iii) $\theta_0^{DS}(d_1, d_2; \tilde{P}) = \langle \gamma_0, \phi(d_1) \otimes \phi(d_2) \otimes \nu_{x_1, x_2}(d_1) \rangle_{\mathcal{H}}$ where $\nu_{x_2}(d_1, x_1) = \int \phi(x_2) d\tilde{P}(x_2 | d_1, x_1)$ and $\nu_{x_1, x_2}(d_1) = \int \{\phi(x_1) \otimes \nu_{x_2}(d_1, x_1)\} d\tilde{P}(x_1)$. For incremental responses, we replace $\phi(d_2)$ with $\nabla_{d_2}\phi(d_2)$.

See Supplement F for the proof. In θ_0^{GF} , $\mu_{x_2}(d_1, x_1) = \int \phi(x_2) dP(x_2|d_1, x_1)$ is the conditional kernel embedding of $P(x_2|d_1, x_1)$, and it satisfies $\langle f, \mu_{x_2}(d_1, x_1) \rangle_{\mathcal{H}_{\mathcal{X}}} = \int f(x_2) dP(x_2|d_1, x_1)$. Here, $\mu_{x_1,x_2}(d_1)$ is a sequential kernel embedding that encodes the counterfactual distribution of the covariates (X_1, X_2) when the initial treatment is $D_1 = d_1$. It satisfies $\langle f, \mu_{x_1,x_2}(d_1) \rangle_{\mathcal{H}_{\mathcal{X}} \otimes \mathcal{H}_{\mathcal{X}}} = \int f(x_1, x_2) dP(x_2|d_1, x_1) dP(x_1)$, implementing Robins' g-formula.

Remark 8 (Robins' g-formula is bounded over \mathcal{H} when the treatments are continuous). Define the functional $F : \mathcal{H} \to \mathbb{R}, \gamma \mapsto \int \gamma(d_{1:T}, x_{1:T}) dP(x_1) \prod_{t=2}^T dP\{x_t | d_{1:(t-1)}, x_{1:(t-1)}\}.$ Similar to Remark 4, when the treatments are continuous and when Assumption 1 holds, we show that F is bounded by appealing to the definition of the RKHS. Boundedness of F guarantees the existence of the sequential kernel embeddings in Theorem 3.

As before, this decoupling is a blueprint for estimation. For example, our estimator will be $\hat{\theta}^{GF}(d_1, d_2) = \langle \hat{\gamma}, \phi(d_1) \otimes \phi(d_2) \otimes \hat{\mu}_{x_1, x_2}(d_1) \rangle_{\mathcal{H}} = \langle \hat{\gamma}, \phi(d_1) \otimes \phi(d_2) \otimes n^{-1} \sum_{i=1}^n \{\phi(X_{1i}) \otimes \hat{\mu}_{x_2}(d_1, X_{1i})\} \rangle_{\mathcal{H}}$. Here, $\hat{\gamma}$ is a kernel ridge regression, $\hat{\mu}_{x_2}(d_1, x_1)$ is a generalized kernel ridge regression, and we combine them by averaging and taking the product.

Algorithm 2 (Nonparametric estimation of time-varying response curves). Denote the kernel matrices $K_{D_1D_1}$, $K_{D_2D_2}$, $K_{X_1X_1}$, $K_{X_2X_2} \in \mathbb{R}^{n \times n}$ calculated from the population P. Denote the kernel matrices $K_{\tilde{D}_1\tilde{D}_1}$, $K_{\tilde{D}_2\tilde{D}_2}$, $K_{\tilde{X}_1\tilde{X}_1}$, $K_{\tilde{X}_2\tilde{X}_2} \in \mathbb{R}^{\tilde{n} \times \tilde{n}}$ calculated from the population \tilde{P} . Let \odot be the elementwise product. Time-varying dose response curves have closed form solutions:

1.
$$\hat{\omega}(d_1, d_2; x_1) = Y^{\top} (K_{D_1 D_1} \odot K_{D_2 D_2} \odot K_{X_1 X_1} \odot K_{X_2 X_2} + n\lambda I)^{-1} [K_{D_1 d_1} \odot K_{D_2 d_2} \odot K_{X_1 x_1} \odot \{K_{X_2 X_2} (K_{D_1 D_1} \odot K_{X_1 X_1} + n\lambda_4 I)^{-1} (K_{D_1 d_1} \odot K_{X_1 x_1})\}];$$

2.
$$\hat{\theta}^{GF}(d_1, d_2) = n^{-1} \sum_{i=1}^n \hat{\omega}(d_1, d_2; X_{1i})$$

3.
$$\hat{\theta}^{DS}(d_1, d_2; \tilde{P}) = \tilde{n}^{-1} \sum_{i=1}^{\tilde{n}} Y^{\top} (K_{D_1 D_1} \odot K_{D_2 D_2} \odot K_{X_1 X_1} \odot K_{X_2 X_2} + n\lambda I)^{-1} [K_{D_1 d_1} \odot K_{D_2 d_2} \odot K_{X_1 \tilde{x}_{1i}} \odot \{K_{X_2 \tilde{X}_2} (K_{\tilde{D}_1 \tilde{D}_1} \odot K_{\tilde{X}_1 \tilde{X}_1} + \tilde{n}\lambda_5 I)^{-1} (K_{\tilde{D}_1 d_1} \odot K_{\tilde{X}_1 \tilde{x}_{1i}})\}],$$

where $(\lambda, \lambda_4, \lambda_5)$ are ridge regression penalty parameters. For incremental responses, we replace $K_{D_2d_2}$ with $\nabla_{d_2}K_{D_2d_2}$ where $(\nabla_{d_2}K_{D_2d_2})_i = \nabla_{d_2}k(D_{2i}, d_2)$.

We derive these algorithms in Supplement F. We give theoretical values for $(\lambda, \lambda_4, \lambda_5)$ that optimally balance bias and variance in Theorem 4 below. Supplement I gives practical tuning procedures with closed form solutions to empirically balance bias and variance, one of which is asymptotically optimal. Note that $\hat{\theta}^{DS}$ requires observations of the treatments and covariates from the alternative population \tilde{P} .

5.3 Uniform consistency with finite sample rates

Towards a guarantee of uniform consistency, we place regularity conditions on the RKHSs and original spaces via Assumptions 1 and 2. We also assume the regression γ_0 is smooth and quantify the effective dimension of \mathcal{H} via Assumption 3. For the conditional kernel embeddings $\mu_{x_2}(d_1, x_1)$ and $\nu_{x_2}(d_1, x_1)$, we place further smoothness and effective dimension conditions via Assumption 4. With these assumptions, we arrive at our next main result.

Theorem 4 (Uniform consistency of time-varying response curves). Suppose the conditions of Theorem 3 hold, as well as Assumptions 2 and 3. Set $(\lambda, \lambda_4, \lambda_5) = \{n^{-1/(c+1/b)}, n^{-1/(c_4+1/b_4)}, \tilde{n}^{-1/(c_5+1/b_5)}\}$, which is rate optimal regularization. (i) If in addition Assumption 4 holds with $\mathcal{A}_4 = \mathcal{X}$ and $\mathcal{B}_4 = \mathcal{D} \times \mathcal{X}$, then $\|\hat{\theta}^{GF} - \theta_0^{GF}\|_{\infty} = O_p \left[n^{-(c-1)/\{2(c+1/b)\}} + n^{-(c_4-1)/\{2(c_4+1/b_4)\}}\right]$. (ii) If in addition Assumption 4 holds with $\mathcal{A}_5 = \mathcal{X}$ and $\mathcal{B}_5 = \mathcal{D} \times \mathcal{X}$, then $\|\hat{\theta}^{DS} - \theta_0^{DS}\|_{\infty} = O_p \left[n^{-(c-1)/\{2(c+1/b)\}} + \tilde{n}^{-(c_5-1)/\{2(c_5+1/b_5)\}}\right]$. Likewise for incremental responses, e.g. $\|\hat{\theta}^{GF,\nabla} - \theta_0^{GF,\nabla}\|_{\infty} = O_p \left[n^{-(c-1)/\{2(c+1/b)\}} + n^{-(c_4-1)/\{2(c_4+1/b_4)\}}\right]$.

See Supplement G for the proof, exact finite sample rates, and explicit specializations of Assumption 4. As before, these rates are at best $n^{-1/4}$ when $(c, c_4, c_5) = 2$ and $(b, b_4, b_5) \rightarrow \infty$. See (3) for the Sobolev special case.

6 Simulations and application

6.1 Simulations

We evaluate our estimators on various nonparametric designs. For each nonparametric design and sample size, we implement 100 simulations and calculate mean square error (MSE) with respect to the true causal function. Figure 1 visualizes results, where a lower MSE is desirable. See Supplement J for the data generating processes and implementation details.

The mediated response design [Huber et al., 2020] involves learning the nonlinear causal function $\theta_0^{ME}(d, d') = 0.3d' + 0.09d + 0.15dd' + 0.25(d')^3$. A single observation is a tuple (Y, D, M, X) for the outcome, treatment, mediator, and covariates where $Y, D, M, X \in \mathbb{R}$. In addition to our estimator (RKHS, white), we implement the estimator of [Huber et al., 2020] (IPW, checkered gray), which involves Nadaraya–Watson density estimation en route to generalized inverse propensity weighting. By the Wilcoxon rank sum test, RKHS significantly outperforms IPW at all sample sizes, with p values below 10^{-3} .

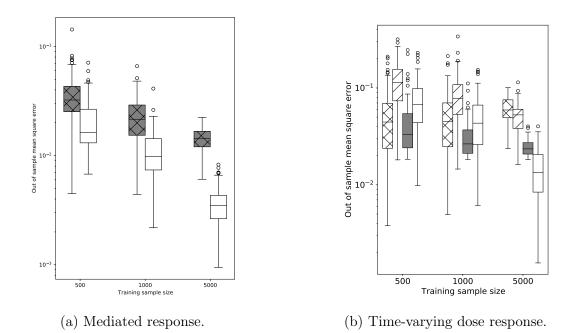


Figure 1: Nonparametric response simulations. For the mediated response, we implement two estimators: [Huber et al., 2020] (IPW, checkered gray) and our own (RKHS, white). For the time-varying dose response, we implement four estimators. From left to right, these are [Singh et al., 2020] {RKHS(ATE), checkered white}, [Singh et al., 2020] {RKHS(CATE), lined white}, [Lewis and Syrgkanis, 2020] (SNMM, gray), and our own {RKHS(GF), white}.

Next, we propose a time-varying dose response design, extending the dose response design of [Colangelo and Lee, 2020]. The nonlinear causal function is $\theta_0^{GF}(d_1, d_2) = 0.6d_1 + 0.5d_1^2 + 1.2d_2 + d_2^2$. A single observation is a tuple $(Y, D_{1:2}, X_{1:2})$ for the outcome, treatments, and covariates where $Y, D_t \in \mathbb{R}$ and $X_t \in \mathbb{R}^{100}$. We also consider low and moderate dimensional settings in Supplement J. Our machine learning approach for time-varying response curves allows for nonlinearity, dependence over time, and effect modification, which appears to be new.

To illustrate why treatment-confounder feedback and effect modification matter, we compare $\hat{\theta}^{GF}(d_1, d_2)$ {RKHS(GF), white} with estimators that ignore these complexities to various degrees. Using the dose response estimator of [Singh et al., 2020] {RKHS(ATE), checkered white}, we take D_2 to be the treatment and misclassify D_1 as a covariate. Using the heterogeneous response estimator of [Singh et al., 2020] {RKHS(CATE), lined white}, we take D_2 to be the treatment and misclassify D_1 as the subcovariate with meaningful heterogeneity. We also implement the estimator of [Lewis and Syrgkanis, 2020] (SNMM, gray), which is a machine learning approach with linearity, Markov, and no-effect-modification assumptions that do not hold. By the the Wilcoxon rank sum test, RKHS(GF) significantly outperforms the alternatives at n = 5000 with p value below 10^{-3} . The ability of RKHS(GF) to capture treatment-confounder feedback, and effect modification by time-varying confounders, helps when the sample size is large enough.

6.2 Application: US Job Corps

We estimate the mediated and time-varying responses of the Job Corps, the largest job training program for disadvantaged youth in the US. The Job Corps serves about 50,000 participants annually, and it is free for individuals who meet low income requirements. Access to the program was randomized from November 1994 to February 1996; see [Schochet et al., 2008] for details. Though access to the program was randomized, individuals could decide whether to participate and for how many hours over multiple years. We assume that, conditional on the observed covariates, those decisions were as good as random in the sense formalized in Supplement E.

First, we consider employment to be a possible mechanism through which class hours affect arrests, under the identifying assumptions of [Flores et al., 2012, Huber et al., 2020]. The covariates $X \in \mathbb{R}^{40}$ are measured at baseline; the treatment $D \in \mathbb{R}$ is total hours spent in academic or vocational classes in the first year after randomization; the mediator $M \in \mathbb{R}$ is the proportion of weeks employed in the second year after randomization; and the outcome $Y \in \mathbb{R}$ is the number of times an individual is arrested by police in the fourth year after randomization. We use the same covariates $X \in \mathbb{R}^{40}$ and sample as [Colangelo and Lee, 2020], with n = 2,913 observations. In Figure 2, $\theta_0^{TE}(d, d'), \theta_0^{DE}(d, d')$, and $\theta_0^{IE}(d, d')$ are the total, direct, and indirect responses, respectively, of d' class hours relative to d class hours on arrests. In particular, $\theta_0^{IE}(d, d')$ estimates the extent to which the response is mediated by the mechanism of employment.

At best, the total response of receiving 1,600 class hours (40 weeks) versus 480 class hours (12 weeks) may be a reduction of about 0.1 arrests. The direct response estimate, of class hours on arrests, mirrors the total response estimate. Our indirect response estimate

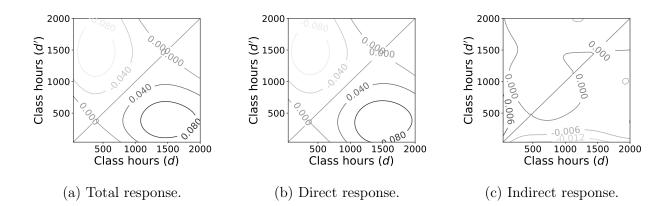


Figure 2: Effect of job training on arrests. We implement our estimators for total, direct, and indirect response curves (RKHS, solid).

of class hours on arrests, as mediated through employment, is essentially zero. Our results extend the findings of [Huber et al., 2020], allowing both (d, d') to vary. It appears that the effect of class hours on arrests is direct; there may be benefits of the training program that are not explained by employment alone. These benefits, however, may require many class hours. Supplement K provides implementation details and verifies that our results are robust to the sample choice.

Next, we evaluate the time-varying response of job training on employment. Here, $X_1 \in \mathbb{R}^{65}$ are covariates at baseline; $D_1 \in \mathbb{R}$ is the total class hours in the first year; $X_2 \in \mathbb{R}^{30}$ are covariates observed at the end of the first year; $D_2 \in \mathbb{R}$ is the total class hours in the second year; and $Y \in \mathbb{R}$ is the proportion of weeks employed in the fourth year. The covariates and the sample of n = 3,141 observations we use are similar to [Colangelo and Lee, 2020]. The time-varying response $\theta_0^{GF}(d_1, d_2)$ is the counterfactual mean employment given d_1 class hours in year one and d_2 class hours in year two; $\theta_0^{GF,\nabla}(d_1, d_2)$ is the increment of counterfactual mean employment given d_1 class hours in year two. Figure 3 visualizes the time-varying response estimate and its derivative with respect to the second dose.

The effect of training on employment appears to be positive when the duration of training is relatively brief. At best, the response to receiving job training appears to be 64% employment, compared to receiving no class hours at all which gives 56% employment. The maximum response is achieved by 480–1280 class hours (12–32 weeks) in year one and 0–480 (0–12 weeks) in year two. There is another local maximum of counterfactual employment

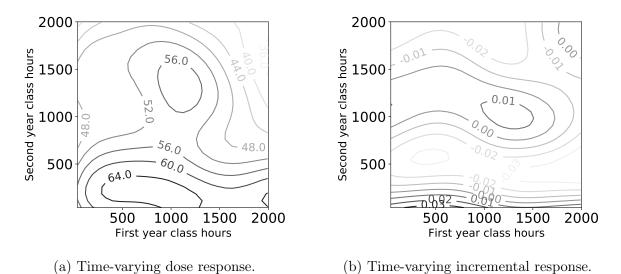


Figure 3: Effect of job training on employment. We implement our estimators for time-

Figure 3: Effect of job training on employment. We implement our estimators for timevarying dose and incremental response curves {RKHS(GF), solid}.

achieved by 1200 class hours (30 weeks) in both years. Class hours in year one and year two may be complementary at low levels, as visualized by the incremental response. The large plateau in counterfactual employment suggests that a successful yet cost effective policy may be 480 class hours (12 weeks) in the first year and an optional, brief follow up in the second year. Supplement K provides implementation details and verifies that our results are robust to the sample choice.

In summary, under standard identifying assumptions, we find that the US Job Corps may provide two distinct benefits: reducing arrests and increasing employment, under different durations of class hours. Many class hours in the first year may directly decrease arrests in the fourth year; 1,600 class hours (40 weeks) may cause a reduction of about 0.1 arrests. Meanwhile, few class hours in the first and second years may significantly increase employment in the fourth year; 480 class hours (12 weeks) in both years may cause an 8% increase in employment.

7 Discussion

Previous methods using kernels for continuous treatments [Singh et al., 2020] do not handle treatment-confounder feedback, and therefore cannot analyze the later rounds of Job Corps surveys. We propose the sequential kernel embedding to do so. Whereas survey data for mediation analysis were previously available [Huber et al., 2020], we clean additional survey data for time-varying analysis from raw files [Schochet et al., 2008, Section III.A]. By providing clean data, we enable empirical analysis of the later rounds of Job Corps surveys, where class hours in different years may be viewed as a sequence of time-varying continuous treatments. Future work may apply the sequential embedding in dynamic programming for optimal policy estimation.

References

- [Altun and Smola, 2006] Altun, Y. and Smola, A. (2006). Unifying divergence minimization and statistical inference via convex duality. In *Conference on Computational Learning Theory*, pages 139–153. Springer.
- [Bang and Robins, 2005] Bang, H. and Robins, J. M. (2005). Doubly robust estimation in missing data and causal inference models. *Biometrics*, 61(4):962–973.
- [Baron and Kenny, 1986] Baron, R. M. and Kenny, D. A. (1986). The moderator-mediator variable distinction in social psychological research: Conceptual, strategic, and statistical considerations. *Journal of Personality and Social Psychology*, 51(6):1173.
- [Berlinet and Thomas-Agnan, 2004] Berlinet, A. and Thomas-Agnan, C. (2004). Reproducing Kernel Hilbert Spaces in Probability and Statistics. Springer Science & Business Media.
- [Bickel et al., 1993] Bickel, P. J., Klaassen, C. A., Ritov, Y., and Wellner, J. A. (1993). Efficient and Adaptive Estimation for Semiparametric Models, volume 4. Johns Hopkins University Press Baltimore.
- [Bodory et al., 2020] Bodory, H., Huber, M., and Lafférs, L. (2020). Evaluating (weighted) dynamic treatment effects by double machine learning. *arXiv:2012.00370*.
- [Caponnetto and De Vito, 2007] Caponnetto, A. and De Vito, E. (2007). Optimal rates for the regularized least-squares algorithm. *Foundations of Computational Mathematics*, 7(3):331–368.

- [Chernozhukov et al., 2018] Chernozhukov, V., Chetverikov, D., Demirer, M., Duflo, E., Hansen, C., Newey, W. K., and Robins, J. M. (2018). Double/debiased machine learning for treatment and structural parameters. *The Econometrics Journal*, 21(1).
- [Colangelo and Lee, 2020] Colangelo, K. and Lee, Y.-Y. (2020). Double debiased machine learning nonparametric inference with continuous treatments. *arXiv:2004.03036*.
- [Craven and Wahba, 1978] Craven, P. and Wahba, G. (1978). Smoothing noisy data with spline functions: Estimating the correct degree of smoothing by the method of generalized cross-validation. *Numerische Mathematik*, 31(4):377–403.
- [Farbmacher et al., 2020] Farbmacher, H., Huber, M., Langen, H., and Spindler, M. (2020). Causal mediation analysis with double machine learning. arXiv:2002.12710.
- [Fischer and Steinwart, 2020] Fischer, S. and Steinwart, I. (2020). Sobolev norm learning rates for regularized least-squares algorithms. *Journal of Machine Learning Research*, 21:1–38.
- [Flores et al., 2012] Flores, C. A., Flores-Lagunes, A., Gonzalez, A., and Neumann, T. C. (2012). Estimating the effects of length of exposure to instruction in a training program: The case of Job Corps. *Review of Economics and Statistics*, 94(1):153–171.
- [Foster and Syrgkanis, 2019] Foster, D. J. and Syrgkanis, V. (2019). Orthogonal statistical learning. arXiv:1901.09036.
- [Ghassami et al., 2021] Ghassami, A., Sani, N., Xu, Y., and Shpitser, I. (2021). Multiply robust causal mediation analysis with continuous treatments. *arXiv:2105.09254*.
- [Gill and Robins, 2001] Gill, R. D. and Robins, J. M. (2001). Causal inference for complex longitudinal data: The continuous case. *Annals of Statistics*, pages 1785–1811.
- [Grünewälder et al., 2013] Grünewälder, S., Gretton, A., and Shawe-Taylor, J. (2013). Smooth operators. In *International Conference on Machine Learning*, pages 1184–1192.
- [Hirshberg et al., 2019] Hirshberg, D. A., Maleki, A., and Zubizarreta, J. R. (2019). Minimax linear estimation of the retargeted mean. arXiv:1901.10296.

- [Huber et al., 2020] Huber, M., Hsu, Y.-C., Lee, Y.-Y., and Lettry, L. (2020). Direct and indirect effects of continuous treatments based on generalized propensity score weighting. *Journal of Applied Econometrics*.
- [Imai et al., 2010] Imai, K., Keele, L., and Yamamoto, T. (2010). Identification, inference and sensitivity analysis for causal mediation effects. *Statistical Science*, pages 51–71.
- [Kallus, 2020] Kallus, N. (2020). Generalized optimal matching methods for causal inference. Journal of Machine Learning Research, 21:1–54.
- [Kanagawa and Fukumizu, 2014] Kanagawa, M. and Fukumizu, K. (2014). Recovering distributions from Gaussian RKHS embeddings. In Artificial Intelligence and Statistics, pages 457–465. PMLR.
- [Kennedy, 2020] Kennedy, E. H. (2020). Optimal doubly robust estimation of heterogeneous causal effects. arXiv:2004.14497.
- [Kimeldorf and Wahba, 1971] Kimeldorf, G. and Wahba, G. (1971). Some results on Tchebycheffian spline functions. *Journal of Mathematical Analysis and Applications*, 33(1):82–95.
- [Klaassen, 1987] Klaassen, C. A. (1987). Consistent estimation of the influence function of locally asymptotically linear estimators. *The Annals of Statistics*, pages 1548–1562.
- [Lewis and Syrgkanis, 2020] Lewis, G. and Syrgkanis, V. (2020). Double/debiased machine learning for dynamic treatment effects. arXiv:2002.07285.
- [Li, 1986] Li, K.-C. (1986). Asymptotic optimality of CL and generalized cross-validation in ridge regression with application to spline smoothing. *The Annals of Statistics*, pages 1101–1112.
- [Li et al., 2022] Li, Z., Meunier, D., Mollenhauer, M., and Gretton, A. (2022). Optimal rates for regularized conditional mean embedding learning. arXiv:2208.01711.
- [Luedtke et al., 2017] Luedtke, A. R., Sofrygin, O., van der Laan, M. J., and Carone, M. (2017). Sequential double robustness in right-censored longitudinal models. arXiv:1705.02459.

- [Malinsky et al., 2019] Malinsky, D., Shpitser, I., and Richardson, T. (2019). A potential outcomes calculus for identifying conditional path-specific effects. In *The 22nd International Conference on Artificial Intelligence and Statistics*, pages 3080–3088. PMLR.
- [Molina et al., 2017] Molina, J., Rotnitzky, A., Sued, M., and Robins, J. (2017). Multiple robustness in factorized likelihood models. *Biometrika*, 104(3):561–581.
- [Muandet et al., 2017] Muandet, K., Fukumizu, K., Sriperumbudur, B., and Schölkopf, B. (2017). Kernel mean embedding of distributions: A review and beyond. *Foundations and Trends in Machine Learning*, 10(1-2):1–141.
- [Muandet et al., 2021] Muandet, K., Kanagawa, M., Saengkyongam, S., and Marukatat, S. (2021). Counterfactual mean embeddings. *Journal of Machine Learning Research*, 22(162):1–71.
- [Newey, 1994] Newey, W. K. (1994). The asymptotic variance of semiparametric estimators. *Econometrica*, pages 1349–1382.
- [Nie and Wager, 2021] Nie, X. and Wager, S. (2021). Quasi-oracle estimation of heterogeneous treatment effects. *Biometrika*, 108(2):299–319.
- [Pearl, 2001] Pearl, J. (2001). Direct and indirect effects. In Conference on Uncertainty in Artificial Intelligence, page 411–420.
- [Pearl and Bareinboim, 2014] Pearl, J. and Bareinboim, E. (2014). External validity: From do-calculus to transportability across populations. *Statistical Science*, 29(4):579–595.
- [Petersen et al., 2014] Petersen, M., Schwab, J., Gruber, S., Blaser, N., Schomaker, M., and van der Laan, M. (2014). Targeted maximum likelihood estimation for dynamic and static longitudinal marginal structural working models. *Journal of Causal Inference*, 2(2):147–185.
- [Richardson and Robins, 2013] Richardson, T. S. and Robins, J. M. (2013). Single world intervention graphs (SWIGs): A unification of the counterfactual and graphical approaches to causality. *Center for the Statistics and the Social Sciences, University of Washington Series. Working Paper*, 128(30):2013.

- [Robins, 1986] Robins, J. M. (1986). A new approach to causal inference in mortality studies with a sustained exposure period—application to control of the healthy worker survivor effect. *Mathematical Modelling*, 7(9-12):1393–1512.
- [Robins, 1992] Robins, J. M. (1992). Estimation of the time-dependent accelerated failure time model in the presence of confounding factors. *Biometrika*, 79(2):321–334.
- [Robins and Greenland, 1992] Robins, J. M. and Greenland, S. (1992). Identifiability and exchangeability for direct and indirect effects. *Epidemiology*, pages 143–155.
- [Robins and Richardson, 2010] Robins, J. M. and Richardson, T. S. (2010). Alternative graphical causal models and the identification of direct effects. *Causality and psychopathol*ogy: Finding the determinants of disorders and their cures, 84:103–158.
- [Robins et al., 2022] Robins, J. M., Richardson, T. S., and Shpitser, I. (2022). An interventionist approach to mediation analysis. In *Probabilistic and Causal Inference: The Works* of Judea Pearl, pages 713–764. Association for Computing Machinery.
- [Robins and Rotnitzky, 1995] Robins, J. M. and Rotnitzky, A. (1995). Semiparametric efficiency in multivariate regression models with missing data. *Journal of the American Statistical Association*, 90(429):122–129.
- [Rosenbaum and Rubin, 1983] Rosenbaum, P. R. and Rubin, D. B. (1983). The central role of the propensity score in observational studies for causal effects. *Biometrika*, 70(1):41–55.
- [Rotnitzky et al., 2017] Rotnitzky, A., Robins, J. M., and Babino, L. (2017). On the multiply robust estimation of the mean of the g-functional. *arXiv preprint arXiv:1705.08582*.
- [Scharfstein et al., 1999] Scharfstein, D. O., Rotnitzky, A., and Robins, J. M. (1999). Adjusting for nonignorable drop-out using semiparametric nonresponse models. *Journal of* the American Statistical Association, 94(448):1096–1120.
- [Schochet et al., 2008] Schochet, P. Z., Burghardt, J., and McConnell, S. (2008). Does Job Corps work? Impact findings from the national Job Corps study. *American Economic Review*, 98(5):1864–86.

- [Simon-Gabriel et al., 2020] Simon-Gabriel, C.-J., Barp, A., and Mackey, L. (2020). Metrizing weak convergence with maximum mean discrepancies. arXiv:2006.09268.
- [Singh, 2021a] Singh, R. (2021a). Debiased kernel methods. arXiv:2102.11076.
- [Singh, 2021b] Singh, R. (2021b). A finite sample theorem for longitudinal causal inference with machine learning: Long term, dynamic, and mediated effects. *arXiv:2112.14249*.
- [Singh et al., 2019] Singh, R., Sahani, M., and Gretton, A. (2019). Kernel instrumental variable regression. In Advances in Neural Information Processing Systems, pages 4595– 4607.
- [Singh et al., 2020] Singh, R., Xu, L., and Gretton, A. (2020). Kernel methods for causal functions: Dose, heterogeneous, and incremental response curves. arXiv:2010.04855.
- [Singh et al., 2021] Singh, R., Xu, L., and Gretton, A. (2021). Kernel methods for multistage causal inference: Mediation analysis and dynamic treatment effects. arXiv:2111.03950.
- [Smola et al., 2007] Smola, A., Gretton, A., Song, L., and Schölkopf, B. (2007). A Hilbert space embedding for distributions. In *International Conference on Algorithmic Learning Theory*, pages 13–31.
- [Sriperumbudur et al., 2010] Sriperumbudur, B., Fukumizu, K., and Lanckriet, G. (2010). On the relation between universality, characteristic kernels and RKHS embedding of measures. In *International Conference on Artificial Intelligence and Statistics*, pages 773–780.
- [Steinwart and Christmann, 2008] Steinwart, I. and Christmann, A. (2008). Support Vector Machines. Springer Science & Business Media.
- [Steinwart and Scovel, 2012] Steinwart, I. and Scovel, C. (2012). Mercer's theorem on general domains: On the interaction between measures, kernels, and RKHSs. *Constructive Approximation*, 35(3):363–417.
- [Tchetgen Tchetgen and Shpitser, 2012] Tchetgen Tchetgen, E. J. and Shpitser, I. (2012). Semiparametric theory for causal mediation analysis: Efficiency bounds, multiple robustness, and sensitivity analysis. *Annals of Statistics*, 40(3):1816.

- [Tolstikhin et al., 2017] Tolstikhin, I., Sriperumbudur, B. K., and Muandet, K. (2017). Minimax estimation of kernel mean embeddings. The Journal of Machine Learning Research, 18(1):3002–3048.
- [van der Laan et al., 2018] van der Laan, M. J., Bibaut, A., and Luedtke, A. R. (2018). CV-TMLE for nonpathwise differentiable target parameters. *Targeted Learning in Data Science: Causal Inference for Complex Longitudinal Studies*, pages 455–481.
- [van der Laan and Gruber, 2012] van der Laan, M. J. and Gruber, S. (2012). Targeted minimum loss based estimation of causal effects of multiple time point interventions. The International Journal of Biostatistics, 8(1).
- [van der Laan and Rubin, 2006] van der Laan, M. J. and Rubin, D. (2006). Targeted maximum likelihood learning. The International Journal of Biostatistics, 2(1).
- [van der Vaart, 1991] van der Vaart, A. (1991). On differentiable functionals. The Annals of Statistics, 19(1):178–204.
- [VanderWeele and Tchetgen Tchetgen, 2017] VanderWeele, T. J. and Tchetgen Tchetgen,
 E. J. (2017). Mediation analysis with time varying exposures and mediators. Journal of the Royal Statistical Society Series B: Statistical Methodology, 79(3):917–938.
- [VanderWeele and Vansteelandt, 2009] VanderWeele, T. J. and Vansteelandt, S. (2009). Conceptual issues concerning mediation, interventions and composition. *Statistics and its Interface*, 2(4):457–468.
- [Vansteelandt and Joffe, 2014] Vansteelandt, S. and Joffe, M. (2014). Structural nested models and g-estimation: the partially realized promise. *Statistical Science*, 29(4):707–731.
- [Welling, 2009] Welling, M. (2009). Herding dynamical weights to learn. In International Conference on Machine Learning, pages 1121–1128.
- [Wong and Chan, 2018] Wong, R. K. and Chan, K. C. G. (2018). Kernel-based covariate functional balancing for observational studies. *Biometrika*, 105(1):199–213.
- [Zhao, 2019] Zhao, Q. (2019). Covariate balancing propensity score by tailored loss functions. The Annals of Statistics, 47(2):965–993.

[Zheng and van der Laan, 2011] Zheng, W. and van der Laan, M. J. (2011). Cross-validated targeted minimum-loss-based estimation. In *Targeted Learning*, pages 459–474. Springer Science & Business Media.

Supplementary material

Appendix: Proofs and further discussion. (.pdf file)

Python code: Code to implement the novel algorithm described in the article. The job training data are publicly available. (.zip file)

A Glossary of results

Table 1: New estimators and guarantees for mediation analysis

Parameter	Symbol	Guarantee Best Rat		Section
Total response	TE	uniform consistency	$n^{-\frac{1}{4}}$	4
Direct response	DE	uniform consistency	$n^{-\frac{1}{4}}$	4
Indirect response	IE	uniform consistency	$n^{-\frac{1}{4}}$	4
Total incremental response	$\mathrm{TE,}\nabla$	uniform consistency	$n^{-\frac{1}{4}}$	4
Direct incremental response	$_{\rm DE,\nabla}$	uniform consistency	$n^{-\frac{1}{4}}$	4
Indirect incremental response	$_{\rm IE,\nabla}$	uniform consistency	$n^{-\frac{1}{4}}$	4
Total effect	TE	Gaussian approx.	$n^{-\frac{1}{2}}$	В
Direct effect	DE	Gaussian approx.	$n^{-\frac{1}{2}}$	В
Indirect effect	IE	Gaussian approx.	$n^{-\frac{1}{2}}$	В
Total counterfactual dist.	DTE	convergence in dist.	$n^{-\frac{1}{4}}$	С
Direct counterfactual dist.	DDE	convergence in dist.	$n^{-\frac{1}{4}}$	С
Indirect counterfactual dist.	DIE	convergence in dist.	$n^{-\frac{1}{4}}$	С

Table 2: New estimators and guarantees for time-varying analysis

Parameter	Symbol	Guarantee	Best Rate	Sectior
Time-varying dose response	GF	uniform consistency	$n^{-\frac{1}{4}}$	5
Time-varying dose response with dist. shift	DS	uniform consistency	$n^{-\frac{1}{4}}$	5
Time-varying incremental response	$_{\rm GF,\nabla}$	uniform consistency	$n^{-\frac{1}{4}}$	5
Time-varying incremental response with dist. shift	$_{\rm DS,\nabla}$	uniform consistency	$n^{-\frac{1}{4}}$	5
Time-varying treatment effect	GF	Gaussian approx.	$n^{-\frac{1}{2}}$	В
Time-varying treatment effect with dist. shift	DS	Gaussian approx.	$n^{-\frac{1}{2}}$	В
Time-varying counterfactual dist.	DGF	convergence in dist.	$n^{-\frac{1}{4}}$	С
Time-varying counterfactual dist. with dist. shift	DDS	convergence in dist.	$n^{-\frac{1}{4}}$	С

B Semiparametric inference

In this supplement, we turn to semiparametric estimation and inference. We use sequential embeddings to propose simpler nuisance parameter estimators for known inferential procedures. In particular, we avoid multiple levels of sample splitting and iterative fitting.

B.1 Mediated treatment effects

We quote the doubly robust moment function for mediation analysis parametrized to avoid density estimation.

Lemma 3 (Doubly robust moment [Tchetgen Tchetgen and Shpitser, 2012]). Suppose the treatment D is binary, so that $d, d' \in \{0, 1\}$. If Assumption 11 holds then $\theta_0^{ME}(d, d') = E\{\psi^{ME}(d, d'; \gamma_0, \omega_0, \pi_0, \rho_0; W)\}$ where W = (Y, D, M, X) and

$$\begin{split} \psi^{ME}(d,d';\gamma,\omega,\pi,\rho;W) &= \omega(d,d';X) + \frac{\mathbb{1}_{D=d'}}{\rho(d';M,X)} \frac{\rho(d;M,X)}{\pi(d;X)} \{Y - \gamma(d',M,X)\} \\ &+ \frac{\mathbb{1}_{D=d}}{\pi(d;X)} \left\{ \gamma(d',M,X) - \omega(d,d';X) \right\}. \end{split}$$

The function γ_0 is a regression and $\omega_0(d, d'; X) = \int \gamma_0(d', m, X) dP(m|d, X)$ is its partial mean, while $\pi_0(d; X) = \operatorname{pr}(d|X)$ and $\rho_0(d; M, X) = \operatorname{pr}(d|M, X)$ are propensity scores.

This equation is doubly robust with respect to the nonparametric quantities $(\gamma_0, \omega_0, \pi_0, \rho_0)$ in the sense that it continues to hold if (γ_0, ω_0) or (π_0, ρ_0) are misspecified. As a consequence, consistency continues to hold if the former pair or latter pair are not actually elements of an RKHS. This parametrization, widely used in the targeted machine learning literature, suits our approach since the technique of sequential kernel embeddings allows us to estimate ω_0 without explicitly estimating the conditional density f(m|d, x).

The semiparametric procedure uses our new nonparametric estimator from Algorithm 1 as a nuisance estimator within a meta procedure that combines the doubly robust moment function from Lemma 3 and sample splitting. The meta algorithm of using the doubly robust moment function [Robins and Rotnitzky, 1995] and sample splitting [Klaassen, 1987], without specifying the nonparametric nuisance estimators, is a variant of targeted [Zheng and van der Laan, 2011] and debiased [Chernozhukov et al., 2018] machine learning for mediation analysis.

Algorithm 3 (Semiparametric inference [Zheng and van der Laan, 2011, Chernozhukov et al., 2018]). Partition the sample into the folds (I_{ℓ}) for $(\ell = 1, ..., L)$.

- 1. For each fold ℓ , estimate $(\hat{\gamma}_{\ell}, \hat{\omega}_{\ell}, \hat{\pi}_{\ell}, \hat{\rho}_{\ell})$ from observations in I_{ℓ}^{c} , i.e. the complement of I_{ℓ} .
- 2. Estimate $\hat{\theta}^{ME}(d, d') = n^{-1} \sum_{\ell=1}^{L} \sum_{i \in I_{\ell}} \psi^{ME}(d, d'; \hat{\gamma}_{\ell}, \hat{\omega}_{\ell}, \hat{\pi}_{\ell}, \hat{\rho}_{\ell}; W_i).$
- 3. Estimate its (1-a)100% confidence interval as $\hat{\theta}^{ME}(d, d') \pm \varsigma_a \hat{\sigma}(d, d') n^{-1/2}$ where $\hat{\sigma}^2(d, d') = n^{-1} \sum_{\ell=1}^L \sum_{i \in I_\ell} \{\psi^{ME}(d, d'; \hat{\gamma}_\ell, \hat{\omega}_\ell, \hat{\pi}_\ell, \hat{\rho}_\ell; W_i) - \hat{\theta}^{ME}(d, d')\}^2$ and ς_a is the 1 - a/2 quantile of the standard Gaussian.

Unlike [Farbmacher et al., 2020, Algorithm 2], our procedure does not require multiple levels of sample splitting. Our algorithmic innovation is to propose and analyze a new nuisance estimator $\hat{\omega}$ in Algorithm 1, based on the idea of sequential kernel embedding, that does not require sample splitting of its own. Note that $\hat{\omega}$ is computed according to Algorithm 1 with regularization parameters (λ, λ_1) . Here, $(\hat{\gamma}, \hat{\pi}, \hat{\rho})$ are standard kernel ridge regressions with regularization parameters $(\lambda, \lambda_2, \lambda_3)$. See Supplement F for explicit computations. We give theoretical values for regularization parameters that optimally balance bias and variance in Theorem 5 below. Supplement I gives practical tuning procedures with closed form solutions to empirically balance bias and variance, one of which is asymptotically optimal. Proposition 1 and the delta method imply confidence intervals for the other quantities in Definition 1 when the treatment is binary.

When D is binary, $\theta_0^{ME}(d, d')$ is a matrix in $\mathbb{R}^{2 \times 2}$. Theorem 2 simplifies to a guarantee on the maximum element of the matrix of differences $|\hat{\theta}^{ME}(d, d') - \theta_0^{ME}(d, d')|$. For this case, we improve the rate from $n^{-1/4}$ to $n^{-1/2}$ by using Algorithm 3 and imposing additional assumptions. In particular, we place additional assumptions on the propensity scores.

Assumption 5 (Bounded propensities). Propensity scores $\pi_0(d; X)$ and $\rho_0(d; M, X)$, and estimators $\hat{\pi}(d; X)$ and $\hat{\rho}(d; M, X)$, are bounded away from zero and one almost surely.

The first part of Assumption 5 is a mild strengthening of the overlap condition in Assumption 11. The second part can be imposed by trimming the estimators $(\hat{\pi}, \hat{\rho})$, which only improves prediction quality since (π_0, ρ_0) are bounded. Assumption 5 is not specific to the RKHS setting. We now place smoothness and spectral decay assumptions that are. We assume the propensity scores are smooth and belong to RKHSs with quantifiable effective dimension in the sense of (2).

Assumption 6 (Smoothness and effective dimension of propensities). Assume

- 1. $\pi_0 \in \mathcal{H}^{c_2}_{\mathcal{X}}$ with $c_2 \in (1, 2]$, and $\eta_i(\mathcal{H}_{\mathcal{X}}) \leq Cj^{-b_2}$ with $b_2 \geq 1$;
- 2. $\rho_0 \in (\mathcal{H}_{\mathcal{M}} \otimes \mathcal{H}_{\mathcal{X}})^{c_3}$ with $c_3 \in (1, 2]$, and $\eta_j(\mathcal{H}_{\mathcal{M}} \otimes \mathcal{H}_{\mathcal{X}}) \leq Cj^{-b_3}$ with $b_3 \geq 1$.

Finally, we prove our main result for semiparametric mediated effects.

Theorem 5 (Semiparametric efficiency of mediated effects). Suppose the conditions of Theorem 2 hold, as well as Assumptions 5 and 6. Set $(\lambda, \lambda_1, \lambda_2, \lambda_3) = \{n^{-1/(c+1/b)}, n^{-1/(c_1+1/b_1)}, n^{-1/(c_2+1/b_2)}, n^{-1$

$$\min\left(\frac{c-1}{c+1/b}, \frac{c_1-1}{c_1+1/b_1}\right) + \frac{c_2}{c_2+1/b_2} > 1,$$

we have that $\hat{\theta}^{ME}(d, d') = \theta_0^{ME}(d, d') + o_p(1), \ n^{1/2}\sigma(d, d')^{-1}\{\hat{\theta}^{ME}(d, d') - \theta_0^{ME}(d, d')\} \rightsquigarrow \mathcal{N}(0, 1), \text{ and } \operatorname{pr}\left[\theta_0^{ME}(d, d') \in \left\{\hat{\theta}^{ME}(d, d') \pm \varsigma_a \hat{\sigma}(d, d') n^{-1/2}\right\}\right] \to 1 - a.$ Moreover, the estimator is semiparametrically efficient.

See Supplement H for the proof and a stronger finite sample guarantee. By Proposition 1, the remaining quantities in Definition 1 are $n^{-1/2}$ consistent. In the favorable case that $(c, c_1, c_2) = 2$ i.e. (γ_0, μ_m, π_0) are very smooth, the conditions simplify: either $(b, b_1) > 1$ or $b_2 > 1$. In other words, we require either the kernels of (γ_0, μ_m) or the kernel of π_0 to have a low effective dimension. In this sense, we characterize a double spectral robustness that is similar in spirit to the double sparsity robustness that is familiar for lasso estimation of treatment effects. More generally, there is a trade-off among the smoothness and effective dimension assumptions across nonparametric objects. The spectral decay quantified by (b, b_1, b_2) must be sufficiently fast relative to the smoothness of the various nonparametric objects (c, c_1, c_2) . See (3) to specialize these conditions for Sobolev spaces. See [Singh, 2021b, Corollary 6.2] to translate the semiparametric Gaussian approximation into pointwise nonparametric inference.

B.2 Time-varying treatment effects

For time-varying treatment effects, we quote the doubly robust moment function parametrized to avoid density estimation, which is widely used in the targeted machine learning literature.

Lemma 4 (Doubly robust moment [Scharfstein et al., 1999]). Suppose the treatment D_t is binary, so that $d_1, d_2 \in \{0, 1\}$. If Assumption 12 holds then $\theta_0^{GF}(d_1, d_2) = E\{\psi^{GF}(d_1, d_2; \gamma_0, \omega_0, \pi_0, \rho_0; W)\}$ where $W = (Y, D_1, D_2, X_1, X_2)$ and

$$\psi^{GF}(d_1, d_2; \gamma, \omega, \pi, \rho; W) = \omega(d_1, d_2; X_1) + \frac{\mathbb{1}_{D_1 = d_1} \mathbb{1}_{D_2 = d_2}}{\pi(d_1; X_1) \rho(d_2; d_1, X_1, X_2)} \{ Y - \gamma(d_1, d_2, X_1, X_2) \} + \frac{\mathbb{1}_{D_1 = d_1}}{\pi(d_1; X_1)} \{ \gamma(d_1, d_2, X_1, X_2) - \omega(d_1, d_2; X_1) \}.$$

The function γ_0 is a regression and $\omega_0(d_1, d_2; X_1) = \int \gamma_0(d_1, d_2, X_1, x_2) dP(x_2|d_1, X_1)$ is its partial mean, while $\pi_0(d_1; X_1) = pr(d_1|X_1)$ and $\rho_0(d_2; d_1, X_1, X_2) = pr(d_2|d_1, X_1, X_2)$ are propensity scores.

Similar to Lemma 3, this equation is doubly robust with respect to the nonparametric quantities $(\gamma_0, \omega_0, \pi_0, \rho_0)$ in the sense that it continues to hold if (γ_0, ω_0) or (π_0, ρ_0) are misspecified. Once again, the technique of sequential kernel embeddings allows us to estimate ω_0 without explicitly estimating the conditional density $f(x_2|d_1, x_1)$. Altogether, the semiparametric procedure uses our new nonparametric estimator from Algorithm 2 as a

nuisance estimator within the framework of targeted [Zheng and van der Laan, 2011] and debiased [Chernozhukov et al., 2018] machine learning for time-varying treatment effects.

Algorithm 4 (Semiparametric inference [Zheng and van der Laan, 2011, Chernozhukov et al., 2018]). Partition the sample into the folds (I_{ℓ}) for $(\ell = 1, ..., L)$.

- 1. For each fold ℓ , estimate $(\hat{\gamma}_{\ell}, \hat{\omega}_{\ell}, \hat{\pi}_{\ell}, \hat{\rho}_{\ell})$ from observations in I_{ℓ}^c , i.e. the complement of I_{ℓ} .
- 2. Estimate $\hat{\theta}^{GF}(d_1, d_2) = n^{-1} \sum_{\ell=1}^{L} \sum_{i \in I_\ell} \psi^{GF}(d_1, d_2; \hat{\gamma}_\ell, \hat{\omega}_\ell, \hat{\pi}_\ell, \hat{\rho}_\ell; W_i).$
- 3. Estimate its (1-a)100% confidence interval as $\hat{\theta}^{GF}(d_1, d_2) \pm \varsigma_a \hat{\sigma}(d_1, d_2) n^{-1/2}$ where $\hat{\sigma}^2(d_1, d_2) = n^{-1} \sum_{\ell=1}^L \sum_{i \in I_\ell} \{\psi^{GF}(d_1, d_2; \hat{\gamma}_\ell, \hat{\omega}_\ell, \hat{\pi}_\ell, \hat{\rho}_\ell; W_i) - \hat{\theta}^{GF}(d_1, d_2)\}^2$ and ς_a is the 1 - a/2 quantile of the standard Gaussian.

Unlike [Bodory et al., 2020, Algorithm 1], our procedure does not require multiple levels of sample splitting. Our algorithmic innovation is the nuisance estimator $\hat{\omega}$ in Algorithm 2, based on the idea of sequential kernel embedding. The regularization parameters for $\hat{\omega}$ are (λ, λ_4) , while the regularization parameters for $(\hat{\gamma}, \hat{\pi}, \hat{\rho})$ are $(\lambda, \lambda_6, \lambda_7)$. Theorem 6 gives theoretical values for regularization parameters that optimally balance bias and variance, while Supplement I gives practical tuning procedures with closed form solutions to empirically balance bias and variance.

As before, when (D_1, D_2) are binary, we are able to improve the rate from $n^{-1/4}$ to $n^{-1/2}$ by using Algorithm 4 and imposing additional assumptions. In particular, we place additional assumptions on the propensity scores.

Assumption 7 (Bounded propensities and density ratio). Assume that, almost surely, (i) propensity scores $\pi_0(d_1; X_1)$ and $\rho_0(d_2; D_1, X_1, X_2)$ are bounded away from zero and one; (ii) their estimators $\hat{\pi}(d_1; X_1)$ and $\hat{\rho}(d_2; D_1, X_1, X_2)$ are bounded away from zero and one; (iii) the density ratio $f(x_2|d_1, X_1)/f(x_2|d_1'X_1)$ is bounded for any values $d_1, d_1' \in \mathcal{D}$.

The first part of Assumption 7 is a mild strengthening of the overlap condition in Assumption 12. The second part can be imposed by trimming the estimators $(\hat{\pi}, \hat{\rho})$. The third part simplifies the proof technique and can be relaxed. Finally, as before, we assume the propensity scores are smooth and belong to RKHSs with quantifiable effective dimension in the sense of (2). Assumption 8 (Smoothness and effective dimension of propensities). Assume

1.
$$\pi_0 \in \mathcal{H}^{c_6}_{\mathcal{X}}$$
 with $c_6 \in (1, 2]$, and $\eta_j(\mathcal{H}_{\mathcal{X}}) \leq Cj^{-b_6}$ with $b_6 \geq 1$;

2.
$$\rho_0 \in (\mathcal{H}_{\mathcal{D}} \otimes \mathcal{H}_{\mathcal{X}} \otimes \mathcal{H}_{\mathcal{X}})^{c_7}$$
 with $c_7 \in (1, 2]$, and $\eta_j(\mathcal{H}_{\mathcal{D}} \otimes \mathcal{H}_{\mathcal{X}} \otimes \mathcal{H}_{\mathcal{X}}) \leq Cj^{-b_7}$ with $b_7 \geq 1$.

Our main result for semiparametric time-varying treatment effects is as follows.

Theorem 6 (Semiparametric efficiency of time-varying treatment effects). Suppose the conditions of Theorem 4 hold, as well as Assumptions 7 and 8. Set $(\lambda, \lambda_4, \lambda_6, \lambda_7) = \{n^{-1/(c+1/b)}, n^{-1/(c_4+1/b_4)}, n^{-1/(c_6+1/b_6)}, n^{-1/(c_7+1/b_7)}\}$, which is rate optimal regularization. Then for any $c, c_4, c_6 \in (1, 2]$ and $b, b_4, b_6 \geq 1$ satisfying

$$\min\left(\frac{c-1}{c+1/b}, \frac{c_1-1}{c_4+1/b_4}\right) + \frac{c_6}{c_6+1/b_6} > 1,$$

we have that $\hat{\theta}^{GF}(d_1, d_2) = \theta_0^{GF}(d_1, d_2) + o_p(1), n^{1/2}\sigma(d_1, d_2)^{-1}\{\hat{\theta}^{GF}(d_1, d_2) - \theta_0^{GF}(d_1, d_2)\} \rightsquigarrow \mathcal{N}(0, 1), \text{ and } \operatorname{pr}\left[\theta_0^{GF}(d_1, d_2) \in \left\{\hat{\theta}^{GF}(d_1, d_2) \pm \varsigma_a \hat{\sigma}(d_1, d_2) n^{-1/2}\right\}\right] \to 1 - a. \text{ Moreover, the estimator is semiparametrically efficient.}$

See Supplement H for the proof and a stronger finite sample guarantee. Once again, we obtain double spectral robustness. In the favorable case that $(c, c_4, c_6) = 2$ i.e. $(\gamma_0, \mu_{x_2}, \pi_0)$ are very smooth, either $(b, b_4) > 1$ or $b_6 > 1$; we require either the kernels of (γ_0, μ_{x_2}) or the kernel of π_0 to have low effective dimension. More generally, the spectral decay quantified by (b, b_4, b_6) must be sufficiently fast relative to the smoothness of the various nonparametric objects (c, c_4, c_6) . See (3) for the Sobolev special case, and [Singh, 2021b, Corollary 6.2] to translate the semiparametric Gaussian approximation into pointwise nonparametric inference.

B.3 Simulations and application

We implement semiparametric simulation designs that are simplifications of the nonparametric simulation designs. The goal of the semiparametric mediated effect design is to learn $\theta_0^{ME}(d, d') = 0.09d + 0.55d' + 0.15dd'$. A single observation consists of the tuple (Y, D, M, X)where now $D \in \{0, 1\}$. The goal of the semiparametric time-varying treatment effect design is to learn $\theta_0^{GF}(d_1, d_2) = 1.1d_1 + 2.2d_2 + 0.5d_1d_2$. A single observation consists of the tuple $(Y, D_{1:2}, X_{1:2})$ where now $D_t \in \{0, 1\}$. Over 100 simulations, we calculate estimates with 95% confidence intervals. Tables 3 and 4 present (i) the average estimate, (ii) the standard error of estimates, and (iii) the percentage of confidence intervals containing the true value. Across designs and sample sizes, our confidence intervals achieve nominal coverage, and the confidence intervals shrink as the sample increases.

Table 3: Semiparametric mediated effect coverage simulations

	$ heta_0^{MH}$	E(0,0) =	= 0	$ heta_0^{ME}$ ((1,0) =	0.09	$ heta_0^{ME}$ ((0,1) =	0.55	$ heta_0^{ME}$ ((1,1) =) = 0.79		
Sample	Mean	S.E.	Cov.	Mean	S.E.	Cov.	Mean	S.E.	Cov.	Mean	S.E.	Cov.		
500	0.004	0.008	94%	0.077	0.011	98%	0.575	0.013	93%	0.792	0.010	94%		
1000	0.000	0.005	97%	0.085	0.007	98%	0.583	0.009	93%	0.796	0.007	96%		
5000	0.000	0.002	99%	0.083	0.002	98%	0.571	0.003	87%	0.793	0.003	99%		

Table 4: Semiparametric time-varying treatment effect coverage simulations

	$ heta_0^{GI}$	F(0,0) =	= 0	$ heta_0^{GF}$	$\theta_0^{GF}(1,0) = 1.1$ $\theta_0^{GF}(0,1) = 2.2$ $\theta_0^{GF}(0,1) = 2.2$			(1,1) = 3.8				
Sample	Mean	S.E.	Cov.	Mean	S.E.	Cov.	Mean	S.E.	Cov.	Mean	S.E.	Cov.
500	0.079	0.048	95%	1.272	0.057	99%	2.848	0.097	99%	4.476	0.079	95%
1000	0.034	0.029	96%	1.212	0.028	99%	2.480	0.049	99%	4.145	0.040	91%
5000	0.013	0.007	98%	1.114	0.007	96%	2.249	0.012	97%	3.853	0.008	93%

We implement the semiparametric time-varying treatment effect estimator with confidence intervals for the Job Corps. Though class hours (D_1, D_2) are observed as continuous variables, we discretize them into the bins of less versus more than 10^3 class hours to transform the nonparametric problem into a semiparametric one. We choose a coarse grid because the simulations show that our procedure requires a sufficiently large sample size for good performance. Table 5 summarizes results, arrayed to mirror the quadrants of Figure 3. The semiparametric results corroborate our nonparametric results: under standard identifying assumptions, most of the gain in counterfactual employment is achieved with few class hours in both years. The results also support our finding that many class hours in the second year are unproductive for employment. Our results appear to be statistically significant.

Table 5: Semiparametric time-varying effect of job training on employment

		Yea	r two o	elass h	ours
		\leq	10^{3}	>	10^{3}
		Est.	S.E.	Est.	S.E.
Year one	$> 10^{3}$	41.5	0.75	44.5	0.70
class hours	$\leq 10^3$	53.9	1.00	56.6	0.95

C Counterfactual distributions

In this supplement, we extend the algorithms and analyses presented in the main text to counterfactual distributions.

C.1 Definition and identification

In the main text, we study target parameters defined as the means or increments of potential outcomes. In fact, our framework for nonparametric estimation extends to target parameters defined as distributions of potential outcomes. Counterfactual distributions can be embedded by a kernel using a new feature map $\phi(y)$ for a new scalar-valued RKHS $\mathcal{H}_{\mathcal{Y}}$. We now allow \mathcal{Y} to be a Polish space, modifying Assumption 2.

Definition 3 (Counterfactual distributions and embeddings). For mediation analysis, $\theta_0^{DME}(d, d') = P[Y^{\{d', M^{(d)}\}}]$ is the counterfactual distribution of outcomes in the thought experiment that the treatment is set at a new value D = d' but the mediator M follows the distribution it would have followed if the treatment were set at its old value D = d. For timevarying analysis, (i) $\theta_0^{DGF}(d_{1:T}) = P\{Y^{(d_{1:T})}\}$ is the counterfactual distribution of outcomes given the interventions $D_{1:T} = d_{1:T}$ for the entire population; (ii) $\theta_0^{DDS}(d_{1:T}; \tilde{P}) = \tilde{P}\{Y^{(d_{1:T})}\}$ is the counterfactual distribution of outcomes given the interventions $D_{1:T} = d_{1:T}$ for an alternative population with the data distribution \tilde{P} , elaborated in Assumption 13. Likewise we define embeddings of the counterfactual distributions, e.g. $\check{\theta}_0^{DME}(d, d') = E(\phi[Y^{\{d', M^{(d)}\}}])$.

The general strategy will be to estimate the embedding of a counterfactual distribution. At that point, the analyst may use the embedding to (i) estimate moments of the counterfactual distribution [Kanagawa and Fukumizu, 2014] or (ii) sample from the counterfactual distribution [Welling, 2009]. We focus on the latter in this supplement. The same identification results apply to counterfactual distributions.

Theorem 7 (Identification of counterfactual distributions and embeddings). If Assumption 11 holds then $\{\theta_0^{DME}(d, d')\}(y) = \int P(y|d', m, x) dP(m|d, x) dP(x)$. If Assumption 12 holds then $\{\theta_0^{DGF}(d_{1:T})\}(y) = \int P(y|d_{1:T}, x_{1:T}) dP(x_1) \prod_{t=2}^T dP\{x_t|d_{1:(t-1)}, x_{1:(t-1)}\}$. If in addition Assumption 13 holds then $\{\theta_0^{DDS}(d_{1:T}; \tilde{P})\}(y) = \int P(y|d_{1:T}, x_{1:T}) d\tilde{P}(x_1)$

 $\prod_{t=2}^{T} d\tilde{P}\{x_t | d_{1:(t-1)}, x_{1:(t-1)}\}.$ Likewise for embeddings of counterfactual distributions. For example, if in addition Assumption 1 holds, then $\check{\theta}_0^{DME}(d, d') = \int E\{\phi(Y) | D = d', M = m, X = x\} dP(m|d, x) dP(x).$

The identification results for embeddings of counterfactual distributions resemble those presented in the main text. Define the generalized regressions $\gamma_0(d, m, x) = E\{\phi(Y)|D = d, M = m, X = x\}$ and $\gamma_0(d_{1:T}, x_{1:T}) = E\{\phi(Y)|D_{1:T} = d_{1:T}, X_{1:T} = x_{1:T}\}$. Then we can express these results in the familiar form, e.g. $\check{\theta}_0^{DME}(d, d') = \int \gamma_0(d', m, x) dP(m|d, x) dP(x)$.

C.2 Sequential kernel embedding

To estimate counterfactual distributions, we extend the RKHS constructions in Sections 4 and 5. Define an additional scalar-valued RKHS for the outcome Y. Because the regression γ_0 is now a conditional kernel embedding, we present a construction involving a conditional expectation operator. For mediation analysis, define the conditional expectation operator $E_8 : \mathcal{H}_{\mathcal{Y}} \to \mathcal{H}_{\mathcal{D}} \otimes \mathcal{H}_{\mathcal{M}} \otimes \mathcal{H}_{\mathcal{X}}, f(\cdot) \mapsto E\{f(Y)|D = \cdot, M = \cdot, X = \cdot\}$. By construction, $\gamma_0(d, m, x) = E_8^*\{\phi(d) \otimes \phi(m) \otimes \phi(x)\}$. Likewise, for time-varying analysis, define the conditional expectation operator $E_9 : \mathcal{H}_{\mathcal{Y}} \to \mathcal{H}_{\mathcal{D}} \otimes \mathcal{H}_{\mathcal{X}} \otimes \mathcal{H}_{\mathcal{X}}, f(\cdot) \mapsto E\{f(Y)|D_1 = \cdot, D_2 = \cdot, X_1 = \cdot, X_2 = \cdot\}$. We place regularity conditions on this RKHS construction in order to prove a generalized decoupling result. **Theorem 8** (Decoupling via sequential kernel embeddings). Suppose the conditions of Lemma 1 hold. Further suppose Assumption 1 holds and $E_8 \in \mathcal{L}_2(\mathcal{H}_{\mathcal{Y}}, \mathcal{H}_{\mathcal{D}} \otimes \mathcal{H}_{\mathcal{M}} \otimes \mathcal{H}_{\mathcal{X}})$. Then $\check{\theta}_0^{DME}(d, d') = E_8^* [\phi(d') \otimes \mu_{m,x}(d)]$. Suppose the conditions of Lemma 2 hold. Further suppose Assumption 1 holds and $E_9 \in \mathcal{L}_2(\mathcal{H}_{\mathcal{Y}}, \mathcal{H}_{\mathcal{D}} \otimes \mathcal{H}_{\mathcal{D}} \otimes \mathcal{H}_{\mathcal{X}} \otimes \mathcal{H}_{\mathcal{X}})$. Then $\check{\theta}_0^{DGF}(d_1, d_2) = E_9^* [\phi(d_1) \otimes \phi(d_2) \otimes \mu_{x_1,x_2}(d_1)]$; and $\check{\theta}_0^{DDS}(d_1, d_2; \tilde{P}) = E_9^* [\phi(d_1) \otimes \phi(d_2) \otimes \nu_{x_1,x_2}(d_1)]$.

See Supplement F for the proof. The kernel embeddings are the same as in the main text. They encode the reweighting distributions as elements in the RKHS such that the counterfactual distribution embeddings can be expressed as evaluations of (E_8^*, E_9^*) . As in the main text, these decoupled representations help to define estimators with closed form solutions that can be easily computed. For example, for $\check{\theta}_0^{GF}(d_1, d_2)$, our estimator will be $\hat{\theta}^{DGF}(d_1, d_2)$, which equals

$$\hat{E}_{9}^{*}\left[\phi(d_{1})\otimes\phi(d_{2})\otimes\hat{\mu}_{x_{1},x_{2}}(d_{1})\right] = \hat{E}_{9}^{*}\left[\phi(d_{1})\otimes\phi(d_{2})\otimes\frac{1}{n}\sum_{i=1}^{n}\{\phi(X_{1i})\otimes\hat{\mu}_{x_{2}}(d_{1},X_{1i})\}\right].$$

The estimators \hat{E}_9 and $\hat{\mu}_{x_2}(d_1, x_1)$ are generalized kernel ridge regressions.

Algorithm 5 (Nonparametric estimation of counterfactual distribution embeddings). Denote by \odot the elementwise product. For mediation analysis denote the kernel matrices $K_{DD}, K_{MM}, K_{XX}, K_{YY} \in \mathbb{R}^{n \times n}$. Then

1.
$$\{\hat{\theta}^{DME}(d,d')\}(y) = \frac{1}{n} \sum_{i=1}^{n} K_{yY}(K_{DD} \odot K_{MM} \odot K_{XX} + n\lambda_8 I)^{-1}$$

 $[K_{Dd'} \odot \{K_{MM}(K_{DD} \odot K_{XX} + n\lambda_1 I)^{-1}(K_{Dd} \odot K_{Xx_i})\} \odot K_{Xx_i}].$

For time-varying analysis, denote the kernel matrices $K_{D_1D_1}$, $K_{D_2D_2}$, $K_{X_1X_1}$, $K_{X_2X_2} \in \mathbb{R}^{n \times n}$ calculated from the observations drawn from P. Denote the kernel matrices $K_{\tilde{D}_1\tilde{D}_1}$, $K_{\tilde{D}_2\tilde{D}_2}$, $K_{\tilde{X}_1\tilde{X}_1}$, $K_{\tilde{X}_2\tilde{X}_2} \in \mathbb{R}^{\tilde{n} \times \tilde{n}}$ calculated from the observations drawn from \tilde{P} . Then

2.
$$\{\hat{\theta}^{DGF}(d_1, d_2)\}(y) = \frac{1}{n} \sum_{i=1}^n K_{yY}(K_{D_1D_1} \odot K_{D_2D_2} \odot K_{X_1X_1} \odot K_{X_2X_2} + n\lambda_9I)^{-1}$$

 $[K_{D_1d_1} \odot K_{D_2d_2} \odot K_{X_1x_{1i}} \odot \{K_{X_2X_2}(K_{D_1D_1} \odot K_{X_1X_1} + n\lambda_4I)^{-1}(K_{D_1d_1} \odot K_{X_1x_{1i}})\}];$

3.
$$\{\hat{\theta}^{DDS}(d_2, d_2; \tilde{P})\}(y) = \frac{1}{\tilde{n}} \sum_{i=1}^{\tilde{n}} K_{yY}(K_{D_1D_1} \odot K_{D_2D_2} \odot K_{X_1X_1} \odot K_{X_2X_2} + n\lambda_9I)^{-1}$$

 $[K_{D_1d_1} \odot K_{D_2d_2} \odot K_{X_1\tilde{x}_{1i}} \odot \{K_{X_2\tilde{X}_2}(K_{\tilde{D}_1\tilde{D}_1} \odot K_{\tilde{X}_1\tilde{X}_1} + \tilde{n}\lambda_5I)^{-1}(K_{\tilde{D}_1d_1} \odot K_{\tilde{X}_1\tilde{x}_{1i}})\}],$

where $(\lambda_1, \lambda_4, \lambda_5, \lambda_8, \lambda_9)$ are ridge regression penalty hyperparameters.

We derive these algorithms in Supplement F. We give theoretical values for $(\lambda_1, \lambda_4, \lambda_5, \lambda_8, \lambda_9)$ that balance bias and variance in Theorem 9 below. Supplement I gives practical tuning procedures to empirically balance bias and variance. Note that $\hat{\theta}^{DDS}$ requires observations of the treatments and covariates from the alternative population \tilde{P} .

Algorithm 5 estimates counterfactual distribution embeddings. The ultimate parameters of interest are counterfactual distributions. We present a deterministic procedure that uses the distribution embedding to provide samples (\tilde{Y}_j) from the distribution. The procedure is a variant of kernel herding [Welling, 2009, Muandet et al., 2021].

Algorithm 6 (Nonparametric estimation of counterfactual distributions). Recall that $\hat{\theta}^{DME}(d, d')$ is a mapping from \mathcal{Y} to \mathbb{R} . Given $\hat{\theta}^{DME}(d, d')$, calculate

1.
$$\tilde{Y}_1 = \operatorname{argmax}_{y \in \mathcal{Y}} \left[\{ \hat{\theta}^{DME}(d, d') \}(y) \right],$$

2. $\tilde{Y}_j = \operatorname{argmax}_{y \in \mathcal{Y}} \left[\{ \hat{\theta}^{DME}(d, d') \}(y) - \frac{1}{j+1} \sum_{\ell=1}^{j-1} k_{\mathcal{Y}}(\tilde{Y}_\ell, y) \right] \text{ for } j > 1.$

Likewise for the other counterfactual distributions, replacing $\hat{\theta}^{DME}(d, d')$ with the other quantities in Algorithm 5.

By this procedure, samples from counterfactual distributions are straightforward to compute. With such samples, one may visualize a histogram as an estimator of the counter-factual density of potential outcomes. Alternatively, one may test statistical hypotheses using the samples (\tilde{Y}_i) .

C.3 Convergence in distribution

Towards a guarantee of uniform consistency, we place regularity conditions on the original spaces as in Assumption 2. We relax the condition that $Y \in \mathbb{R}$ and that it is bounded; instead, we assume $Y \in \mathcal{Y}$, which is a Polish space. We place assumptions on the smoothness of the generalized regression γ_0 and the effective dimension of its RKHS, expressed in terms of the conditional expectation operators (E_8, E_9) . Likewise, we place assumptions on the smoothness of the conditional kernel embeddings and the effective dimensions of their RKHSs. With these assumptions, we arrive at our next theoretical result. **Theorem 9** (Consistency of counterfactual distribution embeddings). Set $(\lambda_1, \lambda_4, \lambda_5, \lambda_8, \lambda_9) = \{n^{-1/(c_1+1/b_1)}, \dots, n^{-1/(c_1+1/b_1)}\}$ which is rate optimal regularization. For mediation analysis, suppose the conditions of Theorem 2 hold as well as Assumption 4 with $\mathcal{A}_8 = \mathcal{Y}$ and $\mathcal{B}_8 = \mathcal{D} \times \mathcal{M} \times \mathcal{X}$. Then

$$\sup_{d,d'\in\mathcal{D}} \|\hat{\theta}^{DME}(d,d') - \check{\theta}_0^{DME}(d,d')\|_{\mathcal{H}_{\mathcal{Y}}} = O_p\left(n^{-\frac{1}{2}\frac{c_8-1}{c_8+1/b_8}} + n^{-\frac{1}{2}\frac{c_1-1}{c_1+1/c_1}}\right).$$

For time-varying analysis, suppose the conditions of Theorem 4 hold as well as Assumption 4 with $\mathcal{A}_9 = \mathcal{Y}$ and $\mathcal{B}_9 = \mathcal{D} \times \mathcal{D} \times \mathcal{X} \times \mathcal{X}$. Then

$$\sup_{d_1,d_2\in\mathcal{D}} \|\hat{\theta}^{DGF}(d_1,d_2) - \check{\theta}_0^{DGF}(d_1,d_2)\|_{\mathcal{H}_{\mathcal{Y}}} = O_p\left(n^{-\frac{1}{2}\frac{c_9-1}{c_9+1/b_9}} + n^{-\frac{1}{2}\frac{c_4-1}{c_4+1/c_4}}\right).$$

If in addition Assumption 13 holds, then

$$\sup_{d_1,d_2\in\mathcal{D}} \|\hat{\theta}^{DDS}(d_1,d_2;\tilde{P}) - \check{\theta}_0^{DDS}(d_1,d_2;\tilde{P})\|_{\mathcal{H}_{\mathcal{Y}}} = O_p\left(n^{-\frac{1}{2}\frac{c_9-1}{c_9+1/b_9}} + \tilde{n}^{-\frac{1}{2}\frac{c_5-1}{c_5+1/b_5}}\right).$$

Exact finite sample rates are given in Supplement G, as well as the explicit specializations of Assumption 4. Again, these rates are at best $n^{-\frac{1}{4}}$ when $(c_1, c_4, c_5, c_8, c_9) = 2$ and $(b_1, b_4, b_5, b_8, b_9) \rightarrow \infty$. Finally, we state an additional regularity condition under which we can prove that the samples (\tilde{Y}_j) calculated from the distribution embeddings weakly converge to the desired distribution.

Assumption 9 (Additional regularity). Assume (i) \mathcal{Y} is locally compact; (ii) $\mathcal{H}_{\mathcal{Y}} \subset \mathcal{C}$, where \mathcal{C} is the space of bounded, continuous, real-valued functions that vanish at infinity.

As discussed by [Simon-Gabriel et al., 2020], the assumptions that \mathcal{Y} is Polish and locally compact impose weak restrictions. In particular, if \mathcal{Y} is a Banach space, then to satisfy both conditions it must be finite dimensional. We arrive at our final result of this section.

Corollary 1 (Weak convergence; Theorem S3 of [Singh et al., 2020]). Suppose the conditions of Theorem 9 hold, as well as Assumption 9. Suppose the samples (\tilde{Y}_j) are calculated for $\theta_0^{DME}(d, d')$ as described in Algorithm 6. Then $(\tilde{Y}_j) \rightsquigarrow \theta_0^{DME}(d, d')$. Likewise for the other counterfactual distributions, replacing $\hat{\theta}^{DME}(d, d')$ with the other quantities in Algorithm 5.

D Time-varying dose response with longer horizons

In the main text, we focus on the time-varying dose response curve with T = 2 time periods. In this supplement, we generalize our approach to T > 2 time periods. In doing so, we also clarify the role of auxiliary Markov assumptions that are common in the literature. In particular, we focus on the time-varying dose response $\theta_0^{GF}(d_{1:T})$ with and without Markov assumptions.

D.1 A generalized decoupling

Previously, Theorem 3 gave the RKHS representation for T = 2. In particular, if $\gamma_0 \in \mathcal{H} = \mathcal{H}_{\mathcal{D}} \otimes \mathcal{H}_{\mathcal{X}} \otimes \mathcal{H}_{\mathcal{X}} \otimes \mathcal{H}_{\mathcal{X}}$ and if both Assumptions 1 and 12 hold then

$$\theta_0^{GF}(d_1, d_2) = \left\langle \gamma_0, \phi(d_1) \otimes \phi(d_2) \otimes \int \{\phi(x_1) \otimes \mu_{x_2}(d_1, x_1)\} \mathrm{d}P(x_1) \right\rangle_{\mathcal{H}},$$
$$\mu_{x_2}(d_1, x_1) = \int \phi(x_2) \mathrm{d}P(x_2|d_1, x_1).$$

Towards a more general result, define the notation $\mathcal{H}_T = \{ \otimes_{t=1}^T (\mathcal{H}_D) \} \otimes \{ \otimes_{t=1}^T (\mathcal{H}_X) \}$ where $\otimes_{t=1}^T (\mathcal{H}_D)$ means the *T*-times tensor product of \mathcal{H}_D . Also define the condensed notation $\phi(d_{1:T}) = \phi(d_1) \otimes \ldots \otimes \phi(d_T)$, so that the feature map of \mathcal{H}_T is $\phi(d_{1:T}) \otimes \phi(x_{1:T})$.

Theorem 10 (Decoupling via sequential kernel embeddings: T > 2). Suppose the conditions of Lemma 2 hold. Further suppose Assumption 1 holds and $\gamma_0 \in \mathcal{H}_T$. Then

$$\theta_0^{GF}(d_{1:T}) = \left\langle \gamma_0, \phi(d_{1:T}) \otimes \mu_{1:T} \{ d_{1:(T-1)} \} \right\rangle_{\mathcal{H}_T},$$

$$\mu_{1:T}\{d_{1:(T-1)}\} = \int \phi(x_{1:T}) \mathrm{d}P(x_1) \prod_{t=2}^T \mathrm{d}P\{x_t | d_{1:(t-1)}, x_{1:(t-1)}\}$$

See Supplement F for the proof. Here, $\mu_{1:T}\{d_{1:(T-1)}\}$ is the sequential kernel embedding in T time periods, generalizing $\mu_{1:2}(d_1) = \int \{\phi(x_1) \otimes \mu_{x_2}(d_1, x_1)\} dP(x_1)$. What remains is an account of the structure of $\mu_{1:T}\{d_{1:(T-1)}\}$, which then implies an estimation procedure for $\hat{\mu}_{1:T}\{d_{1:(T-1)}\}$ and hence $\hat{\theta}^{GF}(d_{1:T}) = \langle \gamma_0, \phi(d_{1:T}) \otimes \hat{\mu}_{1:T}\{d_{1:(T-1)}\}\rangle_{\mathcal{H}_T}$, naturally generalizing Algorithm 2.

D.2 A generalized sequential kernel embedding

Towards this end, we provide a recursive representation of the sequential kernel embedding $\mu_{1:T}\{d_{1:(T-1)}\}$ that suggests a recursive estimator $\hat{\mu}_{1:T}\{d_{1:(T-1)}\}$. Write

$$\begin{split} &\mu_{1:T}\{d_{1:(T-1)}\}\\ &= \int \{\phi(x_1) \otimes \ldots \otimes \phi(x_{T-1}) \otimes \phi(x_T)\} \mathrm{d}P(x_1) \prod_{t=2}^T \mathrm{d}P\{x_t | d_{1:(t-1)}, x_{1:(t-1)}\} \\ &= \int [\phi(x_1) \otimes \ldots \otimes \phi(x_{T-1}) \otimes \mu_T\{d_{1:(T-1)}, x_{1:(T-1)}\}] \mathrm{d}P(x_1) \prod_{t=2}^{T-1} \mathrm{d}P\{x_t | d_{1:(t-1)}, x_{1:(t-1)}\} \\ &= \int [\phi(x_1) \otimes \ldots \otimes \mu_{(T-1):T}\{d_{1:(T-1)}, x_{1:(T-2)}\}] \mathrm{d}P(x_1) \prod_{t=2}^{T-2} \mathrm{d}P\{x_t | d_{1:(t-1)}, x_{1:(t-1)}\}, \end{split}$$

where

$$\mu_T\{d_{1:(T-1)}, x_{1:(T-1)}\} = \int \phi(x_T) dP\{x_T | d_{1:(T-1)}, x_{1:(T-1)}\},\$$
$$\mu_{(T-1):T}\{d_{1:(T-1)}, x_{1:(T-2)}\} = \int [\phi(x_{T-1}) \otimes \mu_T\{d_{1:(T-1)}, x_{1:(T-1)}\}] dP\{x_{T-1} | d_{1:(T-2)}, x_{1:(T-2)}\}.$$

Note that $\mu_T\{d_{1:(T-1)}, x_{1:(T-1)}\}$ is a conditional kernel embedding as before, obtained by projecting $\phi(x_T)$ onto $\phi\{d_{1:(T-1)}\} \otimes \phi\{x_{1:(T-1)}\}$. Meanwhile, $\mu_{(T-1):T}\{d_{1:(T-1)}, x_{1:(T-2)}\}$ is a sequential kernel embedding obtained by projecting $[\phi(x_{T-1}) \otimes \mu_T\{d_{1:(T-1)}, x_{1:(T-1)}\}]$ onto $\phi\{d_{1:(T-2)}\} \otimes \phi\{x_{1:(T-2)}\}$.

One can continue recursively defining $\mu_{t:T}\{d_{1:(T-1)}, x_{1:(t-1)}\}\$ all the way up to $\mu_{1:T}\{d_{1:(T-1)}\}$. This recursive construction implies a recursive estimation procedure in which $\hat{\mu}_{t:T}\{d_{1:(T-1)}, x_{1:(t-1)}\}\$ is estimated all the way up to $\hat{\mu}_{1:T}\{d_{1:(T-1)}\}$. Altogether, estimating the sequential kernel embedding in this way requires T-1 kernel ridge regressions.

D.3 Simplification via Markov assumptions

Next, we consider the setting where T > 2 and auxiliary Markov assumptions hold. We focus on the assumption that the covariates X_t have the Markov property.

Assumption 10 (Markov property). Suppose $P\{x_t | d_{1:(t-1)}, x_{1:(t-1)}\} = P(x_t | d_{t-1}, x_{t-1})$ for $t \in \{2, ..., T\}$.

In words, the distribution of X_t only depends on the immediate history (D_{t-1}, X_{t-1}) ; previous treatments and covariates are conditionally independent. Assumption 10 simplifies the representation of θ_0^{GF} .

Corollary 2 (Decoupling via sequential kernel embeddings: Markov). Suppose the conditions of Lemma 2 hold. Further suppose Assumptions 1 and 10 hold, and $\gamma_0 \in \mathcal{H}_T$. Then

$$\theta_0^{GF}(d_{1:T}) = \left\langle \gamma_0, \phi(d_{1:T}) \otimes \mu_{1:T} \{ d_{1:(T-1)} \} \right\rangle_{\mathcal{H}_T},$$

$$\mu_{1:T}\{d_{1:(T-1)}\} = \int \phi(x_{1:T}) \mathrm{d}P(x_1) \prod_{t=2}^T \mathrm{d}P(x_t | d_{t-1}, x_{t-1}).$$

See Supplement F for the proof. Here, $\mu_{1:T}\{d_{1:(T-1)}\}\$ is the sequential kernel embedding in T time periods, with limited dependence across time periods. Finally, we revisit the structure of $\mu_{1:T}\{d_{1:(T-1)}\}\$. Write

$$\mu_{1:T}\{d_{1:(T-1)}\} = \int \{\phi(x_1) \otimes \dots \otimes \phi(x_{T-1}) \otimes \phi(x_T)\} dP(x_1) \prod_{t=2}^T dP(x_t | d_{t-1}, x_{t-1}) \\ = \int \{\phi(x_1) \otimes \dots \otimes \phi(x_{T-1}) \otimes \mu_T(d_{T-1}, x_{T-1})\} dP(x_1) \prod_{t=2}^{T-1} dP(x_t | d_{t-1}, x_{t-1}) \\ = \int [\phi(x_1) \otimes \dots \otimes \mu_{(T-1):T}\{d_{(T-2):(T-1)}, x_{T-2}\}] dP(x_1) \prod_{t=2}^{T-2} dP(x_t | d_{t-1}, x_{t-1}),$$

where

$$\mu_T(d_{T-1}, x_{T-1}) = \int \phi(x_T) dP(x_T | d_{T-1}, x_{T-1}),$$

$$\mu_{(T-1):T}\{d_{(T-2):(T-1)}, x_{T-2}\} = \int \{\phi(x_{T-1}) \otimes \mu_T(d_{T-1}, x_{T-1})\} dP(x_{T-1} | d_{T-2}, x_{T-2}).$$

Note that $\mu_T(d_{T-1}, x_{T-1})$ is a conditional kernel embedding as before, obtained by projecting $\phi(x_T)$ onto $\phi(d_{T-1}) \otimes \phi(x_{T-1})$. Meanwhile, $\mu_{(T-1):T}\{d_{(T-2):(T-1)}, x_{T-2}\}$ is a sequential kernel embedding obtained by projecting $[\phi(x_{T-1}) \otimes \mu_T(d_{T-1}, x_{T-1})]$ onto $\phi(d_{T-2}) \otimes \phi(x_{T-2})$.

One can continue recursively defining $\mu_{t:T}\{d_{(t-1):(T-1)}, x_{t-1}\}\$ all the way up to $\mu_{1:T}\{d_{1:(T-1)}\}$. This recursive construction implies a recursive estimation procedure as before. Altogether, estimating the sequential kernel embedding in this way requires T-1 kernel ridge regressions. Compared to the setting without Markov assumptions, each kernel ridge regression involves fewer regressors.

E Identification of incremental responses

In this supplement, we prove identification of incremental response curves under standard identifying assumptions.

E.1 Mediated incremental responses

Assumption 11 (Selection on observables for mediation). Assume

- 1. no interference: if D = d then $M = M^{(d)}$; if D = d and M = m then $Y = Y^{(d,m)}$;
- 2. conditional exchangeability: $\{Y^{(d,m)}\} \perp D \mid X, \{M^{(d)}\} \perp D \mid X, \text{ and } \{Y^{(d,m)}\} \perp M \mid D, X;$
- 3. cross world exchangeability: $\{Y^{(d',m)}\} \perp \{M^{(d)}\} | X;$
- 4. positivity: if f(d, x) > 0 then f(m|d, x) > 0; if f(x) > 0 then f(d|x) > 0, where f(d, x), f(m|d, x) f(x), and f(d|x) are densities.

No interference is also called the stable unit treatment value assumption when there are no hidden versions of treatments. It rules out network effects, also called spillovers. Conditional exchangeability states that conditional on the covariates, the treatment assignment is as good as random. Moreover, conditional on the treatment and covariates, the mediator assignment is as good as random. Cross world exchangeability states that, conditional on covariates, the potential outcomes under one counterfactual treatment value are independent of the potential mediators under a different counterfactual treatment value. Positivity ensures that there is no covariate stratum X = x such that the treatment has a restricted support, and there is no treatment-covariate stratum (D, X) = (d, x) such that the mediator has a restricted support.

Remark 9 (Cross world exchangeability). The cross world exchangeability assumption is the subject of ongoing debate for reasons discussed by e.g. [Robins and Richardson, 2010, Richardson and Robins, 2013, Robins et al., 2022]. The alternative paradigm of interventional counterfactuals described in Remark 1 avoids this assumption. Future work may identify incremental response curves in the interventional paradigm. of Lemma 1. We extend the standard argument from θ_0^{ME} to $\theta_0^{ME,\nabla}$. For the proof, we adopt the nonseparable model notation $Y^{(d',m)} = Y(d',m,\eta)$ and $M^{(d)} = M(d,\eta)$, where η is unobserved heterogeneity. Our innovation is to restructure the argument so that taking the derivative with respect to d' does not lead to additional factors, as it otherwise would by the chain rule. We proceed in steps.

1. Regression. By definition,

$$\gamma_0(d', m, x) = E(Y|D = d', M = m, X = x) = \int Y(d', m, \eta) dP(\eta|d', m, x).$$

By the assumed independences, $P(\eta|d', m, x) = P(\eta|d', x) = P(\eta|x)$. In summary,

$$\gamma_0(d',m,x) = \int Y(d',m,\eta) \mathrm{d}P(\eta|x), \quad \nabla_{d'}\gamma_0(d',m,x) = \int \nabla_{d'}Y(d',m,\eta) \mathrm{d}P(\eta|x).$$

2. Target expression. Beginning with the desired expression,

$$RHS = \int \nabla_{d'} \gamma_0(d', m, x) dP(m|d, x) dP(x)$$
$$= \int \nabla_{d'} Y(d', m, \eta) dP(\eta|x) dP(m|d, x) dP(x)$$

Note that $P(m|d, x) = P\{M(d, \eta)|d, x\} = P\{M(d, \eta)|x\}$. Since $\{M^{(d)}, Y^{(d',m)}\} \perp D|X$ implies $(Y^{d',m}) \perp D|\{M^{(d)}\}, X$

$$P(\eta|x) = P(\eta|d, x) = P\{\eta|d, M(d, \eta), x\} = P\{\eta|M(d, \eta), x\}$$

In summary,

$$RHS = \int \nabla_{d'} Y\{d', M(d,\eta), \eta\} \mathrm{d}P\{\eta | M(d,\eta), x\} \mathrm{d}P\{M(d,\eta) | x\} \mathrm{d}P(x).$$

Conveniently,

$$\int P\{\eta | M(d,\eta), x\} dP\{M(d,\eta) | x\} = \int P\{\eta, M(d,\eta) | x\} d\{M(d,\eta)\} = P(\eta | x);$$
$$P(\eta | x)P(x) = P(\eta, x).$$

Therefore

$$RHS = \int \nabla_{d'} Y\{d', M(d,\eta), \eta\} \mathrm{d}P(\eta, x) = \int \nabla_{d'} Y\{d', M(d,\eta), \eta\} \mathrm{d}P(\eta) = LHS.$$

E.2 Time-varying incremental responses

Assumption 12 (Sequential selection on observables). Assume

- 1. no interference: if $D_{1:T} = d_{1:T}$ then $Y = Y^{(d_{1:T})}$;
- 2. conditional exchangeability: $\{Y^{(d_{1:T})}\} \perp D_t | D_{1:(t-1)}, X_{1:t}, \text{ for all } 1 \leq t \leq T;$
- 3. positivity: if $f\{d_{1:(t-1)}, x_{1:t}\} > 0$ then $f\{d_t | d_{1:(t-1)}, x_{1:t}\} > 0$, where $f\{d_{1:(t-1)}, x_{1:t}\}$ and $f\{d_t | d_{1:(t-1)}, x_{1:t}\}$ are densities.

Assumption 12 is a sequential generalization of the standard selection on observables [Rosenbaum and Rubin, 1983]. To handle θ_0^{DS} , we use a standard assumption in transfer learning [Pearl and Bareinboim, 2014].

Assumption 13 (Distribution shift). Assume

- 1. $\tilde{P}(Y, D_{1:T}, X_{1:T}) = P(Y|D_{1:T}, X_{1:T})\tilde{P}(D_{1:T}, X_{1:T});$
- 2. $\tilde{P}(D_{1:T}, X_{1:T})$ is absolutely continuous with respect to $P(D_{1:T}, X_{1:T})$.

The difference between P and \tilde{P} is only in the distribution of the treatments and covariates. Moreover, the support of P contains the support of \tilde{P} . An immediate consequence is that the regression function $\gamma_0(d_{1:T}, x_{1:T}) = E(Y|D_{1:T} = d_{1:T}, X_{1:T} = x_{1:T})$ remains the same across the different populations P and \tilde{P} .

of Lemma 2. We extend the standard argument from θ_0^{GF} to $\theta_0^{GF,\nabla}$. For clarity, we focus on the case with T = 2 and we adopt the nonseparable model notation $Y^{(d_1,d_2)} = Y(d_1, d_2, \eta)$, where η is unobserved heterogeneity. As before, our innovation is to restructure the argument so that taking the derivative with respect to d_2 does not lead to additional factors, as it otherwise would by chain rule. The argument for θ_0^{DS} is identical. We proceed in steps.

1. Regression. By definition,

$$\gamma_0(d_1, d_2, x_1, x_2) = E(Y|D_1 = d_1, D_2 = d_2, X_1 = x_1, X_2 = x_2)$$
$$= \int Y(d_1, d_2, \eta) dP(\eta|d_1, d_2, x_1, x_2).$$

By the assumed independences, $P(\eta|d_1, d_2, x_1, x_2) = P(\eta|d_1, x_1, x_2)$. In summary,

$$\gamma_0(d_1, d_2, x_1, x_2) = \int Y(d_1, d_2, \eta) dP(\eta | d_1, x_1, x_2),$$

$$\nabla_{d_2} \gamma_0(d_1, d_2, x_1, x_2) = \int \nabla_{d_2} Y(d_1, d_2, \eta) dP(\eta | d_1, x_1, x_2).$$

2. Target expression. Beginning with the desired expression,

$$RHS = \int \nabla_{d_2} \gamma_0(d_1, d_2, x_1, x_2) dP(x_1) dP(x_2|d_1, x_1)$$

=
$$\int \nabla_{d_2} Y(d_1, d_2, \eta) dP(\eta|d_1, x_1, x_2) dP(x_1) dP(x_2|d_1, x_1).$$

Conveniently,

$$\int P(\eta|d_1, x_1, x_2) dP(x_2|d_1, x_1) = \int P(x_2, \eta|d_1, x_1) dx_2 = P(\eta|x_1);$$
$$P(\eta|x_1)P(x_1) = P(\eta, x_1).$$

Therefore

$$RHS = \int \nabla_{d_2} Y(d_1, d_2, \eta) \mathrm{d}P(\eta, x_1) = \int \nabla_{d_2} Y(d_1, d_2, \eta) \mathrm{d}P(\eta) = LHS.$$

F Algorithm derivation

In this supplement, we derive the closed form solutions for (i) mediated responses, (ii) timevarying dose responses, and (iii) counterfactual distributions. We also provide alternative closed form expressions that run faster in statistical software.

F.1 Mediated response curves

of Theorem 1. In Assumption 1, we impose that the scalar kernels are bounded. This assumption has several implications. First, the feature maps are Bochner integrable [Steinwart and Christmann, 2008, Definition A.5.20]. Bochner integrability permits us to interchange the expectation and inner product. Second, the kernel embeddings exist. Third,

the product kernel is also bounded and hence the tensor product RKHS inherits these favorable properties. Therefore

$$\begin{aligned} \theta_0^{ME}(d,d') &= \int \gamma_0(d',m,x) \mathrm{d}P(m|d,x) \mathrm{d}P(x) \\ &= \int \langle \gamma_0, \phi(d') \otimes \phi(m) \otimes \phi(x) \rangle_{\mathcal{H}} \mathrm{d}P(m|d,x) \mathrm{d}P(x) \\ &= \int \left\langle \gamma_0, \phi(d') \otimes \int \phi(m) \mathrm{d}P(m|d,x) \otimes \phi(x) \right\rangle_{\mathcal{H}} \mathrm{d}P(x) \\ &= \int \langle \gamma_0, \phi(d') \otimes \mu_m(d,x) \otimes \phi(x) \rangle_{\mathcal{H}} \mathrm{d}P(x) \\ &= \left\langle \gamma_0, \phi(d') \otimes \int \{\mu_m(d,x) \otimes \phi(x)\} \mathrm{d}P(x) \right\rangle_{\mathcal{H}}. \end{aligned}$$

By [Steinwart and Christmann, 2008, Lemma 4.34], the derivative feature map $\nabla_d \phi(d)$ exists, is continuous, and is Bochner integrable since $\kappa'_d < \infty$. Therefore the derivation remains valid for incremental responses.

of Algorithm 1. By standard arguments [Kimeldorf and Wahba, 1971]

$$\hat{\gamma}(d,m,x) = \langle \hat{\gamma}, \phi(d) \otimes \phi(m) \otimes \phi(x) \rangle_{\mathcal{H}}$$
$$= Y^{\top} (K_{DD} \odot K_{MM} \odot K_{XX} + n\lambda I)^{-1} (K_{Dd} \odot K_{Mm} \odot K_{Xx}).$$

By [Singh et al., 2019, Algorithm 1], write the conditional kernel embedding as

$$\hat{\mu}_m(d,x) = K_{\cdot M}(K_{DD} \odot K_{XX} + n\lambda_1 I)^{-1}(K_{Dd} \odot K_{Xx}).$$

Therefore

$$\frac{1}{n}\sum_{i=1}^{n} [\hat{\mu}_m(d, X_i) \otimes \phi(X_i)] = \frac{1}{n}\sum_{i=1}^{n} [\{K_{\cdot M}(K_{DD} \odot K_{XX} + n\lambda_1 I)^{-1}(K_{Dd} \odot K_{Xx_i})\} \otimes \phi(X_i)],$$

and

$$\hat{\theta}^{ME}(d,d') = \langle \hat{\gamma}, \phi(d') \otimes \frac{1}{n} \sum_{i=1}^{n} [\hat{\mu}_m(d,X_i) \otimes \phi(X_i)] \rangle_{\mathcal{H}}$$
$$= \frac{1}{n} \sum_{i=1}^{n} Y^{\top} (K_{DD} \odot K_{MM} \odot K_{XX} + n\lambda I)^{-1}$$
$$[K_{Dd'} \odot \{K_{MM}(K_{DD} \odot K_{XX} + n\lambda_1 I)^{-1} (K_{Dd} \odot K_{Xx_i})\} \odot K_{Xx_i}].$$

For incremental responses, simply replace $\hat{\gamma}(d, m, x)$ with

$$\nabla_d \hat{\gamma}(d, m, x) = \langle \hat{\gamma}, \nabla_d \phi(d) \otimes \phi(m) \otimes \phi(x) \rangle_{\mathcal{H}}$$
$$= Y^\top (K_{DD} \odot K_{MM} \odot K_{XX} + n\lambda I)^{-1} (\nabla_d K_{Dd} \odot K_{Mm} \odot K_{Xx}).$$

Algorithm 7 (Details for Algorithm 3). For simplicity, we abstract from sample splitting. Denote the kernel matrices by $K_{DD}, K_{MM}, K_{XX} \in \mathbb{R}^{n \times n}$. Then

1.
$$\hat{\gamma}(d, m, x) = Y^{\top}(K_{DD} \odot K_{MM} \odot K_{XX} + n\lambda I)^{-1}(K_{Dd} \odot K_{Mm} \odot K_{Xx}),$$

2. $\hat{\pi}(x) = D^{\top}(K_{XX} + n\lambda_2 I)^{-1}K_{Xx},$

3.
$$\hat{\rho}(m,x) = D^{\top}(K_{MM} \odot K_{XX} + n\lambda_3 I)^{-1}(K_{Mm} \odot K_{Xx}).$$

F.2 Time-varying dose response curves

of Theorem 3. Assumption 1 implies Bochner integrability, which permits us to interchange the expectation and inner product. Therefore

$$\begin{aligned} \theta_0^{GF}(d_1, d_2) &= \int \gamma_0(d_1, d_2, x_1, x_2) \mathrm{d}P(x_2 | d_1, x_1) \mathrm{d}P(x_1) \\ &= \int \langle \gamma_0, \phi(d_1) \otimes \phi(d_2) \otimes \phi(x_1) \otimes \phi(x_2) \rangle_{\mathcal{H}} \mathrm{d}P(x_2 | d_1, x_1) \mathrm{d}P(x_1) \\ &= \int \left\langle \gamma_0, \phi(d_1) \otimes \phi(d_2) \otimes \phi(x_1) \otimes \int \phi(x_2) \mathrm{d}P(x_2 | d_1, x_1) \right\rangle_{\mathcal{H}} \mathrm{d}P(x_1) \\ &= \int \langle \gamma_0, \phi(d_1) \otimes \phi(d_2) \otimes \phi(x_1) \otimes \mu_{x_2}(d_1, x_1) \rangle_{\mathcal{H}} \mathrm{d}P(x_1) \\ &= \left\langle \gamma_0, \phi(d_1) \otimes \phi(d_2) \otimes \int \{\phi(x_1) \otimes \mu_{x_2}(d_1, x_1)\} \mathrm{d}P(x_1) \right\rangle_{\mathcal{H}}. \end{aligned}$$

The argument for θ_0^{DS} is identical.

of Theorem 10. Assumption 1 implies Bochner integrability, which permits us to interchange

the expectation and inner product. Therefore

$$\begin{aligned} \theta_0^{GF}(d_{1:T}) &= \int \gamma_0(d_{1:T}, x_{1:T}) \mathrm{d}P(x_1) \prod_{t=2}^T \mathrm{d}P\{x_t | d_{1:(t-1)}, x_{1:(t-1)}\} \\ &= \int \langle \gamma_0, \phi(d_{1:T}) \otimes \phi(x_{1:T}) \rangle_{\mathcal{H}_T} \mathrm{d}P(x_1) \prod_{t=2}^T \mathrm{d}P\{x_t | d_{1:(t-1)}, x_{1:(t-1)}\} \\ &= \left\langle \gamma_0, \phi(d_{1:T}) \otimes \int \phi(x_{1:T}) \mathrm{d}P(x_1) \prod_{t=2}^T \mathrm{d}P\{x_t | d_{1:(t-1)}, x_{1:(t-1)}\} \right\rangle_{\mathcal{H}_T} \\ &= \langle \gamma_0, \phi(d_{1:T}) \otimes \mu_{1:T}\{d_{1:(T-1)}\} \rangle_{\mathcal{H}_T}. \end{aligned}$$

of Corollary 2. The result is immediate from Theorem 10 and Assumption 10. of Algorithm 2. By standard arguments [Kimeldorf and Wahba, 1971]

$$\begin{split} \hat{\gamma}(d_1, d_2, x_1, x_2) \\ &= \langle \hat{\gamma}, \phi(d_1) \otimes \phi(d_2) \otimes \phi(x_1) \otimes \phi(x_2) \rangle_{\mathcal{H}} \\ &= Y^\top (K_{D_1 D_1} \odot K_{D_2 D_2} \odot K_{X_1 X_1} \odot K_{X_2 X_2} + n\lambda I)^{-1} (K_{D_1 d_1} \odot K_{D_2 d_2} \odot K_{X_1 x_1} \odot K_{X_2 x_2}). \end{split}$$

By [Singh et al., 2019, Algorithm 1], write the conditional kernel embedding as

$$\hat{\mu}_{x_2}(d_1, x_1) = K_{X_2}(K_{D_1D_1} \odot K_{X_1X_1} + n\lambda_4 I)^{-1}(K_{D_1d_1} \odot K_{X_1x_1}).$$

Therefore

$$\frac{1}{n} \sum_{i=1}^{n} [\phi(X_{1i}) \otimes \hat{\mu}_{x_2}(d_1, X_{1i})] \\= \frac{1}{n} \sum_{i=1}^{n} [\phi(X_{1i}) \otimes \{K_{\cdot X_2}(K_{D_1 D_1} \odot K_{X_1 X_1} + n\lambda_4 I)^{-1}(K_{D_1 d_1} \odot K_{X_1 x_{1i}})\}]$$

and

$$\hat{\theta}^{GF}(d_1, d_2) = \langle \hat{\gamma}, \phi(d_1) \otimes \phi(d_2) \otimes \frac{1}{n} \sum_{i=1}^n [\phi(X_{1i}) \otimes \hat{\mu}_{x_2}(d_1, X_{1i})] \rangle_{\mathcal{H}}$$

$$= \frac{1}{n} \sum_{i=1}^n Y^\top (K_{D_1 D_1} \odot K_{D_2 D_2} \odot K_{X_1 X_1} \odot K_{X_2 X_2} + n\lambda I)^{-1}$$

$$[K_{D_1 d_1} \odot K_{D_2 d_2} \odot K_{X_1 x_{1i}} \odot \{ K_{X_2 X_2} (K_{D_1 D_1} \odot K_{X_1 X_1} + n\lambda_4 I)^{-1} (K_{D_1 d_1} \odot K_{X_1 x_{1i}}) \}].$$

The argument for θ_0^{DS} is identical.

Algorithm 8 (Details for Algorithm 4). For simplicity, we abstract from sample splitting. Denote the kernel matrices by $K_{D_1D_1}, K_{D_2D_2}, K_{X_1X_1}, K_{X_2X_2} \in \mathbb{R}^{n \times n}$ calculated from observations drawn from the population P. Then

1. $\hat{\gamma}(d_1, d_2, x_1, x_2) = Y^{\top}(K_{D_1 D_1} \odot K_{D_2 D_2} \odot K_{X_1 X_1} \odot K_{X_2 X_2} + n\lambda I)^{-1}(K_{D_1 d_1} \odot K_{D_2 d_2} \odot K_{X_1 x_1} \odot K_{X_2 x_2}),$

2.
$$\hat{\pi}(x_1) = D_1^{\top} (K_{X_1 X_1} + n\lambda_6 I)^{-1} K_{X_1 x_1},$$

3.
$$\hat{\rho}(d_1, x_1, x_2) = D_2^\top (K_{D_1 D_1} \odot K_{X_1 X_1} \odot K_{X_2 X_2} + n\lambda_7 I)^{-1} (K_{D_1 d_1} \odot K_{X_1 x_1} \odot K_{X_2 x_2}).$$

F.3 Counterfactual distributions

of Theorem 8. The argument is analogous to those in Theorems 1 and 3, recognizing that in the distributional setting

$$\gamma_0(d, m, x) = E_8^* \{ \phi(d) \otimes \phi(m) \otimes \phi(x) \},$$

$$\gamma_0(d_1, d_2, x_1, x_2) = E_9^* \{ \phi(d_1) \otimes \phi(d_2) \otimes \phi(x_1) \otimes \phi(x_2) \}.$$

of Algorithm 5. The argument is analogous to those in Algorithms 1 and 2 appealing to [Singh et al., 2019, Algorithm 1], which gives

$$\hat{\gamma}(d, m, x) = \hat{E}_{8}^{*}[\phi(d) \otimes \phi(m) \otimes \phi(x)]$$

$$= K_{\cdot Y}(K_{DD} \odot K_{MM} \odot K_{XX} + n\lambda_{8}I)^{-1}(K_{Dd} \odot K_{Mm} \odot K_{Xx}),$$

$$\hat{\gamma}(d_{1}, d_{2}, x_{1}, x_{2}) = \hat{E}_{9}^{*}\{\phi(d_{1}) \otimes \phi(d_{2}) \otimes \phi(x_{1}) \otimes \phi(x_{2})\}$$

$$= K_{\cdot Y}(K_{D_{1}D_{1}} \odot K_{D_{2}D_{2}} \odot K_{X_{1}X_{1}} \odot K_{X_{2}X_{2}} + n\lambda_{9}I)^{-1}$$

$$(K_{D_{1}d_{1}} \odot K_{D_{2}d_{2}} \odot K_{X_{1}X_{1}} \odot K_{X_{2}x_{2}}).$$

F.4 Alternative closed form

While the closed form expressions above are intuitive, alternative closed form expressions may run faster in statistical software. The expressions for $\hat{\theta}^{ME}$ in Algorithm 1 and for $\hat{\theta}^{GF}$ and $\hat{\theta}^{DS}$ in Algorithm 2 require the summation over *n* terms, each of which is a vector in \mathbb{R}^n . This step is a computational bottleneck since looping is much slower than matrix multiplication in many modern programming languages such as MATLAB and Python. Here, we present alternative closed form expressions which replace the summations with matrix multiplications. In experiments, these alternative expressions run about 10^2 times faster. Although both the original and alternative expressions involve $O(n^3)$ computations, the alternative expressions run faster in numerical packages due to the efficient implementation of matrix multiplication.

We present a lemma to derive the alternative expressions. Let $\mathbb{1}_n \in \mathbb{R}^n$ be vector of ones.

Lemma 5 (Matrix and elementwise products). If $A \in \mathbb{R}^{n \times n}$ and $a, b \in \mathbb{R}^n$ then

$$A(a \odot b) = \{A \odot (\mathbb{1}_n a^{\top})\}b, \quad (Aa) \odot b = \{A \odot (b \mathbb{1}_n^{\top})\}a.$$

Proof. The result is immediate from the definitions of the matrix and elementwise products. \Box

Equipped with Lemma 5, we provide alternative expressions for $\hat{\theta}^{ME}$, $\hat{\theta}^{GF}$, and $\hat{\theta}^{DS}$.

Algorithm 9 (Alternative estimation of mediated response curves). Denote the kernel matrices by $K_{DD}, K_{MM}, K_{XX} \in \mathbb{R}^{n \times n}$. Mediated response estimators have closed forms based on

$$\hat{\theta}^{ME}(d,d') = Y^{\top} (K_{DD} \odot K_{MM} \odot K_{XX} + n\lambda I)^{-1} \\ \left[K_{Dd'} \odot \left\{ K_{MM} (K_{DD} \odot K_{XX} + n\lambda_1 I)^{-1} \odot \frac{1}{n} K_{XX}^2 \right\} K_{Dd} \right],$$

where (λ, λ_1) are ridge regression penalty parameters.

Proof. Denote

$$R_1 = Y^{\top} (K_{DD} \odot K_{MM} \odot K_{XX} + n\lambda I)^{-1}, \quad R_2 = K_{MM} (K_{DD} \odot K_{XX} + n\lambda_1 I)^{-1}$$

Then by Algorithm 1 and Lemma 5, we have

$$\begin{aligned} \hat{\theta}^{ME}(d,d') &= \frac{1}{n} \sum_{i=1}^{n} R_1 \{ K_{Dd'} \odot R_2(K_{Xx_i} \odot K_{Dd}) \odot K_{Xx_i} \} \\ &= \frac{1}{n} \sum_{i=1}^{n} R_1 [K_{Dd'} \odot \{ (R_2 \odot \mathbb{1}_n K_{Xx_i}^\top) K_{Dd} \} \odot K_{Xx_i}] \\ &= \frac{1}{n} \sum_{i=1}^{n} R_1 \{ K_{Dd'} \odot (R_2 \odot \mathbb{1}_n K_{Xx_i}^\top \odot K_{Xx_i} \mathbb{1}_n^\top) K_{Dd} \} \\ &= R_1 \left\{ K_{Dd'} \odot \left(R_2 \odot \frac{1}{n} \sum_{i=1}^{n} K_{Xx_i} K_{Xx_i}^\top \right) K_{Dd} \right\} \\ &= R_1 \left\{ K_{Dd'} \odot \left(R_2 \odot \frac{1}{n} K_{Xx_i}^2 \right) K_{Dd} \right\}. \end{aligned}$$
use the identity $\mathbb{1}_n K_{Xx_i}^\top \odot K_{Xx_i} \mathbb{1}_n^\top = K_{Xx_i} K_{Xx_i}^\top. \Box$

Note that we use the identity $\mathbb{1}_n K_{Xx_i}^{\perp} \odot K_{Xx_i} \mathbb{1}_n^{\perp} = K_{Xx_i} K_{Xx_i}^{\perp}$.

Algorithm 10 (Alternative estimation of time-varying response curves). Denote the kernel matrices by $K_{D_1D_1}, K_{D_2D_2}, K_{X_1X_1}, K_{X_2X_2} \in \mathbb{R}^{n \times n}$ calculated from observations drawn from P. Denote the kernel matrices $K_{\tilde{D}_1\tilde{D}_1}, K_{\tilde{D}_2\tilde{D}_2}, K_{\tilde{X}_1\tilde{X}_1}, K_{\tilde{X}_2\tilde{X}_2} \in \mathbb{R}^{n \times n}$ calculated from observations drawn from \tilde{P} . Time-varying response curve estimators have the closed form solutions

$$\begin{aligned} 1. \ \hat{\theta}^{GF} &= Y^{\top} (K_{D_1 D_1} \odot K_{D_2 D_2} \odot K_{X_1 X_1} \odot K_{X_2 X_2} + n\lambda I)^{-1} \\ & [K_{D_1 d_1} \odot K_{D_2 d_2} \odot \{K_{X_2 X_2} (K_{D_1 D_1} \odot K_{X_1 X_1} + n\lambda_4 I)^{-1} \odot \frac{1}{n} K_{X_1 X_1}^2 \} K_{D_1 d_1}], \\ 2. \ \hat{\theta}^{DS} &= Y^{\top} (K_{D_1 D_1} \odot K_{D_2 D_2} \odot K_{X_1 X_1} \odot K_{X_2 X_2} + n\lambda I)^{-1} \\ & [K_{D_1 d_1} \odot K_{D_2 d_2} \odot \{K_{X_2 \tilde{X}_2} (K_{\tilde{D}_1 \tilde{D}_1} \odot K_{\tilde{X}_1 \tilde{X}_1} + n\lambda_5 I)^{-1} \odot \frac{1}{n} (K_{X_1 \tilde{X}_1} K_{\tilde{X}_1 \tilde{X}_1}) \} K_{\tilde{D}_1 d_1}], \end{aligned}$$

where $(\lambda, \lambda_4, \lambda_5)$ are ridge regression penalty parameters.

Proof. The argument is analogous to the derivation of Algorithm 9.

G Nonparametric consistency proofs

In this supplement, we (i) present an equivalent definition of smoothness and specialize the smoothness condition in various settings; (ii) present technical lemmas for regression, unconditional kernel embeddings, and conditional kernel embeddings; (iii) appeal to these lemmas to prove uniform consistency for mediation analysis and time-varying dose response curves as well as convergence in distribution for counterfactual distributions.

G.1 Representations of smoothness

Alternative representations. Consider the notation of Section 3.

Remark 10 (Spectrum of L). $Lf = \sum_{j=1}^{\infty} \eta_j \langle \varphi_j, f \rangle_{\mathbb{L}^2_{\nu}(\mathcal{W})} \cdot \varphi_j$

Remark 11 (RKHS as a subset of \mathbb{L}^2). To interpret how the RKHS \mathcal{H} compares to $\mathbb{L}^2_{\nu}(\mathcal{W})$, we express both function spaces in terms of the orthonormal basis (φ_j) . In other words, we present the spectral view of the RKHS. For any $f, g \in \mathbb{L}^2_{\nu}(\mathcal{W})$, write $f = \sum_{j=1}^{\infty} f_j \varphi_j$ and $g = \sum_{j=1}^{\infty} g_j \varphi_j$. Then

$$\mathbb{L}^{2}_{\nu}(\mathcal{W}) = \left(f = \sum_{j=1}^{\infty} f_{j}\varphi_{j} : \sum_{j=1}^{\infty} f_{j}^{2} < \infty\right), \quad \langle f, g \rangle_{\mathbb{L}^{2}_{\nu}(\mathcal{W})} = \sum_{j=1}^{\infty} f_{j}g_{j};$$
$$\mathcal{H} = \left(f = \sum_{j=1}^{\infty} f_{j}\varphi_{j} : \sum_{j=1}^{\infty} \frac{f_{j}^{2}}{\eta_{j}} < \infty\right), \quad \langle f, g \rangle_{\mathcal{H}} = \sum_{j=1}^{\infty} \frac{f_{j}g_{j}}{\eta_{j}}.$$

Lemma 6 (Smoothness; Remark 2 of [Caponnetto and De Vito, 2007]). If the input measure and Mercer measure are the same then there are equivalent formalisms for the smoothness conditions in Assumptions 3 and 4.

- 1. Smoothness in Assumption 3 holds if and only if the regression γ_0 is a particularly smooth element of \mathcal{H} . Formally, define the covariance operator T for \mathcal{H} . We assume there exists $g \in \mathcal{H}$ such that $\gamma_0 = T^{\frac{c-1}{2}}g$, $c \in (1, 2]$, and $\|g\|_{\mathcal{H}}^2 \leq \zeta$.
- 2. Smoothness in Assumption 4 holds if and only if the conditional expectation operator E_{ℓ} is a particularly smooth element of $\mathcal{L}_2(\mathcal{H}_{\mathcal{A}_{\ell}}, \mathcal{H}_{\mathcal{B}_{\ell}})$. Formally, define the covariance operator $T_{\ell} = E\{\phi(B_{\ell}) \otimes \phi(B_{\ell})\}$ for $\mathcal{L}_2(\mathcal{H}_{\mathcal{A}_{\ell}}, \mathcal{H}_{\mathcal{B}_{\ell}})$. We assume there exists $G_{\ell} \in \mathcal{L}_2(\mathcal{H}_{\mathcal{A}_{\ell}}, \mathcal{H}_{\mathcal{B}_{\ell}})$ such that $E_{\ell} = (T_{\ell})^{\frac{c_{\ell}-1}{2}} \circ G_{\ell}, c_{\ell} \in (1, 2], \text{ and } \|G_{\ell}\|^2_{\mathcal{L}_2(\mathcal{H}_{\mathcal{A}_{\ell}}, \mathcal{H}_{\mathcal{B}_{\ell}})} \leq \zeta_{\ell}$.

Remark 12 (Assumption 3). The covariance operator T for the RKHS \mathcal{H} depends on the setting;

- 1. for mediation analysis: $T = E[\{\phi(D) \otimes \phi(M) \otimes \phi(X)\} \otimes \{\phi(D) \otimes \phi(M) \otimes \phi(X)\}];$
- 2. for time-varying analysis: $T = E[\{\phi(D_1) \otimes \phi(D_2) \otimes \phi(X_1) \otimes \phi(X_2)\} \otimes \{\phi(D_1) \otimes \phi(D_2) \otimes \phi(X_1) \otimes \phi(X_2)\}].$

Remark 13 (Assumption 4). [Singh et al., 2019] show that T_{ℓ} and its powers are well defined under Assumption 1. The spaces \mathcal{A}_{ℓ} and \mathcal{B}_{ℓ} depend on the setting.

- 1. For mediation analysis,
 - (a) in the kernel embedding $\mu_m(d, x)$: $\mathcal{A}_1 = \mathcal{M}$ and $\mathcal{B}_1 = \mathcal{D} \times \mathcal{X}$;
 - (b) in the regression operator E_8 : $\mathcal{A}_8 = \mathcal{Y}$ and $\mathcal{B}_8 = \mathcal{D} \times \mathcal{M} \times \mathcal{X}$.
- 2. For time-varying analysis,
 - (a) in the kernel embedding $\mu_{x_2}(d_1, x_1)$: $\mathcal{A}_4 = \mathcal{X}$ and $\mathcal{B}_4 = \mathcal{D} \times \mathcal{X}$;
 - (b) in the kernel embedding $\nu_{x_2}(d_1, x_1)$: $\mathcal{A}_5 = \mathcal{X}$ and $\mathcal{B}_5 = \mathcal{D} \times \mathcal{X}$;
 - (c) in the regression operator E_9 : $\mathcal{A}_9 = \mathcal{Y}$ and $\mathcal{B}_9 = \mathcal{D} \times \mathcal{D} \times \mathcal{X} \times \mathcal{X}$.

Explicit specializations.

Assumption 14 (Smoothness of the kernel embedding $\mu_m(d, x)$). Assume the following.

- 1. The conditional expectation operator E_1 is well specified as a Hilbert–Schmidt operator between RKHSs, i.e. $E_1 \in \mathcal{L}_2(\mathcal{H}_M, \mathcal{H}_D \otimes \mathcal{H}_X)$, where $E_1 : \mathcal{H}_M \to \mathcal{H}_D \otimes \mathcal{H}_X$, $f(\cdot) \mapsto E\{f(M) | D = \cdot, X = \cdot\}$.
- 2. The conditional expectation operator is a particularly smooth element of $\mathcal{L}_2(\mathcal{H}_{\mathcal{M}}, \mathcal{H}_{\mathcal{D}} \otimes \mathcal{H}_{\mathcal{X}})$. Formally, define the covariance operator $T_1 = E[\{\phi(D) \otimes \phi(X)\} \otimes \{\phi(D) \otimes \phi(X)\}]$ for $\mathcal{L}_2(\mathcal{H}_{\mathcal{M}}, \mathcal{H}_{\mathcal{D}} \otimes \mathcal{H}_{\mathcal{X}})$. We assume there exists $G_1 \in \mathcal{L}_2(\mathcal{H}_{\mathcal{M}}, \mathcal{H}_{\mathcal{D}} \otimes \mathcal{H}_{\mathcal{X}})$ such that $E_1 = (T_1)^{\frac{c_1-1}{2}} \circ G_1, c_1 \in (1, 2], \text{ and } ||G_1||^2_{\mathcal{L}_2(\mathcal{H}_{\mathcal{M}}, \mathcal{H}_{\mathcal{D}} \otimes \mathcal{H}_{\mathcal{X}})} \leq \zeta_1$.

Assumption 15 (Smoothness of the kernel embedding $\mu_{x_2}(d_1, x_1)$). Assume the following.

- 1. The conditional expectation operator E_4 is well specified as a Hilbert–Schmidt operator between RKHSs, i.e. $E_4 \in \mathcal{L}_2(\mathcal{H}_{\mathcal{X}}, \mathcal{H}_{\mathcal{D}} \otimes \mathcal{H}_{\mathcal{X}})$, where $E_4 : \mathcal{H}_{\mathcal{X}} \to \mathcal{H}_{\mathcal{D}} \otimes \mathcal{H}_{\mathcal{X}}, f(\cdot) \mapsto E\{f(X_2) | D_1 = \cdot, X_1 = \cdot\}.$
- 2. The conditional expectation operator is a particularly smooth element of $\mathcal{L}_2(\mathcal{H}_{\mathcal{X}}, \mathcal{H}_{\mathcal{D}} \otimes \mathcal{H}_{\mathcal{X}})$. Formally, define the covariance operator $T_4 = E[\{\phi(D_1) \otimes \phi(X_1)\} \otimes \{\phi(D_1) \otimes \phi(X_1)\}]$ for $\mathcal{L}_2(\mathcal{H}_{\mathcal{X}}, \mathcal{H}_{\mathcal{D}} \otimes \mathcal{H}_{\mathcal{X}})$. We assume there exists $G_4 \in \mathcal{L}_2(\mathcal{H}_{\mathcal{X}}, \mathcal{H}_{\mathcal{D}} \otimes \mathcal{H}_{\mathcal{X}})$ such that $E_4 = (T_4)^{\frac{c_4-1}{2}} \circ G_4$, $c_4 \in (1, 2]$, and $\|G_4\|^2_{\mathcal{L}_2(\mathcal{H}_{\mathcal{X}}, \mathcal{H}_{\mathcal{D}} \otimes \mathcal{H}_{\mathcal{X}})} \leq \zeta_4$.

Assumption 16 (Smoothness of the kernel embedding $\nu_{x_2}(d_1, x_1)$). Assume the following.

- 1. The conditional expectation operator E_5 is well specified as a Hilbert–Schmidt operator between RKHSs, i.e. $E_5 \in \mathcal{L}_2(\mathcal{H}_{\mathcal{X}}, \mathcal{H}_{\mathcal{D}} \otimes \mathcal{H}_{\mathcal{X}})$, where $E_5 : \mathcal{H}_{\mathcal{X}} \to \mathcal{H}_{\mathcal{D}} \otimes \mathcal{H}_{\mathcal{X}}, f(\cdot) \mapsto E_{\tilde{P}}\{f(X_2)|D_1 = \cdot, X_1 = \cdot\}.$
- 2. The conditional expectation operator is a particularly smooth element of $\mathcal{L}_2(\mathcal{H}_{\mathcal{X}}, \mathcal{H}_{\mathcal{D}} \otimes \mathcal{H}_{\mathcal{X}})$. Formally, define the covariance operator $T_5 = E_{\tilde{P}}[\{\phi(D_1) \otimes \phi(X_1)\} \otimes \{\phi(D_1) \otimes \phi(X_1)\}\}$ for $\mathcal{L}_2(\mathcal{H}_{\mathcal{X}}, \mathcal{H}_{\mathcal{D}} \otimes \mathcal{H}_{\mathcal{X}})$. We assume there exists $G_5 \in \mathcal{L}_2(\mathcal{H}_{\mathcal{X}}, \mathcal{H}_{\mathcal{D}} \otimes \mathcal{H}_{\mathcal{X}})$ such that $E_5 = (T_5)^{\frac{c_5-1}{2}} \circ G_5, c_5 \in (1, 2]$, and $\|G_5\|^2_{\mathcal{L}_2(\mathcal{H}_{\mathcal{X}}, \mathcal{H}_{\mathcal{D}} \otimes \mathcal{H}_{\mathcal{X}})} \leq \zeta_5$.

Assumption 17 (Smoothness of the regression operator E_8). Assume the following.

- 1. The conditional expectation operator E_8 is well specified as a Hilbert–Schmidt operator between RKHSs, i.e. $E_8 \in \mathcal{L}_2(\mathcal{H}_{\mathcal{Y}}, \mathcal{H}_{\mathcal{D}} \otimes \mathcal{H}_{\mathcal{M}} \otimes \mathcal{H}_{\mathcal{X}})$, where $E_8 : \mathcal{H}_{\mathcal{Y}} \to \mathcal{H}_{\mathcal{D}} \otimes \mathcal{H}_{\mathcal{M}} \otimes \mathcal{H}_{\mathcal{X}}$, $f(\cdot) \mapsto E\{f(Y) | D = \cdot, M = \cdot, X = \cdot\}$.
- 2. The conditional expectation operator is a particularly smooth element of $\mathcal{L}_2(\mathcal{H}_{\mathcal{Y}}, \mathcal{H}_{\mathcal{D}} \otimes \mathcal{H}_{\mathcal{M}} \otimes \mathcal{H}_{\mathcal{X}})$. Formally, define the covariance operator $T_8 = E[\{\phi(D) \otimes \phi(M) \otimes \phi(M) \otimes \phi(X)\}]$ for $\mathcal{L}_2(\mathcal{H}_{\mathcal{Y}}, \mathcal{H}_{\mathcal{D}} \otimes \mathcal{H}_{\mathcal{M}} \otimes \mathcal{H}_{\mathcal{X}})$. We assume there exists $G_8 \in \mathcal{L}_2(\mathcal{H}_{\mathcal{Y}}, \mathcal{H}_{\mathcal{D}} \otimes \mathcal{H}_{\mathcal{M}} \otimes \mathcal{H}_{\mathcal{X}})$ such that $E_8 = (T_8)^{\frac{c_8-1}{2}} \circ G_8$, $c_8 \in (1,2]$, and $\|G_8\|^2_{\mathcal{L}_2(\mathcal{H}_{\mathcal{Y}}, \mathcal{H}_{\mathcal{D}} \otimes \mathcal{H}_{\mathcal{M}} \otimes \mathcal{H}_{\mathcal{X}})} \leq \zeta_8$.

Assumption 18 (Smoothness of the regression operator E_9). Assume the following.

- 1. The conditional expectation operator E_9 is well specified as a Hilbert–Schmidt operator between RKHSs, i.e. $E_9 \in \mathcal{L}_2(\mathcal{H}_{\mathcal{Y}}, \mathcal{H}_{\mathcal{D}} \otimes \mathcal{H}_{\mathcal{D}} \otimes \mathcal{H}_{\mathcal{X}} \otimes \mathcal{H}_{\mathcal{X}})$, where $E_9 : \mathcal{H}_{\mathcal{Y}} \to \mathcal{H}_{\mathcal{D}} \otimes \mathcal{H}_{\mathcal{D}} \otimes \mathcal{H}_{\mathcal{X}} \otimes \mathcal{H}_{\mathcal{X}}$, $f(\cdot) \mapsto E\{f(Y) | D_1 = \cdot, D_2 = \cdot, X_1 = \cdot, X_2 = \cdot\}$.
- 2. The conditional expectation operator is a particularly smooth element of $\mathcal{L}_2(\mathcal{H}_{\mathcal{Y}}, \mathcal{H}_{\mathcal{D}} \otimes \mathcal{H}_{\mathcal{D}} \otimes \mathcal{H}_{\mathcal{X}} \otimes \mathcal{H}_{\mathcal{X}})$. Formally, define the covariance operator $T_9 = E[\{\phi(D_1) \otimes \phi(D_2) \otimes \phi(X_1) \otimes \phi(X_2)\} \otimes \{\phi(D_1) \otimes \phi(D_2) \otimes \phi(X_1) \otimes \phi(X_2)\}]$ for $\mathcal{L}_2(\mathcal{H}_{\mathcal{Y}}, \mathcal{H}_{\mathcal{D}} \otimes \mathcal{H}_{\mathcal{D}} \otimes \mathcal{H}_{\mathcal{X}} \otimes \mathcal{H}_{\mathcal{X}})$. We assume there exists $G_9 \in \mathcal{L}_2(\mathcal{H}_{\mathcal{Y}}, \mathcal{H}_{\mathcal{D}} \otimes \mathcal{H}_{\mathcal{D}} \otimes \mathcal{H}_{\mathcal{X}} \otimes \mathcal{H}_{\mathcal{X}})$ such that $E_9 = (T_9)^{\frac{c_9-1}{2}} \circ G_9$, $c_9 \in (1, 2]$, and $\|G_9\|^2_{\mathcal{L}_2(\mathcal{H}_{\mathcal{Y}}, \mathcal{H}_{\mathcal{D}} \otimes \mathcal{H}_{\mathcal{X}} \otimes \mathcal{H}_{\mathcal{X}})} \leq \zeta_9$.

Interpreting smoothness for tensor products. Another way to interpret the smoothness assumption for a tensor product RKHS follows from a manipulation of the product kernel. For simplicity, consider $k(w, w') = k_1(w_1, w'_1)k_2(w_2, w'_2)$ where k_1 and k_2 are exponentiated quadratic kernels over $\mathcal{W} \subset \mathbb{R}$. Define the vector of differences v = w - w'. Then

$$k(w, w') = \exp\left(-\frac{1}{2}\frac{v_1^2}{\iota_1^2}\right) \exp\left(-\frac{1}{2}\frac{v_2^2}{\iota_2^2}\right) = \exp\left\{-\frac{1}{2}v^{\top} \begin{pmatrix} \iota_1^{-2} & 0\\ 0 & \iota_2^{-2} \end{pmatrix} v\right\}$$

In summary, the product of exponentiated quadratic kernels over scalars is an exponentiated quadratic kernel over vectors. Therefore a tensor product of exponentiated quadratic RKHSs \mathcal{H}_1 and \mathcal{H}_2 begets an exponentiated quadratic RKHS $\mathcal{H} = \mathcal{H}_1 \otimes \mathcal{H}_2$, for which the smoothness and spectral decay conditions admit their usual interpretation. The same is true whenever the products of kernels beget a recognizable kernel.

G.2 Lemmas

Regression. For expositional purposes, we summarize well known results for the kernel ridge regression estimator $\hat{\gamma}$ of $\gamma_0(w) = E(Y|W = w)$. As in Section 3, we denote the concatenation of the regressors by W. For mediation analysis, W = (D, M, X); for time-varying analysis, $W = (D_1, D_2, X_1, X_2)$. Consider the following notation:

$$\gamma_0 = \underset{\gamma \in \mathcal{H}}{\operatorname{argmin}} \mathcal{E}(\gamma), \quad \mathcal{E}(\gamma) = E[\{Y - \gamma(W)\}^2];$$
$$\hat{\gamma} = \underset{\gamma \in \mathcal{H}}{\operatorname{argmin}} \hat{\mathcal{E}}(\gamma), \quad \hat{\mathcal{E}}(\gamma) = \frac{1}{n} \sum_{i=1}^n \{Y_i - \gamma(W_i)\}^2 + \lambda \|\gamma\|_{\mathcal{H}}^2.$$

We quote a result that verifies the conditions of [Fischer and Steinwart, 2020, Theorem 1.ii]. **Lemma 7** (Regression rate; Proposition S3 of [Singh et al., 2020]). Suppose Assumptions 1, 2, and 3 hold. Set $\lambda = n^{-1/(c+1/b)}$. Then with probability $1 - \delta$, for n sufficiently large,

$$\|\hat{\gamma} - \gamma_0\|_{\mathcal{H}} \le r_{\gamma}(n, \delta, b, c) = C \ln(4/\delta) \cdot n^{-\frac{1}{2}\frac{c-1}{c+1/b}}$$

where C is a constant independent of n and δ .

Unconditional kernel embedding. For expositional purposes, we summarize well known results for the unconditional kernel embedding estimator $\hat{\mu}_w$ of $\mu_w = E\{\phi(W)\}$. We let W be a generic random variable which we instantiate differently for different causal parameters. We quote a result that appeals to Bennett inequality. **Lemma 8** (Kernel embedding rate; Proposition S4 of [Singh et al., 2020]). Suppose Assumptions 1 and 2 hold. Then with probability $1 - \delta$,

$$\|\hat{\mu}_w - \mu_w\|_{\mathcal{H}_{\mathcal{W}}} \le r_\mu(n,\delta) = \frac{4\kappa_w \ln(2/\delta)}{\sqrt{n}}.$$

[Altun and Smola, 2006, Theorem 15] originally prove this rate by McDiarmid inequality. See [Smola et al., 2007, Theorem 2] for an argument via Rademacher complexity. See [Tolstikhin et al., 2017, Proposition A.1] for an improved constant and the proof that the rate is minimax optimal.

Remark 14 (Kernel embedding rate). In various applications, κ_w varies.

1. Mediation analysis: with probability $1 - \delta$, for all $d \in \mathcal{D}$

$$\left\|\frac{1}{n}\sum_{i=1}^{n} \{\mu_m(d, X_i) \otimes \phi(X_i)\} - \int \{\mu_m(d, x) \otimes \phi(x)\} dP(x)\right\|_{\mathcal{H}_{\mathcal{M}} \otimes \mathcal{H}_{\mathcal{X}}}$$
$$\leq r_{\mu}^{ME}(n, \delta) = \frac{4\kappa_m \kappa_x \ln(2/\delta)}{\sqrt{n}}.$$

2. Time-varying analysis:

(a) for
$$\theta_0^{GF}$$
, with probability $1 - \delta$, for all $d_1 \in \mathcal{D}$

$$\left\| \frac{1}{n} \sum_{i=1}^n \{\phi(X_{1i}) \otimes \mu_{x_2}(d_1, X_{1i})\} - \int \{\phi(x_1) \otimes \mu_{x_2}(d_1, x_1)\} dP(x_1) \right\|_{\mathcal{H}_{\mathcal{X}} \otimes \mathcal{H}_{\mathcal{X}}}$$

$$\leq r_{\mu}^{GF}(n, \delta) = \frac{4\kappa_x^2 \ln(2/\delta)}{\sqrt{n}};$$

(b) for θ_0^{DS} , with probability $1 - \delta$, for all $d_1 \in \mathcal{D}$

$$\left\|\frac{1}{n}\sum_{i=1}^{n} \{\phi(\tilde{X}_{1i}) \otimes \mu_{x_2}(d_1, \tilde{X}_{1i})\} - \int \{\phi(x_1) \otimes \mu_{x_2}(d_1, x_1)\} \mathrm{d}\tilde{P}(x_1)\right\|_{\mathcal{H}_{\mathcal{X}} \otimes \mathcal{H}_{\mathcal{X}}}$$
$$\leq r_{\nu}^{DS}(\tilde{n}, \delta) = \frac{4\kappa_x^2 \ln(2/\delta)}{\sqrt{\tilde{n}}}.$$

Conditional expectation operator and conditional kernel embedding. As in Sections 4 and 5 as well as Supplement C, we consider the abstract operator $E_{\ell} \in \mathcal{L}_2(\mathcal{H}_{\mathcal{A}_{\ell}}, \mathcal{H}_{\mathcal{B}_{\ell}})$, where \mathcal{A}_{ℓ} and \mathcal{B}_{ℓ} are spaces that can be instantiated for different causal parameters. Consider the definitions

$$E_{\ell} = \operatorname*{argmin}_{E \in \mathcal{L}_{2}(\mathcal{H}_{\mathcal{A}_{\ell}}, \mathcal{H}_{\mathcal{B}_{\ell}})} \mathcal{E}(E), \quad \mathcal{E}(E) = E[\{\phi(A_{\ell}) - E^{*}\phi(B_{\ell})\}^{2}];$$
$$\hat{E}_{\ell} = \operatorname*{argmin}_{E \in \mathcal{L}_{2}(\mathcal{H}_{\mathcal{A}_{\ell}}, \mathcal{H}_{\mathcal{B}_{\ell}})} \hat{\mathcal{E}}(E), \quad \hat{\mathcal{E}}(E) = \frac{1}{n} \sum_{i=1}^{n} [\phi(A_{\ell i}) - E^{*}\phi(B_{\ell i})]^{2} + \lambda_{\ell} \|E\|_{\mathcal{L}_{2}(\mathcal{H}_{\mathcal{A}_{\ell}}, \mathcal{H}_{\mathcal{B}_{\ell}})}^{2}.$$

Lemma 9 (Conditional kernel embedding rate; Proposition S5 of [Singh et al., 2020]). Suppose Assumptions 1, 2, and 4 hold. Set $\lambda_{\ell} = n^{-1/(c_{\ell}+1/b_{\ell})}$. Then with probability $1 - \delta$, for *n* sufficiently large,

$$\|\hat{E}_{\ell} - E_{\ell}\|_{\mathcal{L}_2} \le r_E(\delta, n, b_{\ell}, c_{\ell}) = C \ln(4/\delta) \cdot n^{-\frac{1}{2}\frac{c_{\ell}-1}{c_{\ell}+1/b_{\ell}}}.$$

Moreover, for all $b \in \mathcal{B}_{\ell}$

$$\|\hat{\mu}_a(b) - \mu_a(b)\|_{\mathcal{H}_{\mathcal{A}_\ell}} \le r_\mu(\delta, n, b_\ell, c_\ell) = \kappa_b \cdot r_E(\delta, n, b_\ell, c_\ell).$$

Remark 15. In various applications, κ_a and κ_b vary.

- 1. For mediation analysis: $\kappa_a = \kappa_m, \ \kappa_b = \kappa_d \kappa_x$.
- 2. For time-varying analysis: $\kappa_a = \kappa_x$, $\kappa_b = \kappa_d \kappa_x$.
- 3. Within counterfactual distributions,
 - (a) for mediation analysis: $\kappa_a = \kappa_y, \ \kappa_b = \kappa_d \kappa_m \kappa_x;$
 - (b) for time-varying analysis: $\kappa_a = \kappa_y, \ \kappa_b = \kappa_d^2 \kappa_x^2$.

G.3 Main results

Appealing to Lemmas 7, 8, and 9 we now prove consistency for (i) mediated responses, (ii) time-varying dose responses, and (iii) counterfactual distributions.

Mediated responses. To lighten notation, define $\Delta_m = \frac{1}{n} \sum_{i=1}^n \{\hat{\mu}_m(d, X_i) \otimes \phi(X_i)\} - \int \{\mu_m(d, x) \otimes \phi(x)\} dP(x).$

Proposition 2 (Intermediate result). Suppose Assumptions 1, 2, and 14 hold. Then with probability $1 - 2\delta$,

$$\|\Delta_m\|_{\mathcal{H}_{\mathcal{M}}\otimes\mathcal{H}_{\mathcal{X}}} \leq \kappa_x \cdot r^{ME}_{\mu}(n,\delta,b_1,c_1) + r^{ME}_{\mu}(n,\delta).$$

Proof. By the triangle inequality,

$$\begin{split} \|\Delta_m\|_{\mathcal{H}_{\mathcal{M}}\otimes\mathcal{H}_{\mathcal{X}}} &\leq \left\|\frac{1}{n}\sum_{i=1}^n \{\hat{\mu}_m(d,X_i)\otimes\phi(X_i)\} - \{\mu_m(d,X_i)\otimes\phi(X_i)\}\right\|_{\mathcal{H}_{\mathcal{M}}\otimes\mathcal{H}_{\mathcal{X}}} \\ &+ \left\|\frac{1}{n}\sum_{i=1}^n \{\mu_m(d,X_i)\otimes\phi(X_i)\} - \int \{\mu_m(d,x)\otimes\phi(x)\}\mathrm{d}P(x)\right\|_{\mathcal{H}_{\mathcal{M}}\otimes\mathcal{H}_{\mathcal{X}}}. \end{split}$$

Focusing on the former term, by Lemma 9

$$\left\|\frac{1}{n}\sum_{i=1}^{n} \{\hat{\mu}_{m}(d, X_{i}) \otimes \phi(X_{i})\} - \{\mu_{m}(d, X_{i}) \otimes \phi(X_{i})\}\right\|_{\mathcal{H}_{\mathcal{M}} \otimes \mathcal{H}_{\mathcal{X}}}$$

$$= \left\|\frac{1}{n}\sum_{i=1}^{n} \{\hat{\mu}_{m}(d, X_{i}) - \mu_{m}(d, X_{i})\} \otimes \phi(X_{i})\right\|_{\mathcal{H}_{\mathcal{M}} \otimes \mathcal{H}_{\mathcal{X}}}$$

$$\leq \kappa_{x} \cdot \sup_{x \in \mathcal{X}} \|\hat{\mu}_{m}(d, x) - \mu_{m}(d, x)\|_{\mathcal{H}_{\mathcal{M}}}$$

$$\leq \kappa_{x} \cdot r_{\mu}^{ME}(n, \delta, b_{1}, c_{1}).$$

Focusing on the latter term, by Lemma 8

$$\left\|\frac{1}{n}\sum_{i=1}^{n} \{\mu_m(d, X_i) \otimes \phi(X_i)\} - \int \{\mu_m(d, x) \otimes \phi(x)\} \mathrm{d}P(x)\right\|_{\mathcal{H}_{\mathcal{M}} \otimes \mathcal{H}_{\mathcal{X}}} \le r_{\mu}^{ME}(n, \delta).$$

of Theorem 2. Observe that

$$\begin{split} \hat{\theta}^{ME}(d,d') &- \theta_0^{ME}(d,d') \\ &= \langle \hat{\gamma}, \phi(d') \otimes \frac{1}{n} \sum_{i=1}^n \{ \hat{\mu}_m(d,X_i) \otimes \phi(X_i) \} \rangle_{\mathcal{H}} - \langle \gamma_0, \phi(d') \otimes \int \{ \mu_m(d,x) \otimes \phi(x) \} \mathrm{d}P(x) \rangle_{\mathcal{H}} \\ &= \langle \hat{\gamma}, \phi(d') \otimes \Delta_m \rangle_{\mathcal{H}} + \langle (\hat{\gamma} - \gamma_0), \phi(d') \otimes \int \{ \mu_m(d,x) \otimes \phi(x) \} \mathrm{d}P(x) \rangle_{\mathcal{H}} \\ &= \langle (\hat{\gamma} - \gamma_0), \phi(d') \otimes \Delta_m \rangle_{\mathcal{H}} \\ &+ \langle \gamma_0, \phi(d') \otimes \Delta_m \rangle_{\mathcal{H}} + \langle (\hat{\gamma} - \gamma_0), \phi(d') \otimes \int \{ \mu_m(d,x) \otimes \phi(x) \} \mathrm{d}P(x) \rangle_{\mathcal{H}}. \end{split}$$

Therefore by Lemmas 7, 8, and 9 as well as Proposition 2, with probability $1 - 3\delta$

$$\begin{aligned} &|\hat{\theta}^{ME}(d,d') - \theta_0^{ME}(d,d')| \\ &\leq \|\hat{\gamma} - \gamma_0\|_{\mathcal{H}} \|\phi(d')\|_{\mathcal{H}_{\mathcal{D}}} \|\Delta_m\|_{\mathcal{H}_{\mathcal{M}}\otimes\mathcal{H}_{\mathcal{X}}} \\ &+ \|\gamma_0\|_{\mathcal{H}} \|\phi(d')\|_{\mathcal{H}_{\mathcal{D}}} \|\Delta_m\|_{\mathcal{H}_{\mathcal{M}}\otimes\mathcal{H}_{\mathcal{X}}} \\ &+ \|\hat{\gamma} - \gamma_0\|_{\mathcal{H}} \|\phi(d')\|_{\mathcal{H}_{\mathcal{D}}} \left\| \int \{\mu_m(d,x)\otimes\phi(x)\} \mathrm{d}P(x) \right\|_{\mathcal{H}_{\mathcal{M}}\otimes\mathcal{H}_{\mathcal{X}}} \\ &\leq \kappa_d \cdot r_\gamma(n,\delta,b,c) \cdot \{\kappa_x \cdot r_\mu^{ME}(n,\delta,b_1,c_1) + r_\mu^{ME}(n,\delta)\} \\ &+ \kappa_d \cdot \|\gamma_0\|_{\mathcal{H}} \cdot \{\kappa_x \cdot r_\mu^{ME}(n,\delta,b_1,c_1) + r_\mu^{ME}(n,\delta)\} \\ &+ \kappa_m \kappa_d \kappa_x \cdot r_\gamma(n,\delta,b,c) \\ &= O\left(n^{-\frac{1}{2}\frac{c-1}{c+1/b}} + n^{-\frac{1}{2}\frac{c_1-1}{c_1+1/b_1}}\right). \end{aligned}$$

Likewise for the incremental responses.

Time-varying responses. To lighten notation, define

$$\Delta_p = \frac{1}{n} \sum_{i=1}^n \{\phi(X_{1i}) \otimes \hat{\mu}_{x_2}(d_1, X_{1i})\} - \int \{\phi(x_1) \otimes \mu_{x_2}(d_1, x_1)\} dP(x_1),$$

$$\Delta_q = \frac{1}{n} \sum_{i=1}^n \{\phi(X_{1i}) \otimes \hat{\nu}_{x_2}(d_1, X_{1i})\} - \int \{\phi(x_1) \otimes \nu_{x_2}(d_1, x_1)\} d\tilde{P}(x_1).$$

Proposition 3 (Intermediate results). Suppose Assumptions 1 and 2 hold.

1. If in addition Assumption 15 holds then with probability $1-2\delta$

$$\|\Delta_p\|_{\mathcal{H}_{\mathcal{X}}\otimes\mathcal{H}_{\mathcal{X}}} \leq \kappa_x \cdot r_{\mu}^{GF}(n,\delta,b_4,c_4) + r_{\mu}^{GF}(n,\delta).$$

2. If in addition Assumption 16 holds then with probability $1 - 2\delta$

$$\|\Delta_q\|_{\mathcal{H}_{\mathcal{X}}\otimes\mathcal{H}_{\mathcal{X}}} \leq \kappa_x \cdot r_{\nu}^{DS}(\tilde{n},\delta,c_5) + r_{\nu}^{DS}(\tilde{n},\delta).$$

Proof. We prove the result for θ_0^{GF} . The argument for θ_0^{DS} is identical. By the triangle inequality,

$$\begin{split} \|\Delta_p\|_{\mathcal{H}_{\mathcal{X}}\otimes\mathcal{H}_{\mathcal{X}}} &\leq \left\|\frac{1}{n}\sum_{i=1}^n \{\phi(X_{1i})\otimes\hat{\mu}_{x_2}(d_1,X_{1i})\} - \{\phi(X_{1i})\otimes\mu_{x_2}(d_1,X_{1i})\}\right\|_{\mathcal{H}_{\mathcal{X}}\otimes\mathcal{H}_{\mathcal{X}}} \\ &+ \left\|\frac{1}{n}\sum_{i=1}^n \{\phi(X_{1i})\otimes\mu_{x_2}(d_1,X_{1i})\} - \int \{\phi(x_1)\otimes\mu_{x_2}(d_1,x_1)\} \mathrm{d}P(x_1)\right\|_{\mathcal{H}_{\mathcal{X}}\otimes\mathcal{H}_{\mathcal{X}}} \end{split}$$

Focusing on the former term, by Lemma 9

$$\left\| \frac{1}{n} \sum_{i=1}^{n} \{ \phi(X_{1i}) \otimes \hat{\mu}_{x_2}(d_1, X_{1i}) \} - \{ \phi(X_{1i}) \otimes \mu_{x_2}(d_1, X_{1i}) \} \right\|_{\mathcal{H}_{\mathcal{X}} \otimes \mathcal{H}_{\mathcal{X}}}$$

$$= \left\| \frac{1}{n} \sum_{i=1}^{n} \phi(X_{1i}) \otimes \{ \hat{\mu}_{x_2}(d_1, X_{1i}) - \mu_{x_2}(d_1, X_{1i}) \} \right\|_{\mathcal{H}_{\mathcal{X}} \otimes \mathcal{H}_{\mathcal{X}}}$$

$$\leq \kappa_x \cdot \sup_{x_1 \in \mathcal{X}} \| \hat{\mu}_{x_2}(d_1, x_1) - \mu_{x_2}(d_1, x_1) \|_{\mathcal{H}_{\mathcal{X}}}$$

$$\leq \kappa_x \cdot r_{\mu}^{GF}(n, \delta, b_4, c_4).$$

Focusing on the latter term, by Lemma 8

$$\left\|\frac{1}{n}\sum_{i=1}^{n} \{\phi(X_{1i}) \otimes \mu_{x_2}(d_1, X_{1i})\} - \int \{\phi(x_1) \otimes \mu_{x_2}(d_1, x_1)\} dP(x_1)\right\|_{\mathcal{H}_{\mathcal{X}} \otimes \mathcal{H}_{\mathcal{X}}} \le r_{\mu}^{GF}(n, \delta).$$

of Theorem 4. We consider each time-varying response parameter.

1. For θ_0^{GF} , observe that

$$\begin{split} \hat{\theta}^{GF}(d_1, d_2) &- \theta_0^{GF}(d_1, d_2) \\ &= \langle \hat{\gamma}, \phi(d_1) \otimes \phi(d_2) \otimes \frac{1}{n} \sum_{i=1}^n \{ \phi(X_{1i}) \otimes \hat{\mu}_{x_2}(d_1, X_{1i}) \} \rangle_{\mathcal{H}} \\ &- \langle \gamma_0, \phi(d_1) \otimes \phi(d_2) \otimes \int \phi(x_1) \otimes \mu_{x_2}(d_1, x_1) \mathrm{d}P(x_1) \rangle_{\mathcal{H}} \\ &= \langle \hat{\gamma}, \phi(d_1) \otimes \phi(d_2) \otimes \Delta_p \rangle_{\mathcal{H}} \\ &+ \langle (\hat{\gamma} - \gamma_0), \phi(d_1) \otimes \phi(d_2) \otimes \int \phi(x_1) \otimes \mu_{x_2}(d_1, x_1) \mathrm{d}P(x_1) \rangle_{\mathcal{H}} \\ &= \langle (\hat{\gamma} - \gamma_0), \phi(d_1) \otimes \phi(d_2) \otimes \Delta_p \rangle_{\mathcal{H}} \\ &+ \langle \gamma_0, \phi(d_1) \otimes \phi(d_2) \otimes \Delta_p \rangle_{\mathcal{H}} \\ &+ \langle (\hat{\gamma} - \gamma_0), \phi(d_1) \otimes \phi(d_2) \otimes \Delta_p \rangle_{\mathcal{H}} \end{split}$$

Therefore by Lemmas 7, 8, and 9 as well as Proposition 3, with probability $1 - 3\delta$

$$\begin{split} &|\hat{\theta}^{GF}(d_{1},d_{2}) - \theta_{0}^{GF}(d_{1},d_{2})| \\ &\leq \|\hat{\gamma} - \gamma_{0}\|_{\mathcal{H}} \|\phi(d_{1})\|_{\mathcal{H}_{\mathcal{D}}} \|\phi(d_{2})\|_{\mathcal{H}_{\mathcal{D}}} \|\Delta_{p}\|_{\mathcal{H}_{\mathcal{X}}\otimes\mathcal{H}_{\mathcal{X}}} \\ &+ \|\gamma_{0}\|_{\mathcal{H}} \|\phi(d_{1})\|_{\mathcal{H}_{\mathcal{D}}} \|\phi(d_{2})\|_{\mathcal{H}_{\mathcal{D}}} \|\Delta_{p}\|_{\mathcal{H}_{\mathcal{X}}\otimes\mathcal{H}_{\mathcal{X}}} \\ &+ \|\hat{\gamma} - \gamma_{0}\|_{\mathcal{H}} \|\phi(d_{1})\|_{\mathcal{H}_{\mathcal{D}}} \|\phi(d_{2})\|_{\mathcal{H}_{\mathcal{D}}} \times \left\| \int \{\phi(x_{1}) \otimes \mu_{x_{2}}(d_{1},x_{1})\} dP(x_{1}) \right\|_{\mathcal{H}_{\mathcal{X}}\otimes\mathcal{H}_{\mathcal{X}}} \\ &\leq \kappa_{d}^{2} \cdot r_{\gamma}(n,\delta,b,c) \cdot \{\kappa_{x} \cdot r_{\mu}^{GF}(n,\delta,b_{4},c_{4}) + r_{\mu}^{GF}(n,\delta)\} \\ &+ \kappa_{d}^{2} \cdot \|\gamma_{0}\|_{\mathcal{H}} \cdot \{\kappa_{x} \cdot r_{\mu}^{GF}(n,\delta,b_{4},c_{4}) + r_{\mu}^{GF}(n,\delta)\} \\ &+ \kappa_{d}^{2} \kappa_{x}^{2} \cdot r_{\gamma}(n,\delta,b,c) \\ &= O\left(n^{-\frac{1}{2}\frac{c-1}{c+1/b}} + n^{-\frac{1}{2}\frac{c_{4}-1}{c_{4}+1/b_{4}}}\right). \end{split}$$

2. For θ_0^{DS} , by the same argument

$$\begin{aligned} |\hat{\theta}^{DS}(d_1, d_2) - \theta_0^{DS}(d_1, d_2)| \\ &\leq \kappa_d^2 \cdot r_\gamma(n, \delta, b, c) \cdot \{\kappa_x \cdot r_\nu^{DS}(\tilde{n}, \delta, c_5) + r_\nu^{DS}(\tilde{n}, \delta)\} \\ &+ \kappa_d^2 \cdot \|\gamma_0\|_{\mathcal{H}} \cdot \{\kappa_x \cdot r_\nu^{DS}(\tilde{n}, \delta, c_5) + r_\nu^{DS}(\tilde{n}, \delta)\} \\ &+ \kappa_d^2 \kappa_x^2 \cdot r_\gamma(n, \delta, b, c) \\ &= O\left(n^{-\frac{1}{2}\frac{c-1}{c+1/b}} + \tilde{n}^{-\frac{1}{2}\frac{c_5-1}{c_5+1/b_5}}\right). \end{aligned}$$

Likewise for the incremental responses.

Counterfactual distributions.

of Theorem 9. The argument is analogous to Theorems 2 and 4, replacing $\|\gamma_0\|_{\mathcal{H}}$ with $\|E_8\|_{\mathcal{L}_2}$ or $\|E_9\|_{\mathcal{L}_2}$ and replacing $r_{\gamma}(n, \delta, b, c)$ with $r_E(n, \delta, b_8, c_8)$ or $r_E(n, \delta, b_9, c_9)$.

H Semiparametric inference proofs

In this supplement, we (i) present technical lemmas for regression; (ii) appeal to these lemmas to prove $n^{-1/2}$ consistency, finite sample Gaussian approximation, and semiparametric efficiency of mediated and time-varying treatment effects.

H.1 Lemmas

Recall the various nonparametric objects required for inference. For mediated effects,

$$\gamma_{0}(d, m, x) = E(Y|D = d, M = m, X = x),$$

$$\pi_{0}(d; x) = \operatorname{pr}(D = d|X = x),$$

$$\rho_{0}(d; m, x) = \operatorname{pr}(D = d|M = m, X = x),$$

$$\omega_{0}(d, d'; x) = \int \gamma_{0}(d', m, x) dP(m|d, x).$$

For time-varying treatment effects,

$$\gamma_0(d_1, d_2, x_1, x_2) = E(Y|D_1 = d_1, D_2 = d_2, X_1 = x_1, X_2 = x_2),$$

$$\pi_0(d_1; x_1) = \operatorname{pr}(D_1 = d_1|X_1 = x_1),$$

$$\rho_0(d_2; d_1, x_1, x_2) = \operatorname{pr}(D_2 = d_2|D_1 = d_1, X_1 = x_1, X_2 = x_2),$$

$$\omega_0(d_1, d_2; x_1) = \int \gamma_0(d_1, d_2, x_1, x_2) dP(x_2|d_1, x_1).$$

We begin by summarizing rates for these various quantities.

Response curve rate. We provide a uniform rate for ω_0 , using nonparametric techniques developed in Supplement G.

Proposition 4 (Uniform ω rate). Suppose Assumptions 1, 2, and 3 hold.

1. If in addition Assumption 14 holds then for mediated efffects, with probability $1 - 2\delta$,

$$\begin{aligned} \|\hat{\omega} - \omega_0\|_{\infty} &\leq r_{\omega}^{ME}(n, \delta, b, c, b_1, c_1) \\ &= \kappa_d \kappa_x \cdot r_{\gamma}(n, \delta, b, c) \cdot r_{\mu}^{ME}(n, \delta, b_1, c_1) + \kappa_d \kappa_x \cdot \|\gamma_0\|_{\mathcal{H}} \cdot r_{\mu}^{ME}(n, \delta, b_1, c_1) \\ &+ \kappa_d \kappa_m \kappa_x \cdot r_{\gamma}(n, \delta, b, c) \\ &= O\left(n^{-\frac{1}{2}\frac{c-1}{c+1/b}} + n^{-\frac{1}{2}\frac{c_1-1}{c_1+1/b_1}}\right). \end{aligned}$$

2. If in addition Assumption 15 holds then for time-varying treatment effects, with probability $1 - 2\delta$

$$\begin{split} \|\hat{\omega} - \omega_0\|_{\infty} &\leq r_{\omega}^{GF}(n, \delta, b, c, b_4, c_4) \\ &= \kappa_d^2 \kappa_x \cdot r_{\gamma}(n, \delta, b, c) \cdot r_{\mu}^{GF}(n, \delta, b_4, c_4) + \kappa_d^2 \kappa_x \cdot \|\gamma_0\|_{\mathcal{H}} \cdot r_{\mu}^{GF}(n, \delta, b_4, c_4) \\ &+ \kappa_d^2 \kappa_x^2 \cdot r_{\gamma}(n, \delta, b, c) \\ &= O\left(n^{-\frac{1}{2}\frac{c-1}{c+1/b}} + n^{-\frac{1}{2}\frac{c_4-1}{c_4+1/b_4}}\right). \end{split}$$

Proof. We prove each result.

1. For the mediated effect, fix (d, d', x). Then

$$\begin{split} \hat{\omega}(d, d'; x) &- \omega_0(d, d'; x) \\ &= \langle \hat{\gamma}, \phi(d') \otimes \hat{\mu}_m(d, x) \otimes \phi(x) \rangle_{\mathcal{H}} - \langle \gamma_0, \phi(d') \otimes \mu_m(d, x) \otimes \phi(x) \rangle_{\mathcal{H}} \\ &= \langle \hat{\gamma}, \phi(d') \otimes \{ \hat{\mu}_m(d, x) - \mu_m(d, x) \} \otimes \phi(x) \rangle_{\mathcal{H}} + \langle (\hat{\gamma} - \gamma_0), \phi(d') \otimes \mu_m(d, x) \otimes \phi(x) \rangle_{\mathcal{H}} \\ &= \langle (\hat{\gamma} - \gamma_0), \phi(d') \otimes \{ \hat{\mu}_m(d, x) - \mu_m(d, x) \} \otimes \phi(x) \rangle_{\mathcal{H}} \\ &+ \langle \gamma_0, \phi(d') \otimes \{ \hat{\mu}_m(d, x) - \mu_m(d, x) \} \otimes \phi(x) \rangle_{\mathcal{H}} \\ &+ \langle (\hat{\gamma} - \gamma_0), \phi(d') \otimes \mu_m(d, x) \otimes \phi(x) \rangle_{\mathcal{H}}. \end{split}$$

Therefore by Lemmas 7 and 9, with probability $1-2\delta$

$$\begin{split} &|\hat{\omega}(d,d';x) - \omega_{0}(d,d';x)| \\ &\leq \|\hat{\gamma} - \gamma_{0}\|_{\mathcal{H}} \|\phi(d')\|_{\mathcal{H}_{\mathcal{D}}} \|\hat{\mu}_{m}(d,x) - \mu_{m}(d,x)\|_{\mathcal{H}_{\mathcal{M}}} \|\phi(x)\|_{\mathcal{H}_{\mathcal{X}}} \\ &+ \|\gamma_{0}\|_{\mathcal{H}} \|\phi(d')\|_{\mathcal{H}_{\mathcal{D}}} \|\hat{\mu}_{m}(d,x) - \mu_{m}(d,x)\|_{\mathcal{H}_{\mathcal{M}}} \|\phi(x)\|_{\mathcal{H}_{\mathcal{X}}} \\ &+ \|\hat{\gamma} - \gamma_{0}\|_{\mathcal{H}} \|\phi(d')\|_{\mathcal{H}_{\mathcal{D}}} \|\mu_{m}(d,x)\|_{\mathcal{H}_{\mathcal{M}}} \|\phi(x)\|_{\mathcal{H}_{\mathcal{X}}} \\ &\leq \kappa_{d}\kappa_{x} \cdot r_{\gamma}(n,\delta,b,c) \cdot r_{\mu}^{ME}(n,\delta,b_{1},c_{1}) + \kappa_{d}\kappa_{x} \cdot \|\gamma_{0}\|_{\mathcal{H}} \cdot r_{\mu}^{ME}(n,\delta,b_{1},c_{1}) \\ &+ \kappa_{d}\kappa_{m}\kappa_{x} \cdot r_{\gamma}(n,\delta,b,c) \\ &= O\left(n^{-\frac{1}{2}\frac{c-1}{c+1/b}} + n^{-\frac{1}{2}\frac{c_{1}-1}{c_{1}+1/b_{1}}}\right). \end{split}$$

2. For the time-varying treatment effect, fix (d_1, d_2, x_1) . Then

$$\begin{split} \hat{\omega}(d_1, d_2; x_1) &- \omega_0(d, d'; x_1) \\ &= \langle \hat{\gamma}, \phi(d_1) \otimes \phi(d_2) \otimes \phi(x_1) \otimes \hat{\mu}_{x_2}(d_1, x_1) \rangle_{\mathcal{H}} \\ &- \langle \gamma_0, \phi(d_1) \otimes \phi(d_2) \otimes \phi(x_1) \otimes \mu_{x_2}(d_1, x_1) \rangle_{\mathcal{H}} \\ &= \langle \hat{\gamma}, \phi(d_1) \otimes \phi(d_2) \otimes \phi(x_1) \otimes \{\hat{\mu}_{x_2}(d_1, x_1) - \mu_{x_2}(d_1, x_1)\} \rangle_{\mathcal{H}} \\ &+ \langle (\hat{\gamma} - \gamma_0), \phi(d_1) \otimes \phi(d_2) \otimes \phi(x_1) \otimes \{\hat{\mu}_{x_2}(d_1, x_1) - \mu_{x_2}(d_1, x_1)\} \rangle_{\mathcal{H}} \\ &= \langle (\hat{\gamma} - \gamma_0), \phi(d_1) \otimes \phi(d_2) \otimes \phi(x_1) \otimes \{\hat{\mu}_{x_2}(d_1, x_1) - \mu_{x_2}(d_1, x_1)\} \rangle_{\mathcal{H}} \\ &+ \langle \gamma_0, \phi(d_1) \otimes \phi(d_2) \otimes \phi(x_1) \otimes \{\hat{\mu}_{x_2}(d_1, x_1) - \mu_{x_2}(d_1, x_1)\} \rangle_{\mathcal{H}} \\ &+ \langle (\hat{\gamma} - \gamma_0), \phi(d_1) \otimes \phi(d_2) \otimes \phi(x_1) \otimes \mu_{x_2}(d_1, x_1) \rangle_{\mathcal{H}}. \end{split}$$

Therefore by Lemmas 7 and 9, with probability $1-2\delta$

$$\begin{split} &|\hat{\omega}(d,d';x) - \omega_{0}(d,d';x)| \\ \leq \|\hat{\gamma} - \gamma_{0}\|_{\mathcal{H}} \|\phi(d_{1})\|_{\mathcal{H}_{\mathcal{D}}} \|\phi(d_{2})\|_{\mathcal{H}_{\mathcal{D}}} \|\phi(x_{1})\|_{\mathcal{H}_{\mathcal{X}}} \|\hat{\mu}_{x_{2}}(d_{1},x_{1}) - \mu_{x_{1}}(d_{1},x_{1})\|_{\mathcal{H}_{\mathcal{X}}} \\ &+ \|\gamma_{0}\|_{\mathcal{H}} \|\phi(d_{1})\|_{\mathcal{H}_{\mathcal{D}}} \|\phi(d_{2})\|_{\mathcal{H}_{\mathcal{D}}} \|\phi(x_{1})\|_{\mathcal{H}_{\mathcal{X}}} \|\hat{\mu}_{x_{2}}(d_{1},x_{1}) - \mu_{x_{1}}(d_{1},x_{1})\|_{\mathcal{H}_{\mathcal{X}}} \\ &+ \|\hat{\gamma} - \gamma_{0}\|_{\mathcal{H}} \|\phi(d_{1})\|_{\mathcal{H}_{\mathcal{D}}} \|\phi(d_{2})\|_{\mathcal{H}_{\mathcal{D}}} \|\phi(x_{1})\|_{\mathcal{H}_{\mathcal{X}}} \|\mu_{x_{2}}(d_{1},x_{1})\|_{\mathcal{H}_{\mathcal{X}}} \\ \leq \kappa_{d}^{2}\kappa_{x} \cdot r_{\gamma}(n,\delta,b,c) \cdot r_{\mu}^{GF}(n,\delta,b_{4},c_{4}) + \kappa_{d}^{2}\kappa_{x} \cdot \|\gamma_{0}\|_{\mathcal{H}} \cdot r_{\mu}^{GF}(n,\delta,b_{4},c_{4}) \\ &+ \kappa_{d}^{2}\kappa_{x}^{2} \cdot r_{\gamma}(n,\delta,b,c) \\ = O\left(n^{-\frac{1}{2}\frac{c-1}{c+1/b}} + n^{-\frac{1}{2}\frac{c_{4}-1}{c_{4}+1/b_{4}}}\right). \end{split}$$

Mean square rate. Observe that $(\gamma_0, \pi_0, \rho_0)$ can be estimated by nonparametric regressions. We write an abstract result for kernel ridge regression then specialize it for these various nonparametric regressions. For the abstract result, write

$$\gamma_0 = \operatorname*{argmin}_{\gamma \in \mathcal{H}} \mathcal{E}(\gamma), \quad \mathcal{E}(\gamma) = E[\{Y - \gamma(W)\}^2],$$
$$\hat{\gamma} = \operatorname*{argmin}_{\gamma \in \mathcal{H}} \hat{\mathcal{E}}(\gamma), \quad \hat{\mathcal{E}}(\gamma) = \frac{1}{n} \sum_{i=1}^n \{Y_i - \gamma(W_i)\}^2 + \lambda \|\gamma\|_{\mathcal{H}}^2.$$

Define the mean square learning rate $\mathcal{R}(\hat{\gamma}_{\ell})$ of $\hat{\gamma}_{\ell}$ trained on observations indexed by I_{ℓ}^{c} as

$$\mathcal{R}(\hat{\gamma}_{\ell}) = E[\{\hat{\gamma}_{\ell}(W) - \gamma_0(W)\}^2 \mid I_{\ell}^c].$$

Lemma 10 (Regression mean square rate). Suppose Assumptions 1, 2, and 3 hold. Set $\lambda = n^{-1/(c+1/b)}$. Then with probability $1 - \delta$, for *n* sufficiently large,

$$\{\mathcal{R}(\hat{\gamma}_{\ell})\}^{1/2} \le s_{\gamma}(n,\delta,b,c) = C \ln(4/\delta) \cdot n^{-\frac{1}{2}\frac{c}{c+1/b}}$$

where C is a constant independent of n and δ .

Proof. The proof is identical to the proof of [Singh et al., 2020, Proposition S3], changing the Hilbert scale from one to zero. In particular, the proof verifies the conditions of [Fischer and Steinwart, 2020, Theorem 1.ii]. \Box

Remark 16. Note that in various applications, (b, c) vary.

- 1. For mediated effects:
 - (a) $\{\mathcal{R}(\hat{\gamma}_{\ell})\}^{1/2} \leq s_{\gamma}^{ME}(n,b,c),$
 - (b) $\{\mathcal{R}(\hat{\pi}_{\ell})\}^{1/2} \leq s_{\pi}^{ME}(n, b_2, c_2),$
 - (c) $\{\mathcal{R}(\hat{\rho}_{\ell})\}^{1/2} \leq s_{\rho}^{ME}(n, b_3, c_3).$
- 2. For time-varying treatment effects:
 - (a) $\{\mathcal{R}(\hat{\gamma}_{\ell})\}^{1/2} \leq s_{\gamma}^{GF}(n, b, c),$
 - (b) $\{\mathcal{R}(\hat{\pi}_{\ell})\}^{1/2} \leq s_{\pi}^{GF}(n, b_6, c_6),$
 - (c) $\{\mathcal{R}(\hat{\rho}_{\ell})\}^{1/2} \leq s_{\rho}^{GF}(n, b_7, c_7).$

H.2 Gaussian approximation

We quote an abstract result for semiparametric inference in longitudinal settings. The result concerns a causal parameter $\theta_0 = E[\psi(\delta_0, \nu_0, \alpha_0, \eta_0; W)]$ whose multiply robust moment function is of the form

$$\psi(\delta,\nu,\alpha,\eta;W) = \nu(W) + \alpha(W)\{Y - \delta(W)\} + \eta(W)\{\delta(W) - \nu(W)\}.$$

To lighten notation, we write $\psi_0(W) = \psi(\delta_0, \nu_0, \alpha_0, \eta_0; W)$ and define the oracle moments

$$0 = E\{\psi_0(W) - \theta_0\}, \ \sigma^2 = E[\{\psi_0(W) - \theta_0\}^2], \ \xi^3 = E\{|\psi_0(W) - \theta_0|^3\}, \ \chi^4 = E[\{\psi_0(W) - \theta_0\}^4].$$

Lemma 11 (Semiparametric inference; Corollary 6.1 of [Singh, 2021b]). Suppose the following conditions hold:

- 1. Neyman orthogonal moment function ψ ;
- 2. bounded residual variances: $E[\{Y \delta_0(W)\}^2 | W] \leq \bar{\sigma}_1^2$ and $E[\{\delta_0(W) \nu_0(W_1)\}^2 | W_1] \leq \bar{\sigma}_2^2$, where $W_1 \subset W$ is the argument of ν_0 ;
- 3. bounded balancing weights: $\|\alpha_0\|_{\infty} \leq \bar{\alpha}$ and $\|\eta_0\|_{\infty} \leq \bar{\eta}$;
- 4. censored balancing weight estimators: $\|\hat{\alpha}_{\ell}\|_{\infty} \leq \bar{\alpha}'$ and $\|\hat{\eta}_{\ell}\|_{\infty} \leq \bar{\eta}'$.

Next assume the regularity condition on moments $\{(\xi/\sigma)^3 + \chi^2\} n^{-1/2} \to 0$. Finally assume the learning rate conditions

- 1. $(1 + \bar{\eta}/\sigma + \bar{\eta}'/\sigma) \{\mathcal{R}(\hat{\nu}_{\ell})\}^{1/2} \to 0;$
- 2. $(\bar{\alpha}/\sigma + \bar{\alpha}' + \bar{\eta}/\sigma + \bar{\eta}') \{\mathcal{R}(\hat{\delta}_{\ell})\}^{1/2} \to 0;$
- 3. $(\bar{\eta}' + \bar{\sigma}_1) \{ \mathcal{R}(\hat{\alpha}_\ell) \}^{1/2} \to 0;$
- 4. $\bar{\sigma}_2 \{ \mathcal{R}(\hat{\eta}_\ell) \}^{1/2} \to 0;$
- 5. $[\{n\mathcal{R}(\hat{\nu}_{\ell})\mathcal{R}(\hat{\eta}_{\ell})\}^{1/2}]/\sigma \to 0;$
- 6. $[\{n\mathcal{R}(\hat{\delta}_{\ell})\mathcal{R}(\hat{\alpha}_{\ell})\}^{1/2}]/\sigma \to 0;$
- 7. $[\{n\mathcal{R}(\hat{\delta}_{\ell})\mathcal{R}(\hat{\eta}_{\ell})\}^{1/2}]/\sigma \to 0.$

Then

$$\hat{\theta} = \theta_0 = o_p(1), \quad \frac{\sqrt{n}}{\sigma} (\hat{\theta} - \theta_0) \rightsquigarrow \mathcal{N}(0, 1), \quad \operatorname{pr}\left\{\theta_0 \in \left(\hat{\theta} \pm \varsigma_a \hat{\sigma} n^{-1/2}\right)\right\} \to 1 - a.$$

Moreover, the finite sample rate of Gaussian approximation can expressed in terms of the learning rates above.

We will match symbols to appeal to this result

H.3 Main results

Appealing to Proposition 4, Lemma 10, and Lemma 11, we now prove inference for (i) mediated effects and (ii) time-varying treatment effects.

Mediated effects. Recall

$$\gamma_0(d, m, x) = E(Y|D = d, M = m, X = x),$$

$$\omega_0(d, d'; x) = \int \gamma_0(d', m, x) dP(m|d, x),$$

$$\pi_0(d; x) = pr(D = d|X = x),$$

$$\rho_0(d; m, x) = pr(D = d|M = m, X = x).$$

Fix (d, d'). Matching symbols with the abstract Gaussian approximation,

$$\begin{split} \delta_0(W) &= \gamma_0(d', M, X), \\ \nu_0(W) &= \int \gamma_0(d', m, X) dP(m|d, X) = \omega_0(d, d'; X), \\ \alpha_0(W) &= \frac{1_{D=d'}}{\rho_0(d'; M, X)} \frac{\rho_0(d; M, X)}{\pi_0(d; X)}, \\ \eta_0(W) &= \frac{1_{D=d}}{\pi_0(d; X)}. \end{split}$$

of Theorem 5. We proceed in steps, verifying the conditions of Lemma 11.

1. Neyman orthogonality. By [Singh, 2021b, Proposition A.2], it suffices to show the

following four equalities:

$$E[\nu(W)\{1 - \eta_0(W)\}] = 0,$$

$$E[\delta(W)\{\eta_0(W) - \alpha_0(W)\}] = 0,$$

$$E[\alpha(W)\{Y - \delta_0(W)\}] = 0,$$

$$E[\eta(W)\{\delta_0(W) - \nu_0(W)\}] = 0.$$

We verify each one.

(a) First, write

$$E[\nu(W)\{1 - \eta_0(W)\}] = E\left[\omega_0(d, d'; X)\left\{1 - \frac{1_{D=d}}{\pi_0(d; X)}\right\}\right]$$
$$= E\left[\omega_0(d, d'; X)\left\{1 - \frac{E(1_{D=d}|X)}{\pi_0(d; X)}\right\}\right]$$
$$= E\left[\omega_0(d, d'; X)\left\{1 - \frac{\pi_0(d; X)}{\pi_0(d; X)}\right\}\right]$$
$$= 0.$$

(b) Second, write

$$\begin{split} E[\delta(W)\{\eta_0(W) - \alpha_0(W)\}] \\ &= E\left[\gamma(d', M, X)\left\{\frac{1_{D=d}}{\pi_0(d; X)} - \frac{1_{D=d'}}{\rho_0(d'; M, X)}\frac{\rho_0(d; M, X)}{\pi_0(d; X)}\right\}\right] \\ &= E\left[\gamma(d', M, X)\left\{\frac{E(1_{D=d}|M, X)}{\pi_0(d; X)} - \frac{E(1_{D=d'}|M, X)}{\rho_0(d'; M, X)}\frac{\rho_0(d; M, X)}{\pi_0(d; X)}\right\}\right] \\ &= E\left[\gamma(d', M, X)\left\{\frac{\rho_0(d; M, X)}{\pi_0(d; X)} - \frac{\rho_0(d'; M, X)}{\rho_0(d'; M, X)}\frac{\rho_0(d; M, X)}{\pi_0(d; X)}\right\}\right] \\ &= 0. \end{split}$$

(c) Third, write

$$\begin{split} E[\alpha(W)\{Y - \delta_0(W)\}] \\ &= E\left[\frac{1_{D=d'}}{\rho(d'; M, X)} \frac{\rho(d; M, X)}{\pi(d; X)} \{Y - \gamma_0(d', M, X)\}\right] \\ &= E\left[\frac{1_{D=d'}}{\rho(d'; M, X)} \frac{\rho(d; M, X)}{\pi(d; X)} \{\gamma_0(D, M, X) - \gamma_0(d', M, X)\}\right] \\ &= E\left(\frac{1}{\rho(d'; M, X)} \frac{\rho(d; M, X)}{\pi(d; X)} E[1_{D=d'} \{\gamma_0(D, M, X) - \gamma_0(d', M, X)\} | M, X]\right). \end{split}$$

Focusing on the inner expectation,

$$E[1_{D=d'} \{\gamma_0(D, M, X) - \gamma_0(d', M, X)\} | M, X]$$

= $E[1_{D=d'} \{\gamma_0(D, M, X) - \gamma_0(d', M, X)\} | D = d', M, X] \operatorname{pr}(D = d' | M, X)$
= $E[\{\gamma_0(d', M, X) - \gamma_0(d', M, X)\} | D = d', M, X] \operatorname{pr}(D = d' | M, X)$
= 0.

(d) Finally, write

$$E[\eta(W)\{\delta_0(W) - \nu_0(W)\}]$$

= $E\left[\frac{1_{D=d}}{\pi(d;X)}\{\gamma_0(d',M,X) - \omega_0(d,d';X)\}\right]$
= $E\left(\frac{1}{\pi(d;X)}E[1_{D=d}\{\gamma_0(d',M,X) - \omega_0(d,d';X)\}|X]\right)$

Focusing on the inner expectation,

$$E[1_{D=d}\{\gamma_0(d', M, X) - \omega_0(d, d'; X)\}|X]$$

= $E[1_{D=d}\{\gamma_0(d', M, X) - \omega_0(d, d'; X)\}|D = d, X]pr(d|X)$
= $E[\{\gamma_0(d', M, X) - \omega_0(d, d'; X)\}|D = d, X]pr(d|X)$
= 0.

- 2. Residual variances are bounded since Y is bounded.
- 3. Balancing weights are bounded from the assumption of bounded propensity scores.
- 4. Balancing weight estimators are censored from the assumption of censored propensity score estimators.
- 5. The regularity on moments holds by hypothesis.
- 6. Individual rate conditions. After bounding various quantities by constants, the rate conditions simplify as follows.

(a) For
$$\{\mathcal{R}(\hat{\nu}_{\ell})\}^{1/2} \to 0$$
, by Proposition 4, $\{\mathcal{R}(\hat{\nu}_{\ell})\}^{1/2} \leq r_{\omega}^{ME}(n, b, c, b_1, c_1)$.

(b) For $\{\mathcal{R}(\hat{\delta}_{\ell})\}^{1/2} \to 0$, write

$$\mathcal{R}(\delta) = E[\{\delta(W) - \delta_0(W)\}^2]$$

= $E[\{\gamma(d', M, X) - \gamma_0(d', M, X)\}^2]$
= $E\left[\frac{1_{D=d'}}{\rho_0(d'; M, X)}\{\gamma(D, M, X) - \gamma_0(D, M, X)\}^2\right]$
 $\leq CE[\{\gamma(D, M, X) - \gamma_0(D, M, X)\}^2]$
= $C\mathcal{R}(\gamma).$

Using this result and Lemma 10, $\{\mathcal{R}(\hat{\delta}_{\ell})\}^{1/2} \leq C\{\mathcal{R}(\hat{\gamma}_{\ell})\}^{1/2} \leq s_{\gamma}^{ME}(n, b, c).$ (c) For $\{\mathcal{R}(\hat{\alpha}_{\ell})\}^{1/2} \to 0$, write

$$\begin{aligned} \mathcal{R}(\alpha) \\ &= E[\{\alpha(W) - \alpha_0(W)\}^2] \\ &= E\left[\left\{\frac{1_{D=d'}}{\rho(d';M,X)} \frac{\rho(d;M,X)}{\pi(d;X)} - \frac{1_{D=d'}}{\rho_0(d';M,X)} \frac{\rho_0(d;M,X)}{\pi_0(d;X)}\right\}^2\right] \\ &\leq CE\left[\{\rho(d;M,X)\rho_0(d';M,X)\pi_0(d;X) - \rho_0(d;M,X)\rho(d';M,X)\pi(d;X)\}^2\right]. \end{aligned}$$

Focusing on the RHS, and using natural abbreviations

$$\rho \rho'_0 \pi_0 - \rho_0 \rho' \pi = \rho \rho'_0 \pi_0 \pm \rho_0 \rho'_0 \pi_0 \pm \rho_0 \rho' \pi_0 - \rho_0 \rho' \pi$$
$$= (\rho - \rho_0) \rho'_0 \pi_0 + \rho_0 (\rho'_0 - \rho') \pi_0 + \rho_0 \rho' (\pi_0 - \pi).$$

Therefore by the triangle inequality,

$$\begin{aligned} \mathcal{R}(\alpha) &\leq CE[\{\rho(d; M, X) - \rho_0(d; M, X)\}^2] + CE[\{\rho(d'; M, X) - \rho_0(d'; M, X)\}^2] \\ &+ CE[\{\pi(d; X) - \pi_0(d; X)\}^2] \\ &= C\{\mathcal{R}(\rho) + \mathcal{R}(\pi)\}. \end{aligned}$$

Using this result and Lemma 10, $\{\mathcal{R}(\hat{\alpha}_{\ell})\}^{1/2} \leq C\{\mathcal{R}(\hat{\pi}_{\ell}) + \mathcal{R}(\hat{\rho}_{\ell})\}^{1/2} \leq s_{\pi}^{ME}(n, b_2, c_2) + s_{\rho}^{ME}(n, b_3, c_3).$

(d) For $\{\mathcal{R}(\hat{\eta}_{\ell})\}^{1/2} \to 0$, write

$$\mathcal{R}(\eta) = E[\{\eta(W) - \eta_0(W)\}^2]$$
$$= E\left[\left\{\frac{1_{D=d}}{\pi(d;X)} - \frac{1_{D=d}}{\pi_0(d;X)}\right\}^2\right]$$
$$\leq CE\left[\{\pi_0(d;X) - \pi(d;X)\}^2\right]$$
$$= C\mathcal{R}(\pi).$$

Using this result and Lemma 10, $\{\mathcal{R}(\hat{\eta}_{\ell})\}^{1/2} \leq C\{\mathcal{R}(\hat{\pi}_{\ell})\}^{1/2} \leq s_{\pi}^{ME}(n, b_2, c_2).$

- 7. Product rate conditions. After bounding various quantities by constants, the rate conditions simplify as follows.
 - (a) For $\{n\mathcal{R}(\hat{\nu}_{\ell})\mathcal{R}(\hat{\eta}_{\ell})\}^{1/2} \to 0$, as in the argument for the individual rate conditions,

$$\{ n \mathcal{R}(\hat{\nu}_{\ell}) \mathcal{R}(\hat{\eta}_{\ell}) \}^{1/2} \le n^{1/2} r_{\omega}^{ME}(n, b, c, b_1, c_1) s_{\pi}^{ME}(n, b_2, c_2)$$

= $n^{1/2} \left(n^{-\frac{1}{2}\frac{c-1}{c+1/b}} + n^{-\frac{1}{2}\frac{c_1-1}{c_1+1/b_1}} \right) n^{-\frac{1}{2}\frac{c_2}{c_2+1/b_2}}$

A sufficient condition is that

$$1 - \frac{c-1}{c+1/b} - \frac{c_2}{c_2+1/b_2} > 0, \quad 1 - \frac{c_1-1}{c_1+1/b} - \frac{c_2}{c_2+1/b_2} > 0,$$

i.e.

$$\min\left(\frac{c-1}{c+1/b}, \frac{c_1-1}{c_1+1/b_1}\right) + \frac{c_2}{c_2+1/b_2} > 1.$$

(b) For $\{n\mathcal{R}(\hat{\delta}_{\ell})\mathcal{R}(\hat{\alpha}_{\ell})\}^{1/2} \to 0$, as in the argument for the individual rate conditions,

$$\{n\mathcal{R}(\hat{\delta}_{\ell})\mathcal{R}(\hat{\alpha}_{\ell})\}^{1/2} \le n^{1/2} s_{\gamma}^{ME}(n,b,c) \{s_{\pi}^{ME}(n,b_2,c_2) + s_{\rho}^{ME}(n,b_3,c_3)\}$$
$$= n^{1/2} n^{-\frac{1}{2}\frac{c}{c+1/b}} \left(n^{-\frac{1}{2}\frac{c_2}{c_2+1/b_2}} + n^{-\frac{1}{2}\frac{c_3}{c_3+1/b_3}} \right).$$

A sufficient condition is that

$$1 - \frac{c}{c+1/b} - \frac{c_2}{c_2+1/b_2} > 0, \quad 1 - \frac{c}{c+1/b} - \frac{c_3}{c_3+1/b_3} > 0,$$

i.e.

$$\min\left(\frac{c_2}{c_2+1/b_2}, \frac{c_3}{c_3+1/b_3}\right) + \frac{c}{c+1/b} > 1.$$

Since we have assumed bounded kernels, $(b, b_2, b_3) \ge 1$. By correct specification, $(c, c_2, c_3) \ge 1$. Finally, we have already assumed c > 1. These conditions imply the desired inequality.

(c) For $\{n\mathcal{R}(\hat{\delta}_{\ell})\mathcal{R}(\hat{\eta}_{\ell})\}^{1/2} \to 0$, as in the argument for the individual rate conditions,

$$\{n\mathcal{R}(\hat{\delta}_{\ell})\mathcal{R}(\hat{\eta}_{\ell})\}^{1/2} \le n^{1/2} s_{\gamma}^{ME}(n,b,c) s_{\pi}^{ME}(n,b_2,c_2),$$

which is dominated by the previous product rate condition.

L		

Time-varying treatment effects. Recall

$$\begin{split} \gamma_0(d_1, d_2, x_1, x_2) &= E(Y|D_1 = d_1, D_2 = d_2, X_1 = x_1, X_2 = x_2), \\ \omega_0(d_1, d_2; x_1) &= \int \gamma_0(d_1, d_2, x_1, x_2) dP(x_2|d_1, x_1), \\ \pi_0(d_1; x_1) &= \operatorname{pr}(D_1 = d_1|X_1 = x_1), \\ \rho_0(d_2; d_1, x_1, x_2) &= \operatorname{pr}(D_2 = d_2|D_1 = d_1, X_1 = x_1, X_2 = x_2) dP(x_2|d_1, x_1). \end{split}$$

Fix (d_1, d_2) . Matching symbols with the abstract Gaussian approximation,

$$\begin{split} \delta_0(W) &= \gamma_0(d_1, d_2, X_1, X_2), \\ \nu_0(W) &= \int \gamma_0(d_1, d_2, X_1, x_2) dP(x_2 | d_1, X_1) = \omega_0(d_1, d_2; X_1), \\ \alpha_0(W) &= \frac{1_{D_1 = d_1}}{\pi_0(d_1; X_1)} \frac{1_{D_2 = d_2}}{\rho_0(d_2; d_1, X_1, X_2)}, \\ \eta_0(W) &= \frac{1_{D_1 = d_1}}{\pi_0(d_1; X_1)} \end{split}$$

of Theorem 6. We proceed in steps, verifying the conditions of Lemma 11.

- 1. Neyman orthogonality follows from [Singh, 2021b, Proposition 4.1].
- 2. Residual variances are bounded since Y is bounded.
- 3. Balancing weights are bounded from the assumption of bounded propensity scores.
- 4. Balancing weight estimators are censored from the assumption of censored propensity score estimators.
- 5. The regularity on moments holds by hypothesis.
- 6. Individual rate conditions. After bounding various quantities by constants, the rate conditions simplify as follows.

- (a) For $\{\mathcal{R}(\hat{\nu}_{\ell})\}^{1/2} \to 0$, by Proposition 4, $\{\mathcal{R}(\hat{\nu}_{\ell})\}^{1/2} \le r_{\omega}^{GF}(n, b, c, b_4, c_4)$.
- (b) For $\{\mathcal{R}(\hat{\delta}_{\ell})\}^{1/2} \to 0$, by [Singh, 2021b, Proposition 6.2] and Lemma 10, $\{\mathcal{R}(\hat{\delta}_{\ell})\}^{1/2} \le C\{\mathcal{R}(\hat{\gamma}_{\ell})\}^{1/2} \le s_{\gamma}^{GF}(n, b, c).$
- (c) For $\{\mathcal{R}(\hat{\alpha}_{\ell})\}^{1/2} \to 0$, by [Singh, 2021b, Proposition 6.2] and Lemma 10, $\{\mathcal{R}(\hat{\alpha}_{\ell})\}^{1/2} \le C\{\mathcal{R}(\hat{\pi}_{\ell}) + \mathcal{R}(\hat{\rho}_{\ell})\}^{1/2} \le s_{\pi}^{GF}(n, b_{6}, c_{6}) + s_{\rho}^{GF}(n, b_{7}, c_{7}).$
- (d) For $\{\mathcal{R}(\hat{\eta}_{\ell})\}^{1/2} \to 0$, by [Singh, 2021b, Proposition 6.2] and Lemma 10, $\{\mathcal{R}(\hat{\eta}_{\ell})\}^{1/2} \le C\{\mathcal{R}(\hat{\pi}_{\ell})\}^{1/2} \le s_{\pi}^{GF}(n, b_6, c_6).$
- 7. Product rate conditions. After bounding various quantities by constants, the rate conditions simplify as follows.
 - (a) For $\{n\mathcal{R}(\hat{\nu}_{\ell})\mathcal{R}(\hat{\eta}_{\ell})\}^{1/2} \to 0$, as in the argument for the individual rate conditions,

$$\{n\mathcal{R}(\hat{\nu}_{\ell})\mathcal{R}(\hat{\eta}_{\ell})\}^{1/2} \le n^{1/2} r_{\omega}^{GF}(n, b, c, b_4, c_4) s_{\pi}^{GF}(n, b_6, c_6)$$
$$= n^{1/2} \left(n^{-\frac{1}{2}\frac{c-1}{c+1/b}} + n^{-\frac{1}{2}\frac{c_4-1}{c_4+1/b_4}} \right) n^{-\frac{1}{2}\frac{c_6}{c_6+1/b_6}}$$

A sufficient condition is that

$$1 - \frac{c-1}{c+1/b} - \frac{c_6}{c_6+1/b_6} > 0, \quad 1 - \frac{c_4-1}{c_4+1/b} - \frac{c_6}{c_6+1/b_6} > 0,$$

i.e.

$$\min\left(\frac{c-1}{c+1/b}, \frac{c_4-1}{c_4+1/b_4}\right) + \frac{c_6}{c_6+1/b_6} > 1.$$

(b) For $\{n\mathcal{R}(\hat{\delta}_{\ell})\mathcal{R}(\hat{\alpha}_{\ell})\}^{1/2} \to 0$, as in the argument for the individual rate conditions,

$$\{n\mathcal{R}(\hat{\delta}_{\ell})\mathcal{R}(\hat{\alpha}_{\ell})\}^{1/2} \leq n^{1/2} s_{\gamma}^{GF}(n,b,c) \{s_{\pi}^{GF}(n,b_{6},c_{6}) + s_{\rho}^{GF}(n,b_{7},c_{7})\} \\ = n^{1/2} n^{-\frac{1}{2}\frac{c}{c+1/b}} \left(n^{-\frac{1}{2}\frac{c_{6}}{c_{6}+1/b_{6}}} + n^{-\frac{1}{2}\frac{c_{7}}{c_{7}+1/b_{7}}}\right).$$

A sufficient condition is that

$$1 - \frac{c}{c+1/b} - \frac{c_6}{c_6+1/b_6} > 0, \quad 1 - \frac{c}{c+1/b} - \frac{c_7}{c_7+1/b_7} > 0,$$

i.e.

$$\min\left(\frac{c_6}{c_6+1/b_6}, \frac{c_7}{c_7+1/b_7}\right) + \frac{c}{c+1/b} > 1$$

Since we have assumed bounded kernels, $(b, b_6, b_7) \ge 1$. By correct specification, $(c, c_6, c_7) \ge 1$. Finally, we have already assumed c > 1. These conditions imply the desired inequality.

(c) For $\{n\mathcal{R}(\hat{\delta}_{\ell})\mathcal{R}(\hat{\eta}_{\ell})\}^{1/2} \to 0$, as in the argument for the individual rate conditions,

$$\{n\mathcal{R}(\hat{\delta}_{\ell})\mathcal{R}(\hat{\eta}_{\ell})\}^{1/2} \le n^{1/2} s_{\gamma}^{GF}(n,b,c) s_{\pi}^{GF}(n,b_6,c_6),$$

which is dominated by the previous product rate condition.

I Tuning

The same two kinds of hyperparameters that arise in kernel ridge regressions arise in our estimators: ridge regression penalties and kernel hyperparameters. In this supplement, we describe practical tuning procedures. To simplify the discussion, we focus on the regression of Y on W.

I.1 Ridge penalty

It is convenient to tune λ by leave-one-out cross validation (LOOCV) or generalized cross validation (GCV), since the validation losses have closed form solutions. The latter is asymptotically optimal in the \mathbb{L}^2 sense [Craven and Wahba, 1978, Li, 1986]. In our main results, we require theoretical regularization that is optimal for the \mathbb{L}^2 norm, which is also optimal in RKHS norm [Fischer and Steinwart, 2020]. As such, GCV should lead to the theoretically required regularization for both nonparametric consistency and semiparametric inference. In practice, LOOCV and GCV lead to nearly identical tuning.

Algorithm 11 (Ridge penalty tuning by LOOCV; Algorithm S4 of [Singh et al., 2020]). Construct the matrices

$$H_{\lambda} = I - K_{WW}(K_{WW} + n\lambda I)^{-1} \in \mathbb{R}^{n \times n}, \quad \tilde{H}_{\lambda} = diag(H_{\lambda}) \in \mathbb{R}^{n \times n},$$

where \tilde{H}_{λ} has the same diagonal entries as H_{λ} and off diagonal entries of zero. Then set

$$\lambda^* = \operatorname*{argmin}_{\lambda \in \Lambda} \frac{1}{n} \|\tilde{H}_{\lambda}^{-1} H_{\lambda} Y\|_2^2, \quad \Lambda \subset \mathbb{R}.$$

Algorithm 12 (Ridge penalty tuning by GCV; Algorithm S5 of [Singh et al., 2020]). Set

$$\lambda^* = \operatorname*{argmin}_{\lambda \in \Lambda} \frac{1}{n} \| \{ \operatorname{tr}(H_{\lambda}) \}^{-1} \cdot H_{\lambda} Y \|_{2}^{2}, \quad \Lambda \subset \mathbb{R}.$$

I.2 Kernel

The exponentiated quadratic kernel is widely used among machine learning practitioners:

$$k(w, w') = \exp\left\{-\frac{1}{2}\frac{(w-w')_{\mathcal{W}}^2}{\iota^2}\right\}.$$

Importantly, it satisfies the required properties; it is continuous, bounded, and characteristic. Its hyperparameter is called the lengthscale ι . A convenient heuristic is to set the lengthscale equal to the median interpoint distance of (W_i) , where the interpoint distance between the observations i and j is $||W_i - W_j||_{W}$. When the input W is multidimensional, we use the kernel obtained as the product of scalar kernels for each input dimension. For example, if $W \subset \mathbb{R}^d$ then

$$k(w, w') = \prod_{j=1}^{d} \exp\left\{-\frac{1}{2} \frac{(w_j - w'_j)^2}{\iota_j^2}\right\}.$$

Each length scale ι_j is set according to the median interpoint distance for that input dimension.

J Simulation details

In this supplement, we provide additional details for various simulations: mediated responses, mediated effects, time-varying responses, and time-varying effects.

J.1 Nonparametric mediated response

A single observation is a tuple (Y, D, M, X) for the outcome, treatment, mediator, and covariates where $Y, D, M, X \in \mathbb{R}$. A single observation is generated is as follows. Draw unobserved noise as $u, v, w \stackrel{i.i.d.}{\sim} \mathcal{U}(-2, 2)$. Draw the covariate as $X \sim \mathcal{U}(-1.5, 1.5)$. Then set

$$D = 0.3X + w,$$

$$M = 0.3D + 0.3X + v,$$

$$Y = 0.3D + 0.3M + 0.5DM + 0.3X + 0.25D^{3} + u.$$

[Huber et al., 2020] also present a simpler version of this design.

We implement our nonparametric estimator $\hat{\theta}^{ME}(d, d')$ (RKHS, white) described in Section 4, with the tuning procedure described in Supplement I. Specifically, we use ridge penalties determined by leave-one-out cross validation, and the product exponentiated quadratic kernel with lengthscales set by the median heuristic. We implement [Huber et al., 2020] (IPW, checkered gray) using the default settings of the command medweightcont in the R package causalweight.

J.2 Semiparametric mediated effect

A single observation is a tuple (Y, D, M, X) for the outcome, treatment, mediator, and covariates where $Y, M, X \in \mathbb{R}$ and $D \in \{0, 1\}$. A single observation is generated is as follows. Draw unobserved noise as $u, v, w \stackrel{i.i.d.}{\sim} \mathcal{U}(-2, 2)$. Draw the covariate as $X \sim \mathcal{U}(-1.5, 1.5)$. Then set

$$D = \mathbb{1}(0.3X + w > 0),$$

$$M = 0.3D + 0.3X + v,$$

$$Y = 0.3D + 0.3M + 0.5DM + 0.3X + 0.25D^3 + u.$$

Note that

$$E\{M^{(d)}\} = 0.3d, \quad E[Y^{\{d',M^{(d)}\}}] = 0.55d' + 0.09d + 0.15d'd.$$

Hence $\{\theta_0^{ME}(0,0), \theta_0^{ME}(1,0), \theta_0^{ME}(0,1), \theta_0^{ME}(1,1)\} = (0,0.09,0.55,0.79).$

We implement our semiparametric estimator $\hat{\theta}^{ME}(d, d')$ (RKHS) described in Supplement B, with L = 5 folds and the tuning procedure described in Supplement I. Specifically, we use ridge penalties determined by leave-one-out cross validation. For continuous variables, we use the product exponentiated quadratic kernel with lengthscales set by the median heuristic. For discrete variables, we use the indicator kernel.

J.3 Nonparametric time-varying response

This design extends the time-fixed dose response design of [Colangelo and Lee, 2020] to a time-varying setting. Set the number of periods to be T = 2. A single observation is a tuple $(Y, D_{1:2}, X_{1:2})$ for the outcome, treatments, and covariates, where $Y, D_t \in \mathbb{R}$ and $X_t \in \mathbb{R}^p$.

A single observation is generated is as follows. Draw unobserved noise as $\epsilon_t \stackrel{i.i.d.}{\sim} \mathcal{N}(0,1)$. Define the vector $\beta \in \mathbb{R}^p$ by $\beta_j = j^{-2}$. Define the matrix $\Sigma \in \mathbb{R}^{p \times p}$ such that $\Sigma_{ii} = 1$ and $\Sigma_{ij} = \frac{1}{2} \cdot 1\{|i-j| = 1\}$ for $i \neq j$. Then draw $W_t \stackrel{i.i.d.}{\sim} \mathcal{N}(0, \Sigma)$ and set

$$\begin{split} X_1 &= W_1, \\ D_1 &= \Lambda(X_1^{\top}\beta) + 0.75\nu_1, \\ X_2 &= 0.5(1 - D_1)X_1 + 0.5W_2, \\ D_2 &= \Lambda(0.5X_1^{\top}\beta + X_2^{\top}\beta - 0.2D_1) + 0.75\nu_2, \\ Y &= 0.5\{1.2D_1 + 1.2X_1^{\top}\beta + D_1^2 + D_1(X_1)_1\} + \{1.2D_2 + 1.2X_2^{\top}\beta + D_2^2 + D_2(X_2)_1\} + \epsilon, \end{split}$$

where we use the truncated logistic link function

$$\Lambda(t) = (0.9 - 0.1) \frac{\exp(t)}{1 + \exp(t)} + 0.1.$$

It follows that $\theta_0^{GF}(d_1, d_2) = 0.6d_1 + 0.5d_1^2 + 1.2d_2 + d_2^2$.

Clinical intuition guides simulation design. At t = 1, the patient experiences the correlated symptoms X_1 . Based on the symptom index $X_1^{\top}\beta$ as well as unobserved considerations ν_1 , the doctor administers the first dose D_1 . At t = 2, the patient experiences new symptoms X_2 which are the average of attenuated original symptoms $(1-D_1)X_1$ and new developments W_2 . The first dose D_1 has an expectation between zero and one, so a higher dose tends to attenuate the original symptoms X_1 more. The doctor administers a second dose D_2 based on the initial symptom index $X_1^{\top}\beta$, the new symptom index $X_2^{\top}\beta$, the initial dose D_1 , and unobserved considerations ν_2 . The patient's health outcome Y depends on the history of symptoms $X_{1:2}$ and treatments $D_{1:2}$ as well as chance ϵ . Specifically, the health outcome depends on the treatment levels quadratically, the symptom index linearly, and an interaction between treatment level and the primary symptom linearly. More weight is given to the recent history.

We implement our nonparametric estimator $\hat{\theta}^{GF}(d_1, d_2)$ {RKHS(GF), white} described in Section 5, with the tuning procedure described in Supplement I. Specifically, we use ridge penalties determined by leave-one-out cross validation, and the product exponentiated quadratic kernel with lengthscales set by the median heuristic. We use the same tuning procedures when implementing the time-fixed dose response {RKHS(ATE), checkered white} and heterogeneous response {RKHS(CATE), lined white} estimators of [Singh et al., 2020].

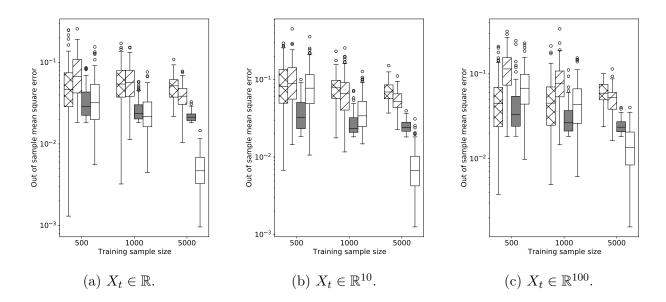


Figure 4: Nonparametric time-varying dose response simulations. We implement four estimators. From left to right, these are [Singh et al., 2020] {RKHS(ATE), checkered white}, [Singh et al., 2020] {RKHS(CATE), lined white}, [Lewis and Syrgkanis, 2020] (SNMM, gray), and our own {RKHS(GF), white}.

Finally, we implement the estimator of [Lewis and Syrgkanis, 2020] (SNMM, gray) using the flexible heterogeneous setting in Python code shared by the authors, though their algorithm is designed for linear Markov models without effect modification.

Figure 4 presents results for different choices of $dim(X_t) \in \{1, 10, 100\}$ for low, moderate, and high dimensional settings. Across choices of $dim(X_t)$, RKHS(GF) significantly outperforms the alternatives at the sample size 5000. In particular, RKHS(GF) outperforms SNMM with a p value less than 10^{-3} by the Wilcoxon rank sum test for $dim(X_t) \in \{1, 10, 100\}$.

J.4 Semiparametric time-varying treatment effect

A single observation is a tuple $(Y, D_{1:2}, X_{1:2})$ for the outcome, treatments, and covariates, where $Y \in \mathbb{R}$, $D_t \in \{0, 1\}$, and $X_t \in \mathbb{R}^p$. A single observation is generated is as follows. Draw unobserved noise as $\epsilon_t \stackrel{i.i.d.}{\sim} \mathcal{N}(0, 1)$. Define the vector $\beta \in \mathbb{R}^p$ as the matrix $\Sigma \in \mathbb{R}^{p \times p}$ as before. Then draw $W_t \stackrel{i.i.d.}{\sim} \mathcal{N}(0, \Sigma)$ and set

$$\begin{split} X_1 &= W_1, \\ D_1 &\sim Bernoulli\{\Lambda(X_1^{\top}\beta)\}, \\ X_2 &= 0.5(1-D_1)X_1 + 0.5W_2, \\ D_2 &\sim Bernoulli\{\Lambda(0.5X_1^{\top}\beta + X_2^{\top}\beta - 0.2D_1)\}, \\ Y &= 0.5\{1.2D_1 + 1.2X_1^{\top}\beta + D_1^2 + D_1(X_1)_1\} + \{1.2D_2 + 1.2X_2^{\top}\beta + D_2^2 + D_2(X_2)_1\} \\ &\quad + 0.5D_1D_2 + \epsilon, \end{split}$$

where we use the truncated logistic link function $\Lambda(t)$ as before. Note that

$$E\{Y^{(d_1,d_2)}\} = 0.5(1.2d_1 + d_1) + (1.2d_2 + d_2) + 0.5d_1d_2 = 1.1d_1 + 2.2d_2 + 0.5d_1d_2.$$

Hence $\{\theta_0^{GF}(0,0), \theta_0^{GF}(1,0), \theta_0^{GF}(0,1), \theta_0^{GF}(1,1)\} = (0, 1.1, 2.2, 3.8).$

We implement our semiparametric estimator $\hat{\theta}^{GF}(d_1, d_2)$ {RKHS(GF)} described in Supplement B, with L = 5 folds and the tuning procedure described in Supplement I. Specifically, we use ridge penalties determined by leave-one-out cross validation. For continuous variables, we use the product exponentiated quadratic kernel with lengthscales set by the median heuristic. For discrete variables, we use the indicator kernel.

K Application details

We provide implementation details and robustness checks for the program evaluation.

K.1 Mediation analysis

We implement our nonparametric estimator $\hat{\theta}^{ME}(d, d')$ described in Section 4. We use the tuning procedure described in Supplement I. Specifically, we use ridge penalties determined by leave-one-out cross validation. For continuous variables, we use the product exponentiated quadratic kernel with lengthscales set by the median heuristic. For discrete variables, we use the indicator kernel. We use the covariates $X \in \mathbb{R}^{40}$ of [Colangelo and Lee, 2020].

In the main text, we focus on the n = 2,913 observations for which $D \ge 40$ and M > 0, i.e. individuals who completed at least one week of training and who found

employment. This choice follows [Colangelo and Lee, 2020, Singh et al., 2020]. We now verify that our results are robust to the choice of sample. Specifically, we consider the n = 3,906 observations with $D \ge 40$.

For each sample, we visualize class hours D with a histogram in Figure 5. The class hour distribution in the sample with $D \ge 40$ is similar to the class hour distribution in the sample with $D \ge 40$ and M > 0 that we use in the main text.

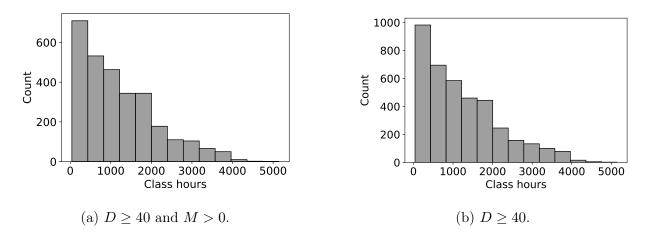


Figure 5: Class hours for different samples.

Next, we estimate total, direct, and indirect responses for the new sample choice. Figure 6 visualizes results. For the sample with $D \ge 40$, the mediated responses are essentially identical to the mediated responses for the sample with $D \ge 40$ and M > 0 presented in the main text. These results confirm the robustness of the results we present in the main text.

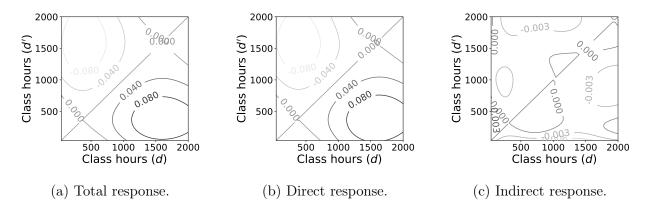


Figure 6: Effect of job training on arrests: $D \ge 40$. We implement our estimators for total, direct, and indirect response curves (RKHS, solid).

K.2 Time-varying responses

We implement our nonparametric estimators $\hat{\theta}^{GF}(d_1, d_2)$ and $\theta_0^{GF,\nabla}(d_1, d_2)$ described in Section 5 as well as our semiparametric estimator $\hat{\theta}^{GF}(d_1, d_2)$ described in Supplement B. We use the tuning procedure described in Supplement I. Specifically, we use ridge penalties determined by leave-one-out cross validation. For continuous variables, we use the product exponentiated quadratic kernel with lengthscales set by the median heuristic. For discrete variables, we use the indicator kernel. For the semiparametric case, we truncate extreme propensity scores to lie in the interval [0.05, 0.95] consistent with Assumption 7.

We extract the covariates $X_1 \in \mathbb{R}^{65}$ from the baseline survey and the covariates $X_2 \in \mathbb{R}^{30}$ from the one year follow up interview raw files provided by [Schochet et al., 2008, Section III.A]. The covariates X_1 are a superset of $X \in \mathbb{R}^{40}$ chosen by [Colangelo and Lee, 2020], and they include age, gender, ethnicity, language competency, education, marital status, household size, household income, previous receipt of social aid, family background, health, and health related behavior. We enlarge the set of covariates to include additional variables that may vary from one year to the next, e.g. extra variables concerning health and health related behavior. When a variable never varies over time, e.g. race, we include it in X_1 but not X_2 so as not to clash with the characteristic property in our RKHS approach. The follow up interview was also less extensive than the baseline interview. These two reasons explain why $X_1 \in \mathbb{R}^{65}$ yet $X_2 \in \mathbb{R}^{30}$.

In the main text, we focus on the n = 3,141 observations for which $D_1 + D_2 \ge 40$ and Y > 0, i.e. individuals who completed at least one week of training and who found employment. This choice generalizes our previous rule. We now verify that our results are robust to the choice of sample. Specifically, we consider the n = 3,710 observations with $D_1 + D_2 \ge 40$.

For each sample, we visualize the total class hours $D_1 + D_2$ with a histogram in Figure 7. The class hour distribution in the sample with $D_1 + D_2 \ge 40$ is similar to the class hour distribution in the sample with $D_1 + D_2 \ge 40$ and Y > 0 that we use in the main text.

Next, we estimate time-varying responses for the new sample choice. Figure 8 visualizes results. For the sample with $D_1 + D_2 \ge 40$, the time-varying responses are similar to the time-varying responses of the sample with $D_1 + D_2 \ge 40$ and Y > 0 presented in the main

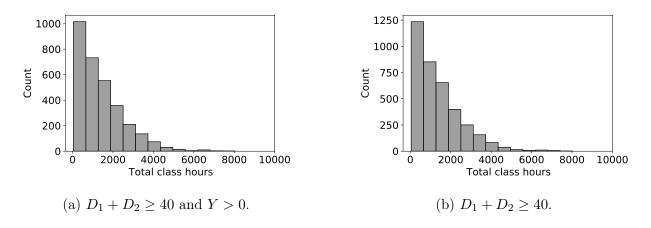
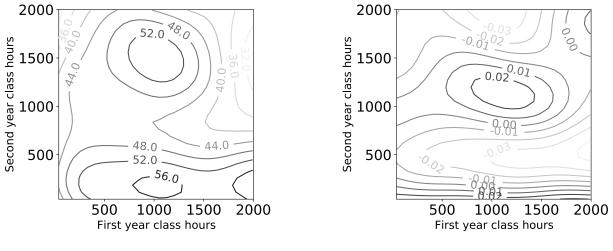


Figure 7: Class hours for different samples

text, albeit with a lower plateau and overall lower levels of counterfactual employment. These results confirm the robustness of the results we present in the main text.



(a) Time-varying dose response.

(b) Time-varying incremental response.

Figure 8: Effect of job training on employment: $D_1 + D_2 \ge 40$. We implement our estimators for time-varying dose and incremental response curves {RKHS(GF), solid}.