# Video Salient Object Detection via Contrastive Features and Attention Modules

Yi-Wen Chen<sup>1\*</sup> Xiaojie Jin<sup>2†</sup> Xiaohui Shen<sup>2</sup> Ming-Hsuan Yang<sup>1</sup> <sup>1</sup>University of California at Merced <sup>2</sup>ByteDance AI Lab

## Abstract

Video salient object detection aims to find the most visually distinctive objects in a video. To explore the temporal dependencies, existing methods usually resort to recurrent neural networks or optical flow. However, these approaches require high computational cost, and tend to accumulate inaccuracies over time. In this paper, we propose a network with attention modules to learn contrastive features for video salient object detection without the high computational temporal modeling techniques. We develop a nonlocal self-attention scheme to capture the global information in the video frame. A co-attention formulation is utilized to combine the low-level and high-level features. We further apply the contrastive learning to improve the feature representations, where foreground region pairs from the same video are pulled together, and foreground-background region pairs are pushed away in the latent space. The intraframe contrastive loss helps separate the foreground and background features, and the inter-frame contrastive loss improves the temporal consistency. We conduct extensive experiments on several benchmark datasets for video salient object detection and unsupervised video object segmentation, and show that the proposed method requires less computation, and performs favorably against the state-of-theart approaches.

# 1. Introduction

Video saliency detection is a task to find the most visually attractive regions in each frame of a video. It is a fundamental technique in computer vision and can be used for many high-level applications, such as video object segmentation, visual object tracking and video editing. Research work on saliency detection can be roughly classified into two groups, *i.e.*, eye fixation prediction [45, 33] and salient object detection [48, 40, 13, 27]. The former is to predict the locations in a scene where a human observer may fixate, while the latter aims to uniformly highlight the most salient object regions. In this paper, we focus on the salient object detection task in videos. The challenging part of this task

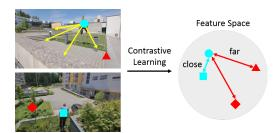


Figure 1. **Overview of the proposed algorithm.** We use the nonlocal self-attention (illustrated as the yellow lines) to capture the long-distance correspondence, where the features of a location are computed upon all the other locations. To learn contrastive features from the videos, for each foreground region anchor (circle), we select foreground regions from the same video as positive samples (square), and background regions as negative samples (triangle and diamond).

is to distinguish the primary object from the background, as well as keep the temporal correspondence. Early methods for video saliency detection are built upon hand-crafted features, such as color and texture. These models are limited by the representation ability of low-level features. With the success of deep CNN models in many computer vision tasks, recent approaches improve the performance of video saliency detection by learning fully convolutional networks (FCNs). In order to model the temporal information, optical flow is often utilized to provide the motion cues. However, the performance of these methods highly relies on the accuracy of flow computation, and is vulnerable to conditions where the foreground objects are nearly static. Other methods [40, 13] adopt models based on recurrent neural networks such as ConvLSTM to aggregate the spatiotemporal information. While these approaches achieve promising performance, the computational cost is significantly high for modeling temporal information.

In this paper, we propose a framework with attention modules to learn contrastive features for video salient object detection. The main ideas are illustrated in Figure 1. To capture the long-range dependencies in video frames, we develop a non-local self-attention module that directly computes the interactions between any two positions similar to the non-local operation in [50]. Since the non-local operation in [50] is computationally expensive, we develop an efficient scheme where the feature transformations are

<sup>\*</sup>Work done during an internship at ByteDance AI Lab.

<sup>&</sup>lt;sup>†</sup>Corresponding author.

shared, and the  $1 \times 1$  convolution is replaced with the  $3 \times 3$  depthwise convolution. We also incorporate the dynamic convolution into our model, where filters could learn to adapt to the input. To better utilize the features from different levels of the deep network, we design a cross-level co-attention mechanism to explore the correspondence between low-level and high-level features. This approach helps the model focus on the most distinctive regions in the scene while maintaining the high-resolution outputs, which is more effective than previous feature fusion mechanisms such as simply concatenating features from different levels.

To help the model learn discriminative features between foreground and background regions, we integrate the contrastive learning technique into our model. Intuitively, the foreground regions in the same video should share similar features, while foreground and background are supposed to have different features. Based on this criterion, for each foreground region anchor, we select the foreground regions in the same video as positive samples, and background regions as negative samples. The objective of the contrastive loss is to minimize the distance between the anchor and positive samples in the embedding space, while maximizing the distance between the anchor and negative samples. To provide stronger supervision, we introduce two hard sample mining strategies to find meaningful positive and negative samples. By sampling from the whole video, the intraframe contrastive loss helps the model learn distinctive features of foreground and background, and the inter-frame contrastive loss improves the temporal correspondence of the network. While contrastive learning is widely used in self-supervised representation learning, it has not been exploited in video salient object detection. Different from recent contrastive learning approaches [42, 15, 6] that consider one positive sample augmented from the same image, and multiple negative samples from different images, in our method, we select multiple positive and negative samples, where the samples are generated from foreground and background regions in the same video.

To evaluate the proposed method, we conduct extensive experiments on several video saliency benchmark datasets. We also apply the proposed framework on the unsupervised video object segmentation task as an example of applications. Experimental results show that our method performs favorably against the state-of-the-art approaches. The main contributions of this work are summarized as follows:

- We propose an efficient framework for video salient object detection that achieves state-of-the-art performance with *higher accuracy, smaller model size* and *lower runtime*. To date, there is no other method that can accomplish all three goals.
- We design a non-local self-attention operation that captures global information, and a cross-level coattention formulation to explore the correspondence

between low-level and high-level features.

• We integrate the contrastive learning technique and hard sample mining strategy into our network to learn contrastive features between foreground and background regions, and improve the temporal consistency across video frames.

# 2. Related Work

**Video Salient Object Detection.** Video salient object detection aims to find the most distinctive object regions in each video frame. Conventional methods usually extract hand-crafted features in spatial and temporal dimensions separately and then integrate them together. They distinguish the salient objects from background by classic heuristics such as color contrast [1], background prior [52] and center prior [19]. Optical flow is often utilized for exploring temporal information. The performance of these approaches is limited by the representation ability of the low-level features. Furthermore, the computational cost is high for optical flow estimation.

As the deep CNN models achieved success in many computer vision tasks, recent approaches adopt CNN-based models for video salient object detection and improve the results. The FCNS [48] method employs a static FCN for single frame saliency prediction, and another dynamic FCN that takes the initial saliency map and the consecutive frame pairs as input to explore temporal information. Other approaches model the spatiotemporal information by 3D convolutional filters [25], ConvLSTM [26, 40, 13] or jointly considering appearance and optical flow [26, 27] in the framework. While these CNN-based networks generally achieve state-of-the-art results, they usually require high computational cost for modeling temporal information, and the temporal dependencies are often limited in short time intervals, which may accumulate errors over time.

**Unsupervised Video Object Segmentation.** The task of video object segmentation is typically tackled in either the *semi-supervised* or *unsupervised* setting. In the semi-supervised setting, the ground truth mask of the first frame is given during the testing stage, while no supervision is given during testing in the unsupervised setting. Unsupervised video object segmentation is similar to video salient object detection. The difference is that the output is a binary map in the segmentation task, but a continuous-valued map in the saliency task. Conventional methods for unsupervised video object segmentation are based on hand-crafted features, and utilize techniques such as object proposal ranking [38, 24], trajectory clustering [34, 22], motion analysis [36, 41], and saliency information [46, 49].

Recent approaches [8, 7, 56] focus on learning deep CNN models and employ motion cues to keep the temporal consistency. The FSEG [18] method adopts a two-stream network to jointly consider the appearance and motion in-

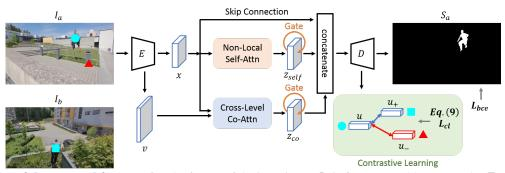


Figure 2. Pipeline of the proposed framework. The feature of the input image  $I_a$  is first extracted by an encoder E. Then we apply a non-local self-attention module on the feature  $\mathbf{x}$ , and generate the self-attended feature  $\mathbf{z}_{self}$ . A cross-level co-attention module takes the low-level feature  $\mathbf{v}$  and the high-level feature  $\mathbf{x}$  as input, and produces the co-attended feature  $\mathbf{z}_{co}$ . The attentive features  $\mathbf{z}_{self}$  and  $\mathbf{z}_{co}$  are weighted by a gating function, respectively. Finally, the original feature  $\mathbf{x}$ , self-attended feature  $\tilde{\mathbf{z}}_{self}$  and co-attended feature  $\tilde{\mathbf{z}}_{co}$  are concatenated and fed into the detection head D to generate the output saliency map  $S_a$ . To learn better feature representations, we apply the contrastive loss  $L_{cl}$  on the features before the final output layer. For an anchor foreground region with feature u, we select foreground regions with feature  $u_+$  as positive samples, and background regions with feature  $u_-$  as negative samples. The samples are chosen from frames in the same video to improve the intra-frame discriminability as well as inter-frame consistency.

formation. The SegFlow [9] mechanism shows that joint learning the video object segmentation and optical flow can improve the performance of both tasks. However, these approaches are still limited by drawbacks of optical flow that requires high computational cost and only considers shortterm temporal dependencies. To tackle this problem, some other approaches capture global information of the whole video without computing optical flow. The COSNet [32] method uses a co-attention mechanism to model the correlation of randomly selected frames from the input video. The AGNN [44] scheme builds a fully connected graph to represent video frames as nodes, and the pair-wise relationships between frames as edges. In the AnDiff [53] model, the first frame is considered as the anchor, whose features are propagated to the current frame via an aggregation technique. The DFNet [55] approach learns discriminative features under CRF formulation with several frames sampled from the input video. While we use a similar co-attention scheme as COSNet, our motivation and usage are different from theirs. COSNet performs co-attention between frames during both training and testing to explore the temporal relevance among frames. It requires five reference frames in the testing stage, which largely increases runtime. In contrast, we apply co-attention between different levels of features to incorporate the high-resolution details into the semantic features. Our temporal information is explored in the contrastive learning technique, which is more efficient.

#### **3. Proposed Framework**

In this work, we focus on detecting the most salient object regions in videos. Given an input video  $I = \{I_1, ..., I_n\}$  with n frames, we aim to generate a sequence of saliency maps  $S = \{S_1, ..., S_n\}$  with values in the range [0, 1]. To this end, we propose an end-to-end trainable network that contains a feature encoder, two attention modules and a de-

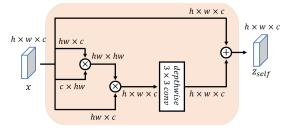


Figure 3. Non-local self-attention module.  $\otimes$  represents matrix multiplication, and  $\oplus$  denotes element-wise summation. We show the input shape for each operation.

tection head. The first attention technique is the non-local self-attention that captures long-range dependencies in the features. The second attention mechanism is the cross-level co-attention which finds the correspondence between the low-level and high-level features to generate saliency maps with higher quality.

Figure 2 shows the pipeline of the proposed framework. We first extract the feature representations of the input frame using the feature encoder E. Then two attention modules aggregate the features from different perspectives. The attentive features  $\mathbf{z}_{self}$  and  $\mathbf{z}_{co}$  are weighted by a gating function. Finally, the detection head D takes the concatenation of the original feature x, self-attended feature  $\tilde{z}_{self}$ and co-attended feature  $\tilde{z}_{co}$  to generate the saliency map. To learn better feature representations for distinguishing foreground from background, we integrate the contrastive learning technique into our model. The objective is to make features of foreground regions in the same video close to each other, and far away from the background regions. By selecting the positive and negative samples from the whole video, the model is able to learn contrastive features to separate foreground from background, as well as improve the temporal correspondence.

#### 3.1. Non-Local Self-Attention

Although CNN-based models have shown great success on many computer vision tasks, one limitation of the convolutional operation is that it processes only one local neighborhood at a time. To consider long-distance dependencies in images, convolutional operations are stacked to model large receptive fields. However, repeating local operations is computationally inefficient, and will cause optimization difficulties. In order to capture long-range dependencies in the video frames more efficiently, we develop the non-local self-attention technique similar to the non-local operation in [50]. Specifically, the non-local self-attention aims to find the correlations of all positions by directly computing the relationships between any two positions in the input frame. Given the feature representation **x** extracted from the input frame, we perform the non-local operation:

$$\mathbf{y}_i = \frac{1}{\mathcal{C}(\mathbf{x})} \sum_{\forall j} f(\mathbf{x}_i, \mathbf{x}_j) g(\mathbf{x}_j), \tag{1}$$

where *i* is the index of an output position, *j* enumerates all possible positions in  $\mathbf{x}$ ,  $f(\mathbf{x}_i, \mathbf{x}_j)$  represents the affinity matrix between  $\mathbf{x}_i$  and its context features  $\mathbf{x}_j$ ,  $g(\mathbf{x}_j)$  computes a representation of the feature at position *j*, and  $C(\mathbf{x})$  is the normalization factor. The non-local operation in (1) is then wrapped into a non-local block with a residual connection:

$$\mathbf{z}_i = W_z \mathbf{y}_i + \mathbf{x}_i,\tag{2}$$

where  $W_z$  is a learnable matrix for feature transformation. There are multiple choices for the functions  $f(\cdot, \cdot)$  and  $g(\cdot)$ . A simple version is to apply dot product for  $f(\cdot, \cdot)$ , and a linear embedding (*e.g.*, 1 × 1 convolution) for  $g(\cdot)$ . Then (1) can be written as:

$$\mathbf{y} = \frac{1}{\mathcal{C}(\mathbf{x})} \theta(\mathbf{x}) \phi(\mathbf{x})^{\top} g(\mathbf{x}), \qquad (3)$$

where **x** is of shape (h, w, c), with h, w and c denoting the height, width and number of channels, respectively.  $\theta(\cdot)$ ,  $\phi(\cdot)$  and  $g(\cdot)$  are  $1 \times 1$  convolutional layers with c channels, and  $\top$  represents the transpose operation. The outputs of the convolutional layers are reshaped to  $(h \times w, c)$  before matrix multiplications. The normalization factor  $C(\mathbf{x})$  is set as N, which is the number of positions in **x**. Here we employ a lightweight version of non-local networks as in [30], where the feature transformations  $\theta(\cdot)$ ,  $\phi(\cdot)$  and  $g(\cdot)$  in (3) are shared and integrated into the feature extractor that produces **x**. Therefore, (3) is simplified as:

$$\mathbf{y} = \frac{1}{N} \mathbf{x} \mathbf{x}^{\top} \mathbf{x}.$$
 (4)

In the recent work [50], the feature transformation  $W_z$  in (2) is instantiated as a  $1 \times 1$  convolutional layer, which is

a heavy computation. Therefore, we replace the  $1 \times 1$  convolution with  $3 \times 3$  depthwise convolution for higher efficiency. (2) is then revised as:

$$\mathbf{z}_{self} = DepthwiseConv(\mathbf{y}, W_d) + \mathbf{x}, \tag{5}$$

where  $\mathbf{z}_{self}$  is the self-attended feature, and  $W_d$  is the depthwise convolution kernel. We implement the depthwise convolution as a dynamic convolution operation [2]. Instead of applying the same set of weights to all input images, dynamic convolutional filters are generated depending on the features of the input image, which equips the model with better adaptability to the input. Specifically, we adopt a single convolutional layer that takes the feature  $\mathbf{x}$  as input to generate the dynamic convolutional filters  $W_d$ . The non-local self-attention operation is illustrated in Figure 3.

## 3.2. Cross-Level Co-Attention

In deep CNN models, layers near the input contain lowlevel features, while those near the output represent highlevel features. In order to find the salient objects using highlevel semantic features as well as keep the details from lowlevel features, we employ a cross-level co-attention module to explore the relationships between features from two different levels. With the features generated from the feature extractor, we select one low-level feature v and one highlevel feature x. To mine the correlations between the two features with different sizes, we first adopt a convolutional layer to make the size of v same as x. Then we compute the affinity matrix from the two features:

$$A = \mathbf{v}W\mathbf{x}^{\top},\tag{6}$$

where W is a learnable weight matrix, and each entry of A indicates the similarity between a pair of locations in the low-level feature and the high-level feature. The features  $\mathbf{v}$  and  $\mathbf{x}$  of shape (h, w, c) are reshaped to  $(h \times w, c)$  before matrix multiplications. We then generate the co-attended feature  $\mathbf{z}_{co}$  from the affinity matrix and the original high-level feature by  $\mathbf{z}_{co} = softmax(A)\mathbf{x}$ .

#### **3.3. Gated Attention Feature Aggregation**

In order to aggregate the features from the two attention modules, we concatenate the original feature  $\mathbf{x}$  from the output of the encoder E, the self-attended feature  $\mathbf{z}_{self}$ and co-attended feature  $\mathbf{z}_{co}$  to generate the final saliency map using the prediction head D. Due to the variations between frames, the importance of the three features may also vary in different video frames. Therefore, instead of directly concatenating the three features, we employ a gated aggregation mechanism to dynamically combine the features. Specifically, we use a single convolutional layer to generate a weight for each attentive feature. The operation is formulated as:

$$f_g = \sigma(W_g \mathbf{z} + b_g),\tag{7}$$

where  $\sigma$  is the sigmoid function with output range [0, 1], and  $W_g$  and  $b_g$  are the weight and bias of the convolutional layer, respectively.  $f_g$  is the weight for the attentive feature, representing the portion of information that will remain in the feature. We then obtain the weighted feature by

$$\tilde{\mathbf{z}} = f_g \odot \mathbf{z},\tag{8}$$

where  $\odot$  denotes the element-wise multiplication. The gating operation is applied on  $\mathbf{z}_{self}$  and  $\mathbf{z}_{co}$  separately. Then the two outputs  $\tilde{\mathbf{z}}_{self}$  and  $\tilde{\mathbf{z}}_{co}$  are concatenated along with  $\mathbf{x}$  to produce the final saliency map.

#### 3.4. Contrastive Feature Learning

In order to learn better feature representations for video salient object detection, we explore the information in the whole video to improve both intra-frame discriminability and inter-frame consistency. Similar to [23], we integrate the contrastive learning technique into our framework in a natural way for stronger supervision. We use multiple positive and negative samples for each anchor to improve the sampling efficiency. Based on the intuition that the features of foreground regions in the same video should be similar, while the foreground and background are supposed to be far away in the embedding space, we adopt the contrastive learning to help the model embed features accordingly.

For an input video, the extracted features of each frame are separated into foreground and background using the ground truth masks. Then for each foreground region uas an anchor, we select the foreground regions from other frames of the same video to form positive samples  $u_+$ , and choose the background regions from either the same frame or other frames as negative samples  $u_-$ , where u,  $u_+$  and  $u_-$  are feature vectors by performing global average pooling on the features within the defined regions. The InfoNCE contrastive loss [42] is applied on the sampled features:

$$L_{cl} = -\log \frac{\sum_{u_{+} \in Q_{+}} e^{u^{\top} \cdot u_{+}/\tau}}{\sum_{u_{+} \in Q_{+}} e^{u^{\top} \cdot u_{+}/\tau} + \sum_{u_{-} \in Q_{-}} e^{u^{\top} \cdot u_{-}/\tau}}, \quad (9)$$

where  $Q_+$  and  $Q_-$  are the sets of positive and negative samples,  $\tau$  is the temperature parameter, and '·' denotes the dot product.

Hard Positive and Negative Mining. The selection of positive and negative samples is crucial for learning contrastive features effectively [21]. Therefore, we employ two criteria for mining meaningful positive and negative samples: 1) Choose foreground regions with low responses in the output of our model as hard positives to suppress false negatives. 2) Select background regions with high responses in the output map as hard negatives to deal with false positives. The hard samples are selected based on the Mean Absolute Error (MAE) between the prediction and the ground truth mask within the foreground or background region. With the meaningful samples chosen from the whole video, the contrastive loss applied within the same frame can help the model distinguish foreground from background, and the loss enforced across different frames will improve the temporal correspondence.

## 3.5. Model Training and Implementation Details

**Overall Objective.** The overall objective of the proposed method is composed of the binary cross-entropy loss and the contrastive loss defined in (9):

$$L = L_{bce} + L_{cl},\tag{10}$$

where  $L_{bce}$  denotes the binary cross-entropy loss computed on the output saliency map and the ground truth mask.

In the training stage, the positives and negatives for the contrastive loss are sampled from the same video as the anchor in the minibatch. The contrastive loss is computed on multiple frames for aggregating global information in videos to learn contrastive features in both spatial and temporal dimensions. During testing, only the current frame is taken as input to the model, which is more efficient than the temporal modeling techniques in previous methods.

Implementation Details. In our framework, we adopt the fully convolutional DeepLabv3 [4] as the feature encoder, which consists of the first five convolution blocks from ResNet-101 [16] and an atrous spatial pyramid pooling module. In the original implementation of DeepLabv3, the output saliency map is bilinearly upsampled by a factor of 8 to the size of the input image, which may lose detailed information. In order to capture detailed boundaries of objects, instead of directly upsampling the saliency map to the target size, we gradually recover the spatial information with skip connections from low-level features in a way similar to [20]. Specifically, we upsample the map three times, each by a factor of 2. The low-level feature map of the same spatial size as the current map is fed into a convolutional layer to produce a pixel-wise prediction. The generated prediction is then added to the current map.

The low-level feature v used in the cross-level coattention module is from the final convolutional layer of the first block in ResNet-101, and the high-level feature x used in both attention modules is from the final convolutional layer of the fourth block. In the contrastive learning scheme, u,  $u_+$  and  $u_-$  are features before the final output layer. In the contrastive loss (9), the temperature  $\tau$  is set to 0.1. For each anchor, we use 4 positive and 4 negative samples for optimization. We implement the proposed model in PyTorch with the SGD optimizer. The batch size is set to 8, and the learning rate is set to  $10^{-4}$ . The source code and trained models will be made available to the public.

	Year	DAVIS				FBMS		ViSal			DAVSOD		
Method		maxF ↑	$S\uparrow$	$\mathrm{MAE}\downarrow$	maxF ↑	$S\uparrow$	$\mathrm{MAE}\downarrow$	maxF ↑	$S\uparrow$	MAE $\downarrow$	maxF ↑	$\mathbf{S}\uparrow$	$\mathrm{MAE}\downarrow$
C2SNet [29]	ECCV'18	77.1	81.3	5.2	78.2	81.1	7.3	92.4	92.2	2.3	-	-	-
RAS [5]	ECCV'18	72.9	78.5	5.7	80.7	81.6	7.8	92.5	93.0	1.9	-	-	-
DGRL [43]	ECCV'18	76.3	81.2	5.6	80.2	82.9	5.7	91.7	91.6	2.2	-	-	-
PiCANet [31]	CVPR'18	80.1	84.2	4.4	81.9	84.5	5.9	93.2	93.7	2.2	-	-	-
F <sup>3</sup> Net [51]	AAAI'20	81.9	85.0	4.1	81.9	85.3	6.8	90.7	87.4	4.5	56.4	68.9	11.7
MINet [35]	CVPR'20	83.5	86.1	3.9	81.7	84.9	6.7	91.1	90.3	4.1	58.2	70.4	10.3
GateNet [54]	ECCV'20	84.6	86.9	3.6	83.2	85.7	6.5	92.8	92.1	3.9	57.8	70.1	10.4
FCNS [48]	TIP'18	70.8	79.4	6.1	75.9	79.4	9.1	85.2	88.1	4.8	-	-	-
FGRNE [26]	CVPR'18	78.9	83.6	3.5	77.8	80.7	6.9	84.6	85.8	4.6	57.3	69.3	9.8
MBN [28]	ECCV'18	86.1	88.7	3.1	81.6	85.7	4.7	88.3	89.8	2.0	-	-	-
PDB [40]	ECCV'18	85.2	88.3	2.9	81.7	85.2	6.8	91.1	90.5	2.9	57.2	69.8	11.6
SSAV [13]	CVPR'19	86.2	89.5	2.7	86.6	88.2	4.1	94.0	94.4	1.8	60.3	72.4	9.2
AnDiff [53]	ICCV'19	80.8	-	4.4	81.2	-	6.4	90.4	-	3.0	-	-	-
MGA [27]	ICCV'19	90.1	91.1	2.4	89.8	90.4	2.9	94.5	94.3	1.6	61.8	72.6	9.0
PCSA [14]	AAAI'20	88.1	90.4	2.3	83.3	86.7	4.2	94.1	94.4	1.8	65.5	74.1	8.6
DFNet [55]	ECCV'20	89.9	-	1.8	83.3	-	5.4	92.7	-	1.7	-	-	-
Ours		90.9	91.8	1.5	91.5	90.9	2.6	95.1	94.7	1.3	66.2	75.3	8.3

Table 1. **Comparisons with the state-of-the-art video salient object detection methods.** The methods in the top group are image-based approaches, while those in the bottom group are video-based mechanisms.

#### 4. Experimental Results

We evaluate the proposed framework on numerous datasets for the video salient object detection and unsupervised video object segmentation tasks. We first compare the performance of the proposed algorithm with state-of-the-art methods, and then present the ablation study to show the effectiveness of each component. More results and analysis are provided in the supplementary material.

#### **4.1. Datasets and Evaluation Metrics**

**Datasets.** We initialize the ResNet-101 backbone with weights pre-trained on ImageNet. Following [40, 32, 44, 55], we train the entire model on image data from MSRA10K [10], DUT-OMRON [52], and video data from the training set of DAVIS [37]. For video salient object detection, we evaluate the performance on the validation set of DAVIS, FBMS [3], ViSal [47] and DAVSOD [13] datasets. We also report the results for unsupervised video object segmentation on the DAVIS dataset.

We adopt the **DAVIS** 2016 dataset, which contains 30 videos for training and 20 videos for validation with pixelwise annotations in each frame. The **FBMS** dataset is another benchmark for video object segmentation. It is composed of 29 training videos and 30 testing videos, where the video sequences are sparsely labeled. The **ViSal** dataset is a video salient object detection dataset that consists of 17 video sequences. There are 193 frames manually annotated in the dataset. The **DAVSOD** dataset is the current largest dataset for video salient object detection. It contains 226 videos with 23,938 frames. The pixel-wise per-frame annotations are generated according to eye fixation records.

**Evaluation Metrics.** To evaluate the performance of video salient object detection, we adopt the metrics F-measure, S-measure [12] and Mean Absolute Error (MAE). The **F**-measure is computed upon the precision and recall:  $F_{\beta} = (1+\beta^2)^2$ 

 $\frac{(1+\beta^2) \times precision \times recall}{\beta^2 \times precision + recall}$ , where  $\beta^2$  is set to 0.3 as suggested

in [1]. The **S-measure** evaluates the object-aware  $S_o$  and region-aware  $S_r$  structural similarity between the saliency map and the ground truth mask:  $S = \alpha S_o + (1 - \alpha)S_r$ , where  $\alpha$  is set to 0.5. The **MAE** measures the average of pixel-wise difference between the saliency map and the ground truth mask:  $MAE = \frac{\sum_{i=1}^{H} \sum_{j=1}^{W} |P(i,j) - G(i,j)|}{H \times W}$ , where H and W are the height and width of the image.

For the unsupervised video object segmentation task, we adopt the official evaluation metrics from the DAVIS dataset, including the region similarity  $\mathcal{J}$ , which is the intersection-over-union between the prediction and ground truth, and the boundary accuracy  $\mathcal{F}$ , which is the F-measure defined on the boundary points.

#### 4.2. Video Salient Object Detection

In Table 1, we evaluate the proposed algorithm against the state-of-the-art salient object detection methods on the DAVIS, FBMS, ViSal and DAVSOD datasets. The top group shows the image-based approaches [29, 5, 43, 31, 51, 35, 54], and the bottom group presents the video-based methods [48, 26, 28, 40, 13, 53, 27, 14, 55]. We observe that video-based mechanisms generally perform better than those based on images as the image-based approaches do not consider temporal correspondence. Compared to videobased methods that model the temporal information by optical flow [26, 28, 27], ConvLSTM [26, 40, 13], or computing the relationships of the current frame and one [48, 53] or multiple [14, 55] reference frames, our approach achieves higher performance without the time-consuming temporal modeling techniques. Since we learn contrastive features from the whole video, the model is able to generate results with better intra-frame discriminability and interframe consistency in a more efficient way. Overall, the proposed method performs favorably against previous imagebased and video-based salient object detection approaches on the four benchmark datasets.




Figure 4. Visual comparisons with the state-of-the-art video salient object detection methods on the DAVIS dataset. The ground truth masks (GT) are shown in the last column. The results by our method are more accurate and contain more details.

 Table 2. Comparisons with the state-of-the-art unsupervised

 video object segmentation methods.

<u> </u>	N	DA	VIS
Method	Year	${\mathcal J}$ Mean $\uparrow$	${\cal F}$ Mean $\uparrow$
MBN [28]	ECCV'18	80.4	78.5
MotAdapt [39]	ICRA'19	77.2	77.4
AGS [49]	CVPR'19	79.7	77.4
COSNet [32]	CVPR'19	80.5	79.4
AGNN [44]	ICCV'19	80.7	79.1
AnDiff [53]	ICCV'19	81.7	80.5
MGA [27]	ICCV'19	81.4	81.0
EpO+ [11]	WACV'20	80.6	75.5
MATNet [56]	AAAI'20	82.4	80.7
GateNet [54]	ECCV'20	80.9	79.4
DFNet [55]	ECCV'20	83.4	81.8
Ours		83.5	82.0

The visual comparisons against the state-of-the-art methods [40, 13, 27] are presented in Figures 4. We show that the proposed model generates more accurate results with more detailed information, while the results of previous approaches often contain background regions or lose the information near boundaries.

## 4.3. Unsupervised Video Object Segmentation

In addition to the video salient object detection task, we evaluate the proposed method on the unsupervised video object segmentation task as a downstream application. Table 2 shows the evaluation results against the state-of-theart approaches [28, 39, 49, 32, 44, 53, 27, 11, 56, 54, 55] on the DAVIS dataset. To capture temporal cues, prior methods employ optical flow [28, 39, 27, 11, 56], ConvLSTM [49], graph neural networks [44], or calculate the correlation between the current frame and other reference frames [32, 53, 55]. While these techniques for modeling tempo-

ral information usually entail high computational cost, we adopt a more efficient way by learning contrastive features across video frames. The proposed algorithm outperforms most methods by significant margins, and is competitive with the DFNet [55] scheme. We note that DFNet uses multiple frames as input during testing, which requires additional computation. In contrast, we do not use information from other frames in the testing stage, which is much more efficient. Furthermore, we show the merits of the proposed method over DFNet on the saliency task in Table 1.

## 4.4. Ablation Study

In Table 3, we provide the ablation study results to show the contribution of each component in the proposed method. We first present the results of the baseline model that does not contain the attention modules. By integrating either the cross-level co-attention or non-local self-attention module, the performance improves from the baseline. When both attention modules are incorporated into the network, the results are further improved. The performance gains made by the two attention modules show the merits of aggregating features from different perspectives. With the contrastive loss  $L_{cl}$  added to the model, the performance is improved consistently. Finally, the full model that utilizes hard sample mining for contrastive learning achieves the best performance, demonstrating that the contrastive learning technique along with the well-designed sampling strategy helps the model learn better feature representations for video salient object detection.

Table 3. Ablation study of the proposed method. We show the effectiveness of each component in the proposed framework, including the cross-level co-attention (co-attn), non-local self-attention (self-attn), contrastive loss ( $L_{cl}$ ), and hard sample mining.

	DAVIS			FBMS		ViSal			DAVSOD			
Method	maxF ↑	$S\uparrow$	$\text{MAE}\downarrow$	maxF ↑	$S\uparrow$	$\text{MAE}\downarrow$	maxF↑	$S\uparrow$	$\text{MAE}\downarrow$	maxF↑	$\mathbf{S}\uparrow$	$MAE\downarrow$
Baseline	86.8	88.4	3.1	86.9	84.2	5.8	92.4	91.8	2.9	62.9	72.1	9.6
Baseline + co-attn	88.3	89.7	2.8	88.6	86.3	5.2	93.7	92.6	2.5	64.2	73.4	9.2
Baseline + self-attn	88.5	90.3	2.7	89.0	86.6	5.3	93.9	93.0	2.3	64.5	73.6	9.1
Baseline + self-attn + co-attn	89.3	90.7	2.1	90.6	89.1	4.3	94.5	93.6	1.9	65.4	74.4	8.7
Baseline + self-attn + co-attn + $L_{cl}$	89.9	91.1	1.8	91.0	89.8	3.8	94.8	94.0	1.7	65.9	75.0	8.4
Baseline + self-attn + co-attn + $L_{cl}$ + hard mining	90.9	91.8	1.5	91.5	90.9	2.6	95.1	94.7	1.3	66.2	75.3	8.3

Table 4. Comparisons of temporal modeling techniques. We compare our method with the co-attention technique in COSNet [32].

Method	DAVIS				FBMS			ViSal DAVSOD			)	<b>T</b> :	
	maxF ↑	$S\uparrow$	$\text{MAE}\downarrow$	maxF ↑	$\mathbf{S}\uparrow$	$MAE\downarrow$	maxF ↑	$\mathbf{S}\uparrow$	$\mathrm{MAE}\downarrow$	maxF ↑	$\mathbf{S}\uparrow$	$MAE\downarrow$	Time (s)
Baseline	86.8	88.4	3.1	86.9	84.2	5.8	92.4	91.8	2.9	62.9	72.1	9.6	0.11
+ co-attn [32]	88.1	89.3	2.9	88.4	86.0	5.1	93.5	92.5	2.5	64.6	74.1	8.7	0.45
Ours	90.9	91.8	1.5	91.5	90.9	2.6	95.1	94.7	1.3	66.2	75.3	8.3	0.26

Table 5. Comparisons with the state-of-the-art methods on computational complexity.

	COSNet [32]	AGNN [44]	AnDiff [53]	MGA [27]	DFNet [55]	Ours
# Params (M)	81.2	82.3	79.3	254.0	64.7	59.3
FLOPs (G)	1148.5	1921.0	726.8	2265.7	-	425.7
Runtime (s)	0.45	0.55	0.36	0.29	-	0.26

## 4.5. Discussions on Temporal Modeling

As we aim to avoid the temporal modeling techniques that require high computational cost, we learn the temporal dependency information during training via the contrastive loss. While we do not explicitly model temporal information during testing, the contrastive loss helps the model learn transformation invariant features of the commonly existing objects in different background. Thus, the learned features are more robust to distribution shifts, and can improve the temporal consistency during testing. For fair comparisons with other schemes that utilize temporal information in the testing stage, we incorporate into our baseline the technique in COSNet [32], which performs co-attention of two randomly sampled frames during training. During the testing stage, co-attention is applied between the current frame and five other randomly sampled frames. We train the model with the default settings as COSNet [32]. The performance and runtime are shown in Table 4. We observe that the proposed model outperforms their mechanism, while the co-attention technique in COSNet does not improve much from the baseline but largely increases the runtime due to the computation on multiple frames.

#### 4.6. Analysis of Computational Complexity

Table 5 shows the specifications of the state-of-the-art methods [32, 44, 53, 27, 55] on the number of parameters, floating point operations (FLOPs) and runtime, where the FLOPs and runtime are only computed on methods with publicly available models, using a machine with an NVIDIA GTX 1080 Ti GPU. Compared to other methods, our model has the least parameters. The AGNN [44] model has significantly high computational complexity due

to the usage of graph neural networks. The COSNet [32] and AnDiff [53] schemes take one or multiple additional frames as a reference to generate the output. As a result, they also require high computational cost. Similar to COS-Net [32], DFNet [55] also adopts multiple frames during inference to capture more information. The MGA [27] approach predicts the output from an RGB image and an optical flow map, where the optical flow is estimated by an external model. We include the computation of flow estimation (FlowNet 2.0 [17] as reported in the paper), where a large number of computations are contributed by the flow model (2019 G out of 2265.7 G). Since our model only uses the current frame as input and does not employ optical flow during inference, the computation is much more efficient than other mechanisms. Furthermore, our model requires the least runtime.

#### **5.** Conclusions

In this paper, we propose an end-to-end trainable framework for video salient object detection with *higher accuracy, smaller model size* and *lower runtime* than previous methods. Our model contains two attention modules to aggregate features from different perspectives. First, the nonlocal self-attention technique captures long-distance correspondence by directly computing the relationships between any two locations. Second, the cross-level co-attention mechanism computes the correlations between different feature levels to incorporate the high-resolution details into the semantic features. In addition, we apply the contrastive learning technique with the well-designed sampling strategy to learn features with better intra-frame discriminability and inter-frame consistency. Extensive experiments and ablation study demonstrate the effectiveness of our algorithm.

# References

- Radhakrishna Achanta, Sheila Hemami, Francisco Estrada, and Sabine Süsstrunk. Frequency-tuned salient region detection. In *CVPR*, 2009. 2, 6
- [2] Bert De Brabandere, Xu Jia, Tinne Tuytelaars, and Luc Van Gool. Dynamic filter networks. In *NeurIPS*, 2016. 4
- [3] Thomas Brox and Jitendra Malik. Object segmentation by long term analysis of point trajectories. In ECCV, 2010. 6
- [4] Liang-Chieh Chen, George Papandreou, Florian Schroff, and Hartwig Adam. Rethinking atrous convolution for semantic image segmentation. arXiv:1706.05587, 2017. 5
- [5] Shuhan Chen, Xiuli Tan, Ben Wang, and Xuelong Hu. Reverse attention for salient object detection. In *ECCV*, 2018.6
- [6] Ting Chen, Simon Kornblith, Mohammad Norouzi, and Geoffrey Hinton. A simple framework for contrastive learning of visual representations. In *ICML*, 2020. 2
- [7] Yi-Wen Chen, Yi-Hsuan Tsai, Yen-Yu Lin, and Ming-Hsuan Yang. VOSTR: Video object segmentation via transferable representations. *IJCV*, 128(4):931–949, 2020. 2
- [8] Yi-Wen Chen, Yi-Hsuan Tsai, Chu-Ya Yang, Yen-Yu Lin, and Ming-Hsuan Yang. Unseen object segmentation in videos via transferable representations. In ACCV, 2018. 2
- [9] Jingchun Cheng, Yi-Hsuan Tsai, Shengjin Wang, and Ming-Hsuan Yang. Segflow: Joint learning for video object segmentation and optical flow. In *ICCV*, 2017. 3
- [10] Ming-Ming Cheng, Niloy J. Mitra, Xiaolei Huang, Philip H. S. Torr, and Shi-Min Hu. Global contrast based salient region detection. *PAMI*, 37(3):569–582, 2015. 6
- [11] Muhammad Faisal, Ijaz Akhter, Mohsen Ali, and Richard I. Hartley. Epo-net: Exploiting geometric constraints on dense trajectories for motion saliency. In WACV, 2020. 7
- [12] Deng-Ping Fan, Ming-Ming Cheng, Yun Liu, Tao Li, and Ali Borji. Structure-measure: A new way to evaluate foreground maps. In *ICCV*, 2017. 6
- [13] Deng-Ping Fan, Wenguan Wang, Ming-Ming Cheng, and Jianbing Shen. Shifting more attention to video salient object detection. In CVPR, 2019. 1, 2, 6, 7
- [14] Yuchao Gu, Lijuan Wang, Ziqin Wang, Yun Liu, Ming-Ming Cheng, and Shao-Ping Lu. Pyramid constrained selfattention network for fast video salient object detection. In AAAI, 2020. 6
- [15] Kaiming He, Haoqi Fan, Yuxin Wu, Saining Xie, and Ross Girshick. Momentum contrast for unsupervised visual representation learning. In CVPR, 2020. 2
- [16] Kaiming He, Xiangyu Zhang, Shaoqing Ren, and Jian Sun. Deep residual learning for image recognition. In CVPR, 2016. 5
- [17] Eddy Ilg, Nikolaus Mayer, Tonmoy Saikia, Margret Keuper, Alexey Dosovitskiy, and Thomas Brox. Flownet 2.0: Evolution of optical flow estimation with deep networks. In *CVPR*, 2017. 8
- [18] Suyog Jain, Bo Xiong, and Kristen Grauman. Fusionseg: Learning to combine motion and appearance for fully automatic segmention of generic objects in videos. In CVPR, 2017. 2

- [19] Zhuolin Jiang and Larry S. Davis. Submodular salient region detection. In CVPR, 2013. 2
- [20] Xiaojie Jin, Huaxin Xiao, Xiaohui Shen, Jimei Yang, Zhe Lin, Yunpeng Chen, Zequn Jie, Jiashi Feng, and Shuicheng Yan. Predicting scene parsing and motion dynamics in the future. In *NeurIPS*, 2017. 5
- [21] Yannis Kalantidis, Mert Bulent Sariyildiz, Noe Pion, Philippe Weinzaepfel, and Diane Larlus. Hard negative mixing for contrastive learning. In *NeurIPS*, 2020. 5
- [22] Margret Keuper, Bjoern Andres, and Thomas Brox. Motion trajectory segmentation via minimum cost multicuts. In *ICCV*, 2015. 2
- [23] Prannay Khosla, Piotr Teterwak, Chen Wang, Aaron Sarna, Yonglong Tian, Phillip Isola, Aaron Maschinot, Ce Liu, and Dilip Krishnan. Supervised contrastive learning. In *NeurIPS*, 2020. 5
- [24] Yeong Jun Koh and Chang-Su Kim. Primary object segmentation in videos based on region augmentation and reduction. In CVPR, 2017. 2
- [25] Trung-Nghia Le and Akihiro Sugimoto. Deeply supervised 3d recurrent fcn for salient object detection in videos. In *BMVC*, 2017. 2
- [26] Guanbin Li, Yuan Xie, Tianhao Wei, Keze Wang, and Liang Lin. Flow guided recurrent neural encoder for video salient object detection. In *CVPR*, 2018. 2, 6
- [27] Haofeng Li, Guanqi Chen, Guanbin Li, and Yu Yizhou. Motion guided attention for video salient object detection. In *ICCV*, 2019. 1, 2, 6, 7, 8
- [28] Siyang Li, Bryan Seybold, Alexey Vorobyov, Xuejing Lei, and C.-C. Jay Kuo. Unsupervised video object segmentation with motion-based bilateral networks. In ECCV, 2018. 6, 7
- [29] Xin Li, Fan Yang, Hong Cheng, Wei Liu, and Dinggang Shen. Contour knowledge transfer for salient object detection. In *ECCV*, 2018. 6
- [30] Yingwei Li, Xiaojie Jin, Jieru Mei, Xiaochen Lian, Linjie Yang, Cihang Xie, Qihang Yu, Yuyin Zhou, Song Bai, and Alan L. Yuille. Neural architecture search for lightweight non-local networks. In CVPR, 2020. 4
- [31] Nian Liu, Junwei Han, and Ming-Hsuan Yang. Picanet: Learning pixel-wise contextual attention for saliency detection. In *CVPR*, 2018. 6
- [32] Xiankai Lu, Wenguan Wang, Chao Ma, Jianbing Shen, Ling Shao, and Fatih Porikli. See more, know more: Unsupervised video object segmentation with co-attention siamese networks. In CVPR, 2019. 3, 6, 7, 8
- [33] Kyle Min and Jason J. Corso. Tased-net: Temporallyaggregating spatial encoder-decoder network for video saliency detection. In *ICCV*, 2019. 1
- [34] Peter Ochs and Thomas Brox. Object segmentation in video: a hierarchical variational approach for turning point trajectories into dense regions. In *ICCV*, 2011. 2
- [35] Youwei Pang, Xiaoqi Zhao, Lihe Zhang, and Huchuan Lu. Multi-scale interactive network for salient object detection. In CVPR, 2020. 6
- [36] Anestis Papazoglou and Vittorio Ferrari. Fast object segmentation in unconstrained video. In *ICCV*, 2013. 2

- [37] F. Perazzi, J. Pont-Tuset, B. McWilliams, L. Van Gool, M. Gross, and A. Sorkine-Hornung. A benchmark dataset and evaluation methodology for video object segmentation. In *CVPR*, 2016. 6
- [38] Federico Perazzi, Oliver Wang, Markus Gross, and Alexander Sorkine-Hornung. Fully connected object proposals for video segmentation. In *ICCV*, 2015. 2
- [39] Mennatullah Siam, Chen Jiang, Steven Lu, Laura Petrich, Mahmoud Gamal, Mohamed Elhoseiny, and Martin Jagersand. Video object segmentation using teacher-student adaptation in a human robot interaction (hri) setting. In *ICRA*, 2019. 7
- [40] Hongmei Song, Wenguan Wang, Sanyuan Zhao, Jianbing Shen, and Kin-Man Lam. Pyramid dilated deeper convlstm for video salient object detection. In *ECCV*, 2018. 1, 2, 6, 7
- [41] Pavel Tokmakov, Karteek Alahari, and Cordelia Schmid. Learning motion patterns in videos. In CVPR, 2017. 2
- [42] Aaron van den Oord, Yazhe Li, and Oriol Vinyals. Representation learning with contrastive predictive coding. arXiv:1807.03748, 2018. 2, 5
- [43] Tiantian Wang, Lihe Zhang, Shuo Wang, Huchuan Lu, Gang Yang, Xiang Ruan, and Ali Borji. Detect globally, refine locally: A novel approach to saliency detection. In CVPR, 2018. 6
- [44] Wenguan Wang, Xiankai Lu, Jianbing Shen, David J. Crandall, and Ling Shao. Zero-shot video object segmentation via attentive graph neural networks. In *ICCV*, 2019. 3, 6, 7, 8
- [45] Wenguan Wang, Jianbing Shen, Fang Guo, Ming-Ming Cheng, and Ali Borji. Revisiting video saliency: A largescale benchmark and a new model. In *CVPR*, 2018. 1
- [46] Wenguan Wang, Jianbing Shen, and Fatih Porikli. Saliencyaware geodesic video object segmentation. In CVPR, 2015.2
- [47] Wenguan Wang, Jianbing Shen, and Ling Shao. Consistent video saliency using local gradient flow optimization and global refinement. *IEEE Transactions on Image Processing*, 24(11):4185–4196, 2015. 6
- [48] Wenguan Wang, Jianbing Shen, and Ling Shao. Video salient object detection via fully convolutional networks. *IEEE Transactions on Image Processing*, 27(1):38–49, 2018. 1, 2, 6
- [49] Wenguan Wang, Hongmei Song, Shuyang Zhao, Jianbing Shen, Sanyuan Zhao, Steven C. H. Hoi, and Haibin Ling. Learning unsupervised video object segmentation through visual attention. In *CVPR*, 2019. 2, 7
- [50] Xiaolong Wang, Ross Girshick, Abhinav Gupta, and Kaiming He. Non-local neural networks. In CVPR, 2018. 1, 4
- [51] Jun Wei, Shuhui Wang, and Qingming Huang. F3net: Fusion, feedback and focus for salient object detection. In AAAI, 2020. 6
- [52] Chuan Yang, Lihe Zhang, Huchuan Lu, Xiang Ruan, and Ming-Hsuan Yang. Saliency detection via graph-based manifold ranking. In *CVPR*, 2013. 2, 6
- [53] Zhao Yang, Qiang Wang, Luca Bertinetto, Weiming Hu, Song Bai, and Philip H. S. Torr. Anchor diffusion for unsupervised video object segmentation. In *ICCV*, 2019. 3, 6, 7, 8

- [54] Xiaoqi Zhao, Youwei Pang, Lihe Zhang, Huchuan Lu, and Lei Zhang. Suppress and balance: A simple gated network for salient object detection. In *ECCV*, 2020. 6, 7
- [55] Mingmin Zhen, Shiwei Li, Lei Zhou, Jiaxiang Shang, Haoan Feng, Tian Fang, and Long Quan. Learning discriminative feature with crf for unsupervised video object segmentation. In *ECCV*, 2020. 3, 6, 7, 8
- [56] Tianfei Zhou, Shunzhou Wang, Yi Zhou, Yazhou Yao, Jianwu Li, and Ling Shao. Motion-attentive transition for zero-shot video object segmentation. In AAAI, 2020. 2, 7