Conditional Graph Attention Networks for Distilling and Refining Knowledge Graphs in Recommendation

Ke Tu Ant Group tuke.tk@antgroup.com

Zhiqiang Zhang Ant Group lingyao.zzq@antgroup.com Peng Cui Tsinghua University cuip@mail.tsinghua.edu.cn

Jun Zhou* Ant Group jun.zhoujun@antgroup.com

Wenwu Zhu Tsinghua University wwzhu@tsinghua.edu.cn

ABSTRACT

Knowledge graph is generally incorporated into recommender systems to improve overall performance. Due to the generalization and scale of the knowledge graph, most knowledge relationships are not helpful for a target user-item prediction. To exploit the knowledge graph to capture target-specific knowledge relationships in recommender systems, we need to distill the knowledge graph to reserve the useful information and refine the knowledge to capture the users' preferences. To address the issues, we propose Knowledge-aware Conditional Attention Networks (KCAN), which is an end-to-end model to incorporate knowledge graph into a recommender system. Specifically, we use a knowledge-aware attention propagation manner to obtain the node representation first, which captures the global semantic similarity on the user-item network and the knowledge graph. Then given a target, i.e., a useritem pair, we automatically distill the knowledge graph into the target-specific subgraph based on the knowledge-aware attention. Afterward, by applying a conditional attention aggregation on the subgraph, we refine the knowledge graph to obtain target-specific node representations. Therefore, we can gain both representability and personalization to achieve overall performance. Experimental results on real-world datasets demonstrate the effectiveness of our framework over the state-of-the-art algorithms.

CCS CONCEPTS

• Information systems \rightarrow Recommender systems. KEYWORDS

Network Representation Learning; Graph Convolutional Network; Knowledge Graph; Conditional Attention

*Corresponding author

CIKM '21, November 1-5, 2021, Virtual Event, Australia.

© 2021 Association for Computing Machinery.

ACM ISBN 978-1-4503-8446-9/21/11...\$15.00

https://doi.org/10.1145/3459637.3482331

ACM Reference Format:

Ke Tu, Peng Cui, Daixin Wang, Zhiqiang Zhang, Jun Zhou, Yuan Qi, and Wenwu Zhu. 2021. Conditional Graph Attention Networks for Distilling and Refining Knowledge Graphs in Recommendation. In *Proceedings of the 30th ACM Int'l Conf. on Information and Knowledge Management (CIKM '21), November 1–5, 2021, Virtual Event, Australia.* ACM, New York, NY, USA, 10 pages. https://doi.org/10.1145/3459637.3482331

Daixin Wang

Ant Group

daixin.wdx@antgroup.com

Yuan Qi

Ant Group

yuan.qi@antgroup.com

1 INTRODUCTION

Nowadays, recommender systems [12, 15, 47] are widely used in various Internet applications, for example, search engines [2], video websites [7], and E-commerce [31]. The recommender system aims to find proper items for target users to meet their personalized interests based on the user-item historical network. However, the common critical problem of recommender systems is data sparsity, i.e., the user behaviors or user-item interactions are very limited comparing with the volume of items. Besides, it is hard to recommend items for a new arrival user [32]. To address the limitations, the researchers have proposed to incorporate side information into the recommender systems, such as attributes [18], contexts [20], images [28].

Among the various types of side information, knowledge graphs [9, 44] usually contain more abundant information about the characteristics and connections of nodes. Different from the normal network, the knowledge graph is composed of a set of triplets, i.e., <head entity, relations, tail entity>. It can describe not only node attributes, such as < Movie₁, Genre, Actioner > in Figure 1, but also node relationships, such as < Actor₁, Friend, Director₁ > in Figure 1. Recently, numerous massive knowledge graphs, such as Wordnet [26], Freebase [3] and DBpedia [1], have been published. These knowledge graphs which describe the facts and common sense can be partly aligned to the nodes of most network applications and be regarded as their side information. They can benefit the recommender systems by introducing relatedness among entities, enriching the entity information, and producing the explainability. However, due to the generalization and scale of the knowledge graph, most knowledge relationships are not helpful for a user-item prediction. To exploit knowledge graph to capture target-specific knowledge relationships in recommender systems [29], we need to address the following new requirements:

Permission to make digital or hard copies of all or part of this work for personal or classroom use is granted without fee provided that copies are not made or distributed for profit or commercial advantage and that copies bear this notice and the full citation on the first page. Copyrights for components of this work owned by others than ACM must be honored. Abstracting with credit is permitted. To copy otherwise, or republish, to post on servers or to redistribute to lists, requires prior specific permission and/or a fee. Request permissions from permissions@acm.org.

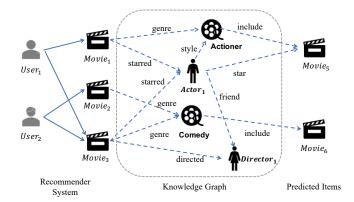


Figure 1: Illustration of Knowledge-aware recommender system.

- (1) Knowledge Graph Distillation: Knowledge graphs are massive and comprehensive for containing more information. For a specific item recommendation, most knowledge relationships maybe not helpful. Thus learning semantic relationships on the full knowledge graph for a given task is very time-consuming and noisy. Distilling the knowledge graph which gives a small sub-structure related to the target task from the full massive knowledge graph is necessary. It is worth noting that the knowledge graph distillation describes the process of transforming the full knowledge graph into a small concentrated one to capture users' preference accurately, rather than mimicking a pre-trained, larger teacher model by a small student model like knowledge distillation [16].
- (2) Knowledge Graph Refinement: Personalized recommendation mines user's interests from the past purchasing behaviors. In personalized recommendation with knowledge graph, attention mechanisms are usually used to measure user's preference [43, 45]. However, they give the same weights of knowledge edges for different target users by edge attentions. For example, in Figure 1, we aim to recommend for targets users User1 and User2. The weights of edge < Movie₂, genre, Comedy > are only based on the nodes Movie₂ and Comedy, and are independent of User₁ and User₂. But User₁ and User₂ may have different preferences on the genre of the movie. That is to say, the weights of edge <Movie2,genre,Comedy> may be different for User1 and User₂. Thus, for a given target, we should refine the knowledge graph to give different weights for all the knowledge relationships instead of its neighbors.

Therefore, we believe that a good knowledge-aware network learning method should distill and refine the knowledge graphs. Early knowledge graph-aware algorithms are embedding-based models [5, 45]. They learn entity and relation representations first by knowledge graph embedding algorithms [6, 48] and then incorporate the latent embeddings into the recommender system. The direct way to exploit the knowledge graph in the embedding space fails to solve the distillation and refinement issues and thus harm the performance. The path-based methods [17, 47, 49] explore different meta-paths from knowledge graphs to build relationships of two objects, such as User₁ $\xrightarrow{\text{watch}}$ Movie₁ $\xrightarrow{\text{genre}}$ Actioner $\xrightarrow{\text{include}}$ Movie₅. They distill the knowledge graphs into multiple meta-paths. However, these methods heavily depend on the hand-crafted design of the meta-path. Besides, the multiple paths can not handle the diversity of the users' preference on the knowledge relationships. Recently, some graph convolutional network-based methods [43, 45] are proposed to propagate information on knowledge graphs. They usually use an attention mechanism [39] to produce weights of different neighbors for knowledge graph refinement. However, the attentions are only based on the two nodes in the same edges and are independent with the target nodes.

To overcome the Knowledge Graph Distillation and the Knowledge Graph Refinement issue, we propose a novel model named *Knowledge-aware Conditional Attention Networks* (KCAN). First, we propose a knowledge-aware graph convolutional network to propagate embedding on the knowledge graph by knowledge-aware attention to capture the global similarity of entities like KGAT [45]. After that, a subgraph sampling strategy is designed to sample target-specific subgraphs based on the attention weights to distill the knowledge graph. Also, the proposed Local Conditional Subgraph Attention Network (LCSAN) propagates personalized information on the sampled subgraph based on local conditional attention for refining the knowledge graph. In conclusion, the proposed KCAN can effectively distill and refine the knowledge graph at the same time.

It is worthwhile to highlight the following contributions of this paper:

- We highlight the importance of distilling and refining knowledge graphs in recommender systems and propose to use a conditional attention mechanism on target-specific subgraphs to capture user preference.
- We propose a novel framework named *Knowledge-aware Conditional Attention Networks* (KCAN) to incorporate the knowledge graph into the recommendation. In particular, the *Knowledge-aware Graph Convolutional Network* (KAGCN) layer and target-specific subgraph sampling are designed with the Knowledge Graph Distillation issue in mind. Moreover, the Knowledge Graph Refinement issue is addressed by the *Local Conditional Subgraph Attention Network* (LCSAN) layer.
- Extensive experiments on real-world scenarios are conducted to demonstrate the effectiveness of our framework over several state-of-the-art methods.

The rest of the paper is structured as follows. We first give a brief review of the related works in section 2. Then we formally define the solved problems and introduce the details of our proposed model in section 3. In section 4, we report the experimental results. Finally, we give a conclusion in section 5.

2 RELATED WORK

2.1 Knowledge Graph Embedding

Knowledge Graph Embedding (KGE) [44] aims to learn latent representations for all components of the knowledge graph including

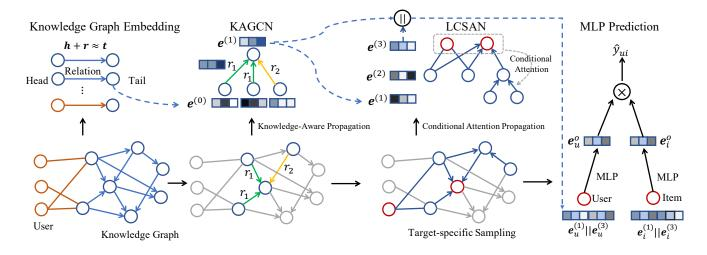


Figure 2: The framework of the proposed KGAN. The framework is composed of four modules: Knowledge Graph Embedding layer, Knowledge Graph Distillation module (KAGCN layer and Target-sepcific Sampling), Knowledge Graph Refinement module (LCSAN layer) and Multi-layer Perceptron (MLP) two-tower prediction layer.

entities and relations. Then the low-rank embeddings which preserve the inherent structure and knowledge graph can be used in the downstream tasks such as knowledge graph completion and recommendation. The KGE methods can be roughly divided into two classes: translation distance based models [4, 24] and semantic matching based models [27, 38, 51]. The translation distance based models exploit distance-based scoring functions. The existing relationships in the knowledge graph will have higher scores. The scoring functions usually measure the distance of two entities under the space of the relation. For example, TransE [4] assumes head + relation = tail and use ||head + relation - tail|| as scoring function on the (head, relation, tail) relationships. TransR [24] first projects the entity representations head and tail into the space specific to relation r and measures the distance between entities head and tail under that space. The semantic matching models exploit similarity scoring functions. For example, RESCAL [27] uses a bilinear function to learn the similarity of entities. For the recommendation task, the main issue is how to introduce the representations of entities and relations into the recommendation system for enriching the item information.

2.2 Graph Convolutional Network

The graph convolutional network (GCN) [22, 54] has been proposed to process network data in an end-to-end manner. Earlier works define the graph convolutional operations in the spectral domain. Bruna et al. [8] are inspired by the graph signal process [35] and define the convolution in the Fourier spectral domain. Kipf et al. [22] propose to use a first-order approximation to deal with the complexity issue. Recently, lots of non-spectral GCN, which directly define convolution on the graph, have been proposed in the spatial domain. GraphSage [13] samples a fixed-size neighborhood of each node and then aggregates over it. GAT [40] introduces a self-attention strategy to specify different weights to different nodes in a neighborhood. However, these works are designed for homogeneous graphs instead of knowledge graphs. Our method is conceptually inspired by GCN. Similarly, Schlichtkrull et al. [33] and Wang et al. [43] also propose to apply GCN and GAT into the knowledge graph. They first applies knowledge graph embedding [44] methods to obtain representation for entities. Then they propagate the representation over the user-item bipartite graph and knowledge graph to collect the high-order information. Besides, KGCN-LS [42] extends the previous knowledge based GCN method and adds a label smoothness mechanism to propagates the user interaction labels on the knowledge graph. However, the major difference between our work and these methods is that our model consider the knowledge graph distillation and the knowledge graph refinement whiling learning representations.

2.3 Knowledge-aware Recommendation

In general, existing knowledge graph-aware algorithms [6, 29] can be roughly categorized into two types:

(1) Embedding-based methods [50, 53]. These methods learn entity and relation representations first by knowledge graph embedding algorithms and then incorporate the latent embeddings into the original network. CKE [53] combines collaborative filtering with knowledge graph embedding. Cao et al. [5] use the knowledge graph to augment the modeling of user-item interaction while completing the missing facts in the knowledge graph based on the enhanced user-item modeling at the same time. Nevertheless, these methods only use knowledge graph embedding as regularization and lose the rich topology structure of the knowledge graph. Additionally, Wang et al. [45] use graph convolutional network to explicitly model the high-order relations by recursive propagation in the knowledge graph. But all these methods usually have no constraint between the target users and entities and thus hurt the modeling of user preferences.

(2) Path-based methods. These methods [17, 46, 47] regard the knowledge graph as a heterogeneous information network [52] and explore different paths from knowledge graphs and measure node relationships by meta-path-based similarity [37]. Besides,

some methods leverage the meta-path based random walk to learn better entities representation, such as HIN2Vec [11] and metapath2vec [10]. Defining effective meta-paths usually requires domain knowledge, and it can not generalize to a new dataset. Recently, some works [36, 49] propose to apply reinforcement learning to choose meta-paths while training automatically. However, characterizing the user-item similarity by separate paths may lead to information loss. Our works propose to use target-specific subgraphs to distill the knowledge graph. Xiao et al. [34] also use subgraphs to distill the knowledge graph. But it pre-computes all user-item subgraphs by the knowledge graph and just learns on these local subgraphs. In such a way, the semantic similarity between entities on the whole knowledge graph is missing. Our model can not only preserve the global semantic similarity but also dynamically generates target-specific subgraphs to distill and refine knowledge graph for inferring local user preference accurately.

3 THE PROPOSED FRAMEWORK

In this section, we will introduce the proposed *Knowledge-aware Conditional Attention Networks* (KCAN). The framework is shown in Figure 2. The model is composed of four modules: (1) Knowledge Graph Embedding layer. It learns representations for each entity and relation by a traditional knowledge graph embedding method TransH. (2) Knowledge Graph Distillation, which propagates embedding with a knowledge-aware attention mechanism and uses a target-sampling strategy to distill the knowledge graph. (3) Local Conditional Subgraph Attention Network (LCSAN), which propagates personalized information on the subgraph based on local conditional attention to refine the knowledge graph. (4) Multi-layer Perceptron (MLP) two-tower prediction layer, which combines the embeddings from the above two layers and predicts the final results with a non-linear layer.

3.1 Notations and Definitions

Let G = (V, E) denotes a network, where V is the set of nodes and $E \subseteq V \times V$ is the set of edges. For a node $v \in V$, $\mathcal{N}(v) =$ $\{u|(v, u) \in E\}$ is the set of its neighbors. In our setting, we have an external knowledge graph $\mathcal{G} = \{(h, r, t) | h \in \mathcal{E}, r \in \mathcal{R}, t \in \mathcal{E}\},\$ where h, r and t denotes the head entity, relation and tail entity of a knowledge graph triple. ${\mathcal E}$ and ${\mathcal R}$ are the set of entities and relations of knowledge graph \mathcal{G} . Actually, our model can be used in any graph tasks with a side knowledge graph. The target sets \mathcal{T} rely on the goal of the graph task. For example, in node classification, the target set is a single node $\mathcal{T} = \{v\}$. For recommendation task, given a bipartite user-item graph, the goal is to predict the existence or similarity y_{uv} of a targeted user-item pair $\mathcal{T} = \{u, v\}$. For drug reactions prediction task, the target set is all the drugs which leads reaction together $\mathcal{T} = \{d_1, ..., d_n\}$. In our paper, we only discuss recommendation task with bipartite user-item graph G and an external knowledge graph G. A node in network G may also be an entity in knowledge graph \mathcal{G} . In general, we use entity to refer all nodes in both G and G. For an entity v, the neighborhood of vin knowledge graph is denoted as $\mathcal{N}(v) = \{(r, v') | (v, r, v') \in \mathcal{G}\}$ and we mark the K-hop neighborhood of entity v as $S_K(v)$. We mark the embedding of entity h in k-th layer as $\mathbf{e}_{h}^{(k)} \in \mathbb{R}^{F_{k}}$ with k = 0, 1, 2, ..., K. For simplify, we mark $\mathbf{e}_{h}^{(0)}$ as \mathbf{e}_{h} .

3.2 Knowledge Graph Distillation

To distill the whole knowledge graph, we must recognize the importance of the knowledge relationships and eliminate the useless relationships. For this purpose, we first vectorize the entities by knowledge graph embedding.

3.2.1 Knowledge Graph Embedding. Knowledge graph embedding [6, 19, 48] is an effective way to learn entity and relation representations while preserving the topology structure. Since we regard the click relation in the recommendation as a type of knowledge relationships and a user may click many items, so there are a lot of one-to-many mappings in the knowledge graph. Here we use TransH [48] which can solve the one-to-many and many-to-one issues. For a given triple (h, r, t), its score or distance is defined as follows:

$$f_r(h,t) = \|\mathbf{e}_{h\perp} + \mathbf{d}_r - \mathbf{e}_{t\perp}\|_1^2,$$
(1)

where $\mathbf{e}_{h\perp} = \mathbf{e}_h - \mathbf{w}_r^\top \mathbf{e}_h \mathbf{w}_r$ and $\mathbf{e}_{t\perp} = \mathbf{e}_t - \mathbf{w}_r^\top \mathbf{e}_t \mathbf{w}_r$ are the projections of entities embedding \mathbf{e}_h and \mathbf{e}_t on the relation-specific hyperplane \mathbf{w}_r , and \mathbf{d}_r is the relation-specific translation vector; $\|\cdot\|_1$ is the *L*1-norm. The lower score of $f_r(h, t)$ indicates the triplet is more likely to be true and vice versa. By projecting to the relation-specific hyperplane, TransH enables different roles of an entity in different triplets.

The loss of knowledge graph embedding is Bayesian personalized ranking loss [30], which aims to maximize the margin between the positive samples and the negative samples:

$$\mathcal{L}_{kg} = \sum_{(h,r,t)\in\mathcal{E}} \sum_{(h,r,t')\notin\mathcal{E}} -\ln \sigma(f_r(h,t') - f_r(h,t)), \qquad (2)$$

where σ is the sigmoid function, t' is uniformly sampled by replacing t with another entity randomly. To increase the representation ability, we also train the model on both the knowledge graph G and the user-item network G with this loss function. For this purpose, we treat all edges in network G with the same type r_G . Then the network G can be also seen as a knowledge graph with one and the same relation type.

3.2.2 Knowledge-Aware Graph Covolutional Network. However, the knowledge graph embedding only focuses on the separate knowledge triples, thus it fails to capture the high-order similarity between entities. Inspired by KGAT [45] and KGNN [23], we present to capture the high-order similarity of entities by aggregating the knowledge embedding with graph convolutional network. To distinguish the influence of different types of relations in the knowledge graph, we propose to use a knowledge-aware attention mechanism over the propagation:

$$\mathbf{e}_{\mathcal{N}(v)} = \sum_{(r,t)\in\mathcal{N}(v)} \pi_r(v,t)\mathbf{e}_t,\tag{3}$$

where $\pi_r(v, t)$ is relation-specific attention coefficient. The attention measures the importance of the entity v to t under the relation r-specific space. When the entity t is closer to entity v under the relation r-specific space, the more information should be propagated. Motivated by this, we define knowledge-aware attention as follows:

$$\hat{\pi}_r(v,t) = \operatorname{softmax}(\cos(\mathbf{e}_{v\perp} + \mathbf{d}_r, \mathbf{e}_{t\perp})), \tag{4}$$

where $\cos(\mathbf{x}, \mathbf{y}) = \frac{\mathbf{x}^T \mathbf{y}}{\|\mathbf{x}\|_2 \|\mathbf{y}\|_2}$ is the cosine similarity. In this way, it will propagate more information for closer entities.

Finally, we combine the entity representation \mathbf{e}_v and the neighborhood representation $e_{\mathcal{N}(v)}$ and update the entities representation as $\mathbf{e}_v^{(1)}$. For simplicity, we concatenate two representations and add a nonlinear transformation like GraphSAGE aggregator [13]:

$$\mathbf{e}_{v}^{(1)} = \mathrm{AGG}(\mathbf{e}_{v}, \mathbf{e}_{\mathcal{N}}(v)) \tag{5}$$

= LeakyReLU(
$$\mathbf{W}^{(1)}(\mathbf{e}_v || \mathbf{e}_{\mathcal{N}}(v)) + \mathbf{b}^{(1)}),$$
 (6)

where || is the concatenation operation, and LeakyReLU is the activation function. $\mathbf{W}^{(1)}$, $\mathbf{b}^{(1)}$ are the trainable weights. By this knowledge-aware propagation mechanism, we can preserve the global similarity between entities after several iterations.

3.2.3 Target-specific Sampling. For a given user-item target (u, v), the attentions of KAGCN rely on the knowledge edges and do not concern with the targets. To capture the local influence of the targets, we exploit subgraphs instead of the whole enormous knowledge graph. Compared to the meta-path or random-walk based model which uses path to capture the locality, the subgraph can contain diversity. A target set is marked as $\mathcal{T} = \{v_1, ..., v_k\}$ which k = 2 and \mathcal{T} is a user-item pair. Due to the locality of the users' preference, we set the receptive field of each node v as their K-hop neighborhood $S_K(v)$. In a real-world knowledge graph, the number of neighbors may vary significantly over all entities, and some entities may have a huge number of neighbors. To distill the knowledge graph and reduce the training time, we sample a fixed-size set of neighbors for each entity instead of the full neighborhood. We set the sampled size as *M*. The traditional way is to sample neighbors uniformly like GraphSAGE [13]. However, the knowledge graph is usually noisy and full of target-independent information. Additionally, considering that we have obtained the global attention $\pi_r(v, t)$, which measures the similarity of entities, we sample neighbors with their attention score $\pi_r(v, t)$ as the sampled probability. After getting the sampled K-hop neighborhood as $\hat{S}_{K}(v)$ for each node v, we can obtain the receptive field of the target set by merging them:

$$\hat{S}_K(\mathcal{T}) = \bigcup_{v \in \mathcal{T}} \hat{S}_K(v). \tag{7}$$

3.3 Knowledge Graph Refinement

The knowledge graph distillation module distills the knowledge graph to a target-specific subgraph as the receptive field of the target set. In this part, we re-weight the knowledge to refine the knowledge graph. For that, we propagate entities' information on the distilled target-specific subgraph. To capture the preference of the target to the knowledge relationships, we propose to use a conditional attention mechanism over propagation to refine the subgraph as follows:

$$\mathbf{e}_{\mathcal{N}^{\mathcal{T}}(v)}^{(1)} = \sum_{(r,t)\in\mathcal{N}^{\mathcal{T}}(v)} \alpha(v,r,t|\mathcal{T})\mathbf{e}_{t}^{(1)},\tag{8}$$

where $\alpha(v, r, t | T)$ is the conditional attention which relies on target T, and $\mathcal{N}^{\mathcal{T}}(v)$ is the neighbors of the entity v in the receptive field of the target set $\hat{S}_k(T)$.

To better refine the subgraph based on the target, the conditional attention should contain two aspects: (1) the importance $\alpha_1(v, r, t)$ of the knowledge relationship (v, r, t). This part is independent of the target, and it measures the importance of knowledge relationship itself upon the task. If the knowledge relationship is a noise edge in the task, we should reduce its influence. In the KAGCN part of the section 3.2.2, we had measured it by the knowledge-aware attention $\hat{\pi}_r(v, t)$. So we can just set $\alpha_1 = \hat{\pi}_r(v, t)$ for simplicity. (2) the importance $\alpha_2(t|\mathcal{T})$ of the entity to the target set. This term measures the local preference of the target to the tail entity. The entities which are more similar to the target should be more important for the target. To make the target set and the entity comparable, we calculate the representation of the target set as the concatenation of all contained entities, i.e., $\mathbf{e}_{\mathcal{T}} = \|_{v \in \mathcal{T}} \mathbf{e}_v^{(1)}$. Subsequently, we can measure the importance of the entity to the target set by their representations:

$$\alpha_2(t|\mathcal{T}) = \mathbf{a}^{\mathrm{T}}[\mathbf{W}_t^{(1)}\mathbf{e}_{\mathcal{T}}\|\mathbf{W}_e^{(1)}\mathbf{e}_t^{(1)}],\tag{9}$$

where **a** is a weight vector. $\mathbf{W}_{t}^{(1)}$ and $\mathbf{W}_{e}^{(1)}$ are the linear transformation matrices of targets and entities respectively.

Combining the two importance scores, we get the conditional attention:

$$\alpha(v, r, t | \mathcal{T}) = \text{softmax}(\text{LeakyReLU}(\alpha_1(v, r, t) * \alpha_2(t | \mathcal{T}))). \quad (10)$$

The larger attention indicates the more important of the knowledge related to the target. By the conditional attention, the local knowledge graph is refined into a weighted graph varying with the target.

Finally, similar to KAGCN, the target-specific entities representations can be obtained as follows:

$$\mathbf{e}_{v|\mathcal{T}}^{(2)} = \text{AGG}(\mathbf{e}_{v}^{(1)}, \mathbf{e}_{\mathcal{N}^{\mathcal{T}}(v)}^{(1)})$$
(11)

= LeakyReLU(
$$\mathbf{W}^{(2)}(\mathbf{e}_{v}^{(1)} \| \mathbf{e}_{\mathcal{N}^{\mathcal{T}}(v)}^{(1)}) + \mathbf{b}^{(2)}).$$
 (12)

Furthermore, in order to capture high-order preference, we further stack more LCSAN layers. Especially, since the subgraphs are composed of *K*-hop composed neighborhoods, we stack the LCSAN with *K* times to make sure that the information of each node can be propagated over all the subgraph. In general, the *i*-th LAGCN is as follows:

$$\mathbf{e}_{v|\mathcal{T}}^{(i+1)} = \mathrm{AGG}(\mathbf{e}_{v|\mathcal{T}}^{(i)}, \mathbf{e}_{\mathcal{N}^{\mathcal{T}}(v)}^{(i)}), \tag{13}$$

where i = 2, ...K. We set K = 2 in all our experiments.

3.4 Multi-layer Perceptron Prediction

After conducting the LAGCN, we obtain the target-specific representations $\mathbf{e}_{v|\mathcal{T}}^{(K+1)}$. To increase the representability of the embeddings, we concatenate it with the output representations $\mathbf{e}_{v}^{(1)}$ of KAGCN as $\mathbf{e}_{v}^{c} = [\mathbf{e}_{v}^{(1)} || \mathbf{e}_{v|\mathcal{T}}^{(K+1)}]$. In such way, we can preserve both global similarity and local preference effectively. To automatically balance the two parts, we feed the concatenated representations $\mathbf{e}_{v|\mathcal{T}}^{o}$ into a multi-layer perceptron (MLP) layers to obtain the final output representations:

$$\mathbf{e}_{v|\mathcal{T}}^{o} = \mathbf{W}^{o}([\mathbf{e}_{v}^{(1)} \| \mathbf{e}_{v|\mathcal{T}}^{(K+1)}]) + \mathbf{b}^{o}, \tag{14}$$

where \mathbf{W}^{o} and \mathbf{b}^{o} are learnable weights. For recommendation with user-item (u, i) prediction, the predicted score is their inner product of user and item representations with the given target $\mathcal{T}_{ui} = \{u, i\}$:

$$p(u,i|\mathcal{T}_{ui}) = \hat{y}_{ui} = \mathbf{e}_{u|\mathcal{T}}^{o\mathrm{T}} \mathbf{e}_{i|\mathcal{T}}^{o}.$$
(15)

Since we only observe the positive interactions in the recommender systems, we randomly sample some unobserved relations as the negative samples. To make the learned similarities of the positive interactions are larger than the negative samples, we optimize the model with the Bayesian personalized ranking loss [30]:

$$\mathcal{L}_T = \sum_{(u,i)\in E^+, (u,j)\notin E^-} -\ln\sigma(p(u,j|\mathcal{T}_{uj}) - p(u,i|\mathcal{T}_{ui})), \quad (16)$$

where E^+ is the observed edges between user *u* and item *i* and $E^$ is the uniformly sampled unobserved edges.

3.5 Optimization

Objective Function. Combing the loss in Equation 2 and 16, we get the total objective function as follows:

$$\mathcal{L} = \mathcal{L}_{kq} + \mathcal{L}_T + \lambda \|\Theta\|_2^2, \tag{17}$$

where $\Theta = \{ \hat{\mathbf{E}}, \mathbf{W}^{(i)}, \mathbf{b}^{(i)}, \mathbf{W}_{t}^{(j)}, \mathbf{W}_{e}^{(j)}, \mathbf{W}^{o}, \mathbf{b}^{o} | \forall i \in \{1, 2, ..., K + \}$ 1}, $\forall j \in \{1, 2, ..., K\}$ is the set of all parameters, and $\hat{\mathbf{E}}$ is the embeddings of all entities and relations. λ is the weight of regularization. We optimize \mathcal{L}_{ka} and \mathcal{L}_T alternatively and Adam [21] is used to optimize these parameters. The detailed training algorithm is shown in Algorithm 1. The learning rate for Adam is initially set to 0.025 at the beginning of the training, and the total epoch number is set as 200.

Training Complexity. The time cost of our proposed KCAN mainly comes from two part, KAGCN and LCSAN. The time complexity of KCAN is $O((|E| + |E_{kg}|) * F_1^2)$ where |E| is the number of edges in network G, $|E_{kq}|$ is the number of triples in knowledge graph G and F_1 is the dimension of the knowledge graph embedding. For LCSAN, the time complexity is $O(|E_{kq}| * M * \sum_{i=1}^{K} F_i F_{i+1})$, where *M* is the fixed-size number of neighbors while sampling subgraphs, and F_i is embedding size of *i*-th layer. We usually set S as 20. So the total complexity of KCAN is $O((|E|+|E_{kq}|)*F_1^2+|E_{kq}|*$ $S * \sum_{i=1}^{K} F_i F_{i+1}$). Note that the *M* and F_i are small user-specified constants, the proposed KCAN is linear to the scale of network and knowledge graph.

EXPERIMENTS 4

In this section, we evaluate our method on three real-world datasets to prove its efficacy.

We aim to answer the following research questions:

- RQ1: What do the knowledge attention and the conditional attention in the proposed model learn?
- RQ2: Does our proposed KCAN outperform the state-of-theart knowledge-aware methods?
- RQ3: How do our proposed KAGCN, LCSAN layers affect the performance of KCAN respectively?
- RQ4: How do different choices of hyper-parameters affect the performance of KCAN?

Algorithm 1 Training Algorithm for Knowledge-aware Conditional Attention Networks (KCAN)

Require: User-item network G; Knowledge graph G. The configuration $\Theta = \{ \hat{\mathbf{E}}, \mathbf{W}^{(i)}, \mathbf{b}^{(i)}, \mathbf{W}_{t}^{(j)}, \mathbf{W}_{e}^{(j)}, \mathbf{W}^{o}, \mathbf{b}^{o} | \forall i \in \{1, 2, ..., K + i\}$ 1}, ∀*j* ∈ {1, 2, ..., *K*}}.

- 1: Initialize all configurations
- 2: **for** epoch $\leftarrow 0, 1, ..., total_epoch_number$ **do**
- /* Phase I Knowledge Graph Distillation*/ 3:
- for each triple (h, r, t) in *G* do 4:
- Compute the loss of knowledge graph embedding in Equa-5: tion 2 and update knowledge graph embedding $e^{(0)} \in \Theta$ by Adam.
- Compute the knowledge-aware attention $\hat{\pi}_r(v, t)$ in Equa-6: tion 4.
- end for 7:
- Based on Equation 5, propagate over the knowledge graph 8: and the network by the knowledge-aware attention $\hat{\pi}_r(v, t)$ to obtain embedding $e^{(1)}$.
- Based on $\hat{\pi}_r(v, t)$, sample target-specific subgraph. 9:

10:

- /* Phase II Knowledge Graph Refinement */ 11:
- **for** each target $\mathcal{T} = \{u, i\}$ in *G* **do** 12:
- for $k \leftarrow 1, ..., K$ do 13
- Based on Equation 10, compute the conditional atten-14: tion $\alpha(v, r, t | \mathcal{T})$.
- Based on Equation 11 and 13, propagate over the target-15: specific subgraph $\hat{S}_K(\mathcal{T})$ by the conditional attention $\alpha(v, r, t | \mathcal{T})$ to obtain embedding $e_{|\mathcal{T}|}^{(k+1)}$.

end for 16:

- Based on $e^{(1)}$ and $e^{(K+1)}_{|\mathcal{T}|}$, compute the predicted score 17: $p(u, i | \mathcal{T})$ by Equation 15.
- Compute the target loss in Equation 16 and update the 18 configuration Θ by Adam.

end for 19:

20: end for

Table 1: Statistics of the datasets.

		MovieLens	Last-FM	Yelp
Network	#Users	6,036	23, 566	45, 919
	#Items	2,445	48, 123	45, 538
	#Interactions	376,886	3, 034, 796	1, 185, 068
Knowledge Graph	#Entities	182,011	58, 266	90, 961
	#Relations	12	9	42
	#Triplets	1,241,995	464, 567	1, 853, 704

Datasets and Baselines 4.1

In order to comprehensively evaluate the effectiveness of our proposed method KCAN, we use three public benchmark datasets: MovieLens, Last-FM and Yelp.

• MovieLens¹ is a widely used benchmark dataset in movie recommendations. It contains the explicit ratings (ranging from 1-5) on the MovieLens website. We transform the rating

¹https://grouplens.org/datasets/movielens/1m/

into implicit feedback where each entry is marked with 1 indicating that the user has rated the item over a threshold score (4 for this dataset) and otherwise 0.

- Last-FM² is a music listening dataset collected from Last.fm online music systems. The timestamp of the dataset is from Jan, 2015 to June, 2015. To ensure the quality of the dataset, we use the 10-core setting like [45], i.e., retaining users and items with at least ten interactions.
- Yelp³ is obtained from the 2018 edition of Yelp challenge. The items are local businesses like restaurants and bars. Similarly, we also use 10-core setting on this dataset.

Besides, we also need to construct a corresponding knowledge graph from a massive knowledge graph for each dataset. Actually, it is a rule-base rough knowledge graph distill process. Microsoft Satori⁴ is used to build a knowledge graph for MovieLens, we first select a subset of triplets whose relation name contains "movie" and the confidence level is greater than 0.9 from the whole knowledge graph. We match the entities with the items by their title names. Similarly, the corresponding knowledge graph is built from Freebase for Last-FM. For Yelp2018, we use the local business information network, for example, category, location, and attribute, as the knowledge graph.

The detailed statistics of the user-item networks and the knowledge graphs are summarized in Table 1.

We compare our proposed KCAN with four representative types of baselines, including regularization-based (CKE [53]), factorization-based (NMF [15]), path-based (RippleNet [41]) and GCN-based (KGAT [45]).

- CKE [53] combines collaborative filtering with the structural knowledge content, the textual content and visual content in an unified framework. In this paper, we implement CKE by combining collaborative filtering and the structural knowledge content. It uses knowledge graph information as regularization to fine tune the collaborative filtering.
- **NMF** [15] is a novel factorization machine model for prediction under sparse settings. It deepens factorization machine under the neural network framework for learning higherorder and non-linear feature interactions.
- **RippleNet** [41] combines regularization-based and pathbased methods.It stimulates the propagation of user preferences over the set of knowledge entities.
- **KGAT** [45] introduces graph attention into recommendation and explicitly models the high-order connectivities in knowledge graph in an end-to-end fashion.

We uniformly set the embedding size as 16 for all methods. The hidden size of our method and KGAT is set as a tower structure with 16, 8, 8. For our model and RippleNet, the number of hops is set as 2. The dropout rates of NFM, KGAT, and our model are set as 0.1. The fixed-size number of neighbors while sampling subgraphs is set as 20 for our model. We do grid search from {0.01, 0.025, 0.05, 0.1} to tune the learning rate parameter and from

 $\{10^{-1}, 10^{-2}, 10^{-3}, 10^{-4}, 10^{-5}\}$ for the weights of the L_2 normalization. All the experiments are conducted on Intel(R) Xeon(R) CPU E5-2699 v4 @ 2.20GHz with GeForce GTX Titan X GPU.

4.2 Case Study (RQ1)

In this subsection, we show what the knowledge attention and the conditional attention in the proposed model learn on the MovieLens dataset in Figure 3.

Figure 3 (a) shows the global knowledge attention in the Equation 4. The attention is only related to knowledge relationships which is the same as the KGAT. From this way, we can infer user preferences. The larger attention means the more important edge. As we can see, the path $u_0 \xrightarrow{r_{12}} i_{1687} \xrightarrow{r^2} i_{2450}$ has the highest attention score between nodes u_0 and i_{2450} . We can explain that the item i_{2450} is recommend to user u_0 because the user u_0 clicked item i_{1687} which is similar to item i_{2450} . Besides, the edge $u_{532} \xrightarrow{r_{12}} i_{1687}$ with small weights 0.001 has less information. We can filter it out to distill the knowledge graph.

The Figure 3 (b), (c) show the local attention (Equation 10) with targets (u_0, i_{780}) , (u_0, i_{2466}) respectively. The red nodes are the nodes which needs to be predicted. We refine the target-specific subgraph with different weights by the local attention. We can see that there are different attentions for the same edge $u_0 \xrightarrow{r_{12}} i_{1687}$ in the two subgraphs. The edge $u_0 \xrightarrow{r_{12}} i_{1687}$ is more important for the prediction of (u_0, i_{2466}) than the prediction of (u_0, i_{780}) . All the baselines can not learn this information which is important for predicting user-item pair.

4.3 Performance Comparison (RQ2)

We evaluate our method in two recommendation scenarios. (1) Top-K recommendation. We use the leave-one-out strategy, which has been widely used in previous works [15, 30] to evaluate the recommendation performance. For a user, we randomly sample 100 items that are not interacted by the user, ranking the test item among the 100 items. The performance is judged by Hit Ratio@K (Hit@K) and Normalized Discounted Cumulative Gain@K (NDCG@K) [14]. If the true test item ranks in the top K lists, the Hit@K will be one otherwise zero. Compared with Hit@K, NDCG@K pays more attention to the ranking order. The more front position of the true item will have a larger NDCG@K. Then we compute the two metrics for each user and obtain the average score at K = 10. (2) Click-through rate (CTR) prediction. We predict the score of each user-item pair, including positive items and randomly sampled negative items, by the trained model. The evaluation metric in CTR prediction is set as the area under the curve(AUC). The AUC is equivalent to the probability of positive samples are ranked higher than negative samples [25].

The performance comparison results of the top-K recommendation and CTR prediction are presented in Table 2 and 3, respectively. The observations are illustrated as follows:

 Our proposed KCAN achieves significant improvements over the baselines on all the datasets in both top-K recommendation and CTR prediction. It demonstrates the effectiveness of our proposed method KCAN. Moreover, KCAN outperforms

²https://grouplens.org/datasets/hetrec-2011/

³https://www.yelp.com/dataset/challenge

⁴https://searchengineland.com/library/bing/bing-satori

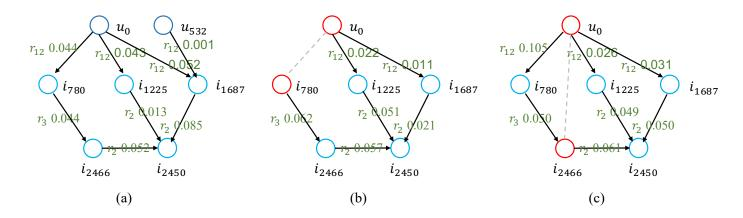


Figure 3: (a) Example from MovieLens dataset. The knowledge attention in the whole knowledge graph and the user-item graph. (b) The conditional attention on the target (u_0, i_{780}) -specific subgraph. (c) The conditional attention on the target (u_0, i_{2466}) -specific subgraph. The red nodes are the nodes which needs to be predicted.

Dataset		NFM	Ripple	KGAT	KCAN
Hit@10	0.293	0.384	0.607	0.467	0.668
NDCG@10	0.158	0.204	0.324	0.252	0.365
Hit@10	0.606	0.697	0.650	0.699	0.771
NDCG@10	0.383	0.421	0.367	0.437	0.506
Hit@10	0.741	0.775	0.721	0.799	0.810
NDCG@10	0.480	0.491	0.410	0.502	0.527
	Hit@10 NDCG@10 Hit@10 NDCG@10 Hit@10	Hit@10 0.293 NDCG@10 0.158 Hit@10 0.606 NDCG@10 0.383 Hit@10 0.741	Hit@10 0.293 0.384 NDCG@10 0.158 0.204 Hit@10 0.606 0.697 NDCG@10 0.383 0.421 Hit@10 0.741 0.775	Hit@10 0.293 0.384 0.607 NDCG@10 0.158 0.204 0.324 Hit@10 0.606 0.697 0.650 NDCG@10 0.383 0.421 0.367 Hit@10 0.741 0.775 0.721	Hit@10 0.293 0.384 0.607 0.467 NDCG@10 0.158 0.204 0.324 0.252 Hit@10 0.606 0.697 0.650 0.699 NDCG@10 0.383 0.421 0.367 0.437 Hit@10 0.741 0.775 0.721 0.799

Table 2: Hit@10 and NDCG@10 in top-K recommendation.

Table 3: AUC value in CTR prediction.

Dataset	CKE	NFM	Ripple	KGAT	KCAN
MovieLens	0.530	0.809	0.903	0.841	0.907
Last-FM	0.850	0.904	0.889	0.905	0.923
Yelp	0.915	0.908	0.917	0.922	0.937

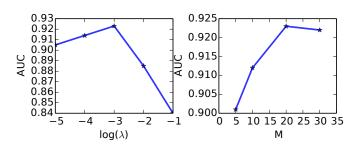


Figure 4: Left: AUC w.r.t. the log value of the weights of L^2 normalization $\log(\lambda)$. Right: AUC w.r.t. the fixed-size number of neighbors M in LCSAN.

the KGAT in all experiments, and it indicates the effectiveness of conditional attention for refining the knowledge graph to capture the local user preference.

• CKE is the worst one in most cases. It demonstrates that directly using the knowledge graph as a regularization can

not make full use of the knowledge graph. Besides, the NFM outperforms CKE because it preserves the second-order similarity implicitly by the input of the cross feature.

- KGAT achieves better performance than CKE, NFM, Ripple in Last-FM and Yelp datasets. It verifies the effectiveness of propagating information in the knowledge graph to preserve global similarity.
- In MovieLens dataset, CKE, NFM, KGAT have poorer performance than the performance in the other two datasets. The reason is that MovieLens dataset has very few users and items, and a large number of knowledge graphs, it is more difficult to exploit knowledge graph effectively in this dataset. However, Ripple achieves a good performance in this dataset. Ripple uses paths from an item in a user's history to a candidate item, and the path-based methods can capture the local preference. It indicates the importance of preserving local preference instead of the whole knowledge graph, especially in a massive knowledge graph. Moreover, the improvements of our method KCAN over Ripple may prove that the way we distill the knowledge graph is better than than the way using multiple paths.

4.4 Study of KCAN (RQ3)

In this part, we evaluate how different parts of KCAN affect the performance. To study their respective effects, we compare our KCAN with three variants: (1) KCAN_{w/o LC}. It removes the LCSAN layer from KCAN. (2) KCAN_{w/o GK}. It removes the KAGCN layers and uses the knowledge graph embedding as the input of LCSAN. (3) KCAN_{w/o both}. It removes both the LCSAN and KAGCN. The result is shown in Table 4. The KCAN_{w/o both} performs the worst among the three variants, it demonstrates the two layers, KAGCN and LCSAN, are beneficial for knowledge-aware recommendations. This conclusion has been double verified since the three variants are worse than the KCAN. Besides, the KCAN_{w/o GK} outperforms the KCAN_{w/o LC}, which demonstrates the necessity of distilling and refining the knowledge graphs.

Dataset		KCAN _{w/o LC}	KCAN _{w/o GK}	KCAN _{w/o both}	KCAN
MovieLens	Hit@10	0.648	0.654	0.632	0.668
	NDCG@10	0.355	0.364	0.348	0.365
Last-FM	Hit@10	0.712	0.750	0.698	0.771
	NDCG@10	0.442	0.478	0.433	0.506
Yelp	Hit@10	0.772	0.785	0.735	0.810
	NDCG@10	0.497	0.503	0.469	0.527

Table 4: Effects of KAGCN, LCSAN on top-K recommendation.

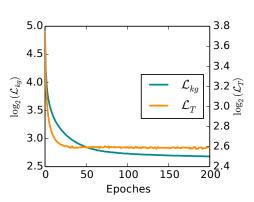


Figure 5: The loss w.r.t the number of epoches.

4.5 Parameter Sensitivity (RQ4)

In the section, we evaluate the scalability and how different settings of hyper-parameters affect the performance of KCAN. Especially, we evaluate the effect of the weights of *L*2 normalization λ and the fixed-size number of neighbors *M* in LCSAN. Besides, we also measure the convergence of the alternative optimization in this part. For brevity, we only report the AUC results with Last-FM datasets, and similar trends can be observed on the other datasets.

4.5.1 Weight of L2 normalization λ . We show how the weights of L2 normalization λ affect the performance in Figure 4 Left. The λ varies from $\{10^{-1}, 10^{-2}, 10^{-3}, 10^{-4}, 10^{-5}\}$. When λ increases from 10^{-5} to 10^{-3} , the performance is improved, demonstrating that the L2 normalization can avoid overfitting to some extent. When λ increases from 10^{-3} to 10^{-1} , the performance becomes poorer. It makes sense since the normalization is much larger than the losses which need to be optimized in this situation.

4.5.2 The fixed-size number of neighbors M. In the target-specific sampling step, we sample a fixed-size set of neighbors to distill the knowledge graph and reduce the training time. We vary the fixed-size number of neighbors M from {5, 10, 20, 30}. The result is shown in Figure 4 Right. We can see that the performance raises firstly when the fixed-size number of neighbors M increases. This is reasonable because a larger M can embody more information in the subgraphs. After M larger than 20, the curve is relatively stable. It demonstrates that our algorithm is not very sensitive to M. Besides, we can find that a small M, such as 20, can also achieve a relatively good result.

4.5.3 The convergence of the alternative optimization. In the KCAN model, an alternative optimization is used to optimize the loss of

knowledge graph embedding \mathcal{L}_{kg} and the loss of target prediction \mathcal{L}_T , respectively. In this part, we measures the convergence from the experiment by plotting the loss curve. The number of epoches varies from 1 to 200. The result is shown in Figure 5. We can see that the two curves descends very quickly, indicating the efficiency of the framework. About 100 epoches, the two loss are relatively stable, demonstrating our KCAN can converge fast. Besides, we can find that the loss curve of \mathcal{L}_t has very tiny shakes. It is reasonable because the process of sampling target-specific subgraph will introduce sampling bias.

5 CONCLUSION

In this paper, we investigate the problem of incorporating the knowledge graph into the recommender system. To address the knowledge graph distillation issue and knowledge graph refinement issue, we propose a novel knowledge-aware graph convolutional network model named Knowledge-aware Conditional Attention Networks (KCAN). The framework consists of two main modules, the Knowledge Graph Distillation module, and the Knowledge Graph Refinement module. We propagates embedding with knowledgeaware attention in a recursive way to capture the global similarity of entities. After that, a subgraph sampling strategy is designed to distill the knowledge graph based on the attention weight of the KAGCN. Also, the LCSAN propagates personalized information on the sampled subgraph based on local conditional attention for refining the knowledge graph. Benefitting from the two layers, the proposed KCAN can effectively preserve topology similarity and distill and refine the knowledge graph at the same time. Extensive experiments on three real-world scenarios are conducted to demonstrate the effectiveness of our framework over several state-of-the-art methods. In the future, we aim to further reduce the time complexity of KCAN. Another interesting direction is to make the recommendation more explainable.

6 ACKNOWLEDGMENTS

This work was supported in part by CCF-Ant Group Research Fund.

REFERENCES

- Sören Auer, Christian Bizer, Georgi Kobilarov, Jens Lehmann, Richard Cyganiak, and Zachary Ives. 2007. Dbpedia: A nucleus for a web of open data. In *The semantic web*. Springer, 722–735.
- [2] Ricardo Baeza-Yates, Carlos Hurtado, and Marcelo Mendoza. 2004. Query recommendation using query logs in search engines. In *International conference on extending database technology*. Springer, 588–596.
- [3] Kurt Bollacker, Colin Evans, Praveen Paritosh, Tim Sturge, and Jamie Taylor. 2008. Freebase: a collaboratively created graph database for structuring human knowledge. In Proceedings of the 2008 ACM SIGMOD international conference on Management of data. 1247–1250.
- [4] Antoine Bordes, Nicolas Usunier, Alberto Garcia-Duran, Jason Weston, and Oksana Yakhnenko. 2013. Translating embeddings for modeling multi-relational data. In Neural Information Processing Systems (NIPS). 1–9.
- [5] Yixin Cao, Xiang Wang, Xiangnan He, Zikun Hu, and Tat-Seng Chua. 2019. Unifying knowledge graph learning and recommendation: Towards a better understanding of user preferences. In *The world wide web conference*. 151–161.
- [6] Yuanfei Dai, Shiping Wang, Neal N Xiong, and Wenzhong Guo. 2020. A survey on knowledge graph embedding: Approaches, applications and benchmarks. *Electronics* 9, 5 (2020), 750.
- [7] James Davidson, Benjamin Liebald, Junning Liu, Palash Nandy, Taylor Van Vleet, Ullas Gargi, Sujoy Gupta, Yu He, Mike Lambert, Blake Livingston, et al. 2010. The YouTube video recommendation system. In Proceedings of the fourth ACM conference on Recommender systems. 293–296.

- [8] Michaël Defferrard, Xavier Bresson, and Pierre Vandergheynst. 2016. Convolutional neural networks on graphs with fast localized spectral filtering. In Advances in neural information processing systems. 3844–3852.
- [9] Tim Dettmers, Pasquale Minervini, Pontus Stenetorp, and Sebastian Riedel. 2018. Convolutional 2d knowledge graph embeddings. In *Thirty-Second AAAI Conference on Artificial Intelligence*.
- [10] Yuxiao Dong, Nitesh V Chawla, and Ananthram Swami. 2017. metapath2vec: Scalable representation learning for heterogeneous networks. In Proceedings of the 23rd ACM SIGKDD international conference on knowledge discovery and data mining. 135–144.
- [11] Tao-yang Fu, Wang-Chien Lee, and Zhen Lei. 2017. Hin2vec: Explore meta-paths in heterogeneous information networks for representation learning. In Proceedings of the 2017 ACM on Conference on Information and Knowledge Management. 1797–1806.
- [12] Yang Gao, Yi-Fan Li, Yu Lin, Hang Gao, and Latifur Khan. 2020. Deep Learning on Knowledge Graph for Recommender System: A Survey. arXiv preprint arXiv:2004.00387 (2020).
- [13] William L. Hamilton, Rex Ying, and Jure Leskovec. 2017. Inductive Representation Learning on Large Graphs. In NIPS.
- [14] Xiangnan He, Tao Chen, Min-Yen Kan, and Xiao Chen. 2015. Trirank: Reviewaware explainable recommendation by modeling aspects. In Proceedings of the 24th ACM International on Conference on Information and Knowledge Management. 1661–1670.
- [15] Xiangnan He and Tat-Seng Chua. 2017. Neural factorization machines for sparse predictive analytics. In Proceedings of the 40th International ACM SIGIR conference on Research and Development in Information Retrieval. 355–364.
- [16] Geoffrey Hinton, Oriol Vinyals, and Jeff Dean. 2015. Distilling the knowledge in a neural network. arXiv preprint arXiv:1503.02531 (2015).
- [17] Binbin Hu, Chuan Shi, Wayne Xin Zhao, and Philip S Yu. 2018. Leveraging metapath based context for top-n recommendation with a neural co-attention model. In Proceedings of the 24th ACM SIGKDD International Conference on Knowledge Discovery & Data Mining. 1531–1540.
- [18] Xiao Huang, Jundong Li, and Xia Hu. 2017. Label informed attributed network embedding. In Proceedings of the Tenth ACM International Conference on Web Search and Data Mining. 731–739.
- [19] Guoliang Ji, Shizhu He, Liheng Xu, Kang Liu, and Jun Zhao. 2015. Knowledge graph embedding via dynamic mapping matrix. In Proceedings of the 53rd annual meeting of the association for computational linguistics and the 7th international joint conference on natural language processing (volume 1: Long papers). 687–696.
- [20] Donghyun Kim, Chanyoung Park, Jinoh Oh, Sungyoung Lee, and Hwanjo Yu. 2016. Convolutional matrix factorization for document context-aware recommendation. In Proceedings of the 10th ACM Conference on Recommender Systems. 233–240.
- [21] Diederik P Kingma and Jimmy Ba. 2014. Adam: A method for stochastic optimization. arXiv preprint arXiv:1412.6980 (2014).
- [22] Thomas N. Kipf and Max Welling. 2017. Semi-Supervised Classification with Graph Convolutional Networks. In International Conference on Learning Representations (ICLR).
- [23] Xuan Lin, Zhe Quan, Zhi-Jie Wang, Tengfei Ma, and Xiangxiang Zeng. 2020. Kgnn: Knowledge graph neural network for drug-drug interaction prediction. In Proceedings of the Twenty-Ninth International Joint Conference on Artificial Intelligence, IJCAI-20 (International Joint Conferences on Artificial Intelligence Organization). 2739–2745.
- [24] Yankai Lin, Zhiyuan Liu, Maosong Sun, Yang Liu, and Xuan Zhu. 2015. Learning entity and relation embeddings for knowledge graph completion. In *Proceedings* of the AAAI Conference on Artificial Intelligence, Vol. 29.
- [25] Simon J Mason and Nicholas E Graham. 2002. Areas beneath the relative operating characteristics (ROC) and relative operating levels (ROL) curves: Statistical significance and interpretation. Quarterly Journal of the Royal Meteorological Society: A journal of the atmospheric sciences, applied meteorology and physical oceanography 128, 584 (2002), 2145–2166.
- [26] George A Miller. 1995. WordNet: a lexical database for English. Commun. ACM 38, 11 (1995), 39-41.
- [27] Maximilian Nickel, Volker Tresp, and Hans-Peter Kriegel. 2011. A three-way model for collective learning on multi-relational data. In *Icml.*
- [28] Wei Niu, James Caverlee, and Haokai Lu. 2018. Neural personalized ranking for image recommendation. In Proceedings of the Eleventh ACM International Conference on Web Search and Data Mining. 423–431.
- [29] Chuan Qin, Hengshu Zhu, Fuzhen Zhuang, Qingyu Guo, Qi Zhang, Le Zhang, Chao Wang, Enhong Chen, and Hui Xiong. 2020. A survey on knowledge graphbased recommender systems. SCIENTIA SINICA Informationis 50, 7 (2020), 937– 956.
- [30] Steffen Rendle, Christoph Freudenthaler, Zeno Gantner, and Lars Schmidt-Thieme. 2009. BPR: Bayesian personalized ranking from implicit feedback. In Proceedings of the Twenty-Fifth Conference on Uncertainty in Artificial Intelligence. 452–461.
- [31] J Ben Schafer, Joseph A Konstan, and John Riedl. 2001. E-commerce mendation applications. Data mining and knowledge discovery 5, 1-2 (2001), 115–153.

- [32] Andrew I Schein, Alexandrin Popescul, Lyle H Ungar, and David M Pennock. 2002. Methods and metrics for cold-start recommendations. In Proceedings of the 25th annual international ACM SIGIR conference on Research and development in information retrieval. 253–260.
- [33] Michael Schlichtkrull, Thomas N Kipf, Peter Bloem, Rianne Van Den Berg, Ivan Titov, and Max Welling. 2018. Modeling relational data with graph convolutional networks. In *European Semantic Web Conference*. Springer, 593–607.
- [34] Xiao Sha, Zhu Sun, and Jie Zhang. 2019. Attentive Knowledge Graph Embedding for Personalized Recommendation. arXiv preprint arXiv:1910.08288 (2019).
- [35] David I Shuman, Sunil K Narang, Pascal Frossard, Antonio Ortega, and Pierre Vandergheynst. 2013. The emerging field of signal processing on graphs: Extending high-dimensional data analysis to networks and other irregular domains. *IEEE signal processing magazine* 30, 3 (2013), 83–98.
- [36] Weiping Song, Zhijian Duan, Ziqing Yang, Hao Zhu, Ming Zhang, and Jian Tang. 2019. Explainable Knowledge Graph-based Recommendation via Deep Reinforcement Learning. arXiv preprint arXiv:1906.09506 (2019).
- [37] Yizhou Sun, Jiawei Han, Xifeng Yan, Philip S Yu, and Tianyi Wu. 2011. Pathsim: Meta path-based top-k similarity search in heterogeneous information networks. Proceedings of the VLDB Endowment 4, 11 (2011), 992–1003.
- [38] Théo Trouillon, Johannes Welbl, Sebastian Riedel, Éric Gaussier, and Guillaume Bouchard. 2016. Complex embeddings for simple link prediction. In International Conference on Machine Learning. PMLR, 2071–2080.
- [39] Ashish Vaswani, Noam Shazeer, Niki Parmar, Jakob Uszkoreit, Llion Jones, Aidan N Gomez, Lukasz Kaiser, and Illia Polosukhin. 2017. Attention is All you Need. In NIPS.
- [40] Petar Veličković, Guillem Cucurull, Arantxa Casanova, Adriana Romero, Pietro Liò, and Yoshua Bengio. 2018. Graph Attention Networks. International Conference on Learning Representations (2018). https://openreview.net/forum?id= rJXMpikCZ accepted as poster.
- [41] Hongwei Wang, Fuzheng Zhang, Jialin Wang, Miao Zhao, Wenjie Li, Xing Xie, and Minyi Guo. 2018. Ripplenet: Propagating user preferences on the knowledge graph for recommender systems. In Proceedings of the 27th ACM International Conference on Information and Knowledge Management. 417–426.
- [42] Hongwei Wang, Fuzheng Zhang, Mengdi Zhang, Jure Leskovec, Miao Zhao, Wenjie Li, and Zhongyuan Wang. 2019. Knowledge-aware graph neural networks with label smoothness regularization for recommender systems. In Proceedings of the 25th ACM SIGKDD International Conference on Knowledge Discovery & Data Mining. 968–977.
- [43] Hongwei Wang, Miao Zhao, Xing Xie, Wenjie Li, and Minyi Guo. 2019. Knowledge Graph Convolutional Networks for Recommender Systems. In *The World Wide Web Conference*. 3307–3313.
- [44] Quan Wang, Zhendong Mao, Bin Wang, and Li Guo. 2017. Knowledge graph embedding: A survey of approaches and applications. *IEEE Transactions on Knowledge and Data Engineering* 29, 12 (2017), 2724–2743.
- [45] Xiang Wang, Xiangnan He, Yixin Cao, Meng Liu, and Tat-Seng Chua. 2019. Kgat: Knowledge graph attention network for recommendation. In Proceedings of the 25th ACM SIGKDD International Conference on Knowledge Discovery & Data Mining. 950–958.
- [46] Xiao Wang, Houye Ji, Chuan Shi, Bai Wang, Yanfang Ye, Peng Cui, and Philip S Yu. 2019. Heterogeneous graph attention network. In *The World Wide Web Conference*. 2022–2032.
- [47] Xiang Wang, Dingxian Wang, Canran Xu, Xiangnan He, Yixin Cao, and Tat-Seng Chua. 2019. Explainable reasoning over knowledge graphs for recommendation. In Proceedings of the AAAI Conference on Artificial Intelligence, Vol. 33. 5329–5336.
- [48] Zhen Wang, Jianwen Zhang, Jianlin Feng, and Zheng Chen. 2014. Knowledge graph embedding by translating on hyperplanes. In Twenty-Eighth AAAI conference on artificial intelligence.
- [49] Yikun Xian, Zuohui Fu, S Muthukrishnan, Gerard De Melo, and Yongfeng Zhang. 2019. Reinforcement knowledge graph reasoning for explainable recommendation. In Proceedings of the 42nd International ACM SIGIR Conference on Research and Development in Information Retrieval. 285–294.
- [50] Xin Xin, Xiangnan He, Yongfeng Zhang, Yongdong Zhang, and Joemon Jose. 2019. Relational collaborative filtering: Modeling multiple item relations for recommendation. In Proceedings of the 42nd International ACM SIGIR Conference on Research and Development in Information Retrieval. 125–134.
- [51] Bishan Yang, Wen-tau Yih, Xiaodong He, Jianfeng Gao, and Li Deng. 2014. Embedding entities and relations for learning and inference in knowledge bases. arXiv preprint arXiv:1412.6575 (2014).
- [52] Xiao Yu, Xiang Ren, Yizhou Sun, Quanquan Gu, Bradley Sturt, Urvashi Khandelwal, Brandon Norick, and Jiawei Han. 2014. Personalized entity recommendation: A heterogeneous information network approach. In Proceedings of the 7th ACM international conference on Web search and data mining. 283–292.
- [53] Fuzheng Zhang, Nicholas Jing Yuan, Defu Lian, Xing Xie, and Wei-Ying Ma. 2016. Collaborative knowledge base embedding for recommender systems. In Proceedings of the 22nd ACM SIGKDD international conference on knowledge discovery and data mining. 353–362.
- [54] Ziwei Zhang, Peng Cui, and Wenwu Zhu. 2020. Deep learning on graphs: A survey. IEEE Transactions on Knowledge and Data Engineering (2020).