TriVoC: Efficient Voting-based Consensus Maximization for Robust Point Cloud Registration with Extreme Outlier Ratios

Lei Sun^{1,2,*}, Lu Deng¹

Abstract-Correspondence-based point cloud registration is a cornerstone in robotics perception and computer vision, which seeks to estimate the best rigid transformation aligning two point clouds from the putative correspondences. However, due to the limited robustness of 3D keypoint matching approaches, outliers, probably in large numbers, are prone to exist among the correspondences, which makes robust registration methods imperative. Unfortunately, existing robust methods have their own limitations (e.g. high computational cost or limited robustness) when facing high or extreme outlier ratios, probably unsuitable for practical use. In this paper, we present a novel, fast, deterministic and guaranteed robust solver, named TriVoC (Triple-layered Voting with Consensus maximization), for the robust registration problem. We decompose the selecting of the minimal 3-point sets into 3 consecutive layers, and in each layer we design an efficient voting and correspondence sorting framework on the basis of the pairwise equal-length constraint. In this manner, the 3-point sets can be selected independently from the reduced correspondence sets according to the sorted sequence, which can significantly lower the computational cost and meanwhile provide a strong guarantee to achieve the largest consensus set (as the final inlier set) as long as a probabilistic termination condition is fulfilled. Varied experiments show that our solver TriVoC is robust against up to 99% outliers, highly accurate, time-efficient even with extreme outlier ratios, and also practical for real-world applications, showing performance superior to other state-of-the-art competitors.

Index Terms— Computer vision for automation, RGB-D perception, point cloud registration, robust estimation, consensus maximization.

I. INTRODUCTION

3D point cloud registration is a crucial building block in robotics, and 3D computer vision. It aims to align two point clouds by finding the best rigid transformation (including rotation and translation) between them. It has been broadly applied in scene reconstruction and mapping [1]–[3], object recognition and localization [4]–[7], SLAM [8], medical imaging [9], archaeology [10], etc.

Building correspondences between point clouds using 3D keypoints has been an increasingly popular way for registration. Compared to the ICP [11] method, it does not rely on the initial guess and is convenient and cheap in practice. However, recent 3D keypoint matching methods have relatively low accuracy (less accurate than 2D keypoint matching like SIFT [12] or SURF [13]) due to low texture, partiality,

East China University of Science and Technology, Shanghai 200237, China; {leisunjames,ludeng2021}@126.com

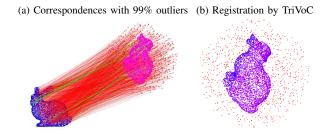


Fig. 1: Point cloud registration using our TriVoC with 1000 correspondences and 99% outliers. Outliers are in red while inliers are in green.

repetitive patterns, etc, so they are liable to generate spurious matches (*outliers*) among the correspondences. Moreover, as discussed in [14], correspondences with more than 95% outliers are fairly common in reality. This necessitates robust estimation methods tolerant to high or even extreme outliers.

Nonetheless, many existing robust solvers have their own drawbacks in practical use. As a famous robust estimator, RANSAC [15] maximizes the consensus with random sampling and model fitting, but its runtime grows exponentially with the outlier ratio, thus infeasible to deal with highoutlier problems. Branch-and-Bound (BnB) [16], [17] is another consensus maximization robust method which can solve the problem globally optimally, but it scales poorly with the problem size also owing to exponential time cost. Non-minimal robust solvers including FGR [18], GNC [19] and ADAPT [20] run fast with SVD [21], but they have limited robustness and would become brittle with outlier ratios exceeding 90%. GORE [14] is a guaranteed outlier removal solver but may also suffer from high computational cost due to its potential use of BnB. The certifiably optimal solver TEASER [22], [23] can also be slow when parallelism programming is not used for getting maximal cliques. Therefore, a fast and highly robust registration solver is imperative.

In this paper, we render a novel registration method named TriVoC (Triple-layered Voting with Consensus maximization), which is deterministic, efficient and robust against extreme outliers.

Contributions. We reformulate robust point cloud registration into a consensus maximization problem over 3-point sets. We decompose the process of selecting the 3-point sets into 3 embedded layers where only one single point is selected each time in each layer. During this triple-layered selecting process, we then introduce the pairwise equal-length constraint to seek inlier candidates for each correspondence selected, and meanwhile based on it, we design a novel timeefficient framework of voting and correspondence sorting. The strategies applied above lead to the proposed robust

^{*}Corresponding author. This work was not supported by any organization. ¹The authors are with School of Mechanical and Power Engineering,

²Lei Sun is also with Shanghai FOCS Instrument Analysis Co., Ltd., Shanghai 201802, China.

solver TriVoC, which is deterministic, has a strong guarantee of correctness, tolerates as many as 99% outliers, and most often runs faster than other state-of-the-art solvers in multiple experiments and application problems over realistic datasets.

II. RELATED WORK

We briefly review some typical robust point cloud registration solvers with correspondences by categories.

Consensus Maximization Methods. RANSAC [15] and BnB [16], [17] are two well-known consensus maximization methods, where the former adopts a hypothesize-andtest paradigm with random minimal subsets and the latter conducts searching in the parameter space (e.g. SO(3) or SE(3)). However, both of them suffer from the worst-case exponential computational cost (the former with the outlier ratio while the latter with the correspondence number), so neither of them is ideal for practical use. Our TriVoC is also a consensus maximizer. Slightly similar to RANSAC, TriVoC also needs to select minimal 3-point sets, but much differently, it selects points from the reduced and sorted subsets of the full correspondence set, so it is deterministic and fast even with high outlier ratios.

M-estimation Methods. M-estimation adopts robust cost functions to realize robust estimation by decreasing the effect of outliers. Local M-estimation solvers (e.g. [24]–[26]) requires the initial guess, so they could easily converge to local minima if the initialization is not good enough. But the need of initial guess is circumvented by Graduated Non-Convexity (GNC). FGR [18] is the first GNC-based solver, and then GNC is extended to more robotics problems by [19]. The major downside of GNC is that its solvers generally only tolerates about 80–90% outliers, not robust enough for the realistic cases with many outliers.

Invariant-based Methods. Invariants have been employed to solve the registration problem. The equal-length [27]–[29] (called rigidity or scale-invariant) constraint is a common invariant for roughly differentiating inliers from outliers, which also underlies the framework of our TriVoC. Moreover, invariants [30] on rotation and translation have also been explored and employed to robust estimation.

III. OUR METHODOLOGY

A. Problem Formulation

With two 3D point sets: $\mathcal{P} = \{p_i\}_{i=1}^N$ and $\mathcal{Q} = \{q_i\}_{i=1}^N$ $(p_i, q_i \in \mathbb{R}^3 \text{ and } i \in N = [1, 2, \dots, N]^\top)$ where (p_i, q_i) is a putative correspondence (also abbreviated as correspondence i), if correspondence i is a true inlier, then we can write:

$$\boldsymbol{q}_i = \boldsymbol{R} \boldsymbol{p}_i + \boldsymbol{t} + \boldsymbol{\epsilon}_i, \tag{1}$$

where rotation $\mathbf{R} \in SO(3)$ and translation $\mathbf{t} \in \mathbb{R}^3$ jointly constitute the rigid transformation and $\epsilon_i \in \mathbb{R}^3$ denotes the noise measurement. The goal of robust point cloud registration is to estimate the best rigid transformation aligning set \mathcal{P} and \mathcal{Q} even though there exist outliers (correspondences that do not satisfy relation (1)) in the correspondence set N. Hence, the robust registration problem can be formulated as a *consensus maximization* problem such that

$$\max_{\boldsymbol{I} \subset \boldsymbol{N}} |\boldsymbol{I}|,$$

s.t. $\|\boldsymbol{R}^{*}\boldsymbol{p}_{i} + \boldsymbol{t}^{*} - \boldsymbol{q}_{i}\| \leq \gamma, \ (\forall i \in \boldsymbol{I})$ (2)

where I is the consensus set of rigid transformation $(\mathbf{R}^*, \mathbf{t}^*)$ and γ is the inlier threshold (if we assume the noise to be isotropic Gaussian, $\gamma = 5 \sim 6\sigma$ where σ is the noise standard deviation). In this paper, we intentionally blur the difference between *vector* and *set* to facilitate our method presentation; for example, vector I also denotes a correspondence set whose elements are exactly the same as the entries of I.

B. Equal-length Constraint and Consistency Matrix

Pairwise equal-length [27]–[29] is a common constraint in 3D registration, which indicates that the length between two points is fixed after rigid transformation and can be derived:

Lemma 1 (Equal-length Constraint): Given one pair of point correspondences: (p_i, q_i) and (p_j, q_j) , we can have the inequality condition such that

$$\left|\left\|\boldsymbol{q}_{i}-\boldsymbol{q}_{j}\right\|-\left\|\boldsymbol{p}_{i}-\boldsymbol{p}_{j}\right\|\right|\leq 2\gamma,\tag{3}$$

as long as correspondence i and j are both inliers.

Proof 1: This can be derived according to the triangular inequality and the norm-invariant property of R such that

$$|\|\boldsymbol{q}_{i} - \boldsymbol{q}_{j}\| - \|\boldsymbol{p}_{i} - \boldsymbol{p}_{j}\||$$

$$= \left|\left\|\boldsymbol{R}(\boldsymbol{p}_{i} - \boldsymbol{p}_{j} + \boldsymbol{R}^{\top}\boldsymbol{\epsilon}_{i} - \boldsymbol{R}^{\top}\boldsymbol{\epsilon}_{j})\right\| - \|\boldsymbol{p}_{i} - \boldsymbol{p}_{j}\|\right|$$

$$\leq \left\|(\boldsymbol{p}_{i} - \boldsymbol{p}_{j}) - (\boldsymbol{p}_{i} - \boldsymbol{p}_{j}) + \boldsymbol{R}^{\top}\boldsymbol{\epsilon}_{i} - \boldsymbol{R}^{\top}\boldsymbol{\epsilon}_{j}\right\|$$

$$= 2\|(\boldsymbol{\epsilon}_{i} - \boldsymbol{\epsilon}_{j})\| \leq 2\gamma.$$
(4)

This constraint can be used as a prerequisite for any pair of correspondences to be true inliers. Hence, our first step is to conduct test (3) over all the correspondence pairs from full set N, based on which we can build a binary *consistency matrix* M as rendered in Algorithm 1 where $M_{(i,j)}$ denotes the entry in the i_{th} row and j_{th} column of M.

Algorithm 1: buildConsistencyMatrix (subroutine)			
Input: correspondences $\{(\mathbf{p}_i, \mathbf{q}_i)\}_{i=1}^N$;			
1 Set a $N \times N$ matrix M with all entries equal to 0;			
2 for $i = 1 : N$ do			
3 for $j = (i+1) : N$ do			
4 if correspondence pair (i, j) satisfies (3) then			
$ \begin{array}{c c} & & & \\ & & \\ 5 \\ & & \\ 6 \end{array} \begin{array}{c} & & \\ M_{(i,j)} \leftarrow 1, \ M_{(j,i)} \leftarrow 1; \\ & \\ \text{end} \end{array} $			
6 end			
7 end			
8 end			
9 return consistency matrix M ;			

Despite having the time complexity of $O(N^2)$, this process is generally not time-consuming in practice since it merely consists of the computation of subtracting and norms as well as the checking of boolean conditions.

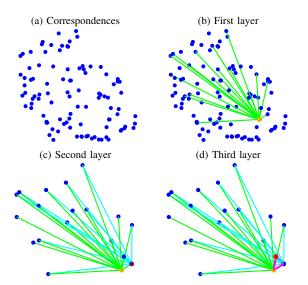


Fig. 2: Illustration of the main procedures of our robust solver TriVoC. The intuitive descriptions are given throughout Section III-C and III-D.

C. 3-point Model and Consensus Maximization

In registration, 3 points are required to solve the rigid transformation minimally [31]. Our goal is to obtain at least one pure-inlier 3-point set and then further seek the full inlier set with it. Hence, problem (2) can be rewritten as:

$$\max_{\boldsymbol{C} \subset \boldsymbol{N}} |\boldsymbol{C}|,$$

s.t. $\|\boldsymbol{R}^{\circ}\boldsymbol{p}_{i} + \boldsymbol{t}^{\circ} - \boldsymbol{q}_{i}\| \leq \gamma, \ (\forall i \in \boldsymbol{C})$ (5)

where $(\mathbf{R}^{\circ}, \mathbf{t}^{\circ})$ denotes a minimal transformation model computed from a 3-point set and C is its consensus set.

Rather than sampling the 3 points completely randomly as in RANSAC [15] which requires high time cost with high outlier ratios, we prefer to first sort all the putative correspondences according to their probability to be inliers. Voting with the equal-length constraint [32] is an efficient way for correspondence sorting. Specifically, if correspondence pair i and j satisfies condition (3), both i and j will get 1 vote. After all correspondence pairs have engaged in voting, we can sort the correspondences according to their respective votes obtained in this process, since the more votes a correspondence can get, the more likely it is to be an inlier.

However, simply performing such voting can poorly differentiate true inliers from outliers when the outlier ratio is too high (Fig. 3 are typical examples where many outliers get even more votes than the true inliers). Therefore, we first decompose the selection of the 3-point set into 3 consecutive layers where only 1 point is selected in each layer, and then design a smart and fast *triple-layered voting* framework to

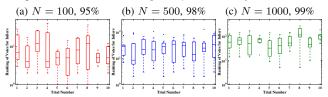


Fig. 3: Examples of failed equal-length voting and sorting technique under extreme outlier ratios (10 random trials for each correspondence number). We report the ranking of votes obtained by the true inliers. We find that inliers are actually far from the correspondences that get the most votes, so it is infeasible to discern inliers from outliers only using voting and sorting.

realize rapid consensus maximization.

D. Main Framework: Triple-layered Voting

At the beginning, we build the consistency matrix M via equal-length tests according to Algorithm 1. Then, we sort the correspondences via the voting process above, which can be swiftly operated by: (i) computing the sums of all N rows (or columns) in M and (ii) sorting these sums to obtain the associated correspondence order (since each row or column corresponds to one correspondence and each entry equal to 1 corresponds to 1 vote), as illustrated in Algorithm 2.

Algorithm 2: sortCorrespondences (subroutine)		
	Input: consistency matrix M ;	
1	Set all-zero vector $\boldsymbol{s} \leftarrow [0, 0, \dots, 0]^{\top} \in \mathbb{R}^{ \boldsymbol{M} _{row}}$;	
	for $i = 1 : \boldsymbol{M} _{row}$ do	
3	$s_{(i)} \leftarrow \sum_{j=1}^{ oldsymbol{M} _{col}} (oldsymbol{M}_{(i,j)});$	
4	end	
5	Sort s in descending order to get the index vector v ;	
6	return index vector v ;	

We can obtain the sorted correspondence index vector by: $v_1 \leftarrow sortCorrespondences(M)$, which makes up the first layer of voting in TriVoC. Then, we select a single correspondence in sequence from vector v_1 , say $a = v_{1(1)}$, which serves as the first point of the 3-point set, where $v_{1(1)}$ denotes the first entry of v_1 . After that, we find all the correspondences that can satisfy condition (3) with a, which can be easily operated by seeking all the entries equal to 1 from the a_{th} row of M where their column numbers are the correspondence indices desired, as shown in Algorithm 3. Here, we call these correspondences the 'inlier candidates' w.r.t. a, which can be obtained by: $N_2 \leftarrow findInlierCandidates(a, M)$. Intuitively, the insight here consists in that if a is indeed a true inlier, then all the other inliers must lie within N_2 , which greatly reduces the time cost for finding the second inlier point later. This procedure is illustrated in Fig. 2(b) where the yellow point denotes a and green lines link a to correspondences in N_2 .

Algorithm 3: findInlierCandidates (subroutine)			
Input: correspondence a ; consistency matrix M ;			
1 Set empty vector (set) $N^* \leftarrow \emptyset$;			
2 for $i=1: oldsymbol{M} _{col}$ do			
3 if $M_{(a,i)} = 1$ and $i \neq a$ then			
$\begin{array}{c c} 3 & \text{if } \boldsymbol{M}_{(a,i)} = 1 \text{ and } i \neq a \text{ then} \\ 4 & \boldsymbol{N}^* \leftarrow \boldsymbol{N}^* \cup \{i\}; \\ 5 & \text{end} \end{array}$			
5 end			
6 end			
7 return inlier candidates N^* ;			

As a result, in the second layer of voting, we only need to operate with the inlier candidates N_2 . We first obtain a reduced consistency matrix M_2 w.r.t. N_2 using Algorithm 4 such that $M_2 \leftarrow getReducedConsistency(M, N_2)$. Then, we perform voting and correspondence sorting once again so as to obtain the sorted index vector in the second layer: $v_2 = N_{2(v_2^*)}$ where $v_2^* \leftarrow sortCorrespondences(M_2)$ and $N_{2(v_2^*)}$ denotes a re-ordered vector of N_2 indexed by v_2^* . Thus, the second point of the 3-point set can be chosen as $b = v_{2(1)}$, as shown by the deep purple point in Fig. 2(c).

Subsequently, similar to the operations in the second layer, we further obtain the inlier candidates w.r.t. b such that $N_3 \leftarrow findInlierCandidates(b, M_2)$ (the cyan lines in Fig. 2(c) link b to the correspondences in N_2), and we then sort the correspondences in set N_3 for achieving the index vector in the third layer: $v_3 = N_{3(v_3^*)}$ where $v_3^* \leftarrow sortCorrespondences(M_3)$. Subsequently, we pick the last (third) point of the 3-point set such that $c = v_{3(1)}$. This procedure corresponds to Fig. 2(d) where c is the red point.

Input: consistency matrix M ; inlier candidate N^* ; 1 Set a $ N^* \times N^* $ matrix M^* ; 2 for $i = 1 : N^* $ do 3 for $j = 1 : N^* $ do 4 $M^*_{(i,j)} \leftarrow M_{(N^*_{(i)},N^*_{(j)})}$; 5 end	Algorithm 4: getReducedConsistency (subroutine)			
$\begin{array}{c c c c c c c c c c c c c c c c c c c $	Input: consiste	ency matrix M ; inlier candidate N^* ;		
$\begin{array}{c ccccccccccccccccccccccccccccccccccc$	1 Set a $ N^* \times N^* $ matrix M^* ;			
	2 for $i = 1 : N^* $ do			
	3 for $j = 1$:	$ N^* $ do		
	4 $M^*_{(i,j)}$	$\leftarrow \boldsymbol{M}_{(\boldsymbol{N}^*_{(i)},\boldsymbol{N}^*_{(j)})};$		
	5 end			
6 end				
7 return reduced consistency matrix M^* ;				

Since that now we have obtained a full 3-point set [a, b, c], we can use it to estimate the minimal transformation model \mathbf{R}° and \mathbf{t}° with Horn's traid-based method [31] and build its consensus set \mathbf{C} . Note that this 3-point set only consists of the first entries of set \mathbf{v}, \mathbf{v}_2 and \mathbf{v}_3 , so we need to continuely select more 3-point sets in sequence from $\mathbf{v}_1, \mathbf{v}_2$ and \mathbf{v}_3 .

But it is apparently unnecessary to select all the possible 3-point sets from all correspondences in N. The 3 points in the 3 layers are independently selected according to their respective orders of the inlier probability and the raw outliers that cannot satisfy the equal-length constraint have already been eliminated (by the *findInlierCandidates* subroutine), so it is fairly easy to select a pure-inlier set during this process. Now we provide a probabilistic termination condition for each of the 3 layers in order to timely return the maximum consensus set with a strong guarantee.

We adopt the probabilistic computation of maximum iteration in RANSAC. We set 0.99 confidence and derive the maximum iteration number T_{max} as:

$$T_{max} = \frac{\log(1 - 0.99)}{\log\left(1 - \frac{X}{Y}\right)},\tag{6}$$

where X can be set as |C|, |C| - 1 and |C| - 2, Y can be set as |N|, $|N_2|$ and $|N_3|$ and maximum iteration numbers are T_1^{max} , T_2^{max} and T_3^{max} in the 3 layers, respectively.

Note that the maximum iteration numbers here are significantly smaller than that in RANSAC, because: (i) the problem dimension is always 1 since the 3 points are selected independently in 3 layers, and (ii) the ratio $\frac{X}{Y}$ here is much greater than actual inlier ratio since a huge number of raw outliers have already been removed by the equal-length constraint. Moreover, since our correspondences are selected

Algorithm 5: TriVoC (main algorithm) **Input:** correspondences $\{(\mathbf{p}_i, \mathbf{q}_i)\}_{i=1}^N$; noise σ ; 1 $M \leftarrow buildConsistencyMatrix(\{(\mathbf{p}_i, \mathbf{q}_i)\}_{i=1}^N, \sigma);$ 2 $v_1 \leftarrow sortCorrespondences(M), C^{max} \leftarrow 0;$ **3** for $i = 1 : \min(N, T_1^{max})$ do $a \leftarrow v_{1(i)}, N_2 \leftarrow findInlierCandidates(a, M);$ 4 $M_2 \leftarrow getReducedConsistency(M, N_2);$ 5 $v_2^* \leftarrow sortCorrespondences(M_2), v_2 \leftarrow N_{2(v_2^*)};$ 6 for $j = 1 : \min(|N_2|, T_2^{max})$ do 7 $b \leftarrow \boldsymbol{v}_{2(j)};$ 8 9 $N_3 \leftarrow findInlierCandidates(b, M_2);$ $M_3 \leftarrow getReducedConsistency(M, N_3);$ 10 $v_3^* \leftarrow sortCorrespondences(M_3),$ 11 $v_3 \leftarrow N_{3(v_2^*)};$ for $k = 1 : \min(|N_3|, T_3^{max})$ do 12 $c \leftarrow \boldsymbol{v}_{3(k)}$, and solve $(\boldsymbol{R}^{\circ}, \boldsymbol{t}^{\circ})$ minimally; 13 Find the consensust set C with $(\mathbf{R}^{\circ}, \mathbf{t}^{\circ})$; 14 if $|C| > C^{best}$ then 15 $C^{best} \leftarrow C, C^{max} \leftarrow |C|$, and update 16 T_1^{max} , T_2^{max} and T_3^{max} with (6); end 17 end 18 end 19 20 end

21 Solve optimal $(\mathbf{R}^{\star}, \mathbf{t}^{\star})$ with \mathbf{C}^{best} using SVD [21]; 22 return best transformation \mathbf{R}^{\star} and \mathbf{t}^{\star} ;




Fig. 4: Environmental setup of the standard benchmarking experiments. Left: A registration example with N = 1000 and 99% outliers on *bunny*. Right: A registration example with N = 500 and 95% outliers on *armadillo*.

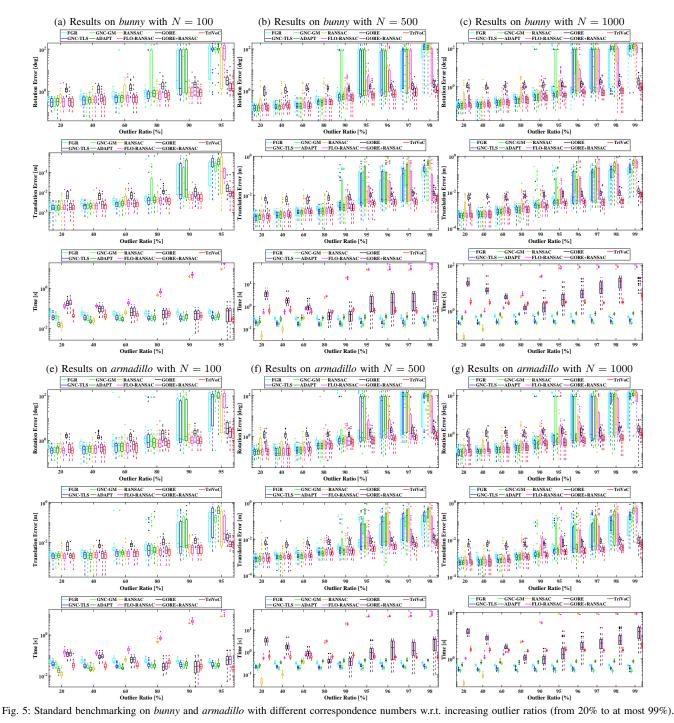
according to the vote numbers (from the biggest to smallest) rather than completely randomly, so the actual confidence to obtain a pure-inlier 3-point set should be essentially higher than 0.99. Consequently, though it is hard to measure the exact confidence, we can state that the guarantee of obtaining the maximum consensus from at least one pure-inlier 3-point set is rather strong (will be shown in experiments).

E. Main Algorithm

We provide the pseudocode of the main algorithm of the proposed solver TriVoC in Algorithm 5.

IV. EXPERIMENTS

We conduct various experiments on real datasets to evaluate the performance of TriVoC, compared with other state-ofthe-art competitors. All experiments are conducted in Matlab on a laptop with an i7-7700HQ CPU and 16GB of RAM.



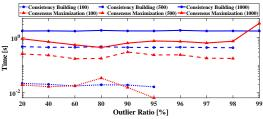


Fig. 6: Mean runtime of the different parts of our TriVoC.

A. Standard Benchmarking

We evaluate TriVoC in benchmarking experiments with existing state-of-the-art robust solvers: FGR [18], GNC-TLS/-GM [19], ADAPT [20], RANSAC [15], FLO-RANSAC [35]

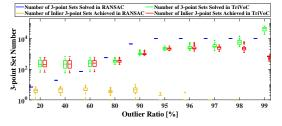


Fig. 7: Correctness guarantee of our TriVoC compared with RANSAC. (LO⁺-RANSAC), GORE [14] and GORE+RANSAC². Two RANSAC solvers are set with 10000 maximum iterations

²Using RANSAC to find the best consensus set after the guaranteed outlier removal of GORE.




Fig. 8: Object localization results on RGB-D scenes dataset [33]. The first column shows FPFH correspondences (correspondence number and outlier ratio is given on top), and the rest columns show the registration results (reprojecting the object back to the scene with the transformation estimated) using GNC-TLS, FLO-RANSAC, GORE+RANSAC and TriVoC. On top of each result, we show the R error, t error and runtime. Best results are in **bold** font.



Fig. 9: Scan matching results on the Microsoft 7-scenes dataset [34]. The first column shows raw SURF correspondences, and the rest columns show: (i) the inliers found and (ii) the scene stitching results, using FLO-RANSAC, GNC-TLS, GORE+RANSAC and TriVoC. On top of each result, we show the stitching status (Fail or Succeed), the RMSE (Root Mean Square Error) and runtime. Note that when the stitching is failed, we no longer show the RMSE since it would become meaningless. Best results are shown in **bold** font.

and 0.99 confidence, and the local optimization is set with 10 iterations. The inlier threshold is constantly set to $\gamma = 6\sigma$.

We use the geodesic distance [36] to denote rotation errors (in degrees): $\left| \arccos\left(\frac{trace(\mathbf{R}_{gt}^{\top} \mathbf{R}^{*}) - 1}{2} \right) \right| \cdot \frac{180}{\pi}^{\circ}$, and use L2-

norm to denote translation errors (in meters): $\|\boldsymbol{t}_{gt} - \boldsymbol{t}^{\star}\| m$.

Our setup is similar to [23]. We adopt the *bunny* and *armadillo* point clouds from Stanford 3D Repository [37]. The point cloud is downsampled to $N = \{100, 500, 1000\}$ and resized to fit in a $[-0.5, 0.5]^3m$ box as the initial point set \mathcal{P} . Then we transform \mathcal{P} with a random transformation: $\mathbf{R} \in SO(3)$ and $\mathbf{t} \in \mathbb{R}^3$ ($||\mathbf{t}|| \leq 3$) and also add random noise with $\sigma = 0.01m$ to get the transformed point set \mathcal{Y} . To create outliers simulating cluttered scenes, we replace 20–99% of the points in \mathcal{Y} with random points in a 3D sphere of radius 1. All the results are based on 50 Monte Carlo runs.

From the boxplot results in Fig. 5, we can observe that: (i) our TriVoC is (one of) the most robust solver, tolerating over 95% outliers (up to 99% with N = 1000), (ii) TriVoC has (one of) the highest estimation accuracy, indicating that it can find the largest consensus set for the final estimation, and (iii) like the non-minimal solvers (GNC, FGR, ADAPT), TriVoC has almost constant runtime w.r.t. varied outlier ratios, (but it is much more robust than them), and more importantly, TriVoC is always the fastest solver when the outlier ratio is extreme (over 95%) excluding those already failed ones.

B. Runtime Analysis of TriVoC

We provide an explicit analysis on the runtime of the different parts in TriVoC. We divide TriVoC into 2 main parts: consistency matrix building (Algorithm 1) and consensus maximization (lines 2-21 in Algorithm 5), whose runtime with different N is displayed in Fig 6. We can see that: (i) the first part, having time complexity of $O(N^2)$, occupies a large portion of the time cost, so with smaller N TriVoC would become significantly faster, and (ii) TriVoC has the merit that when the outlier ratio is no more than 98%, its runtime almost stabilizes at a certain value (with relatively small fluctuations) and would not increase with the outlier ratio, which is a desirable characteristic for practical use.

C. Correctness Guarantee of TriVoC

Since TriVoC is based on consensus maximization over 3-point sets, how could we know if we have obtained the full inlier set (or the maximum consensus set) after TriVoC is terminated? Now we further test the correctness guarantee of TriVoC (which means how confident we are to find all the inliers using TriVoC) compared against the traditional random-sampling paradigm of RANSAC in Fig. 7. We report the numbers of 3-point sets (including outlier ones) selected and computed with as well as the numbers of pure-inlier 3-point sets in RANSAC and TriVoC (with N = 1000), respectively. It is apparent to observe that: (i)TriVoC can find and use at least over 50 different pure-inlier 3-point sets (at most over 2000) for consensus maximization even with extremely high outlier ratios (e.g. 99%), whereas RANSAC can only find several pure-inlier sets when the outlier ratio is not high and may not find any pure-inlier set with extreme outliers (over 95%), and (ii) the ratio of the number of pureinlier sets found to the number of all the 3-point sets obtained in TriVoC is significantly higher than that in RANSAC. With such a sufficient number of pure-inlier sets, TriVoC can converge to the maximum consensus set very easily. (Note that the fewer the pure-inlier sets we obtain, the less likely it is to achieve the maximum consensus due to the possible influence of noise.) Thus, from this empirical evaluation, we see that TriVoC has a very promising guarantee of optimality (correctness of finding the full inlier set), much stronger than that of random-sampling (RANSAC).

D. Real Application 1: Object Localization

We test TriVoC in the realistic application of 3D object localization using RGB-D Scenes dataset [33] with different objects and RGB-D scenes. We extract the object from the scene with the labels provided, and transform the object with a random transformation ($||t|| \leq 3$). To increase the outlier ratio, we impose noise $\sigma = 0.1$ on the transformed object and use FPFH to build correspondences between the object and whole scene. We use GNC-TLS, FLO-RANSAC, GORE+RANSAC, and TriVoC to localize the object (estimating transformation). Results are shown in Fig. 8, where we find that in such high-outlier situations, GNC-TLS fails in all tests, FLO-RANSAC fails in most tests and runs too slowly, and GORE+RANSAC is slow in some cases, while TriVoC is accurate, robust and time-efficient all the time.

E. Real Application 2: Scene Stitching

We further evaluate TriVoC in the scene stitching application with Microsoft 7-scenes dataset [34]. We select 6 pairs of scans with low overlapping from the *red kitchen* and *office*. Since FPFH may yield too many outliers on RGB-D data, we use SURF [13] to match 2D correspondences across the two RGB images and convert them into 3D ones using depth and intrinsic data. We also apply GNC-TLS, FLO-RANSAC, GORE+RANSAC and TriVoC for comparative evaluation. Results are show in Fig. 9. Though 2D keypoint matching is used, we see that the inliers are fairly sparse among the correspondences. We can observe that GNC-TLS breaks in all tests and FLO-RANSAC is too slow and occasionally fails, while GORE-RANSAC and our TriVoC both keep robust in all tests. Moreover, TriVoC is greatly faster than GORE+RANSAC, showing the best performance overall.

V. CONCLUSION

This paper presents a novel, deterministic and fast votingbased consensus maximization solver TriVoC for point cloud registration with high or even extreme outliers. We introduce a new framework of triple-layered voting and correspondence sorting using the pairwise equal-length constraint to rapidly find the maximum consensus set with a strong guarantee of correctness. Multiple experiments validate that the proposed solver TriVoC remains highly robust and fast even when encountering extreme outliers (e.g. up to 99%), and also applies well to realistic real applications including object localization and scene stitching, outperforming other state-ofthe-art robust estimators. Besides, TriVoC has runtime hardly sensitive to the outlier ratio, showing great practicality and potential for real-world use.

REFERENCES

- [1] P. Henry, M. Krainin, E. Herbst, X. Ren, and D. Fox, "Rgb-d mapping: Using kinect-style depth cameras for dense 3d modeling of indoor environments," *The International Journal of Robotics Research*, vol. 31, no. 5, pp. 647–663, 2012.
- [2] S. Choi, Q.-Y. Zhou, and V. Koltun, "Robust reconstruction of indoor scenes," in *Proceedings of the IEEE Conference on Computer Vision* and Pattern Recognition, 2015, pp. 5556–5565.
- [3] J. Zhang and S. Singh, "Visual-lidar odometry and mapping: Lowdrift, robust, and fast," in 2015 IEEE International Conference on Robotics and Automation (ICRA). IEEE, 2015, pp. 2174–2181.
- [4] B. Drost, M. Ulrich, N. Navab, and S. Ilic, "Model globally, match locally: Efficient and robust 3d object recognition," in 2010 IEEE computer society conference on computer vision and pattern recognition. Ieee, 2010, pp. 998–1005.
- [5] A. Zeng, K.-T. Yu, S. Song, D. Suo, E. Walker, A. Rodriguez, and J. Xiao, "Multi-view self-supervised deep learning for 6d pose estimation in the amazon picking challenge," in 2017 IEEE international conference on robotics and automation (ICRA). IEEE, 2017, pp. 1386–1383.
- [6] J. M. Wong, V. Kee, T. Le, S. Wagner, G.-L. Mariottini, A. Schneider, L. Hamilton, R. Chipalkatty, M. Hebert, D. M. Johnson, *et al.*, "Segicp: Integrated deep semantic segmentation and pose estimation," in 2017 *IEEE/RSJ International Conference on Intelligent Robots and Systems* (*IROS*). IEEE, 2017, pp. 5784–5789.
- [7] P. Marion, P. R. Florence, L. Manuelli, and R. Tedrake, "Label fusion: A pipeline for generating ground truth labels for real rgbd data of cluttered scenes," in 2018 IEEE International Conference on Robotics and Automation (ICRA). IEEE, 2018, pp. 3235–3242.
- [8] J. Zhang and S. Singh, "Loam: Lidar odometry and mapping in realtime," in *Robotics: Science and Systems*, vol. 2, no. 9, 2014.
- [9] M. A. Audette, F. P. Ferrie, and T. M. Peters, "An algorithmic overview of surface registration techniques for medical imaging," *Medical image analysis*, vol. 4, no. 3, pp. 201–217, 2000.
- [10] A. F. Chase, D. Z. Chase, C. T. Fisher, S. J. Leisz, and J. F. Weishampel, "Geospatial revolution and remote sensing lidar in mesoamerican archaeology," *Proceedings of the National Academy of Sciences*, vol. 109, no. 32, pp. 12916–12921, 2012.
- [11] P. Besl and N. D. McKay, "A method for registration of 3-d shapes," *IEEE Transactions on Pattern Analysis and Machine Intelligence*, vol. 14, no. 2, pp. 239–256, 1992.
- [12] D. G. Lowe, "Distinctive image features from scale-invariant keypoints," *International journal of computer vision*, vol. 60, no. 2, pp. 91–110, 2004.
- [13] H. Bay, T. Tuytelaars, and L. Van Gool, "Surf: Speeded up robust features," in *European conference on computer vision*. Springer, 2006, pp. 404–417.
- [14] A. P. Bustos and T.-J. Chin, "Guaranteed outlier removal for point cloud registration with correspondences," *IEEE transactions on pattern analysis and machine intelligence*, vol. 40, no. 12, pp. 2868–2882, 2017.
- [15] M. A. Fischler and R. C. Bolles, "Random sample consensus: a paradigm for model fitting with applications to image analysis and automated cartography," *Communications of the ACM*, vol. 24, no. 6, pp. 381–395, 1981.
- [16] A. Parra Bustos, T.-J. Chin, and D. Suter, "Fast rotation search with stereographic projections for 3d registration," in *Proceedings of the IEEE conference on computer vision and pattern recognition*, 2014, pp. 3930–3937.
- [17] R. Horst and H. Tuy, *Global optimization: Deterministic approaches*. Springer Science & Business Media, 2013.
- [18] Q.-Y. Zhou, J. Park, and V. Koltun, "Fast global registration," in *European Conference on Computer Vision*. Springer, 2016, pp. 766– 782.
- [19] H. Yang, P. Antonante, V. Tzoumas, and L. Carlone, "Graduated nonconvexity for robust spatial perception: From non-minimal solvers to global outlier rejection," *IEEE Robotics and Automation Letters*, vol. 5, no. 2, pp. 1127–1134, 2020.
- [20] V. Tzoumas, P. Antonante, and L. Carlone, "Outlier-robust spatial perception: Hardness, general-purpose algorithms, and guarantees," in 2019 IEEE/RSJ International Conference on Intelligent Robots and Systems (IROS). IEEE, 2019, pp. 5383–5390.
- [21] K. S. Arun, T. S. Huang, and S. D. Blostein, "Least-squares fitting of two 3-d point sets," *IEEE Transactions on pattern analysis and machine intelligence*, no. 5, pp. 698–700, 1987.

- [22] H. Yang and L. Carlone, "A polynomial-time solution for robust registration with extreme outlier rates," in *Robotics: Science and Systems*, 2019.
- [23] H. Yang, J. Shi, and L. Carlone, "Teaser: Fast and certifiable point cloud registration," *IEEE Transactions on Robotics*, 2020.
- [24] P. Agarwal, G. D. Tipaldi, L. Spinello, C. Stachniss, and W. Burgard, "Robust map optimization using dynamic covariance scaling," in 2013 IEEE International Conference on Robotics and Automation. Ieee, 2013, pp. 62–69.
- [25] R. Kümmerle, G. Grisetti, H. Strasdat, K. Konolige, and W. Burgard, "g 2 o: A general framework for graph optimization," in 2011 IEEE International Conference on Robotics and Automation. IEEE, 2011, pp. 3607–3613.
- [26] N. Sünderhauf and P. Protzel, "Towards a robust back-end for pose graph slam," in 2012 IEEE international conference on robotics and automation. IEEE, 2012, pp. 1254–1261.
- [27] F. Michel, A. Kirillov, E. Brachmann, A. Krull, S. Gumhold, B. Savchynskyy, and C. Rother, "Global hypothesis generation for 6d object pose estimation," in *Proceedings of the IEEE Conference* on Computer Vision and Pattern Recognition, 2017, pp. 462–471.
- [28] C. Zach, A. Penate-Sanchez, and M.-T. Pham, "A dynamic programming approach for fast and robust object pose recognition from range images," in *Proceedings of the IEEE conference on computer vision* and pattern recognition, 2015, pp. 196–203.
- [29] S. Quan and J. Yang, "Compatibility-guided sampling consensus for 3-d point cloud registration," *IEEE Transactions on Geoscience and Remote Sensing*, vol. 58, no. 10, pp. 7380–7392, 2020.
- [30] L. Sun, "Ransic: Fast and highly robust estimation for rotation search and point cloud registration using invariant compatibility," *IEEE Robotics and Automation Letters*, vol. 7, no. 1, pp. 143–150, 2022.
- [31] B. K. Horn, "Closed-form solution of absolute orientation using unit quaternions," *Josa a*, vol. 4, no. 4, pp. 629–642, 1987.
- [32] J. Li, "A practical o (n2) outlier removal method for point cloud registration," *IEEE Transactions on Pattern Analysis and Machine Intelligence*, 2021.
- [33] K. Lai, L. Bo, X. Ren, and D. Fox, "A large-scale hierarchical multiview rgb-d object dataset," in 2011 IEEE international conference on robotics and automation. IEEE, 2011, pp. 1817–1824.
- [34] J. Shotton, B. Glocker, C. Zach, S. Izadi, A. Criminisi, and A. Fitzgibbon, "Scene coordinate regression forests for camera relocalization in rgb-d images," in *Proceedings of the IEEE Conference on Computer Vision and Pattern Recognition*, 2013, pp. 2930–2937.
- [35] K. Lebeda, J. Matas, and O. Chum, "Fixing the locally optimized ransac-full experimental evaluation," in *British machine vision conference*, vol. 2. Citeseer, 2012.
- [36] R. Hartley, J. Trumpf, Y. Dai, and H. Li, "Rotation averaging," *International journal of computer vision*, vol. 103, no. 3, pp. 267– 305, 2013.
- [37] B. Curless and M. Levoy, "A volumetric method for building complex models from range images," in *Proceedings of the 23rd annual conference on Computer graphics and interactive techniques*, 1996, pp. 303–312.