Exponential Graph is Provably Efficient for Decentralized Deep Training

Bicheng Ying^{1,3}*, Kun Yuan^{2*}, Yiming Chen^{2*}, Hanbin Hu⁴, Pan Pan², Wotao Yin²

¹ University of California, Los Angeles ² DAMO Academy, Alibaba Group

³ Google Inc. ⁴ University of California, Santa Barbara

ybc@ucla.edu, {kun.yuan, charles.cym}@alibaba-inc.com, hanbinhu@ucsb.edu, {panpan.pp, wotao.yin}@alibaba-inc.com

Abstract

Decentralized SGD is an emerging training method for deep learning known for its much less (thus faster) communication per iteration, which relaxes the averaging step in parallel SGD to inexact averaging. The less exact the averaging is, however, the more the total iterations the training needs to take. Therefore, the key to making decentralized SGD efficient is to realize nearly-exact averaging using little communication. This requires a skillful choice of communication topology, which is an under-studied topic in decentralized optimization.

In this paper, we study so-called exponential graphs where every node is connected to $O(\log(n))$ neighbors and n is the total number of nodes. This work proves such graphs can lead to both fast communication and effective averaging simultaneously. We also discover that a sequence of $\log(n)$ one-peer exponential graphs, in which each node communicates to one single neighbor per iteration, can together achieve exact averaging. This favorable property enables one-peer exponential graph to average as effective as its static counterpart but communicates more efficiently. We apply these exponential graphs in decentralized (momentum) SGD to obtain the state-of-the-art balance between per-iteration communication and iteration complexity among all commonly-used topologies. Experimental results on a variety of tasks and models demonstrate that decentralized (momentum) SGD over exponential graphs promises both fast and high-quality training. Our code is implemented through BlueFog and available at https://github.com/Bluefog-Lib/NeurIPS2021-Exponential-Graph.

1 Introduction

Efficient distributed training methods across multiple computing nodes are critical for large-scale modern deep learning tasks. Parallel stochastic gradient descent (SGD) is a widely-used approach, which, at each iteration, computes a globally averaged gradient either using Parameter-Server [28] or All-Reduce [47]. Such global coordination across all nodes in parallel SGD results in either significant bandwidth cost or high latency, which can notably hamper the training scalability.

Decentralized SGD [45, 11, 30, 3] based on *partial averaging* has been one of the promising alternatives to parallel SGD in distributed deep training. Partial averaging, as opposed to the global averaging exploited in parallel SGD, only requires each node to compute the locally averaged model within its neighborhood. Decentralized SGD does not involve any global operations, so it has much lower communication overhead per iteration. The fewer neighbors each node needs to communicate, the more efficient the **per-iteration communication** is in decentralized SGD.

^{*}Equal Contribution. Corresponding Author: Wotao Yin

Table 1: Comparison between decentralized (momentum) SGD over (some) various commonly-used topologes. The table assumes homogeneous data distributions across all nodes (which is practical for deep training within a data-center). The comparison for data-heterogeneous scenarios, and with more other topologies, is listed in Appendix C. The smaller the transient iteration complexity is, the faster decentralized algorithms will converge.

Topology	Ring	Grid	Rand-Graph	Rand-Match	Static Exp	One-peer Exp
Per-iter Comm.	$\Omega(2)$	$\Omega(4)$	$\Omega(\frac{n}{2})$	$\Omega(1)$	$\Omega(\log_2(n))$	$\Omega(1)$
Trans. Iters.	$\Omega(n^7)$	$\Omega(n^5)$	$\Omega(n^3)$	_	$\Omega(n^3 \log_2^2(n))$	$\Omega(n^3 \log_2^2(n))$

The reduced communication in decentralized SGD comes with a cost: slower convergence. While it can asymptotically achieve the same convergence linear speedup as parallel SGD [30, 3, 25, 64], i.e., the training speed increases proportionally to the number of computing nodes (see the definition in Sec. 2), decentralized SGD requires more iterations to reach that stage due to the ineffectiveness to aggregate information using partial averaging. We refer those iterations before decentralized SGD reaches its linear speedup stage as **transient iterations** (see the definition in Sec. 2), which is an important metric to measure the influence of partial-averaging [48, 65] on convergence rate of decentralized SGD. The less effective the partial averaging is, the more transient iterations decentralized SGD needs to take. Fig. 1 illustrates the transient iterations of decentralized SGD for the logistic regression problem. It is observed that decentralized SGD can asymptotically converge as fast as parallel SGD, but it requires more iterations (i.e., transient iterations) to reach that stage.

Per-iteration communication and transient iterations in decentralized SGD are determined by the network topology (we also use graph interchangeably with topology). The maximum degree of the graph decides the communication cost while the connectivity influences the transient iteration complexity. Generally speaking, a sparsely-connected topology communicates cheaply but endows decentralized SGD with more transient iterations due to the less effective information aggregation. A skillful choice of network topology, which is critical to achieve balance between periteration communication and transient iteration complexity, is under-studied in literature.

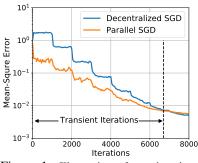


Figure 1: Illustration of transient iters. Experimental setting is in Appendix D.5.

This work studies exponential graphs which are empiri-

cally successful [3, 61, 27, 14, 67] but less theoretically understood in deep training. Exponential graphs have two variants. In a static exponential graph, each node communicates to $\lceil \log_2(n) \rceil$ neighbors (see Sec. 3 and Fig. 2). In one-peer exponential graph, however, each node cycles through all its neighbors, communicating, only, to a single neighbor per iteration (see Sec. 4 and Fig. 2). This paper will first clarify the connectivity and averaging effectiveness of these exponential graphs, and then apply them to decentralized momentum SGD to obtain the state-of-the-art balance between per-iteration communication and transient iteration complexity among all commonly-used topologies. Our main results (as well as our contributions) are:

- We prove that the spectral gap, which is used to measure the connectivity of the graph (see the definition in Sec. 2), of the static exponential graph is upper bounded by $O(1/\log_2(n))$. Before us, many literatures (e.g. [27]) claimed its upper bound to be O(1) incorrectly.
- Since one-peer exponential graphs are time-varying, it is difficult to derive their spectral gaps. However, we establish that any $\log_2(n)$ consecutive sequence of one-peer exponential graphs can together achieve *exact averaging* when n is a power of 2.
- With the above results, we establish that one-peer exponential graph, though much sparser than its static counterpart, surprisingly endows decentralized momentum SGD with the **same** convergence rate as static exponential graph in terms of the best-known bounds.
- We derive that exponential graphs achieve $\tilde{\Omega}(1)^2$ per-iteration communication and $\tilde{\Omega}(n^3)$ transient iterations, both of which are nearly the best among other known topologies, see Table 1. The one-peer exponential graph is particularly recommended for decentralized deep training.
- We conduct extensive industry-level experiments across different tasks and models with various decentralized methods, graphs, and network size to validate our theoretical results.

²Notation $\tilde{\Omega}(\cdot)$ hides all logarithm factors.

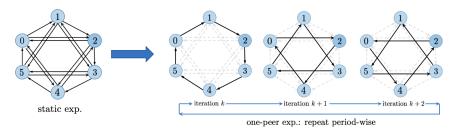


Figure 2: Illustration of the static and one-peer exponential graph.

2 Revisit Decentralized Momentum SGD and Related Works

This section reviews basic concepts and existing results on decentralized momentum SGD.

Problem. Suppose *n* computing nodes cooperate to solve the distributed optimization problem:

$$\min_{x \in \mathbb{R}^d} f(x) = \frac{1}{n} \sum_{i=1}^n f_i(x) \quad \text{where} \quad f_i(x) := \mathbb{E}_{\xi_i \sim D_i} F(x; \xi_i).$$
(1)

Function $f_i(x)$ is local to node *i*, and random variable ξ_i denotes the local data that follows distribution D_i . We do not assume each distribution D_i is the same across all nodes.

Network topology and weights. Decentralized methods are based on partial averaging within neighborhood that is defined by the network topology (see the figure 2 as an example of six nodes). We assume all computing nodes are connected by a (directed or undirected) network topology. We define w_{ij} , the weight to scale information flowing from node j to node i, as follows:

$$w_{ij} \begin{cases} > 0 & \text{if node } j \text{ is connected to } i, \text{ or } i = j; \\ = 0 & \text{otherwise.} \end{cases}$$
(2)

 $\mathcal{N}_i := \{j | w_{ij} > 0\}$ is defined as the set of neighbors of node *i* which also includes node *i* itself and the *weight matrix* $W := [w_{ij}]_{i,j=1}^n \in \mathbb{R}^{n \times n}$ are denoted as a matrix that stacks the weights of all nodes. This matrix *W* characterizes the sparsity and connectivity of the underlying network topology.

Decentralized momentum SGD (DmSGD). There are many variants of decentralized momentum SGD [3, 20, 32, 67]. This paper will focus on the one proposed by [64] (listed in Algorithm 1), which imposes an additional partialaveraging over the momentum to achieve further speed up. The topology is allowed to change with iterations. When $W^k \equiv W$, topology and weight matrix will remain static.

Assumptions. We introduce several standard assumptions to facilitate future analysis:

 $\label{eq:algorithm1} \hline \textbf{Algorithm1} \ \textbf{DmSGD} \\ \hline \hline \textbf{Initialize } \gamma, x_i^{(0)}; \text{ let } m_i^{(0)} = 0, \beta \in (0,1) \\ \hline \textbf{For } k = 0, 1, 2, ..., T - 1, \text{ every node } i \ \textbf{do} \\ \text{Sample weight matrix } W^{(k)}; \\ \text{Update gradient } g_i^{(k)} = \nabla F(x_i^{(k)}; \xi_i^{(k)}); \\ m_i^{(k+1)} = \sum_{j \in \mathcal{N}_i} w_{ij}^{(k)} (\beta m_j^{(k)} + g_j^{(k)}); \\ x_i^{(k+1)} = \sum_{j \in \mathcal{N}_i} w_{ij}^{(k)} (x_j^{(k)} - \gamma m_j^{(k)}); \\ \hline \end{array}$

A.1 [SMOOTHNESS] Each $f_i(x)$ is *L*-smooth, i.e., $\|\nabla f_i(x) - \nabla f_i(y)\| \le L \|x - y\|$ for any $x, y \in \mathbb{R}^d$.

A.2 [GRADIENT NOISE] The random sample $\xi_i^{(k)}$ is independent of each other for any k and i. We also assume $\mathbb{E}[\nabla F(x;\xi_i)] = \nabla f_i(x)$ and $\mathbb{E}\|\nabla F(x;\xi_i) - \nabla f_i(x)\|^2 \leq \sigma^2$.

A.3 [DATA HETEROGENEITY] It holds that $\frac{1}{n} \sum_{i=1}^{n} \|\nabla f_i(x) - \nabla f(x)\|^2 \le b^2$ for any $x \in \mathbb{R}^d$.

A.4 [WEIGHT MATRIX] The weight matrix $W^{(k)}$ is doubly-stochastic, i.e. $W^{(k)}\mathbb{1} = \mathbb{1}$ and $\mathbb{1}^T W^{(k)} = \mathbb{1}^T$. If $W^{(k)} \equiv W$, we assume $\rho(W) := \max_{\lambda_i(W) \neq 1} \{|\lambda_i(W)|\} \in (0, 1)$, where $\lambda_i(W)$ is the *i*-th eigenvalue of the matrix W.³

The quantity $1 - \rho$, which is also referred to as the spectral gap of the weight matrix W, measures how well the topology is connected [53]. In the large and sparse topology which is most valuable to deep training, it typically holds that $1 - \rho \rightarrow 0$.

³When there is no ambiguity, we simply use ρ instead of $\rho(W)$. Throughout the paper we do NOT use ρ as spectral radius. Instead, it is the second largest eigenvalue in magnitude. Note we cannot directly sort the eigenvalues since W is not necessarily symmetric and the eigenvalue can be a complex number.

Communication overhead. According to [5], global averaging across n nodes either incurs $\Omega(n)$ bandwidth cost via Parameter-Server, or $\Omega(n)$ latency via Ring-Allreduce. In either way, it takes $\Omega(n)$ per-iteration communication time, which is proportional to the network size n. As to decentralized methods, we will similarly assume the per-iteration communication time to be $\Omega(\text{maximum degree})$. **Convergence.** Under Assumptions A.1–A.4, DmSGD with static topology will converge at [64, 25]:

$$\frac{1}{T}\sum_{k=1}^{T} \mathbb{E} \|\nabla f(\bar{\mathbf{x}}^{(k)})\|^2 = O\left(\frac{\sigma^2}{\sqrt{nT}} + \frac{n\sigma^2}{T(1-\rho)} + \frac{nb^2}{T(1-\rho)^2}\right)$$
(3)

in which $\bar{x}^{(k)} = \frac{1}{n} \sum_{i=1}^{n} x_i^{(k)}$. It is worth noting that no analysis in literature, to our knowledge, exists for DmSGD over time-varying topologies with non-convex costs.

Linear speedup. When T is sufficiently large, the first term $1/\sqrt{nT}$ dominates (3). This also applies to parallel SGD. Decentralized and parall SGDs all require $T = \Omega(1/(n\epsilon^2))$ iterations to reach a desired accuracy ϵ , which is inversely proportional to n. Therefore, an algorithm is in its linear-speedup stage at T th iteration if, for this T, the term involving nT is dominating the rate.

Transient iterations. Transient iterations are referred to those iterations before an algorithm reaches linear-speedup stage, that is when T is relatively small so non-nT terms still dominate the rate (see illustration in Appendix C). To reach linear speedup, T has to satisfy (derivation in Appendix C)

Homogeneous data:
$$T = \Omega\left(\frac{n^3}{(1-\rho)^2}\right)$$
 Heterogeneous data: $T = \Omega\left(\frac{n^3}{(1-\rho)^4}\right)$ (4)

which corresponds to the transient iteration complexity in the homo/hetero-geneous data scenarios.

2.1 Related Works

Decentralized deep training. Decentralized optimization originates from the control and signal processing community. The first decentralized algorithms on general optimization problems include decentralized gradient descent [45], diffusion [11, 51] and dual averaging [18]. In the deep learning regime, decentralize SGD, which was established in [30] to achieve the same linear speedup as parallel SGD in convergence rate, has attracted a lot of attentions. Many efforts have been made to extend the algorithm to directed topologies [3, 42], time-varying topologies [25, 42], asynchronous settings [31], and data-heterogeneous scenarios [57, 62, 32, 67]. Techniques such as quantization/compression [2, 8, 26, 24, 58, 36], periodic updates [55, 25, 64], and lazy communication [37, 38, 13] were also integrated into decentralized SGD to further reduce communication overheads.

Topology influence. The influence of network topology on decentralized SGD was extensively studied in [25, 51, 66, 45, 42, 27]. All these works indicate that a well-connected topology will significantly accelerate decentralized SGD. Two directions have been explored to relieve the influence of network topology. One line of research proposes new algorithms that are less sensitive to topologies. For example, [66, 23, 65, 57, 1] removed data heterogeneity with bias-correction techniques in [68, 29, 62, 40, 69], and [14, 61, 7, 27] utilized periodic global averaging or multiple partial averaging steps. All these methods have improved topology dependence. The other line is to investigate topologies (such as ring, grid, torus, expander, etc.) on averaging effectiveness, which, however, are either communication-costly or averaging-ineffective compared to exponential graphs studied in this paper. [41, 6, 9, 10] studied random graphs (such as Erdos-Renyi random graph and random geometric graph) in which each edge is activated randomly. The randomness of the edge activation can cause a highly unbalanced degrees of each node in the graph, which may significantly affect the efficiency in per-iteration communication.

Algorithms with time-varying topologies. Many previous works have studied decentralized algorithms with time-varying topologies. [42] and [44] examined the convergence of decentralized (deterministic) gradient descent and gradient tracking under convex scenarios. [17, 52] investigated gradient tracking under non-convex scenarios, but it did not clarify the influence of the time-varying graphs on convergence rate. In the stochastic scenario, [25] illustrates how decentralized SGD is influenced by time-varying topologies in the non-convex scenario. However, its analysis cannot be directly extended to the decentralized momentum SGD studied in this work. Another related work is the **Matcha** method [60] based on disjoint matching decomposition sampling. While similar to Matcha, decentralized SGD over one-peer exponential graphs has several fundamental differences. First, one-peer exponential graph is directed while Matcha only supports *undirected* and *symmetric* matching decomposition. Second, the favorable periodic exact-average property of one-peer exponential graphs only holds when sampled *cyclicly*. However, Matcha only supports *independent* and *random* matching samples in analysis. For these reasons, Matcha cannot cover one-peer exponential graphs (especially when momentum is utilized in decentralized SGD).

Note. This paper considers deep training within **high-performance data-center clusters**, in which all GPUs are connected with high-bandwidth channels and the network topology can be fully controlled. It is **not** for the wireless network setting in which the topology cannot be changed freely.

3 Spectral Gap of Static Exponential Graph

As discussed above, the graph maximum degree decides the per-iteration communication cost while the spectral gap determines the transient iteration complexity (see (4)). It is critical to seek topologies that are both sparse and with large spectral gap $1 - \rho$ simultaneously. In this section, we will establish that the static exponential graph, which was first introduced in [3, 30], is one of such topologies.

In a static exponential graph, each node is assigned an index from 0 to n-1 and will communicate to neighbors that are $2^0, 2^1, \dots, 2^{\lfloor \log_2(n-1) \rfloor}$ hops away. The left plot in Fig. 2 illustrates a directed 6-node exponential network topology. With maximum degree $\lceil \log_2(n) \rceil$ neighbors, partial averaging over the static exponential graph will take $\Omega(\log_2(n))$ communication time per iteration. However, it remains unclear what the spectral gap is for this topology.

Weight matrix associated with static exponential graph is defined as follows:

$$w_{ij}^{\exp} = \begin{cases} \frac{1}{\lceil \log_2(n) \rceil + 1} & \text{if } \log_2(\text{mod}(j - i, n)) \text{ is an integer or } i = j \\ 0 & \text{otherwise.} \end{cases}$$
(5)

An example weight matrix associated with the static exponential graph in Fig. 2 is in Appendix A.1. The following proposition evaluates the spectral gap $1 - \rho$ for weight matrix in (5).

Proposition 1 (SPECTRAL GAP OF STATIC EXPO) The spectral gap of matrix (5), which can also be interpreted as the second largest magnitude of eigenvalues, satisfies (Proof is in Appendix A.2)

$$1 - \rho(W^{\exp}) \begin{cases} = \frac{2}{1 + \lceil \log_2(n) \rceil}, & \text{when } n \text{ is even number} \\ < \frac{2}{1 + \lceil \log_2(n) \rceil}, & \text{when } n \text{ is odd number} \end{cases}$$
(6)

In addition, we have $||W^{exp} - \frac{1}{n}\mathbb{1}\mathbb{1}^T||_2 = \rho(W^{exp}).$

Remark 1 For a general non-symmetric matrix W, it typically holds that $||W - \frac{1}{n}\mathbb{1}\mathbb{1}^T||_2 \neq \rho(W)$. Proposition 1 establishes $||W^{\exp} - \frac{1}{n}\mathbb{1}\mathbb{1}^T||_2 = \rho(W^{\exp})$ for exponential graph.

Remark 2 The hypercube graph is established in [59, Chapter 16] to have the spectral gap as $1 - \rho(W^{\text{HyperCube}}) = 2/(1 + \log_2(n))$. While such spectral gap is on the same order as the exponential graph, there are two fundamental differences between these two graphs: (a) the hypercube graph has to be undirected and the corresponding W is symmetric; (b) the number of vertices of hypercube must be a power of 2, i.e., $n = 2^{\tau}$ for some positive integer τ . In comparison, the exponential graph is more flexible in the size of the graph structure.

Remark 3 *Proposition 1 clarifies the spectral gap of the static exponential graph. Many literatures before this work (such as [27]) claimed the spectral gap to be O(1), which is not accurate.*

The theoretical analysis of Proposition 1 is non-trivial. To evaluate the spectral gap, for any network size n, we have to derive the analytical expression for each eigenvalue using Fourier transform and calculate the magnitudes. The most tricky part is to assert which eigenvalue expression attains the *second* largest value.

We now numerically validate the established spectral gap. In Fig. 3, we plotted the spectral gap of the static exponential graph with n ranging from 4 to 290. It is observed that the derived gap $\rho = 1 - 2/(1 + \lceil \log_2(n) \rceil)$ is very tight (see the black dashed line). In fact, it exactly matches the numerical spectral gap when n is even. Moreover, it is also observed the spectral gap of static exponential graph is much smaller than that of ring or grid.

Finally, we compare the spectral gap and maximum degree of the static exponential graph with all other common graphs in Appendix A.3. It is observed that static exponential graph, while with a sightly larger maximum degree, has a significantly smaller spectral gap than ring and grid.

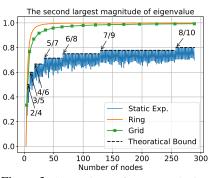


Figure 3: Spectral gap of some topologies.

4 One-Peer Exponential Graph Achieves Periodic Exact-Averaging

Static exponential graph incurs $\Omega(\log_2(n))$ communication overhead per iteration. To overcome this issue, [3] proposes to decompose the static exponential graph into a sequence of one-peer graphs, in which each node cycles through all its neighbors, communicating, only, to a single neighbor per iteration, see the right plot in Fig. 2. Apparently, each one-peer realization incurs $\Omega(1)$ communication cost, which matches with ring or grid. Since each realization is sparser than the static graph, one may expect DmSGD with one-peer exponential graphs are less effective in aggregating information. In the following, we will establish an interesting result: one-peer is very effective in averaging.

Time-varying weight matrix. We let $\tau = \lceil \log_2(n) \rceil$. The weight matrix at iteration k is

$$w_{ij}^{(k)} = \begin{cases} \frac{1}{2} & \text{if } \log_2(\text{mod}(j-i,n)) = \text{mod}(k,\tau) \\ \frac{1}{2} & \text{if } i = j \\ 0 & \text{otherwise.} \end{cases}$$
(7)

The weight matrix for each realization of the one-peer exponential graphs in Fig. 2 is in Appendix B.1. Since each node communicates to one single neighbor per iteration, the resulting weight matrix is very sparse, with only one non-zero element in the non-diagonal positions per row and column.

Periodic exact-averaging. The periodic exact-averaging property, which was observed by [3] without theoretical justifications, is fundamental to clarify the averaging effectiveness of one-peer exponential graphs. The following lemma proves that the property holds when n is a power of 2.

Lemma 1 (PERIODIC EXACT AVERAGING) Suppose $\tau = \log_2(n)$ is a positive integer. If $W^{(k)}$ is the weight matrix generated by (7) over the one-peer exponential graphs, it then holds that each $W^{(k)}$ is doubly-stochastic, i.e. $W^{(k)} \mathbb{1} = \mathbb{1}$ and $\mathbb{1}^T W^{(k)} = \mathbb{1}^T$. Furthermore, it holds that

$$W^{(k+\ell)}W^{(k+\ell-1)}\cdots W^{(k+1)}W^{(k)} = \frac{1}{n}\mathbb{1}\mathbb{1}^T$$
(8)

for any integer $k \ge 0$ and $\ell \ge \tau$. And equivalently, the consensus residue form holds that

$$\left(W^{(k+\ell)} - \frac{1}{n}\mathbb{1}\mathbb{1}^T\right)\left(W^{(k+\ell-1)} - \frac{1}{n}\mathbb{1}\mathbb{1}^T\right)\cdots\left(W^{(k)} - \frac{1}{n}\mathbb{1}\mathbb{1}^T\right) = 0$$
(9)

(Proof is in Appendix B.2).

Remark 4 The assumption that $\log_2(n)$ is a positive integer seems necessary. We numerically tested various one-peer exponential graphs with non-integer $\log_2(n)$. None of them is endowed with the periodic exact-average property.

Remark 5 When $\log_2(n)$ is a positive integer and each realization of the one-peer exponential graph is sampled without replacement, it is easy to verify that the periodic exact-averaging property still holds. However, if each realization is sampled with replacement, the periodic exact-averaging property generally does not hold unless all realizations are occasionally sampled without repeating.

Remark 6 It is worth noting that an one-peer variant of the hypercube graph is established to achieve exact averaging with $\tau = \log_n(n)$ steps [54]. Such one-peer hypercube is undirected and symmetric, which is different from the one-peer exponential graph which is directed and asymmetric.

We now numerically validate Lemma 1. To this end, we initialize a vector $x \in \mathbb{R}^d$ arbitrarily, and examine how $\|(\Pi_{\ell=0}^k W^{(\ell)} - \frac{1}{n} \mathbb{1}\mathbb{1}^T)x\|$ decreases with iteration k. The weight matrix $W^{(k)}$ is either static or samples from one-peer exponential graph or bipartite random match graph. In Fig. 4, it is observed that one-peer exponential graphs can achieve exact average after $\log_2(n)$ steps, which coincides with the results in Lemma 1. In contrast, the static exponential and bipartite random match graphs can only achieve the global average **asymptotically**. The justification for Remarks 4 and 5 is in Appendix B.3.

5 DmSGD with Exponential Graphs

With the derived property in Sec. 3 and 4, this section will examine the convergence of DmSGD with static and one-peer exponential graphs.

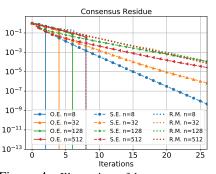


Figure 4: Illustration of how consensus residues decay with iterations for various graphs. O.E. and S.E. denote one-peer and static exponential graphs, and R.M. denotes bipartite random match graph.

DmSGD with static exponential graph. Based on Proposition 1, we can achieve the convergence rate and transient iterations, by following analysis in [64], of DmSGD with static exponential graph.

Corollary 1 Under Assumptions A.1–A.4, if
$$\gamma = \frac{\sqrt{n(1-\beta)^3}}{\sqrt{T}}$$
, DmSGD (Algorithm 1) will converge at

$$\frac{1}{T} \sum_{k=1}^{T} \mathbb{E} \|\nabla f(\bar{\mathbf{x}}^{(k)})\|^2 = O\left(\frac{\sigma^2}{\sqrt{(1-\beta)nT}} + \frac{n\log_2(n)(1-\beta)\sigma^2}{T} + \frac{n(1-\beta)b^2\log_2^2(n)}{T}\right)$$
(10)

Furthermore, the transient iteration complexity of DmSGD over static exponential graph is $O(n^3 \log_2^2(n))$ for data-homogeneous scenario and $O(n^3 \log_2^4(n))$ for data-heterogeneous scenario.

DmSGD with one-peer exponential graph. With each realization being sparser than its static counterpart, one-peer exponential graph is believed to converge slower. However, the periodic exact-averaging property can help DmSGD achieve the same convergence rate as its static counterpart. Note that DmSGD with one-peer exponential graph is an **one-loop** algorithm, see Algorithm 1. The DmSGD updates start immediately after sampling one weight matrix.

Theorem 1 We assume $\tau = \log_2(n)$ is a positive integer, and the time-varying weight matrix is generated by (7) over one-peer exponential graphs. Under Assumptions A.1–A.4 and $\gamma = \frac{\sqrt{n(1-\beta)^3}}{\sqrt{T}}$, DmSGD (Algorithm 1) will converge at (Proof is in Appendix D.1-D.3).

$$\frac{1}{T}\sum_{k=1}^{T} \mathbb{E} \|\nabla f(\bar{\mathbf{x}}^{(k)})\|^2 = O\left(\frac{\sigma^2}{\sqrt{(1-\beta)nT}} + \frac{n(1-\beta)\sigma^2\tau}{T} + \frac{n(1-\beta)b^2\tau^2}{T}\right).$$
(11)

Furthermore, the transient iteration complexity of DmSGD over one-peer exponential graph is $O(n^3 \log_2^2(n))$ for data-homogeneous scenario and $O(n^3 \log_2^4(n))$ for data-heterogeneous scenario.

Remark 7 Comparing (11) with (10), and noting that $\tau = \log_2(n)$, we conclude that **DmSGD** with one-peer graphs converge exactly as fast as with the static counterpart in terms of the established rate bounds. In addition, both graphs endow DmSGD with the same transient iteration complexity.

Remark 8 We can also achieve the convergence rate for decentralized SGD (i.e., DSGD without momentum acceleration) with one-peer exponential graph by setting $\beta = 0$. It is easy to verify that DSGD with one-peer graphs can also converge as fast as with the static exponential graph.

Remark 9 The convergence rate and transient iteration complexity of DSGD with general mixing matrices sampling strategy are also studied in [25]. However, the results in reference [25] does not cover the scenario with momentum acceleration. As we show in the proof details, it is highly non-trivial to handle momentum.

It is worth noting that the analysis for the above theorem is non-trivial. While it targets on the one-peer exponential graph, the analysis techniques can be extended to the general time-varying topologies. To our best knowledge, it establishes the first result for DSGD with momentum acceleration, over the time-varying topologies, and in the non-convex settings. Existing analysis either focuses on DSGD without momentum [25], or DmSGD with static topologies [64]. In addition, the last two terms in (11), actually, can be further tightened by the spectral gap of one-peer exponential graphs. Since the tightened terms are rather complicated, we leave them to the discussion in Appendix D.4.

State-of-the-art balance between communication and convergence. Table 1 (and tables in Appendix D.5) summarize the per-iteration communication time and transient iteration complexity for all commonly-used topologies. When *n* is sufficiently large, the term $\log_2(n)$ can be ignored. In this scenario, the exponential graphs (including both static and one-peer variants) achieve state-of-the-art $\tilde{\Omega}(1)$ per-iteration communication and $\tilde{\Omega}(n^3)$ transient iterations, in which $\tilde{\Omega}(\cdot)$ hides all logarithm factors. In Appendix D.5, we numerically validate that exponential graphs have smaller transient iteration complexity than ring or grid graph as predicted in Table 1. The comparison between exponential graph with random graphs [41, 6, 9, 10] (such as the Erdos-Renyi graph and geometric random graph) is discussed in Appendix A.3.3.

One-peer exponential graph is recommended for decentralized deep training. It is because onepeer exponential graph endows DmSGD with the same convergence rate as its static counterpart, but incurs strictly less communication overhead per iteration.

6 Experiments

This section will validate our theoretical results by extensive deep learning experiments. First, we evaluate how DmSGD with exponential graphs perform against other commonly-used graphs with varying network size. Second, we examine whether one-peer exponential graphs achieve the same convergence rate and accuracy as its static counterpart across different tasks, models, and algorithms.

Metrics. Training time and validation accuracy are two critical metrics to examine the effectiveness of a distributed training algorithm in deep learning. These two metrics are typically evaluated after the algorithm completes a fixed number of epochs (say, 90 epochs). Training time can reflect the communication efficiency while accuracy, though might not be precise, can roughly measure the convergence rate (or iteration complexity). These two metrics are used in most of our experiments.

6.1 Setup

We implement all decentralized algorithms with PyTorch [46] 1.8.0 using NCCL 2.8.3 (CUDA 10.1) as the communication backend. For parallel SGD, we used PyTorch's native Distributed Data Parallel (DDP) module. For the implementation of decentralized methods, we utilize **BlueFog** [63], which is a high-performance decentralized deep training framework, to facilitate the topology organization, weight matrix generation, and efficient partial averaging. We also follow DDP's design to enable computation and communication overlap. Each server contains 8 V100 GPUs in our cluster and is treated as one node. The inter-node network fabrics are 25 Gbps TCP as default, which is a common distributed training platform setting.

6.2 Exponential graphs enable efficient and high-quality training

In this subsection we evaluate how DmSGD with exponential graphs perform against other commonlyused topologies in the task of image classification.

Implementation. We conduct a series of image classification experiments with the ImageNet-1K [16], which consists of 1,281,167 training images and 50,000 validation images in 1000 classes. We train classification models with different topologies and numbers of nodes to verify our theoretical findings. The training protocol in [21] is used. In details, we train total 90 epochs. The learning rate is warmed up in the first 5 epochs and is decayed by a factor of 10 at 30, 60 and 80-th epoch. The momentum SGD optimizer is used with linear learning rate scaling by default. Experiments are trained in the mixed precision using Pytorch native amp module. We implement DmSGD with all graphs listed in Table 1. The details of each graph is described in Appendix E. For each graph, we test the training time and validation accuracy for DmSGD with GPU numbers ranging from 32 to 256.

Experiment results. The comparison between different graphs (with varying size) in top-1 validation accuracy and training time after 90 epochs is listed in Table 2. Major observations are:

Table 2: Comparison of top-1 validation accuracy(%) and training time (hours) with different topologies.

NODES	4(4x8 GPU	Js)	8(8x8 GPU	Js)	16(16x8 GP	US)	32(32x8 GP	US)
TOPOLOGY	ACC.	TIME	ACC.	TIME	ACC.	TIME	ACC.	TIME
Ring	76.13 ±0.023	11.6	76.07 ±0.013	6.5	76.08 ±0.026	3.3	75.58 ±0.021	1.8
Grid	76.08 ±0.007	11.6	76.35 ± 0.037	6.7	75.88 ± 0.011	3.4	75.76 ± 0.022	2.0
BI-RAND. MATCH.	75.96 ± 0.032	11.1	76.26 ± 0.027	5.7	76.07 ± 0.012	2.8	75.83 ± 0.029	1.5
RANDOM GRAPH	75.97 ± 0.028	11.5	76.01 ±0.033	7.1	76.18 ± 0.008	6.7	76.24 ± 0.018	4.7
STATIC EXP.	76.21 ±0.028	11.6	76.32 ± 0.037	6.9	76.30 ± 0.007	4.1	76.28 ± 0.020	2.5
ONE-PEER EXP.	76.28 ± 0.063	11.1	76.47 ±0.035	5.7	76.42 ± 0.030	2.8	76.30 ± 0.062	1.5

[1] All graphs (except the random graph) endows DmSGD with training time linear speedup. Among them, bipartite random matching and one-peer exponential graphs achieve the best linear speedup due to their efficient per-iteration communication. However, the accuracy of the matching graph cannot match one-peer exponential graph. The random graph fails to achieve linear speedup because of its extremely expensive communication overheads.

[2] In the 32×8 GPUs scenario, the training time to finish all 90 epochs can be sorted as follows: one-peer \approx Bi-RandMatch < Ring < Grid < static exponential < random graph, which coincides with the per-iteration communication time listed in Table 1.

[3] In the 32×8 GPUs scenario, the training accuracy achieved by each graph after 90 epochs is sorted as follows: random graph \approx static exponential \approx one-peer > Bi-RandMatch > Grid > Ring, which coincides with the transient iteration complexity listed in Table 1. Note that the random graph is rather dense (see the detail in Appendix A.3.1) so it has good accuracy but consumes significant wall-clock time in training.

With the second and third observations, we can find exponential graphs (especially the one-peer exponential graph) can enable both fast and high-quality training performance. We also examined the performance of exponential graphs when n is not a power of 2, see Appendix E.2.

6.3 One-peer exponential graph v.s. static exponential graph

In this subsection we will focus on the two exponential graphs studied in this paper. In particular, we will validate that one-peer exponential graph endows DmSGD with the same convergence rate as its static counterpart (i.e., the conclusion in Remark 7) across different tasks, models, and algorithms.

Comparison across models and algorithms. Now we compare one-peer and static exponential graphs with different neural network architectures and algorithms. The task is image classification and the setting is the same as in Sec. 6.2. We test both graphs for ResNet [22], MobileNetv2 [50] and EfficientNet [56], which are widely-used models in industry. In addition to the DmSGD algorithm (Algorithm 1) studied in this paper, we also examine how exponential graphs perform with other commonly-used decentralized momentum method: the vanilla DmSGD [3] which does not exchange momentum between neighbors, and QG-DmSGD [32] which adds a quasi-global momentum to relieve the influence of data heterogeneity. We do not examine DecentLaM [67] and D² [57] because both methods require *symmetric* weight matrix during the training process which exponential graphs cannot provide. We also list the performance of parallel SGD using global averaging as one baseline.

Table 3 lists the top-1 validation accuracy comparison across all models and algorithms. In all scenarios, it is observed that both graphs can lead to roughly the same accuracy across models and algorithms. The accuracy difference (DIFF) is marginal. We also depict the convergence curves in training loss and accuracy for DmSGD with both graphs in Fig. 5. It shows both

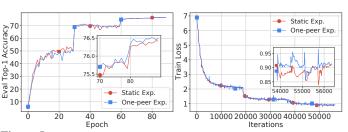


Figure 5: Convergence curves on the ImageNet (ResNet-50) in terms of training loss and validation top-1 accuracy . Network size is 8×8 GPUs.

curves evolve closely to each other, indicating that one-peer exponential graph enables DmSGD with the same convergence rate as its static counterpart. This is consistent with Theorem 1 and Remark 7. Since one-peer is more communication-efficient than static exponential graph (see Table 2), it is recommended to utilize one-peer exponential graph in decentralized deep training. In addition, we observe that decentralized methods, while utilizing partial-averaging during training process, has no

Table 3: Top-1 validation accuracy and wall-clock time(in hours) comparison with different models and algorithms on ImageNet dataset over static/one-peer exponential graphs (8x8 GPUs).

MODEL	ResNet-50		Mobile	MOBILENET-V2		EfficientNet	
TOPOLOGY	STATIC	ONE-PEER	STATIC	ONE-PEER	STATIC	ONE-PEER	
PARALLEL SGD	76.21 (7.0)	-	70.12 (5.8)	-	77.63 (9.0)	-	
VANILLA DMSGD	76.14 (6.6)	76.06 (5.5)	69.98 (5.6)	69.81 (4.6)	77.62 (8.4)	77.48 (6.9)	
DMSGD	76.50 (6.9)	76.52(5.7)	69.62 (5.7)	69.98 (4.8)	77.44 (8.7)	77.51 (7.1)	
QG-DмSGD	76.43 (6.6)	76.35(5.6)	69.83 (5.6)	69.81 (4.6)	77.60 (8.4)	77.72 (6.9)	

significant accuracy degradation compared parallel SGD. Decentralized SGD can even be superior sometimes.

Comparison across different tasks. We next compare the aforementioned algorithms with onepeer and static exponential graphs in another well-known task: **object detection**. We will test the following widely-used models: Faster-RCNN [49] and RetinaNet [34] on popular PASCAL VOC [19] and COCO [35] datasets. We adopt the MMDetection [12] framework as the building blocks and utilize ResNet-50 with FPN [33] as the backbone network. We choose mean Average Precision (mAP) as the evaluation metric for both datesets. We used 8 GPUs (which are connected by the static or dynamic exponential topology) and set the total batch size as 64 in all detection experiments.

Table 4 compares the performance of decentralized training across different object detection models and datasets. Similar to the above experiment, it is observed that both graphs enable decentralized algorithms with almost the same performance in each scenario. This again illustrates the value of one-peer exponential graph in deep learning tasks - it endows decentralized deep training with both fast training speed and satisfactory accuracy.

Table 4: Comparison of different methods and models on PASCAL VOC and COCO datasets.

DATASET	PASCAL VOC				CO	CO		
MODEL	Ret	INANET	Faste	er RCNN	Ret	INANET	Faste	ER RCNN
TOPOLOGY	STATIC	ONE-PEER	STATIC	ONE-PEER	STATIC	ONE-PEER	STATIC	ONE-PEER
PARALLEL SGD	79.0	-	80.3	-	36.2	-	37.2	-
VANILLA DMSGD	79.0	79.1	80.7	80.5	36.3	36.1	37.3	37.2
DMSGD	79.1	79.0	80.4	80.5	36.4	36.4	37.1	37.0
QG-DMSGD	79.2	79.1	80.8	80.4	36.3	36.2	37.2	37.1

7 Conclusion and Future Works

In this paper, we establish the spectral gap of static exponential graph and prove that any $\log_2(n)$ consecutive one-peer exponential graphs can together achieve exact averaging when n is a power of 2. With these results, we reveal that one-peer exponential graphs endow DmSGD with the same convergence rate as their static counterpart. We also establish that exponential graphs achieve nearly minimum per-iteration communication time and transient iteration complexity simultaneously when n is large. All conclusions are thoroughly examined with industrial-standard benchmarks. As the future work, we will investigate symmetric time-varying graphs that can perform as well as one-peer exponential graph. Symmetric graphs are critical for D² and DecentLaM algorithms.

Acknowledgements

The authors are grateful to Dr. Sai Praneeth Karimireddy from EPFL for the helpful discussions on the hypercube graph.

References

- [1] Sulaiman A Alghunaim and Kun Yuan. A unified and refined convergence analysis for non-convex decentralized learning. *arXiv preprint arXiv:2110.09993*, 2021.
- [2] Dan Alistarh, Demjan Grubic, Jerry Li, Ryota Tomioka, and Milan Vojnovic. Qsgd: Communicationefficient sgd via gradient quantization and encoding. In *Advances in Neural Information Processing Systems*, pages 1709–1720, 2017.

- [3] Mahmoud Assran, Nicolas Loizou, Nicolas Ballas, and Mike Rabbat. Stochastic gradient push for distributed deep learning. In *International Conference on Machine Learning (ICML)*, pages 344–353, 2019.
- [4] Aditya Balu, Zhanhong Jiang, Sin Yong Tan, Chinmay Hedge, Young M Lee, and Soumik Sarkar. Decentralized deep learning using momentum-accelerated consensus. arXiv preprint arXiv:2010.11166, 2020.
- [5] Tal Ben-Nun and Torsten Hoefler. Demystifying parallel and distributed deep learning: An in-depth concurrency analysis. *ACM Computing Surveys (CSUR)*, 52(4):1–43, 2019.
- [6] Itai Benjamini, Gady Kozma, and Nicholas Wormald. The mixing time of the giant component of a random graph. *Random Structures & Algorithms*, 45(3):383–407, 2014.
- [7] Albert S Berahas, Raghu Bollapragada, Nitish Shirish Keskar, and Ermin Wei. Balancing communication and computation in distributed optimization. *IEEE Transactions on Automatic Control*, 64(8):3141–3155, 2018.
- [8] Jeremy Bernstein, Jiawei Zhao, Kamyar Azizzadenesheli, and Anima Anandkumar. signsgd with majority vote is communication efficient and fault tolerant. *arXiv preprint arXiv:1810.05291*, 2018.
- [9] Andrew Beveridge and Jeanmarie Youngblood. The best mixing time for random walks on trees. *Graphs and Combinatorics*, 32(6):2211–2239, 2016.
- [10] Stephen P Boyd, Arpita Ghosh, Balaji Prabhakar, and Devavrat Shah. Mixing times for random walks on geometric random graphs. In ALENEX/ANALCO, pages 240–249, 2005.
- [11] Jianshu Chen and Ali H Sayed. Diffusion adaptation strategies for distributed optimization and learning over networks. *IEEE Transactions on Signal Processing*, 60(8):4289–4305, 2012.
- [12] Kai Chen, Jiaqi Wang, Jiangmiao Pang, Yuhang Cao, Yu Xiong, Xiaoxiao Li, Shuyang Sun, Wansen Feng, Ziwei Liu, Jiarui Xu, et al. Mmdetection: Open mmlab detection toolbox and benchmark. arXiv preprint arXiv:1906.07155, 2019.
- [13] Tianyi Chen, Georgios Giannakis, Tao Sun, and Wotao Yin. LAG: Lazily aggregated gradient for communication-efficient distributed learning. In Advances in Neural Information Processing Systems, pages 5050–5060, 2018.
- [14] Yiming Chen, Kun Yuan, Yingya Zhang, Pan Pan, Yinghui Xu, and Wotao Yin. Accelerating gossip SGD with periodic global averaging. In *International Conference on Machine Learning*, 2021.
- [15] Yat-Tin Chow, Wei Shi, Tianyu Wu, and Wotao Yin. Expander graph and communication-efficient decentralized optimization. In 2016 50th Asilomar Conference on Signals, Systems and Computers, pages 1715–1720. IEEE, 2016.
- [16] Jia Deng, Wei Dong, Richard Socher, Li-Jia Li, Kai Li, and Li Fei-Fei. Imagenet: A large-scale hierarchical image database. In *IEEE Conference on Computer Vision and Pattern Recognition (CVPR)*, pages 248–255. Ieee, 2009.
- [17] P. Di Lorenzo and G. Scutari. Next: In-network nonconvex optimization. *IEEE Transactions on Signal and Information Processing over Networks*, 2(2):120–136, 2016.
- [18] John C Duchi, Alekh Agarwal, and Martin J Wainwright. Dual averaging for distributed optimization: Convergence analysis and network scaling. *IEEE Transactions on Automatic control*, 57(3):592–606, 2011.
- [19] Mark Everingham, Luc Van Gool, Christopher KI Williams, John Winn, and Andrew Zisserman. The pascal visual object classes (voc) challenge. *International journal of computer vision*, 88(2):303–338, 2010.
- [20] Hongchang Gao and Heng Huang. Periodic stochastic gradient descent with momentum for decentralized training. *arXiv preprint arXiv:2008.10435*, 2020.
- [21] Priya Goyal, Piotr Dollár, Ross Girshick, Pieter Noordhuis, Lukasz Wesolowski, Aapo Kyrola, Andrew Tulloch, Yangqing Jia, and Kaiming He. Accurate, large minibatch sgd: Training imagenet in 1 hour. arXiv preprint arXiv:1706.02677, 2017.
- [22] Kaiming He, Xiangyu Zhang, Shaoqing Ren, and Jian Sun. Deep residual learning for image recognition. In *IEEE Conference on Computer Vision and Pattern Recognition (CVPR)*, pages 770–778, 2016.
- [23] Kun Huang and Shi Pu. Improving the transient times for distributed stochastic gradient methods. *arXiv* preprint arXiv:2105.04851, 2021.
- [24] Anastasia Koloskova, Tao Lin, Sebastian U Stich, and Martin Jaggi. Decentralized deep learning with arbitrary communication compression. In *International Conference on Learning Representations*, 2019.
- [25] Anastasia Koloskova, Nicolas Loizou, Sadra Boreiri, Martin Jaggi, and Sebastian U Stich. A unified theory of decentralized sgd with changing topology and local updates. In *International Conference on Machine Learning (ICML)*, pages 1–12, 2020.
- [26] Anastasia Koloskova, Sebastian Stich, and Martin Jaggi. Decentralized stochastic optimization and gossip algorithms with compressed communication. In *International Conference on Machine Learning*, pages 3478–3487, 2019.
- [27] Lingjing Kong, Tao Lin, Anastasia Koloskova, Martin Jaggi, and Sebastian U Stich. Consensus control for decentralized deep learning. In *International Conference on Machine Learning*, 2021.

- [28] Mu Li, David G Andersen, Jun Woo Park, Alexander J Smola, Amr Ahmed, Vanja Josifovski, James Long, Eugene J Shekita, and Bor-Yiing Su. Scaling distributed machine learning with the parameter server. In 11th {USENIX} Symposium on Operating Systems Design and Implementation ({OSDI} 14), pages 583–598, 2014.
- [29] Z. Li, W. Shi, and M. Yan. A decentralized proximal-gradient method with network independent step-sizes and separated convergence rates. *IEEE Transactions on Signal Processing*, July 2019. early acces. Also available on arXiv:1704.07807.
- [30] Xiangru Lian, Ce Zhang, Huan Zhang, Cho-Jui Hsieh, Wei Zhang, and Ji Liu. Can decentralized algorithms outperform centralized algorithms? A case study for decentralized parallel stochastic gradient descent. In Advances in Neural Information Processing Systems, pages 5330–5340, 2017.
- [31] Xiangru Lian, Wei Zhang, Ce Zhang, and Ji Liu. Asynchronous decentralized parallel stochastic gradient descent. In *International Conference on Machine Learning*, pages 3043–3052, 2018.
- [32] Tao Lin, Sai Praneeth Karimireddy, Sebastian U Stich, and Martin Jaggi. Quasi-global momentum: Accelerating decentralized deep learning on heterogeneous data. In *International Conference on Machine Learning*, 2021.
- [33] Tsung-Yi Lin, Piotr Dollár, Ross Girshick, Kaiming He, Bharath Hariharan, and Serge Belongie. Feature pyramid networks for object detection. In *Proceedings of the IEEE conference on computer vision and pattern recognition*, pages 2117–2125, 2017.
- [34] Tsung-Yi Lin, Priya Goyal, Ross Girshick, Kaiming He, and Piotr Dollár. Focal loss for dense object detection. In *Proceedings of the IEEE international conference on computer vision*, pages 2980–2988, 2017.
- [35] Tsung-Yi Lin, Michael Maire, Serge Belongie, James Hays, Pietro Perona, Deva Ramanan, Piotr Dollár, and C Lawrence Zitnick. Microsoft coco: Common objects in context. In *European conference on computer vision*, pages 740–755. Springer, 2014.
- [36] Xiaorui Liu, Yao Li, Rongrong Wang, Jiliang Tang, and Ming Yan. Linear convergent decentralized optimization with compression. *arXiv preprint arXiv:2007.00232*, 2020.
- [37] Yanli Liu, Yuejiao Sun, and Wotao Yin. Decentralized learning with lazy and approximate dual gradients. *IEEE Transactions on Signal Processing*, 69:1362–1377, 2021.
- [38] Yaohua Liu, Wei Xu, Gang Wu, Zhi Tian, and Qing Ling. Communication-censored admm for decentralized consensus optimization. *IEEE Transactions on Signal Processing*, 67(10):2565–2579, 2019.
- [39] Nicolas Loizou and Peter Richtárik. Momentum and stochastic momentum for stochastic gradient, newton, proximal point and subspace descent methods. *Computational Optimization and Applications*, 77(3):653– 710, 2020.
- [40] Songtao Lu and Chai Wah Wu. Decentralized stochastic non-convex optimization over weakly connected time-varying digraphs. In *ICASSP 2020-2020 IEEE International Conference on Acoustics, Speech and Signal Processing (ICASSP)*, pages 5770–5774. IEEE, 2020.
- [41] Asaf Nachmias and Yuval Peres. Critical random graphs: diameter and mixing time. *The Annals of Probability*, 36(4):1267–1286, 2008.
- [42] Angelia Nedić and Alex Olshevsky. Distributed optimization over time-varying directed graphs. *IEEE Transactions on Automatic Control*, 60(3):601–615, 2014.
- [43] Angelia Nedić, Alex Olshevsky, and Michael G Rabbat. Network topology and communicationcomputation tradeoffs in decentralized optimization. *Proceedings of the IEEE*, 106(5):953–976, 2018.
- [44] A. Nedic, A. Olshevsky, and W. Shi. Achieving geometric convergence for distributed optimization over time-varying graphs. *SIAM Journal on Optimization*, 27(4):2597–2633, 2017.
- [45] Angelia Nedic and Asuman Ozdaglar. Distributed subgradient methods for multi-agent optimization. *IEEE Transactions on Automatic Control*, 54(1):48–61, 2009.
- [46] Adam Paszke, Sam Gross, Francisco Massa, Adam Lerer, James Bradbury, Gregory Chanan, Trevor Killeen, Zeming Lin, Natalia Gimelshein, Luca Antiga, et al. Pytorch: An imperative style, high-performance deep learning library. In Advances in Neural Information Processing Systems (NeurIPS), pages 8024–8035, 2019.
- [47] Pitch Patarasuk and Xin Yuan. Bandwidth optimal all-reduce algorithms for clusters of workstations. *Journal of Parallel and Distributed Computing*, 69(2):117–124, 2009.
- [48] Shi Pu, Alex Olshevsky, and Ioannis Ch Paschalidis. A sharp estimate on the transient time of distributed stochastic gradient descent. *arXiv preprint arXiv:1906.02702*, 2019.
- [49] Shaoqing Ren, Kaiming He, Ross Girshick, and Jian Sun. Faster r-cnn: towards real-time object detection with region proposal networks. *IEEE transactions on pattern analysis and machine intelligence*, 39(6):1137– 1149, 2016.
- [50] Mark Sandler, Andrew Howard, Menglong Zhu, Andrey Zhmoginov, and Liang-Chieh Chen. Mobilenetv2: Inverted residuals and linear bottlenecks. In *Proceedings of the IEEE conference on computer vision and pattern recognition*, pages 4510–4520, 2018.
- [51] Ali H Sayed. Adaptive networks. *Proceedings of the IEEE*, 102(4):460–497, 2014.
- [52] Gesualdo Scutari and Ying Sun. Distributed nonconvex constrained optimization over time-varying digraphs. *Mathematical Programming*, 176(1):497–544, 2019.

- [53] E. Seneta. Non-negative matrices and markov chains (2nd ed.). 1981.
- [54] Guodong Shi, Bo Li, Mikael Johansson, and Karl Henrik Johansson. Finite-time convergent gossiping. IEEE/ACM Transactions on Networking, 24(5):2782–2794, 2015.
- [55] Sebastian Urban Stich. Local sgd converges fast and communicates little. In *International Conference on Learning Representations (ICLR)*, 2019.
- [56] Mingxing Tan and Quoc Le. Efficientnet: Rethinking model scaling for convolutional neural networks. In International Conference on Machine Learning, pages 6105–6114. PMLR, 2019.
- [57] Hanlin Tang, Xiangru Lian, Ming Yan, Ce Zhang, and Ji Liu. d²: Decentralized training over decentralized data. In *International Conference on Machine Learning*, pages 4848–4856, 2018.
- [58] Hanlin Tang, Chen Yu, Xiangru Lian, Tong Zhang, and Ji Liu. Doublesqueeze: Parallel stochastic gradient descent with double-pass error-compensated compression. In *International Conference on Machine Learning*, pages 6155–6165. PMLR, 2019.
- [59] Luca Trevisan. Lecture notes on graph partitioning, expanders and spectral methods. University of California, Berkeley, https://people. eecs. berkeley. edu/~luca/books/expanders-2016. pdf, 2017.
- [60] Jianyu Wang, Anit Kumar Sahu, Zhouyi Yang, Gauri Joshi, and Soummya Kar. MATCHA: Speeding up decentralized SGD via matching decomposition sampling. *arXiv preprint arXiv:1905.09435*, 2019.
- [61] Jianyu Wang, Vinayak Tantia, Nicolas Ballas, and Michael Rabbat. Slowmo: Improving communicationefficient distributed sgd with slow momentum. In *International Conference on Learning Representations*, 2019.
- [62] Ran Xin, Usman A Khan, and Soummya Kar. An improved convergence analysis for decentralized online stochastic non-convex optimization. arXiv preprint arXiv:2008.04195, 2020.
- [63] Bicheng Ying, Kun Yuan, Hanbin Hu, Yiming Chen, and Wotao Yin. Bluefog: Make decentralized algorithms practical for optimization and deep learning. to appear on arXiv, 2021. https://github. com/Bluefog-Lib/bluefog.
- [64] Hao Yu, Rong Jin, and Sen Yang. On the linear speedup analysis of communication efficient momentum sgd for distributed non-convex optimization. In *International Conference on Machine Learning*, pages 7184–7193. PMLR, 2019.
- [65] Kun Yuan and Sulaiman A Alghunaim. Removing data heterogeneity influence enhances network topology dependence of decentralized sgd. *arXiv preprint arXiv:2105.08023*, 2021.
- [66] Kun Yuan, Sulaiman A Alghunaim, Bicheng Ying, and Ali H Sayed. On the influence of bias-correction on distributed stochastic optimization. *IEEE Transactions on Signal Processing*, 2020.
- [67] Kun Yuan, Yiming Chen, Xinmeng Huang, Yingya Zhang, Pan Pan, Yinghui Xu, and Wotao Yin. Decent-LaM: Decentralized momentum SGD for large-batch deep training. arXiv preprint arXiv:2104.11981, 2021.
- [68] K. Yuan, B. Ying, X. Zhao, and A. H. Sayed. Exact dffusion for distributed optimization and learning Part I: Algorithm development. *IEEE Transactions on Signal Processing*, 67(3):708 – 723, 2019.
- [69] Jiaqi Zhang and Keyou You. Decentralized stochastic gradient tracking for non-convex empirical risk minimization. arXiv preprint arXiv:1909.02712, 2019.

A Static Exponential Graph

A.1 Weight matrix example

Fig. 6 illustrates the weight matrix W defined in (5) for the 6-node static exponential graph. The four nonzero entries in the first *column* of W correspond to the three outgoing neighbors of node 0 and the node itself; the four nonzero entries on the first *row* corrspond to the three incoming neighbors of node 0 and the node itself.

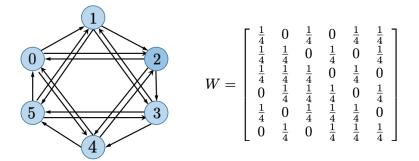


Figure 6: Illustration of the 6-node static exponential graph and its associated weight matrix.

A.2 Spectral gap of static exponential graph

Before we present the proof of the spectral gap of static, we first need to review the Discrete Fourier Transform (DFT) and its connection to circulant matrix, which plays the critical role in the proof. We let $\operatorname{Circ}(c_0, c_1, \ldots, c_{n-1})$ denote a circulant matrix, which has the form:

$$C = \operatorname{Circ}(c_0, c_1, \dots, c_{n-1}) \triangleq \begin{bmatrix} c_0 & c_{n-1} & c_{n-2} & \dots & c_1 \\ c_1 & c_0 & c_{n-1} & & c_2 \\ \vdots & c_1 & c_0 & \ddots & c_{n-2} \\ c_{n-1} & \ddots & \ddots & c_{n-1} \\ c_n & c_{n-1} & \dots & c_1 & c_0 \end{bmatrix}$$
(12)

and we call the circulant matrix C is generated by the vector $c = (c_0, c_1, c_2, \ldots, c_{n-1})$. With this notation, the circulant convolution can be equivalently re-written as the matrix-vector multiplication. Suppose we have two vectors $c \in \mathbb{C}^n$ and $v \in \mathbb{C}^n$:

$$c \otimes v = Cv \tag{13}$$

where \otimes means the *n*-point circular convolution and C is the circulant matrix generated by vector c.

Lemma 2 (Eigenvalue of circulant matrix) The eigenvalues of a circulant matrix $Circ(c_0, c_1, ..., c_{n-1})$ are given by

$$\lambda_i = c_0 + c_1 \omega^i + c_1 \omega^{2i} + \dots + c_{n-1} \omega^{(n-1)i}, \quad i = 0, 1, \dots, n-1$$
(14)

where ω_i is the *i*-th root of unity under *n*-order, *i.e.*, $\omega_i = \exp(2\pi j \frac{i}{n})$. (Note we use *j* for imaginary number instead of *i*.)

Proof. From the convolution theorem of Discrete Fourier Transform (DFT), we know that, for arbitrary *n*-dimension vector c and v, DFT of the *n*-circulant convolution of c and v equals to the element-wise multiplication of DFT of c and DFT of v:

$$\mathfrak{F}(c \otimes v) = \mathfrak{F}(c) \odot \mathfrak{F}(v) \quad \forall c, v \tag{15}$$

where \odot means the Hadamard product. Introduce the DFT Matrix:

$$\mathcal{F} \triangleq \begin{bmatrix} 1 & 1 & 1 & \dots & 1 \\ 1 & \omega^1 & \omega^2 & \omega^{n-1} \\ 1 & \omega^2 & \omega^4 & \omega^{2(n-1)} \\ \vdots & \vdots & \vdots & \ddots & \vdots \\ 1 & \omega^{n-1} & \dots & \omega^{(n-1)^2} \end{bmatrix}$$
(16)

It can be verified that

$$\operatorname{Diag}(\mathcal{F}c)\mathcal{F}v = (\mathcal{F}c) \odot (\mathcal{F}v) = \mathcal{F}(c \otimes v) = \mathcal{F}Cv = \frac{1}{n}\mathcal{F}C\mathcal{F}^{\dagger}\mathcal{F}v$$
(17)

where Diag(x) means the diagonal matrix built from vector x and \mathcal{F}^{\dagger} denotes the conjugate transpose of \mathcal{F} . In (17), we utilize the two identities that $x \odot y = \text{Diag}(x)y$ and $x \otimes y = Xy$, where X is the circulant matrix generated by x. Since (17) holds for any vector v, we must have

$$\left(\frac{1}{\sqrt{n}}\mathcal{F}\right)C\left(\frac{1}{\sqrt{n}}\mathcal{F}^{\dagger}\right) = \operatorname{Diag}(\mathcal{F}c)$$
(18)

Hence, any circulant matrix C can be diagonalized by DFT matrix \mathcal{F} and the corresponding eigenvalues are the DFT of the generating vector c. Expanding the expression for each element in $\mathcal{F}c$ will lead to (14) immediately.

With this powerful tool, we are ready to prove the spectral gap of exponential graph in Proposition 1. To make the proof easier to follow, we split the proof into two parts. The first part is for special $n = 2^{\tau}$ case. After that, we present the proof for arbitrary number n.

Proof of Proposition 1 (special $n = 2^{\tau}$ case). First, we note by definition the combination matrix W^{\exp} is a circulant matrix:

$$W^{\exp} = \operatorname{Circ}\left(\frac{1}{\tau+1}, \frac{1}{\tau+1}, \dots, 0, \frac{1}{\tau+1}, 0, \dots\right)$$
(19)

Resorting to lemma 2, we can immediate conclude that all eigenvalues of exponential graph have the following form:

$$\lambda_i = \frac{1}{\tau+1} + \frac{1}{\tau+1}\omega_i + \frac{1}{\tau+1}\omega_i^2 + \frac{1}{\tau+1}\omega_i^{2^2} + \dots + \frac{1}{\tau+1}\omega_i^{2^{\tau-1}}, \quad i = 0, 1, \dots, N-1$$
(20)

where $\omega_i = \exp\left(2\pi j \frac{i}{N}\right)$ is the *i*-th root of unity under *N*-order. The magnitude of each eigenvalue is:

$$|\lambda_i| = \sqrt{\left(\frac{1}{\tau+1} + \frac{1}{\tau+1}\sum_{n=0}^{\tau-1}\cos(\frac{2\pi i}{N}2^n)\right)^2 + \left(\frac{1}{\tau+1}\sum_{n=0}^{\tau-1}\sin(\frac{2\pi i}{N}2^n)\right)^2}$$
(21)

However, it is not obvious which eigenvalue has the second largest magnitude. It is easy to see that

$$\lambda_0 = \frac{1}{\tau+1} + \frac{1}{\tau+1} + \dots + \frac{1}{\tau+1} + \dots + \frac{1}{\tau+1} = 1$$
(22)

Recall that the eigenvalues of doubly stochastic matrix W must be equal to or smaller than 1, we know λ_0 is the largest eigenvalue in magnitude. Next, it is also not hard to check that

$$\lambda_{n/2} = \frac{1}{\tau+1} + \frac{1}{\tau+1}\omega_{n/2} + \ldots + \frac{1}{\tau+1}\omega_{n/2}^{2^{\tau-1}}$$
$$= \frac{1}{\tau+1} + \frac{1}{\tau+1}(-1) + \frac{1}{\tau+1}(-1)^2 \ldots + \frac{1}{\tau+1}(-1)^{2^{\tau-1}}$$
$$= \frac{\tau-1}{\tau+1}$$
(23)

where n/2 must be integer since $n = 2^{\tau}$. As long as we can show that there is no other eigenvalue λ_i lying between $\frac{\tau-1}{\tau+1}$ and 1, we can claim that $\frac{2}{\tau+1}$ is the spectral gap of exponential graph.

Consider two cases for the rest λ_i :

1. If *i* is an odd number, we know that :

$$\omega_i^{2^{\tau-1}} = \exp(2\pi j \frac{i2^{\tau-1}}{2^{\tau}}) = \exp(2\pi j \frac{i}{2}) = (-1)^i = -1 \tag{24}$$

Then applying the triangle inequality, we know that

$$|\lambda_i| = \underbrace{\left|\frac{1}{\tau+1}\omega_i + \frac{1}{\tau+1}\omega_i^2 + \frac{1}{\tau+1}\omega_i^{2^2} + \ldots + \frac{1}{\tau+1}\omega_i^{2^{\tau-2}}\right|}_{\tau-1 \text{ terms}} \le \frac{\tau-1}{\tau+1} \qquad (25)$$

Therefore, we conclude that the magnitude of any $|\lambda_i|$, where *i* is an odd number, must not lie between $\frac{\tau-1}{\tau+1}$ and 1.

2. If *i* is an even number and *i* is not zero. We can assume its prime factor decomposition has the following format:

$$i = 2^{t'} p_1^{t_1} p_2^{t_2} \cdots p_{\ell}^{t_{\ell}}$$
(26)

where p_{ℓ} is some prime number except 2 and t_{ℓ} is the corresponding order. Because we know i is strictly smaller than 2^{τ} and 2 is smallest prime number, we can claim that $t' \leq \tau - 1$. Since i is some even number larger than 0, we also know t' > 0. These two conditions implies that among the index set $\{0, 1, 2, \dots, \tau - 1\}$, we can always find a number τ' such that $\tau' + t' = \tau - 1$. We evaluate :

$$\omega_{i}^{2^{\tau'}} = \exp\left(2\pi j \frac{i2^{\tau'}}{2^{\tau}}\right)
= \exp\left(2\pi j \frac{2^{\tau'} 2^{t'} p_{1}^{t_{1}} p_{2}^{t_{2}} \cdots p_{\ell}^{t_{\ell}}}{2^{\tau}}\right)
= \exp\left(2\pi j \frac{p_{1}^{t_{1}} p_{2}^{t_{2}} \cdots p_{\ell}^{t_{\ell}}}{2}\right)
= -1$$
(27)

Again, using the triangle inequality, we also can conclude that the magnitude of any $|\lambda_i|$, where *i* is an even number, must not lie between $\frac{\tau-1}{\tau+1}$ and 1.

So combining above two cases, we complete the proof that there is no other eigenvalue having the magnitude that is larger than $(\tau - 1)/(\tau + 1)$ and smaller than 1.

Proof of Proposition 1 (the general cases). The first several steps are the same as we did in previous proof. Next, we just need to show that there is no eigenvalue lying between $\frac{\tau-1}{\tau+1}$ and 1.

Among in the index set $\{0, 1, 2, \dots, \tau - 1\}$, we select two numbers, denoting them as set S. Using the triangle inequality, we have

$$\begin{aligned} |\lambda_{i}| &\leq \frac{1}{\tau+1} \left| \sum_{t=0, t \notin S}^{\tau-1} w_{i}^{2^{t}} \right| + \frac{1}{\tau+1} \left| 1 + \sum_{t \in S} w_{i}^{2^{t}} \right| \\ &\leq \frac{\tau-2}{\tau+1} + \frac{1}{\tau+1} \left| 1 + \sum_{t \in S} w_{i}^{2^{t}} \right|, \quad \forall i \end{aligned}$$
(28)

As long as we show that for all feasible i but 0, there always exist a set S such that

$$\left|1 + \sum_{t \in S} w_i^{2^t}\right| \le 1 \tag{29}$$

we establish the upper bound for the second largest eigenvalue. The key to solve it is notice that, for $\alpha \in [0.25, 0.75]$, we have

$$|1 + e^{2\pi j\alpha} + e^{2\pi j2\alpha}| = |e^{2\pi j\alpha}(e^{-2\pi j\alpha} + 1 + e^{2\pi j\alpha})| = |1 + \cos(2\pi\alpha)| \le 1$$
(30)

Next, we discuss case-by-case:

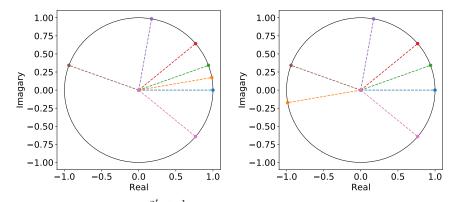


Figure 7: The position of each $\{\omega_i^{2^t}\}_{t=0}^{\tau-1}$ in the complex plane. The left figure shows the case that i = 1 and n = 36 and the right one shows the case that i = 19 and n = 36.

• If $\frac{3n}{4} \ge i \ge \frac{n}{4}$, we can simply choose $S = \{0, 1\}$. We know

$$\left|1 + w_i + w_i^2\right| = \left|1 + \exp(2\pi j \frac{i}{n}) + \exp(2\pi j \frac{2i}{n})\right| \le 1$$
(31)

- If $\frac{n}{4} > i > 1$. Because $2^{\tau} \ge n$, there exist a t satisfying $\frac{3n}{4} \ge i2^t \ge \frac{n}{4}$ and $t \le \tau 2$. Choosing $S = \{t, t+1\}$ yields the desired inequality as we have in (31): $\left|1 + \sum_{t \in S} w_i^{2^t}\right| \le 1$
- If $n-1 > i > \frac{3n}{4}$. Due the circular symmetry, we know that $w_i = w_{n-i}^*$, where we use x^* as the conjugate of complex number x. It implies

$$\begin{aligned} \left| 1 + w_i + w_i^2 \right| &= \left| 1 + w_{n-i}^* + (w_{n-i}^{n-2})^* \right| \\ &= \left| 1 + w_{n-i} + w_{n-i}^{n-2} \right| \end{aligned}$$
(32)

Notice n - i belongs to the range $(1, \frac{n}{4})$, we can immediate conclude that (32) is smaller than 1.

• If i = 1. We need to use a different argument to select the index set S since the t satisfying $\frac{3n}{4} \ge i2^t \ge \frac{n}{4}$ may equal $\tau - 1$. However, we still can select $S = \{\tau - 2, \tau - 1\}$:

$$\left|1 + \exp^{2\pi j \frac{2^{\tau-2}}{n}} + \exp^{2\pi j \frac{2^{\tau-1}}{n}}\right| = \left|\exp^{-2\pi j \frac{2^{\tau-2}}{n}} + 1 + \exp^{2\pi j \frac{2^{\tau-2}}{n}}\right|$$
$$= \left|1 + \cos\left(2\pi \frac{2^{\tau-2}}{n}\right)\right|$$
(33)

Since $2^{\tau} \ge n$, we know $\frac{2^{\tau-2}}{n} \ge \frac{1}{4}$. And we also know $\frac{2^{\tau-2}}{n} \le \frac{1}{2}$, otherwise it indicates that $2^{\tau-1} \ge n$, which contradicts the assumption that $\tau = \lceil \log_2(n) \rceil$. Hence, we can conclude that $\cos\left(2\pi \frac{2^{\tau-2}}{n}\right) \le 0$.

• If i = n - 1. Use the conjugate argument then apply the similar procedure as i = 1.

Above 5 cases cover all possible choices of *i* for eigenvalues(except 0). Hence, we conclude that for arbitrary *n*, the second largest magnitude of eigenvalue of exponential graph is bounded by $\frac{\tau-1}{\tau+1}$.

This bound is attained if n is an even number, $\lambda_{n/2}$ is that desired eigenvalue. Based on the numerical experiment, we know it if n is an odd number, this bound cannot be attained. Unfortunately, we neither have a closed form solution for the spectral gap nor know which eigenvalue will becomes the second largest magnitude of eigenvalue.

Lastly, we need to show that the ℓ_2 matrix norm $||W^{exp} - \frac{1}{n}\mathbb{1}\mathbb{1}^T||_2^2$ is the same value as spectral gap. To prove that, we resort to the Discrete Fourier Transform again

$$\|W^{\exp} - \frac{1}{n} \mathbb{1}\mathbb{1}^{T}\|_{2}^{2} \stackrel{(a)}{=} \operatorname{eig}_{1} \left((W^{\exp})^{T} W^{\exp} - \frac{1}{n} \mathbb{1}\mathbb{1}^{T} \right)$$

$$\stackrel{(b)}{=} \operatorname{eig}_{1} \left(\frac{1}{n^{2}} \mathcal{F} D^{\dagger} \mathcal{F}^{\dagger} \mathcal{F} D \mathcal{F}^{\dagger} - \frac{1}{n} \mathbb{1}\mathbb{1}^{T} \right)$$

$$\stackrel{(c)}{=} \operatorname{eig}_{1} \left(\frac{1}{n} \mathcal{F} \left(D^{\dagger} D - \operatorname{Diag}\{1, 0, 0, \cdots, 0\} \right) \mathcal{F}^{\dagger} \right)$$

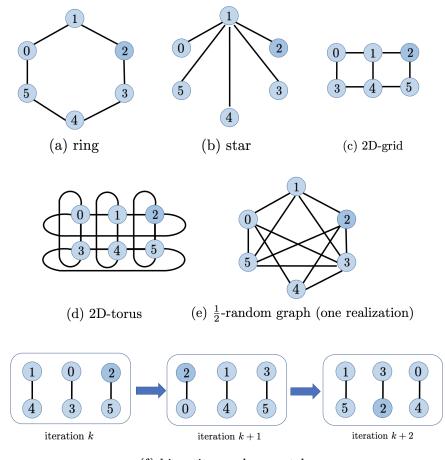
$$= \operatorname{eig}_{1} \left(\left(D^{\dagger} D - \operatorname{Diag}\{1, 0, 0, \cdots, 0\} \right) \right)$$

$$= \rho (W^{\exp})^{2}$$
(34)

where $\operatorname{eig}_1(\cdot)$ means the largest eigenvalue of matrix, step (a) is because $||X||_2^2 = ||X^TX||_2 = \operatorname{eig}_1(X^TX)$, step (b) applied the eigenvalue decomposition of W^{\exp} through the DFT, step (c) follows the fact that $\mathbb{1}$ is the first column of \mathcal{F} .

A.3 Comparing static exponential graph with commonly-used topologies

A.3.1 Details of each graph and the associated weight matrix



(f) bipartite random match

Figure 8: The shape of the 6-node topologies discussed in Sec. A.3.1.

• **Ring.** The ring topology is undirected, and is illustrated in Fig. 8(a). Its weight matrix is generated according to the Metropolis rule [43, Eq. (8)], which is symmetric.

- Star. The star topology is undirected, and is illustrated in Fig. 8(b). Its weight matrix is generated according to the Metropolis rule, which is symmetric. Note that DmSGD with star graph still conducts partial averaging per iteration. It is different from parallel SGD that utilizes parameter-server (which is also of the star shape) to conduct global averaging.
- **2D-grid.** The 2D-grid topology is undirected, and is illustrated in Fig. 8(c). Its weight matrix is generated according to the Metropolis rule, which is symmetric.
- **2D-torus.** The 2D-torus topology is undirected, and is illustrated in Fig. 8(d). Its weight matrix is generated according to the Metropolis rule, which is symmetric.
- $\frac{1}{2}$ -random graph. Consider a random *n*-node graph generated with each edge populating independently with probability $p = \frac{1}{2}$. Let $A \in \mathbb{R}^{n \times n}$ be the symmetric adjacency matrix of the graph, with $A_{ij} = 1$ if nodes *i* and *j* are connected, and 0 otherwise. We let $W = A/d_{\max}$ where $d_{\max} = \max_i \sum_j A_{ij}$. By union bound and Bernstein's inequality, one can easily derive d_{\max} concentrates around (n-1)/2 with probability 1. It is derived in [43, Proprosition 5] that the $\frac{1}{2}$ -random graph has $1 \rho = O(1)$. A realization of one $\frac{1}{2}$ -random graph is depicted in Fig. 8(e). It is observed that the random graph is rather dense.
- **Bipartite random match graph.** We assume *n* is even. Bipartite random match graph is undirected and time-varying. To generate such graph at iteration *k*, we first randomly permute the index (1, 2, ..., n) to $(\sigma^{(k)}(1), \sigma^{(k)}(2), ..., \sigma^{(k)}(n))$, where $\sigma^{(k)}(\cdot)$ denotes the permutation function at iteration *k*. Next we let node $\sigma^{(k)}(2j+1)$ be the neighbor of node $\sigma^{(k)}(2j)$ for each j = 0, ..., n/2 1. It is obvious that, at iteration *k*, each node only exchanges information with one neighbor. The spectral gap of the bipartite random match graph, to our knowledge, is unknown yet in literature. Fig. 8(f) illustrates a sequence of the bipartite random match graphs.

A.3.2 Comparison with commonly-used topologies

Table 5 summarizes the maximum degree and $1 - \rho$ for commonly-used graphs. The spectral gaps of ring, star, grid and torus are discussed in [43, Proprosition 5].

	$1-\rho$	Max-degree
ring	$O(\frac{1}{n^2})$	2
star	$O(\frac{1}{n^2})$	n-1
2D-grid	$O(\frac{1}{n\log_2(n)})$	4
2D-torus	$O(\frac{1}{n})$	4
$rac{1}{2}$ -random graph	O(1)	$\frac{n-1}{2}$
random match	N.A.	1
static exponential	$O(\frac{1}{\log_2(n)})$	$\log_2(n)$

Table 5: Comparison between commonly-used topologies in maximum degree and $1 - \rho$.

A.3.3 Comparison with random topologies

A random graph is achieved by starting with a set of n nodes and imposing successive edges between them randomly. Random graph is extensively studied in wireless networks. To show the comparison between the exponential graph and various random graphs studied in [41, 6, 9, 10], we first summarize the differences between scenarios in deep learning and in wireless network and control theory:

• **Topology size.** The GPUs utilized in deep learning are typically very expensive. A topology with tens or hundreds of GPUs is already regarded as a large network. This is different from wireless networks which may consist of thousands of (relatively cheap) sensors or mobile agents. The properties that are very likely to hold for large networks with thousands of nodes (e.g. the connectivity of the random graphs in [41, 6, 9, 10] with such a large size) may not valid for network with a small or moderate size.

	ER. Random	Geometric Random	Static Exp.	O.P. Exp
Per-iter. comm.	$\tilde{\Omega}(1)$ in expectation	$\tilde{\Omega}(1)$ in expectation	$ ilde{\Omega}(1)$	$\Omega(1)$
Transient iter.	$ ilde{\Omega}(n^3)$	$ ilde{\Omega}(n^5)$	$\tilde{\Omega}(n^3)$	$\tilde{\Omega}(n^3)$
Connectivity	Connected when <i>n</i> is sufficiently large	Connected when <i>n</i> is sufficiently large	Always Connected	Disconnected for some iter. [†]
Degree balance	Can be highly unbalanced	Can be highly unbalanced	Balanced	Balanced

Table 6: Comparison between exponential graph and the random graphs.

[†]While disconnected for some iteration, it is proved to work for DmSGD.

- **Topology control.** Decentralized deep learning is typically conducted in data-center GPU clusters. In these clusters, GPUs are connected with high-bandwidth channels (such as InfiniBand, the optical fiber, etc.), and they can be organized in any topology shape. However, the network connectivity in the wireless network is highly sensitive to the geographical location of the nodes, and the radius of their wireless signals. The topology cannot be controlled freely in the latter setting.
- **Balanced degree.** Since the topology is in full control for deep learning, the topology design is very important for communication efficiency. In deep learning, we prefer topologies in which all nodes have identical degrees (i.e., the number of neighbors) so that they can finish the communication almost at the same time without waiting for the slowest one. Static and one-peer exponential graphs studied in our paper are such topologies. However, for the random graph in references [41, 6, 9, 10], there always exists the possibility to generate a realization with highly unbalanced degrees, especially when the network size is not large.

References [41, 6, 9, 10] studied various random graphs. In this subsection, we will focus on the Erdos-Renyi graph G(n, p) with $p = (1 + c) \log(n)/n$ for some c > 0, and the 2-D geometric random graph G(n, r) with $r^2 = (1 + c) \log(n)/n$ for some c > 0. Both random graphs are widely used in wireless networks. Table 6 lists the comparison between exponential graph and the random graphs. In the table, it is observed that the E.-R. and geometric random graphs are either equivalent to, or worse than, exponential graphs in either per-iteration communication, or the transient iteration complexity. Moreover, note that the per-iteration communication cost for random graphs is calculated in expected degree for each node in the table, which will lead to an even slower per-iteration communication cost than exponential graphs. With the results listed in the above table as well as the other comparison described below, we still recommend using exponential graphs in deep learning.

B One-peer Exponential Graph

B.1 Weight matrix example

Fig. 9 illustrates the weight matrix W defined in (7) for the 6-node one-peer exponential graph.

B.2 Periodic exact averaging of one-peer exponential graph

We present and prove a lemma that is more general than Lemma 1 in the main body. Therefore, its proof also serves the proof of Lemma 1.

Lemma 3 (EXACT AVERAGING) Suppose $W^{(k)}$, $k \ge 0$, are the weight matrices defined in (7) over the one-peer exponential graph. It holds that each $W^{(k)}$ is doubly-stochastic, i.e., $W^{(k)} \mathbb{1} = \mathbb{1}$ and $\mathbb{1}^T W^{(k)} = \mathbb{1}^T$. Furthermore, if there exists an integer $\tau \ge 0$ such that $n = 2^{\tau}$, then it holds that

$$W^{(k_{\ell})} \cdots W^{(k_{2})} W^{(k_{1})} = \frac{1}{n} \mathbb{1} \mathbb{1}^{T}$$
(35)

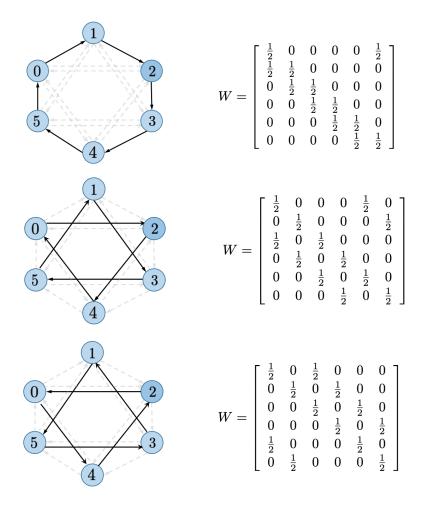


Figure 9: Illustration of the 6-node one-peer exponential graph and its associated weight matrix.

as long as $\{ mod(k_1, \tau), \dots, mod(k_\ell, \tau) \} = \{0, \dots, \tau - 1\}$. In particular, the weight matrices associated with one-peer exponential graph can help reach an exact consensus average after all τ different matrices are each applied at least once.

Proof. The double stochasticity of every $W^{(k)}$ follows directly from their definitions. It is left to establish (35).

Since $W^{(k_1)} = W^{(k_2)}$ as long as $mod(k_1, \tau) = mod(k_2, \tau)$, we can assume all $k_i \in \{0, \dots, \tau - 1\}$ without loss of generality.

Since the eigenvectors of all circulant matrices of the same size are the same set of Fourier modes, circulant matrices $W^{(k)}$ for all $k \ge 0$ are simultaneously diagonalizable and their multiplications are commutative, i.e., $W^{(k_1)}W^{(k_2)} = W^{(k_2)}W^{(k_1)}$ for any $k_1, k_2 \ge 0$. This property, together with the fact $\{k_1, \ldots, k_\ell\} = 0, \ldots, \tau - 1$ and the double stochasticity of every $W^{(k)}$, implies it suffices to show $W^{(0)}W^{(1)} \ldots W^{(\tau-1)} = \frac{1}{n}\mathbb{1}\mathbb{1}^T$ or, for the convenience of argument below,

$$(W^{(\tau-1)})^T \dots (W^{(1)})^T (W^{(0)})^T = \frac{1}{n} \mathbb{1} \mathbb{1}^T.$$
(36)

Consider $y = (W^{(\tau-1)})^T \dots (W^{(1)})^T (W^{(0)})^T x$. (We index the entries of x, y starting from 0, instead of 1, for we use a binary representation below.) Since all nodes are treated equally, it suffices to show $y_0 = \frac{1}{n}(x_0 + \dots + x_{n-1})$ since, through shifting the node indices, this equality implies $y_i = \frac{1}{n}(x_i + \dots + x_{n-1} + x_0 + \dots + x_{i-1}) = \frac{1}{n}(x_0 + \dots + x_{n-1})$ for $i = 1, 2, \dots, n-1$.

In a graph with $n = 2^{\tau}$ nodes, *index* the nodes by decimal numbers $0, \ldots, n-1$. Obtain their binary-form numbers:

decimal index | binary index

$$0 = 0 \dots 00b$$

$$1 = 0 \dots 01b$$

$$2 = 0 \dots 10b$$

$$\vdots$$

$$n - 2 = 1 \dots 10b$$

$$n - 1 = 1 \dots 11b.$$

There are τ bits in each binary number above, denoted by b; the *j*th bit, $j = 0, ..., \tau - 1$, from right to left is denoted by b_j . For the example of node 2, $b_0 = 0$, $b_1 = 1$, and then $b_j = 0$ for $j = 2, ..., \tau - 1$.

Pick any single $(W^{(k)})^T$ from $k = 0, ..., \tau - 1$. The results of applying $x' = (W^{(k)})^T x$ are

$$y_b = \frac{1}{2} (x_{\text{mod}(b,n)} + x_{\text{mod}(b+2^k,n)}), \quad \forall b = 0, \dots, n-1$$

In particular, $x' = \frac{1}{2} \sum_{b \in B} x_b$ for $B = \{b : b_j = 0 \ \forall j \neq k\} = \{0, 2^k\}$, that is, all bits of b are 0 except for the kth bit, which is either 0 or 1.

Now pick $k_1 \neq k_2 \in \{0, ..., \tau - 1\}$, then $x'' = (W^{(k_2)})^T (W^{(k_1)})^T x$ satisfies

$$\begin{aligned} x_b'' &= \frac{1}{2} (x_{\text{mod}(b,n)}' + x_{\text{mod}(b+2^{k_2},n)}') & \text{where } x' = (W^{(k_1)})^T x \\ &= \frac{1}{4} (x_{\text{mod}(b,n)} + x_{\text{mod}(b+2^{k_1},n)} + x_{\text{mod}(b+2^{k_2},n)} + x_{\text{mod}(b+2^{k_1}+2^{k_2},n)}), \quad \forall b = 0, \dots, n-1. \end{aligned}$$

In particular, $y_0 = \frac{1}{2} \sum_{b \in B} x_b$ for $B = \{b : b_j = 0 \ \forall j \neq k_1, k_2\}$, that is, all bits of b are 0 except for the k_1 th and k_2 th bits, which are either 0 or 1.

Using proof by induction, it is easy to show that $z = (W^{(k_\ell)})^T \dots (W^{(k_1)})^T x$ for distinct $k_\ell, \dots, k_1 \in \{0, \dots, \tau - 1\}$ satisfies

$$y_0 = \frac{1}{2^{\ell}} \sum_{b \in B} x_b, \quad B = \{b : b_j = 0, \forall j \notin \{k_1, \dots, k_{\ell}\}\}.$$

By taking $k_{\ell} = \tau - 1, \dots, k_2 = 1, k_1 = 0$ (where $\ell = \tau - 1$), we have proved (36) and the lemma.

Corollary 2 Under the same condition as stated in Lemma 3, it also holds that

$$\left(W^{(k_{\ell})} - \frac{1}{n}\mathbb{1}\mathbb{1}^{T}\right)\cdots\left(W^{(k_{2})} - \frac{1}{n}\mathbb{1}\mathbb{1}^{T}\right)\left(W^{(k_{1})} - \frac{1}{n}\mathbb{1}\mathbb{1}^{T}\right) = 0$$
(37)

as long as $\{ mod(k_1, \tau), \dots, mod(k_\ell, \tau) \} = \{ 0, \dots, \tau - 1 \}.$

Proof. Consider the production of two terms:

$$\left(W^{(k_{\ell})} - \frac{1}{n}\mathbb{1}\mathbb{1}^{T}\right)\left(W^{(k_{\ell-1})} - \frac{1}{n}\mathbb{1}\mathbb{1}^{T}\right) = W^{(k_{\ell})}W^{(k_{\ell-1})} - \frac{1}{n}\mathbb{1}\mathbb{1}^{T}$$
(38)

Here we utilize the doubly stochastic property of $W^{(k_{\ell})}$ that $W^{(k_{\ell})} \mathbb{1}\mathbb{1}^{T} = \mathbb{1}\mathbb{1}^{T}$. Repeating above process until all terms are merged, we

$$\begin{pmatrix} W^{(k_{\ell})} - \frac{1}{n} \mathbb{1} \mathbb{1}^{T} \end{pmatrix} \begin{pmatrix} W^{(k_{\ell-1})} - \frac{1}{n} \mathbb{1} \mathbb{1}^{T} \end{pmatrix} \cdots \begin{pmatrix} W^{(k_{1})} - \frac{1}{n} \mathbb{1} \mathbb{1}^{T} \end{pmatrix}$$

= $W^{(k_{\ell})} W^{(k_{\ell-1})} \cdots W^{(k_{2})} W^{(k_{1})} - \frac{1}{n} \mathbb{1} \mathbb{1}^{T}$ (39)

Last, referring Lemma 3, we conclude the l.h.s product in (37) is an all-zero matrix.

B.3 More about one-peer exponential graph

B.3.1 One-peer exponential graph with the size that is not power 2

Numerical validation. First, we numerically examine whether one-peer exponential graph can achieve periodic exact-averaging when the number of nodes is not the power of 2. To this end, we consider the same setting as in Fig. 4, and depict how the consensus residue $\|(\Pi_{\ell=0}^k W^{(\ell)} - \frac{1}{n}\mathbb{1}\mathbb{1}^T)x\|$ decreases as iteration increases in Fig. 10. It is observed that, when *n* is not a power of 2, one-peer exponential graphs can only achieve the asymptotic, not periodic, exact averaging.

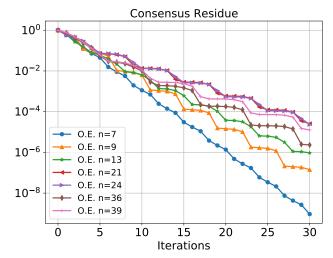


Figure 10: Illustration of how consensus residues decay with iterations for one-peer exponential graph with the size of nodes is not the power of 2.

A case study: One-peer exponential graph with 3 nodes. We provide an example to show that it is impossible to achieve the periodic exact averaging that when the size of nodes is 3. In this case, the period is $\lceil \log_2(3) \rceil = 2$. Due to the symmetry between the nodes, the product of two one-peer exponential graph weight matrices has the form

$$W^{(1)}W^{(0)} = \begin{bmatrix} 1-\beta & \beta \\ 1-\beta & \beta \\ \beta & 1-\beta \end{bmatrix} \begin{bmatrix} 1-\alpha & \alpha \\ \alpha & 1-\alpha \\ \alpha & 1-\alpha \end{bmatrix}$$
$$= \begin{bmatrix} 1-\alpha-\beta+2\alpha\beta & \beta-\alpha\beta & \alpha-\alpha\beta \\ \alpha-\alpha\beta & 1-\alpha-\beta+2\alpha\beta & \beta-\alpha\beta \\ \beta-\alpha\beta & \alpha-\alpha\beta & 1-\alpha-\beta+2\alpha\beta \end{bmatrix}$$
(40)

In order to achieve the exact averaging, the product has to be $\frac{1}{3}\mathbb{1}_3\mathbb{1}_3^T$. Under this requirement, it is easy to derive that

$$\alpha = \beta, \ \alpha^2 - \alpha + \frac{1}{3} = 0 \implies \alpha = \beta = \frac{1}{6}(3 \pm j\sqrt{3}) \tag{41}$$

However, it is meaningless to let the combination weights to be complex number since the domain of iterate $x_i^{(k)}$ is \mathbb{R}^d .

B.3.2 One-peer exponential graph with uniform sampling and random permutation

In the main body, we only consider the one-peer exponential graphs in the cyclic order. However, that is not the only choice of selecting one-peer exponential graphs. Other two popular strategies are random permutation and uniform sampling. It is easy to describe these two strategies by taking an example. Consider

$$\mathbb{W} \triangleq \{ W^{(0)}, W^{(1)}, \cdots, W^{(\tau-1)} \}.$$
(42)

Uniform sample strategy is at each iteration, one $W^{(t)}$ randomly selected with replacement. While random permutation is at each iteration, one $W^{(t)}$ randomly selected *without* replacement. After τ iterations, W will reset with τ element and repeat the sampling without replacement.

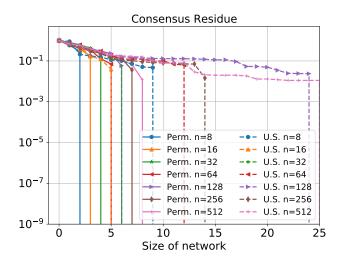


Figure 11: Illustration of how consensus residues decay with iterations for one-peer exponential graph. Perm. stands for random-permutation one-peer exponential graphs and U.S. stands for uniformed sampling one-peer exponential graphs.

With slightly modification of the proof in lemma 1, we also show that one-peer exponential graph with random permutation still has the exact averaging property. Meanwhile, one-peer exponential graph with uniform sample may no longer has this property within τ -iterations. With some none-zero probability, the realization of uniform sampling with τ times can be one permutation order. Obviously, in this realization, uniform sample will have exact convergence property. Under the rest realizations, it cannot since it may miss at least one element. However, with long enough time t, the realization of uniform sampling with t times will contain all possible elements in \mathbb{W} with probability one. These claims are validated in the Fig. 11.

C Deriving transient iteration complexity for DmSGD

We copy the convergence rate of DmSGD for non-convex costs in (3) as follows

$$\frac{1}{T}\sum_{k=1}^{T} \mathbb{E} \|\nabla f(\bar{\mathbf{x}}^{(k)})\|^2 = O\left(\frac{\sigma^2}{\sqrt{nT}} + \frac{n\sigma^2}{T(1-\rho)} + \frac{nb^2}{T(1-\rho)^2}\right)$$
(43)

in which $\bar{x}^{(k)} = \frac{1}{n} \sum_{i=1}^{n} x_i^{(k)}$, and the influence of momentum β is ignored. In the following, we will derive the transient iteration complexity of DmSGD for the data-homogeneous and data-heterogeneous scenarios, respectively.

• In the **data-homogeneous** scenario, it holds that $D_i = D_j$ for any *i* and *j*, and hence $\nabla f_i(x) = \nabla f_j(x)$. This implies that $b^2 = \frac{1}{n} \sum_{i=1}^n ||\nabla f_i(x) - \nabla f(x)||^2 = 0$. To reach the linear speedup stage, the iteration *T* has to be sufficiently large so that the *nT*-term dominates, i.e.,

$$\frac{\sigma^2}{\sqrt{nT}} \geq \frac{n\sigma^2}{T(1-\rho)}, \quad \text{which is equivalent to} \quad T \geq \frac{n^3}{(1-\rho)^2}$$

As a result, the transient iteration complexity of DmSGD is given by $\Omega(n^3/(1-\rho)^2)$.

In the data-heterogeneous scenario, it holds that b² ≠ 0. To reach the linear speedup stage, the iteration T has to be sufficiently large so that

$$\frac{\sigma^2}{\sqrt{nT}} \geq \frac{nb^2}{T(1-\rho)^2}, \quad \text{which is equivalent to} \quad T \geq \frac{n^3b^4}{(1-\rho)^4\sigma^4}$$

As a result, the transient iteration complexity of DmSGD is given by $\Omega(n^3/(1-\rho)^4)$ if the influences of b^4 and σ^4 are ignored.

With the above arguments, we achieve the transient iteration complexity in (4).

D Proof of Theorem 1

D.1 Notations and preliminaries

Notations. We first introduce necessary notations as follows.

- $\mathbf{x}^{(k)} = [(\mathbf{x}_{1}^{(k)})^{T}; (\mathbf{x}_{2}^{(k)})^{T}; \cdots; (\mathbf{x}_{n}^{(k)})^{T}] \in \mathbb{R}^{n \times d}$ • $\mathbf{m}^{(k)} = [(\mathbf{m}_{1}^{(k)})^{T}; (\mathbf{m}_{2}^{(k)})^{T}; \cdots; (\mathbf{m}_{n}^{(k)})^{T}] \in \mathbb{R}^{n \times d}$ • $\nabla F(\mathbf{x}^{(k)}; \boldsymbol{\xi}^{(k)}) = [\nabla F_{1}(\mathbf{x}_{1}^{(k)}; \boldsymbol{\xi}_{1}^{(k)})^{T}; \cdots; \nabla F_{n}(\mathbf{x}_{n}^{(k)}; \boldsymbol{\xi}_{n}^{(k)})^{T}] \in \mathbb{R}^{n \times d}$ • $\nabla f(\mathbf{x}^{(k)}) = [\nabla f_{1}(\mathbf{x}_{1}^{(k)})^{T}; \nabla f_{2}(\mathbf{x}_{2}^{(k)})^{T}; \cdots; \nabla f_{n}(\mathbf{x}_{n}^{(k)})^{T}] \in \mathbb{R}^{n \times d}$ • $\bar{\mathbf{x}}^{(k)} = \left(\frac{1}{n} \sum_{i=1}^{n} \mathbf{x}_{i}^{(k)}\right)^{T} \in \mathbb{R}^{d}$
- $\bar{\mathbf{m}}^{(k)} = \left(\frac{1}{n}\sum_{i=1}^{n} \boldsymbol{m}_{i}^{(k)}\right)^{T} \in \mathbb{R}^{d}$
- $W = [w_{ij}] \in \mathbb{R}^{n \times n}$.
- $\mathbb{1}_n = \operatorname{col}\{1, 1, \cdots, 1\} \in \mathbb{R}^n$
- Given two matrices x, y ∈ R^{n×d}, we define inner product ⟨x, y⟩ = tr(x^Ty), the Frobenius norm ||x||² = ⟨x, x⟩, and the ||x||₂ as x's matrix ℓ₂ norm.

From the above definitions, it is quick to check that $\bar{\mathbf{x}}^{(k)} = \frac{1}{n} \mathbb{1}^T \mathbf{x}^{(k)}$ and $\bar{\mathbf{m}}^{(k)} = \frac{1}{n} \mathbb{1}^T \mathbf{m}^{(k)}$. We adopt the convention ⁴ that

$$\bar{\mathbf{x}}^{(k)} - \mathbf{x}^{(k)} \triangleq \left[(\mathbf{x}_1^{(k)} - \frac{1}{n} \sum_{i=1}^n \mathbf{x}_i^{(k)})^T; (\mathbf{x}_2^{(k)} - \frac{1}{n} \sum_{i=1}^n \mathbf{x}_i^{(k)})^T; \cdots; (\mathbf{x}_n^{(k)} - \frac{1}{n} \sum_{i=1}^n \mathbf{x}_i^{(k)})^T \right] \in \mathbb{R}^{n \times d}$$
(44)

Same convention applies when $\bar{\mathbf{m}}^{(k)}$ adds or subtracts with the stacked variables like $\mathbf{x}^{(k)}$ and $\mathbf{m}^{(k)}$.

Algorithm reformulation. With the above notations, DmSGD (Algorithm 1) can be re-written as a more elegant vector-matrix form. For $k = 0, 1, \dots$, DmSGD with one-peer exponential graph will iterate as follows:

$$\mathbf{g}^{(k)} = \nabla F(\mathbf{x}^{(k)}; \boldsymbol{\xi}^{(k)}), \tag{45}$$

$$\mathbf{m}^{(k+1)} = W^{(k)}(\beta \mathbf{m}^{(k)} + \mathbf{g}^{(k)}), \tag{46}$$

$$\mathbf{x}^{(k+1)} = W^{(k)}(\mathbf{x}^{(k)} - \gamma \mathbf{m}^{(k)}), \tag{47}$$

where $\mathbf{m}^{(0)} = 0$, $\mathbf{x}^{(0)}$ can be set arbitrarily, and $W^{(k)}$ is the weight matrix associated with the one-peer exponential graph defined by (7). Note that the weight matrix sequence $\{W^{(k)}\}$ satisfies the periodic exact averaging property, see Lemma 1.

Smoothness. Since each $f_i(x)$ is assumed to be *L*-smooth in Assumption A.3, it holds that $f(x) = \frac{1}{n} \sum_{i=1}^{n} f_i(x)$ is also *L*-smooth. As a result, the following inequality holds for any $x, y \in \mathbb{R}^d$:

$$f(\boldsymbol{x}) - f(\boldsymbol{y}) - \frac{L}{2} \|\boldsymbol{x} - \boldsymbol{y}\|^2 \le \langle \nabla f(\boldsymbol{y}), \boldsymbol{x} - \boldsymbol{y} \rangle$$
(48)

Submultiplicativity of the Frobenius norm. Given matrices $W \in \mathbb{R}^{n \times n}$ and $\mathbf{y} \in \mathbb{R}^{n \times d}$, we have

$$\|W\mathbf{y}\| \le \|W\|_2 \|\mathbf{y}\|.$$
(49)

To verify it, by letting y_j be the *j*-th column of **y**, we have $||W\mathbf{y}||^2 = \sum_{j=1}^d ||Wy_j||_2^2 \le \sum_{j=1}^d ||W||_2^2 ||y_j||_2^2 = ||W||_2^2 ||\mathbf{y}||^2$.

⁴If you are familiar with the NumPy library, it is the array broadcasting concept [https://numpy.org/doc/stable/user/basics.broadcasting.html].

DmSGD: the averaged recursion. Multiplying $\frac{1}{n} \mathbb{1}_n^T$ to both sides of (46) and (47), we establish the averaged (or centralized) recursion:

$$\bar{\mathbf{m}}^{(k+1)} = \beta \bar{\mathbf{m}}^{(k)} + \bar{\mathbf{g}}^{(k)} \tag{50}$$

$$\bar{\mathbf{x}}^{(k+1)} = \bar{\mathbf{x}}^{(k)} - \gamma \bar{\mathbf{m}}^{(k)} \tag{51}$$

where $\bar{\mathbf{g}}^{(k)} \triangleq \frac{1}{n} \mathbb{1}_n^T \mathbf{g}^{(k)}$.

A critical auxiliary recursion. We also need to introduce a auxiliary sequence $\{\bar{z}^{(k)}\}\$, which is commonly used for the convergence analysis in momentum methods [64, 39, 4]:

$$\bar{\mathbf{z}}^{(k)} = \frac{1}{1-\beta} (\bar{\mathbf{x}}^{(k)} - \beta \bar{\mathbf{x}}^{(k-1)}), \ \bar{\mathbf{z}}^{(0)} = \frac{1}{\beta} \bar{\mathbf{x}}^{(0)}$$
(52)

It is easy to validate that [64, lemma 3]:

$$\bar{\mathbf{z}}^{(k+1)} - \bar{\mathbf{z}}^{(k)} = -\frac{\gamma}{1-\beta}\bar{\mathbf{g}}^{(k)}$$
(53)

When $\beta = 0$ and $\bar{\mathbf{z}}^{(0)} = \bar{\mathbf{x}}^{(0)}$, recursion (52) reduces to,

$$\bar{\mathbf{z}}^{(k)} = \bar{\mathbf{x}}^{(k)}, \quad \bar{\mathbf{x}}^{(k+1)} = \bar{\mathbf{x}}^{(k)} - \gamma \bar{\mathbf{g}}^{(k)}$$
(54)

Main idea to prove Theorem 1. Theorem 1 can be proved in two steps. First, we need to establish a decent lemma on how $f(\bar{\mathbf{z}}^{(k)})$ would evolve as iteration increases. Second, we will establish a consensus lemma showing that the consensus distance $\mathbb{E} \|\mathbf{x}^{(k)} - \bar{\mathbf{x}}^{(k)}\|^2$ would gradually decrease to zero. These two lemmas together will lead to the result in Theorem 1.

D.2 Descent lemma

Lemma 4 Suppose the learning rate satisfies the condition $\gamma \leq \frac{(1-\beta)^2}{2(1+\beta)L}$, the main recursion of (46)-(47) under the Assumption A.1 - A.4 has

$$\frac{1}{T+1} \sum_{k=1}^{T} \mathbb{E} \|\nabla f(\bar{\mathbf{x}}^{(k)})\|^2 \leq \frac{2(1-\beta)}{\gamma(T+1)} (\mathbb{E} f(\bar{\mathbf{z}}^{(0)}) - f^*) + \frac{\gamma L}{n(1-\beta)} \sigma^2 + \frac{\beta L \gamma}{n(1-\beta)^2} \sigma^2 + \frac{L^2}{T+1} \sum_{k=0}^{T} \mathbb{E} \|\bar{\mathbf{x}}^{(k)} - \mathbf{x}^{(k)}\|^2$$
(55)

where f^* is the minimum value of the problem (1); σ^2 and L are the constants defined in Assumptions.

Proof. Utilizing the *L*-smooth assumption of loss function f - Eq. (48), we have:

$$\mathbb{E} f(\bar{\mathbf{z}}^{(k+1)}) \leq \mathbb{E} f(\bar{\mathbf{z}}^{(k+1)}) + \mathbb{E} \langle \bar{\mathbf{z}}^{(k+1)} - \bar{\mathbf{z}}^{(k)}, \nabla f(\bar{\mathbf{z}}^{(k)}) \rangle + \frac{L}{2} \mathbb{E} \| \bar{\mathbf{z}}^{(k+1)} - \bar{\mathbf{z}}^{(k)} \|^{2}$$

$$\stackrel{(a)}{=} \mathbb{E} f(\bar{\mathbf{z}}^{(k)}) - \frac{\gamma}{1-\beta} \mathbb{E} \langle \bar{\mathbf{g}}^{(k)}, \nabla f(\bar{\mathbf{z}}^{(k)}) \rangle + \frac{\gamma^{2}L}{2(1-\beta)^{2}} \mathbb{E} \| \bar{\mathbf{g}}^{(k)} \|^{2}$$

$$\stackrel{(b)}{=} \mathbb{E} f(\bar{\mathbf{z}}^{(k)}) - \frac{\gamma}{1-\beta} \mathbb{E} \left\langle \frac{1}{n} \sum_{i=1}^{n} \nabla f_{i}(\mathbf{x}_{i}^{(k)}), \nabla f(\bar{\mathbf{z}}^{(k)}) \right\rangle + \frac{\gamma^{2}L}{2(1-\beta)^{2}} \mathbb{E} \| \bar{\mathbf{g}}^{(k)} \|^{2}$$
(56)

where step (a) expands $\bar{\mathbf{z}}^{(k+1)} - \bar{\mathbf{z}}^{(k)}$ according to (53) and step (b) utilizes the unbiased and independent assumption of gradient noise (Assumption A.2):

$$\mathbb{E} \langle \bar{\mathbf{g}}^{(k)}, \nabla f(\bar{\mathbf{z}}^{(k)}) \rangle^{T} = \mathbb{E} \left\langle \frac{1}{n} \sum_{i=1}^{n} \nabla F_{i}(\boldsymbol{x}_{i}^{(k)}; \boldsymbol{\xi}_{i}) - \frac{1}{n} \sum_{i=1}^{n} \nabla f_{i}(\boldsymbol{x}_{i}^{(k)}) + \frac{1}{n} \sum_{i=1}^{n} \nabla f_{i}(\boldsymbol{x}_{i}^{(k)}), \nabla f(\bar{\mathbf{z}}^{(k)}) \right\rangle$$
$$= \mathbb{E} \left\langle \frac{1}{n} \sum_{i=1}^{n} \nabla F_{i}(\boldsymbol{x}_{i}^{(k)}; \boldsymbol{\xi}_{i}) - \frac{1}{n} \sum_{i=1}^{n} \nabla f_{i}(\boldsymbol{x}_{i}^{(k)}), \nabla f(\bar{\mathbf{z}}^{(k)}) \right\rangle + \mathbb{E} \left\langle \frac{1}{n} \sum_{i=1}^{n} \nabla f_{i}(\boldsymbol{x}_{i}^{(k)}), \nabla f(\bar{\mathbf{z}}^{(k)}) \right\rangle$$
$$= \mathbb{E} \left\langle \frac{1}{n} \sum_{i=1}^{n} \nabla f_{i}(\boldsymbol{x}_{i}^{(k)}), \nabla f(\bar{\mathbf{z}}^{(k)}) \right\rangle$$
(57)

Next, we focus on bounding the middle term in (56). First, we expand it into:

$$-\mathbb{E}\left\langle \frac{1}{n} \sum_{i=1}^{n} \nabla f_{i}(\boldsymbol{x}_{i}^{(k)}), \nabla f(\bar{\mathbf{z}}^{(k)}) \right\rangle$$

$$= -\mathbb{E}\left(\frac{1}{n} \sum_{i=1}^{n} \nabla f_{i}(\boldsymbol{x}_{i}^{(k)}) \right)^{T} \left(\nabla f(\bar{\mathbf{z}}^{(k)}) - \nabla f(\bar{\mathbf{x}}^{(k)}) \right) - \mathbb{E}\left(\frac{1}{n} \sum_{i=1}^{n} \nabla f_{i}(\boldsymbol{x}_{i}^{(k)}) \right)^{T} \nabla f(\bar{\mathbf{x}}^{(k)})$$
(58)

To bound the first term in (58), we apply the Young's inequality $-a^Tb \leq \frac{1}{2\epsilon} ||a||^2 + \frac{\epsilon}{2} ||b||^2$:

$$-\left(\frac{1}{n}\sum_{i=1}^{n}\nabla f_{i}(\boldsymbol{x}_{i}^{(k)})\right)^{T}\left(\nabla f(\bar{\boldsymbol{z}}^{(k)}) - \nabla f(\bar{\boldsymbol{x}}^{(k)})\right)$$

$$\leq \frac{1}{2\epsilon} \|\frac{1}{n}\sum_{i=1}^{n}\nabla f_{i}(\boldsymbol{x}_{i}^{(k)})\|^{2} + \frac{\epsilon}{2}\|\nabla f(\bar{\boldsymbol{z}}^{(k)}) - \nabla f(\bar{\boldsymbol{x}}^{(k)})\|^{2}$$

$$\leq \frac{1}{2\epsilon} \|\frac{1}{n}\sum_{i=1}^{n}\nabla f_{i}(\boldsymbol{x}_{i}^{(k)})\|^{2} + \frac{\epsilon L^{2}}{2}\|\bar{\boldsymbol{z}}^{(k)} - \bar{\boldsymbol{x}}^{(k)}\|^{2}$$

$$= \frac{1}{2\epsilon} \|\frac{1}{n}\sum_{i=1}^{n}\nabla f_{i}(\boldsymbol{x}_{i}^{(k)})\|^{2} + \frac{\epsilon L^{2}\beta^{2}\gamma^{2}}{2(1-\beta)^{2}}\|\bar{\boldsymbol{m}}^{(k)}\|^{2}$$
(59)

where the last equality relied on the observation that

$$\bar{\mathbf{z}}^{(k)} - \bar{\mathbf{x}}^{(k)} = \frac{\beta}{1-\beta} [\bar{\mathbf{x}}^{(k)} - \bar{\mathbf{x}}^{(k-1)}] = -\frac{\beta\gamma}{1-\beta} \bar{\mathbf{m}}^{(k)}$$
(60)

If we choose $\epsilon = \frac{(1-\beta)^2}{\gamma\beta L}$, we obtain:

$$-\left(\frac{1}{n}\sum_{i=1}^{n}\nabla f_{i}(\boldsymbol{x}_{i}^{(k)})\right)^{T}(\nabla f(\bar{\mathbf{z}}^{(k)}) - \nabla f(\bar{\mathbf{x}}^{(k)})) \leq \frac{\beta L\gamma}{2(1-\beta)^{2}} \|\frac{1}{n}\sum_{i=1}^{n}\nabla f_{i}(\boldsymbol{x}_{i}^{(k)})\|^{2} + \frac{\beta L\gamma}{2} \|\bar{\mathbf{m}}^{(k)}\|^{2}$$
(61)

To bound the second term in (58), we use the identity that $a^T b = \frac{1}{2} \left(||a||^2 + ||b||^2 - ||a - b||^2 \right)$:

$$\left(\frac{1}{n}\sum_{i=1}^{n}\nabla f_{i}(\boldsymbol{x}_{i}^{(k)})\right)^{T}\nabla f(\bar{\mathbf{x}}^{(k)})$$

$$=\frac{1}{2}\left(\|\nabla f(\bar{\mathbf{x}}^{(k)})\|^{2} + \|\frac{1}{n}\sum_{i=1}^{n}\nabla f_{i}(\boldsymbol{x}_{i}^{(k)})\|^{2} - \|\nabla f(\bar{\mathbf{x}}^{(k)}) - \frac{1}{n}\sum_{i=1}^{n}f_{i}(\boldsymbol{x}_{i}^{(k)})\|^{2}\right)$$

$$\geq\frac{1}{2}\left(\|\nabla f(\bar{\mathbf{x}}^{(k)})\|^{2} + \|\frac{1}{n}\sum_{i=1}^{n}\nabla f_{i}(\boldsymbol{x}_{i}^{(k)})\|^{2} - \frac{L^{2}}{n}\sum_{i=1}^{n}\|\bar{\mathbf{x}}^{(k)} - \boldsymbol{x}_{i}^{(k)}\|^{2}\right)$$

$$=\frac{1}{2}\left(\|\nabla f(\bar{\mathbf{x}}^{(k)})\|^{2} + \|\frac{1}{n}\sum_{i=1}^{n}\nabla f_{i}(\boldsymbol{x}_{i}^{(k)})\|^{2} - L^{2}\|\bar{\mathbf{x}}^{(k)} - \mathbf{x}^{(k)}\|^{2}\right)$$
(62)

Noting (61) and (62) hold for all realization. Substituting them back to (58) and simplifying the terms, the middle term in (56) is bounded as follows

$$-\frac{\gamma}{1-\beta}\mathbb{E}\left(\frac{1}{n}\sum_{i=1}^{n}\nabla f_{i}(\boldsymbol{x}_{i}^{(k)})\right)^{T}(\nabla f(\bar{\mathbf{z}}^{(k)}))$$

$$\leq \frac{\gamma^{2}\beta L}{2(1-\beta)^{3}}\mathbb{E}\|\frac{1}{n}\sum_{i=1}^{n}\nabla f_{i}(\boldsymbol{x}_{i}^{(k)})\|^{2} + \frac{\beta L\gamma^{2}}{2(1-\beta)}\mathbb{E}\|\bar{\mathbf{m}}^{(k)}\|^{2} + \frac{L^{2}\gamma}{2(1-\beta)n}\sum_{i=1}^{n}\mathbb{E}\|\bar{\mathbf{x}}^{(k)} - \boldsymbol{x}_{i}^{(k)}\|^{2}$$

$$-\frac{\gamma}{2(1-\beta)}\mathbb{E}\|\nabla f(\bar{\mathbf{x}}^{(k)})\|^{2} - \frac{\gamma}{2(1-\beta)}\mathbb{E}\|\frac{1}{n}\sum_{i=1}^{n}\nabla f_{i}(\boldsymbol{x}_{i}^{(k)})\|^{2}$$

$$= \frac{\beta L\gamma^{2}}{2(1-\beta)}\mathbb{E}\|\bar{\mathbf{m}}^{(k)}\|^{2} + \frac{L^{2}\gamma}{2(1-\beta)}\mathbb{E}\|\bar{\mathbf{x}}^{(k)} - \mathbf{x}^{(k)}\|^{2}$$

$$-\frac{\gamma}{2(1-\beta)}\mathbb{E}\|\nabla f(\bar{\mathbf{x}}^{(k)})\|^{2} - \frac{\gamma}{2(1-\beta)}\left(1 - \frac{\gamma\beta L}{(1-\beta)^{2}}\right)\mathbb{E}\|\frac{1}{n}\sum_{i=1}^{n}\nabla f_{i}(\boldsymbol{x}_{i}^{(k)})\|^{2}$$
(63)

The third term in the main recursion (56) can be bounded as similar as we did in (57):

$$\mathbb{E} \|\bar{\mathbf{g}}^{(k)}\|^{2} = \mathbb{E} \left\| \frac{1}{n} \sum_{i=1}^{n} \nabla f_{i}(\boldsymbol{x}_{i}^{(k)}) + \frac{1}{n} \sum_{i=1}^{n} \nabla F_{i}(\boldsymbol{x}_{i}^{(k)}; \boldsymbol{\xi}_{i}) - \frac{1}{n} \sum_{i=1}^{n} \nabla f_{i}(\boldsymbol{x}_{i}^{(k)}) \right\|^{2} \\ \stackrel{(a)}{=} \mathbb{E} \left\| \frac{1}{n} \sum_{i=1}^{n} \nabla f_{i}(\boldsymbol{x}_{i}^{(k)}) \right\|^{2} + \mathbb{E} \left\| \frac{1}{n} \sum_{i=1}^{n} \nabla F_{i}(\boldsymbol{x}_{i}^{(k)}; \boldsymbol{\xi}_{i}) - \frac{1}{n} \sum_{i=1}^{n} \nabla f_{i}(\boldsymbol{x}_{i}^{(k)}) \right\|^{2} \\ \stackrel{(b)}{=} \mathbb{E} \left\| \frac{1}{n} \sum_{i=1}^{n} \nabla f_{i}(\boldsymbol{x}_{i}^{(k)}) \right\|^{2} + \frac{1}{n^{2}} \sum_{i=1}^{n} \mathbb{E} \left\| \nabla F_{i}(\boldsymbol{x}_{i}^{(k)}; \boldsymbol{\xi}_{i}) - \nabla f_{i}(\boldsymbol{x}_{i}^{(k)}) \right\|^{2} \\ \leq \mathbb{E} \left\| \frac{1}{n} \sum_{i=1}^{n} \nabla f_{i}(\boldsymbol{x}_{i}^{(k)}) \right\|^{2} + \frac{1}{n} \sigma^{2}$$

$$(64)$$

where the step (a) that separates the norm square term into the sum of two terms is thanks to the independent assumption of gradient noise over the past data; the step (b) is one of the key step that relied on the independent assumption of gradient noise across the agents. Substituting (63) and (64) back to main recursion (56) and re-organize the terms, we establish

$$\begin{aligned} \frac{\gamma}{2(1-\beta)} \mathbb{E} \left\| \nabla f(\bar{\mathbf{x}}^{(k)}) \right\|^2 &\leq \mathbb{E} f(\bar{\mathbf{z}}^{(k)}) - \mathbb{E} f(\bar{\mathbf{z}}^{(k+1)}) + \frac{\gamma^2 L}{2(1-\beta)^2} \mathbb{E} \left\| \frac{1}{n} \sum_{i=1}^n \nabla f_i(\boldsymbol{x}_i^{(k)}) \right\|^2 \\ &+ \frac{\beta L \gamma^2}{2(1-\beta)} \mathbb{E} \left\| \bar{\mathbf{m}}^{(k)} \right\|^2 + \frac{L^2 \gamma}{2(1-\beta)} \mathbb{E} \left\| \bar{\mathbf{x}}^{(k)} - \mathbf{x}^{(k)} \right\|^2 \\ &- \frac{\gamma}{2(1-\beta)} \left(1 - \frac{\gamma \beta L}{(1-\beta)^2} \right) \mathbb{E} \left\| \frac{1}{n} \sum_{i=1}^n \nabla f_i(\boldsymbol{x}_i^{(k)}) \right\|^2 + \frac{\gamma^2 L}{2(1-\beta)^2 n} \sigma^2 \end{aligned}$$
(65)

Next step is to expand the momentum term $\mathbb{E} \|\bar{\mathbf{m}}^{(k)}\|^2$ back to the first iteration:

$$\bar{\mathbf{m}}^{(k)} = \sum_{t=0}^{k-1} \beta^{k-1-t} \bar{\mathbf{g}}^{(t)}$$
(66)

Taking the expectation and norm square on both sides, we have

$$\mathbb{E} \| \bar{\mathbf{m}}^{(k)} \|^{2} \stackrel{(a)}{\leq} \mathbb{E} \left\| \frac{s_{k}}{s_{k}} \sum_{t=0}^{k-1} \beta^{k-1-t} \bar{\mathbf{g}}^{(t)} \right\|^{2} \\ \stackrel{(b)}{\leq} s_{k} \sum_{t=0}^{k-1} \beta^{k-1-t} \mathbb{E} \left\| \bar{\mathbf{g}}^{(t)} \right\|^{2} \\ \stackrel{(c)}{\leq} s_{k} \sum_{t=0}^{k-1} \beta^{k-1-t} \mathbb{E} \left\| \frac{1}{n} \sum_{i=1}^{n} \nabla f_{i}(\boldsymbol{x}_{i}^{(t)}) \right\|^{2} + \frac{s_{k}^{2}}{n} \sigma^{2}$$
(67)

where in step (a), we define $s_k \triangleq \sum_{t=0}^{k-1} \beta^{k-1-t}$ as the sum of weights; we applied the Jensen's inequality in the step (b); step (c) used the conclusion from (64). Note the sum of weight s_k is bounded by constant:

$$s_k = \frac{1 - \beta^k}{1 - \beta} \le \frac{1}{1 - \beta} \tag{68}$$

Plug it back to (65), we have

$$\begin{aligned} \frac{\gamma}{2(1-\beta)} \mathbb{E} \|\nabla f(\bar{\mathbf{x}}^{(k)})\|^2 &\leq \mathbb{E} f(\bar{\mathbf{z}}^{(k)}) - \mathbb{E} f(\bar{\mathbf{z}}^{(k+1)}) + \frac{\gamma^2 L}{2n(1-\beta)^2} \sigma^2 + \frac{s_k^2 \beta L \gamma^2}{2n(1-\beta)} \sigma^2 \\ &+ \frac{s_k \beta L \gamma^2}{2(1-\beta)} \sum_{t=0}^{k-1} \beta^{k-1-t} \mathbb{E} \left\| \frac{1}{n} \sum_{i=1}^n \nabla f_i(\mathbf{x}_i^{(t)}) \right\|^2 \\ &+ \frac{L^2 \gamma}{2(1-\beta)} \mathbb{E} \| \bar{\mathbf{x}}^{(k)} - \mathbf{x}^{(k)} \|^2 \\ &- \frac{\gamma}{2(1-\beta)} \left(1 - \frac{\gamma L}{1-\beta} - \frac{\gamma \beta L}{(1-\beta)^2} \right) \mathbb{E} \| \frac{1}{n} \sum_{i=1}^n \nabla f_i(\mathbf{x}_i^{(k)}) \|^2 \end{aligned}$$
(69)

Taking the average of (69) from time k = 0 to k = T, we have

$$\frac{\gamma}{2(T+1)(1-\beta)} \sum_{k=0}^{T} \mathbb{E} \|\nabla f(\bar{\mathbf{x}}^{(k)})\|^{2} \\
\leq \frac{1}{T+1} (\mathbb{E} f(\bar{\mathbf{z}}^{(0)}) - \mathbb{E} f(\bar{\mathbf{z}}^{(T+1)})) + \frac{\gamma^{2}L}{2n(1-\beta)^{2}} \sigma^{2} + \frac{\beta L \gamma^{2}}{2n(1-\beta)^{3}} \sigma^{2} \\
+ \frac{1}{T+1} \sum_{k=0}^{T} \frac{s_{k}\beta L \gamma^{2}}{2(1-\beta)} \sum_{t=0}^{k-1} \beta^{k-1-t} \mathbb{E} \left\| \frac{1}{n} \sum_{i=1}^{n} \nabla f_{i}(\boldsymbol{x}_{i}^{(t)}) \right\|^{2} \\
+ \frac{L^{2}\gamma}{2(1-\beta)} \frac{1}{T+1} \sum_{k=0}^{T} \mathbb{E} \|\bar{\mathbf{x}}^{(k)} - \mathbf{x}^{(k)}\|^{2} \\
- \frac{\gamma}{2(1-\beta)} \left(1 - \frac{\gamma L}{1-\beta} - \frac{\gamma \beta L}{(1-\beta)^{2}} \right) \frac{1}{T+1} \sum_{k=0}^{T} \mathbb{E} \| \frac{1}{n} \sum_{i=1}^{n} \nabla f_{i}(\boldsymbol{x}_{i}^{(k)}) \|^{2}$$
(70)

Focus on the term in the second line of r.h.s of (70):

$$\frac{1}{T+1} \sum_{k=0}^{T} \frac{s_k \beta L \gamma^2}{2(1-\beta)} \sum_{t=0}^{k-1} \beta^{k-1-t} \mathbb{E} \left\| \frac{1}{n} \sum_{i=1}^{n} \nabla f_i(\boldsymbol{x}_i^{(t)}) \right\|^2
\stackrel{(a)}{\leq} \frac{\beta L \gamma^2}{2(1-\beta)^2} \frac{1}{T+1} \sum_{k=0}^{T} \sum_{t=0}^{k-1} \beta^{k-1-t} \mathbb{E} \left\| \frac{1}{n} \sum_{i=1}^{n} \nabla f_i(\boldsymbol{x}_i^{(t)}) \right\|^2
\stackrel{(b)}{=} \frac{\beta L \gamma^2}{2(1-\beta)^2} \frac{1}{T+1} \sum_{t=0}^{T-1} \sum_{k=t+1}^{T} \beta^{k-1-t} \mathbb{E} \left\| \frac{1}{n} \sum_{i=1}^{n} \nabla f_i(\boldsymbol{x}_i^{(t)}) \right\|^2
\stackrel{(c)}{\leq} \frac{\beta L \gamma^2}{2(1-\beta)^3} \frac{1}{T+1} \sum_{k=0}^{T} \mathbb{E} \left\| \frac{1}{n} \sum_{i=1}^{n} \nabla f_i(\boldsymbol{x}_i^{(k)}) \right\|^2$$
(71)

where step (a) uses the upper bound of s_k in (68); step (b) switches the order of two summations; step (c), again, uses the upper bound of s_k and re-align the index of summation due to non-negativity of each term. Hence, we establish

$$\frac{\gamma}{2(T+1)(1-\beta)} \sum_{k=1}^{T} \mathbb{E} \|\nabla f(\bar{\mathbf{x}}^{(k)})\|^{2}$$

$$\leq \frac{1}{T+1} \left(\mathbb{E} f(\bar{\mathbf{z}}^{(0)}) - \mathbb{E} f(\bar{\mathbf{z}}^{(T+1)}) \right) + \frac{\gamma^{2}L}{2n(1-\beta)^{2}} \sigma^{2} + \frac{\beta L \gamma^{2}}{2n(1-\beta)^{3}} \sigma^{2}$$

$$+ \frac{L^{2}\gamma}{2(1-\beta)} \frac{1}{T+1} \sum_{k=0}^{T} \mathbb{E} \|\bar{\mathbf{x}}^{(k)} - \mathbf{x}^{(k)}\|^{2}$$

$$- \frac{\gamma}{2(1-\beta)} \left(1 - \frac{\gamma L}{1-\beta} - \frac{2\gamma\beta L}{(1-\beta)^{2}} \right) \frac{1}{T+1} \sum_{k=0}^{T} \mathbb{E} \|\frac{1}{n} \sum_{i=1}^{n} \nabla f_{i}(\boldsymbol{x}_{i}^{(k)})\|^{2}$$
(72)

In order to discard the $\mathbb{E} \| \frac{1}{n} \sum_{i=1}^{n} \nabla f_i(\boldsymbol{x}_i^{(k)}) \|^2$, the step-size has to be small enough so that the coefficient is negative. To achieve that, we need $1 - \frac{\gamma L}{1-\beta} - \frac{2\gamma\beta L}{(1-\beta)^2} \ge 0$. The idea is we can require last two terms bounded by two constants, which sum up to 1. Suppose we require that:

$$\frac{\gamma L}{1-\beta} \le \frac{1-\beta}{1-\beta^2} \implies \gamma \le \frac{1-\beta}{(1+\beta)L}$$
(73)

$$\frac{2\gamma\beta L}{(1-\beta)^2} \le \frac{\beta(1-\beta)}{1-\beta^2} \implies \gamma \le \frac{(1-\beta)^2}{2(1+\beta)L}$$
(74)

Since $1 > \beta \ge 0$, (74) is always smaller than (73). So as long as $\gamma \le \frac{(1-\beta)^2}{2(1+\beta)L}$, we can safely discard the last terms in (72).

Finally, we arrive at the conclusion in the lemma by noting f^* is the minimum value of the problem:

$$\frac{1}{T+1} \sum_{k=0}^{T} \mathbb{E} \|\nabla f(\bar{\mathbf{x}}^{(k)})\|^{2} \leq \frac{2(1-\beta)}{\gamma(T+1)} (\mathbb{E} f(\bar{\mathbf{z}}^{(0)}) - f^{\star}) + \frac{\gamma L}{n(1-\beta)} \sigma^{2} + \frac{\beta L \gamma}{n(1-\beta)^{2}} \sigma^{2} + \frac{L^{2}}{T+1} \sum_{k=0}^{T} \mathbb{E} \|\bar{\mathbf{x}}^{(k)} - \mathbf{x}^{(k)}\|^{2}$$
(75)

A few comments about this bounds: the historical average of gradient at the average trajectory $\bar{\mathbf{x}}^{(k)}$ is bounded by the excess risk at the initial value, the gradient noise, and the average of the consensus residue over the time.

D.3 Consensus lemma

Before we can bound the consensus residue of the DmSGD algorithm, we transform the main recursion (46) and (47) into the following consensus residue form, which is much easier for analysis.

Because of the periodic exact averaging property, we can view the main recursion in every τ iterations as reference point. Recall $\tau = \ln(n)$ which is an integer. We define $m = \lfloor k/\tau \rfloor - 1$. (More precisely, m should be a function of k. m(k) would be more proper but we choose m to light the notation). Apparently, it holds that $2\tau > k - m\tau \ge \tau$. It implies from iteration k to $m\tau$ it must contain as least one period.

Lemma 5 If we expand the recursion from iteration k to the previous period $m\tau$, it has following concise form due to exact averaging property:

$$\mathbf{x}^{(k)} - \bar{\mathbf{x}}^{(k)} = -\gamma \sum_{t=m\tau}^{k-1} \left(\sum_{j=t+1}^{k-1} \beta^{j-1-t} \right) \left(\prod_{i=t}^{k-1} \widehat{W}^{(i)} \right) (\mathbf{g}^{(t)} - \bar{\mathbf{g}}^{(t)}), \quad \forall k \ge \tau$$
(76)

where $\widehat{W}^{(i)} \triangleq W^{(i)} - \frac{1}{n} \mathbb{1} \mathbb{1}^T$.

Proof: Recalling that decentralized momentum SGD in (46) subtract it by the centralized recursion:

$$\mathbf{x}^{(k)} - \bar{\mathbf{x}}^{(k)} = W^{(k-1)} (\mathbf{x}^{(k-1)} - \bar{\mathbf{x}}^{(k-1)} - \gamma(\mathbf{m}^{(k-1)} - \bar{\mathbf{m}}^{(k-1)})) = \left(W^{(k-1)} - \frac{1}{n} \mathbb{1} \mathbb{1}^T \right) (\mathbf{x}^{(k-1)} - \bar{\mathbf{x}}^{(k-1)} - \gamma(\mathbf{m}^{(k-1)} - \bar{\mathbf{m}}^{(k-1)}))$$
(77)

where we utilized the average of the average value is still the average value: $W^{(k-1)}\bar{\mathbf{x}}^{(k-1)} = \bar{\mathbf{x}}^{(k-1)}$ and $W^{(k-1)}\bar{\mathbf{m}}^{(k-1)} = \bar{\mathbf{m}}^{(k-1)}$. For the short notation, we denote that

$$\widehat{W}^{(k-1)} := W^{(k-1)} - \frac{1}{n} \mathbb{1} \mathbb{1}^T$$
(78)

For any $k \ge \tau$, we can always expand the recursion into $m\tau$:

$$\mathbf{x}^{(k)} - \bar{\mathbf{x}}^{(k)} = \widehat{W}^{(k-1)}(\mathbf{x}^{(k-1)} - \bar{\mathbf{x}}^{(k-1)} - \gamma(\mathbf{m}^{(k-1)} - \bar{\mathbf{m}}^{(k-1)}))$$

$$= \prod_{i=m\tau}^{k-1} \widehat{W}^{(i)}(\mathbf{x}^{(m\tau)} - \bar{\mathbf{x}}^{(m\tau)}) - \gamma \sum_{j=m\tau}^{k-1} \prod_{i=j}^{k-1} \widehat{W}^{(i)}(\mathbf{m}^{(j)} - \bar{\mathbf{m}}^{(j)})$$

$$\stackrel{(a)}{=} -\gamma \sum_{j=m\tau}^{k-1} \prod_{i=j}^{k-1} \widehat{W}^{(i)}(\mathbf{m}^{(j)} - \bar{\mathbf{m}}^{(j)})$$

$$= -\gamma \sum_{j=m\tau}^{k-1} \prod_{i=j}^{k-1} W^{(i)}(\mathbf{m}^{(j)} - \bar{\mathbf{m}}^{(j)})$$
(79)

where step (a) discards the first term because of the periodic exact averaging property in Lemma 1. To evaluate the sum of production term in (79), we first expand the momentum term according the recursion (46) until iteration $m\tau$

$$\mathbf{m}^{(j)} = \beta^{j-m\tau} \prod_{i=m\tau}^{j-1} W^{(i)} \mathbf{m}^{(m\tau)} + \sum_{t=m\tau}^{j-1} \beta^{j-1-t} \prod_{q=t}^{j-1} W^{(q)} \mathbf{g}^{(t)}$$
(80)

Multiplying $\prod_{i=j}^{k-1} W^{(i)}$ on both sides and note we can exchange the order of \prod_i and \sum_t when their index is not dependent:

$$\prod_{i=j}^{k-1} W^{(i)} \mathbf{m}^{(j)} = \beta^{j-m\tau} \prod_{i=j}^{k-1} W^{(i)} \prod_{i=m\tau}^{j-1} W^{(i)} \mathbf{m}^{(m\tau)} + \sum_{t=m\tau}^{j-1} \beta^{j-1-t} \prod_{i=j}^{k-1} W^{(i)} \prod_{q=t}^{j-1} W^{(q)} \mathbf{g}^{(t)}$$
$$= \beta^{j-m\tau} \prod_{i=m\tau}^{k-1} W^{(i)} \mathbf{m}^{(m\tau)} + \sum_{t=m\tau}^{j-1} \beta^{j-1-t} \prod_{i=t}^{k-1} W^{(i)} \mathbf{g}^{(t)}$$
$$= \beta^{j-m\tau} \bar{\mathbf{m}}^{(m\tau)} + \sum_{t=m\tau}^{j-1} \beta^{j-1-t} \prod_{i=t}^{k-1} W^{(i)} \mathbf{g}^{(t)}$$
(81)

where the last equality is, again, thanks to the periodic exact averaging property. We can establish the similar conclusion for average momentum term:

$$\prod_{i=j}^{k-1} W^{(i)} \bar{\mathbf{m}}^{(j)} = \bar{\mathbf{m}}^{(j)} = \beta^{j-m\tau} \bar{\mathbf{m}}^{(m\tau)} + \sum_{t=m\tau}^{j-1} \beta^{j-1-t} \bar{\mathbf{g}}^{(t)}$$
$$= \beta^{j-m\tau} \bar{\mathbf{m}}^{(m\tau)} + \sum_{t=m\tau}^{j-1} \beta^{j-1-t} \prod_{i=t}^{k-1} W^{(i)} \bar{\mathbf{g}}^{(t)}$$
(82)

Combining above two, we get

$$\prod_{i=j}^{k-1} W^{(i)}(\mathbf{m}^{(j)} - \bar{\mathbf{m}}^{(j)}) = \sum_{t=m\tau}^{j-1} \beta^{j-1-t} \prod_{i=t}^{k-1} W^{(i)}(\mathbf{g}^{(t)} - \bar{\mathbf{g}}^{(t)})$$
$$= \sum_{t=m\tau}^{j-1} \beta^{j-1-t} \prod_{i=t}^{k-1} \widehat{W}^{(i)}(\mathbf{g}^{(t)} - \bar{\mathbf{g}}^{(t)})$$
(83)

Substituting (83) back to (79), we establish

$$\mathbf{x}^{(k)} - \bar{\mathbf{x}}^{(k)} = -\gamma \sum_{j=m\tau}^{k-1} \sum_{t=m\tau}^{j-1} \beta^{j-1-t} \prod_{i=t}^{k-1} \widehat{W}^{(i)}(\mathbf{g}^{(t)} - \bar{\mathbf{g}}^{(t)})$$
(84)

Note we can switch the order of two summations:

$$\sum_{j=m\tau}^{k-1} \sum_{t=m\tau}^{j-1} \equiv \sum_{t=m\tau}^{k-1} \sum_{j=t+1}^{k-1}$$
(85)

By above identity, we can group the coefficients and finally arrive at

$$\mathbf{x}^{(k)} - \bar{\mathbf{x}}^{(k)} = -\gamma \sum_{t=m\tau}^{k-1} \left(\sum_{j=t+1}^{k-1} \beta^{j-1-t} \right) \left(\prod_{i=t}^{k-1} \widehat{W}^{(i)} \right) (\mathbf{g}^{(t)} - \bar{\mathbf{g}}^{(t)})$$
(86)

With this simplified consensus residue form (86), we ready to present the consensus lemma.

Lemma 6 (Consensus Lemma) Suppose the learning rate satisfies the condition $\gamma \leq \frac{1-\beta}{6L\tau}$ and Assumption A.1 - A.4 holds, the consensus residue have

$$\frac{1}{T+1} \sum_{k=0}^{T} \mathbb{E} \left\| \mathbf{x}^{(k)} - \bar{\mathbf{x}}^{(k)} \right\|^{2} \le \frac{8\tau\gamma^{2}\rho_{\max}^{2}}{(1-\beta)^{2}} (\sigma^{2} + 4\tau b^{2}) + \frac{2}{(T+1)} \sum_{k=0}^{\tau-1} \mathbb{E} \left\| \mathbf{x}^{(k)} - \bar{\mathbf{x}}^{(k)} \right\|^{2}$$
(87)

where σ^2 and b^2 are the constants defined in Assumptions for gradient noise and data heterogeneous respectively; the spectral gap ρ_{\max}^2 is defined as

$$\rho_{\max}^{2} = \max_{i \in [0, \tau-1]} \left\| \widehat{W}^{(i)} \right\|_{2}^{2} \le 1$$
(88)

Proof. Taking norm and expectation on both sides of (86), we obtain

where the inequality is due to Jensen's inequality. First, let's exam the second term in (89), which contains the gradient noise only

$$(B) \stackrel{(a)}{=} 2\gamma^{2} \sum_{t=m\tau}^{k-1} \mathbb{E} \left\| \left(\sum_{j=t+1}^{k-1} \beta^{j-1-t} \right) \left(\prod_{i=t}^{k-1} \widehat{W}^{(i)} \right) (\mathbf{g}^{(t)} - \bar{\mathbf{g}}^{(t)} - \nabla F(\mathbf{x}^{(t)}) + \nabla f(\mathbf{x}^{(t)})) \right\|^{2} \\ \stackrel{(b)}{\leq} \frac{2\gamma^{2}}{1-\beta} \sum_{t=m\tau}^{k-1} \sum_{j=t+1}^{k-1} \beta^{j-1-t} \mathbb{E} \left\| \left(\prod_{i=t}^{k-1} \widehat{W}^{(i)} \right) (\mathbf{g}^{(t)} - \bar{\mathbf{g}}^{(t)} - \nabla F(\mathbf{x}^{(t)}) + \nabla f(\mathbf{x}^{(t)})) \right\|^{2} \\ \stackrel{(c)}{\leq} \frac{2\gamma^{2}}{1-\beta} \sum_{t=m\tau}^{k-1} \sum_{j=t+1}^{k-1} \beta^{j-1-t} \left\| \prod_{i=t}^{k-1} \widehat{W}^{(i)} \right\|_{2}^{2} \mathbb{E} \left\| \mathbf{g}^{(t)} - \bar{\mathbf{g}}^{(t)} - \nabla F(\mathbf{x}^{(t)}) + \nabla f(\mathbf{x}^{(t)}) \right\|^{2} \\ \stackrel{(d)}{\leq} \frac{2\gamma^{2}}{1-\beta} \sum_{t=m\tau}^{k-1} \sum_{j=t+1}^{k-1} \beta^{j-1-t} \left\| \prod_{i=t}^{k-1} \widehat{W}^{(i)} \right\|_{2}^{2} \mathbb{E} \left\| \mathbf{g}^{(t)} - \nabla F(\mathbf{x}^{(t)}) \right\|^{2} \\ \stackrel{(e)}{\leq} \frac{2\gamma^{2}}{1-\beta} \sum_{t=m\tau}^{k-1} \sum_{j=t+1}^{k-1} \beta^{j-1-t} \left\| \prod_{i=t}^{k-1} \widehat{W}^{(i)} \right\|_{2}^{2} \sigma^{2} \\ \stackrel{(f)}{\leq} \frac{4\tau\gamma^{2}\rho_{\max}^{2}}{(1-\beta)^{2}} \sigma^{2} \end{aligned}$$
(90)

where the step (a) is thanks to the independent properties of gradient noise; in the step (b), we apply the Jensen's inequality and loosen the sum of weights to $1/(1 - \beta)$; step (c) utilized the submultiplicative property of norm; by noting that

$$\bar{\mathbf{g}}^{(t)} - \nabla f(\mathbf{x}^{(t)}) = \frac{1}{n} \mathbb{1}_n \mathbb{1}_n^T \left(\mathbf{g}^{(t)} - \nabla F(\mathbf{x}^{(t)}) \right)$$
(91)

step (d) applies the inequality $||x - \bar{x}||^2 \le ||x||^2$; step (e) is because of Assumption A.2; step (f) define that

$$\rho_{\max}^2 \triangleq \max_{k,t} \left\| \prod_{i=t}^{k-1} \widehat{W}^{(i)} \right\|_2^2 \quad \forall k \ge \tau, t \in [m\tau, k-1]$$
(92)

It is easy to that for any *i*:

$$\left\|\widehat{W}^{(i)}\right\|_{2}^{2} = \lambda_{\max}\left((W^{(i)})^{T}W^{(i)} - \frac{1}{n}\mathbb{1}_{n}\mathbb{1}_{n}^{T}\right) \le 1$$
(93)

where the inequality is thanks to the property of doubly stochastic matrix. (Noting $(W^{(i)})^T W^{(i)}$ is just a symmetric doubly stochastic matrix). So using the sub-multiplicity property of matrix norm, ρ_{\max}^2 also equals to the following definition:

$$\rho_{\max}^{2} := \max_{i \in [0, \tau - 1]} \left\| \widehat{W}^{(i)} \right\|_{2}^{2}$$
(94)

We will revisit this quantity numerically later. In most of case, this ρ_{\max}^2 can be omitted since it equals to 1, but we keep it for the place-holder. Next, we can use the similar procedure for the first term in (89). The difference is that the first step, we use Jensen's inequality to take the summation over t out of the norm since we can no longer use the independent assumption about the noise:

$$\begin{aligned} (A) &\leq \frac{4\tau\gamma^{2}}{(1-\beta)^{2}} \sum_{t=m\tau}^{k-1} \sum_{j=t+1}^{k-1} \beta^{j-1-t} \left\| \prod_{i=t}^{k-1} \widehat{W}^{(i)} \right\|_{2}^{2} \mathbb{E} \left\| \nabla F(\mathbf{x}^{(t)}) - \nabla f(\mathbf{x}^{(t)}) \right\|^{2} \\ &\leq \frac{4\tau\gamma^{2}\rho_{\max}^{2}}{(1-\beta)^{2}} \sum_{t=m\tau}^{k-1} \mathbb{E} \left\| \nabla F(\mathbf{x}^{(t)}) - \nabla \mathcal{F}(\bar{\mathbf{x}}^{(t)}) + \nabla \mathcal{F}(\bar{\mathbf{x}}^{(t)}) - \nabla f(\bar{\mathbf{x}}^{(t)}) \right\|^{2} \\ &\quad + \nabla f(\bar{\mathbf{x}}^{(t)}) - \nabla f(\mathbf{x}^{(t)}) \|^{2} \\ &\leq \frac{8\tau\gamma^{2}\rho_{\max}^{2}}{(1-\beta)^{2}} \sum_{t=m\tau}^{k-1} \left(\mathbb{E} \left\| \nabla F(\mathbf{x}^{(t)}) - \nabla \mathcal{F}(\bar{\mathbf{x}}^{(t)}) + \nabla f(\bar{\mathbf{x}}^{(t)}) - \nabla f(\mathbf{x}^{(t)}) \right\|^{2} \right) \\ &\quad + \mathbb{E} \left\| \nabla \mathcal{F}(\bar{\mathbf{x}}^{(t)}) - \nabla f(\bar{\mathbf{x}}^{(t)}) \right\|^{2} \\ &\leq \frac{8\tau\gamma^{2}\rho_{\max}^{2}}{(1-\beta)^{2}} \sum_{t=m\tau}^{k-1} \left(\mathbb{E} \left\| \nabla F(\mathbf{x}^{(t)}) - \nabla \mathcal{F}(\bar{\mathbf{x}}^{(t)}) \right\|^{2} + \mathbb{E} \left\| \nabla \mathcal{F}(\bar{\mathbf{x}}^{(t)}) - \nabla f(\bar{\mathbf{x}}^{(t)}) \right\|^{2} \right) \\ &\leq \frac{8\tau\gamma^{2}\rho_{\max}^{2}}{(1-\beta)^{2}} \sum_{t=m\tau}^{k-1} \left(L^{2}\mathbb{E} \left\| \mathbf{x}^{(t)} - \bar{\mathbf{x}}^{(t)} \right\|^{2} + b^{2} \right) \\ &\leq \frac{8\tau\gamma^{2}\rho_{\max}^{2}L^{2}}{(1-\beta)^{2}} \sum_{t=m\tau}^{k-1} \mathbb{E} \left\| \mathbf{x}^{(t)} - \bar{\mathbf{x}}^{(t)} \right\|^{2} + \frac{16\tau^{2}\gamma^{2}\rho_{\max}^{2}}{(1-\beta)^{2}} b^{2} \end{aligned} \tag{95}$$

where step (a) applied Jensen's inequality; step (b) is similar as (91) by applying the inequality $||x - \bar{x}||^2 \le ||x||^2$; step (c) utilize the *L*-smoothness assumption and the data heterogeneous assumption (Assumption A.1 and A.3);

Plugging (90) and (95) back to (89), we establish

$$\mathbb{E} \left\| \mathbf{x}^{(k)} - \bar{\mathbf{x}}^{(k)} \right\|^2 \le \frac{8\tau\gamma^2 \rho_{\max}^2 L^2}{(1-\beta)^2} \sum_{t=m\tau}^{k-1} \mathbb{E} \left\| \mathbf{x}^{(t)} - \bar{\mathbf{x}}^{(t)} \right\|^2 + \frac{4\tau\gamma^2 \rho_{\max}^2}{(1-\beta)^2} (\sigma^2 + 4\tau b^2), \quad \forall k \ge \tau \quad (96)$$

Taking average over iteration k from 0 to T, we have

$$\frac{1}{(T+1)} \sum_{k=0}^{T} \mathbb{E} \left\| \mathbf{x}^{(k)} - \bar{\mathbf{x}}^{(k)} \right\|^{2} \\
\leq \frac{8\tau\gamma^{2}\rho_{\max}^{2}L^{2}}{(1-\beta)^{2}} \frac{1}{T+1} \sum_{k=\tau}^{T} \sum_{t=m\tau}^{k-1} \mathbb{E} \left\| \mathbf{x}^{(t)} - \bar{\mathbf{x}}^{(t)} \right\|^{2} + \frac{4\tau\gamma^{2}\rho_{\max}^{2}}{(1-\beta)^{2}} (\sigma^{2} + 4\tau b^{2}) \\
+ \frac{1}{(T+1)} \sum_{k=0}^{\tau-1} \mathbb{E} \left\| \mathbf{x}^{(k)} - \bar{\mathbf{x}}^{(k)} \right\|^{2}$$
(97)

One key observation is that for arbitrary term ψ_t , there exists a non-negative sequence $\{d_k\}$ which is uniformly bounded by 2τ such that

$$\sum_{k=\tau}^{T} \sum_{t=m\tau}^{k-1} \psi_t = \sum_{k=0}^{T} d_k \psi_k, \quad \forall \psi_t$$
(98)

It implies

$$\frac{1}{T+1} \sum_{k=0}^{T} \mathbb{E} \left\| \mathbf{x}^{(k)} - \bar{\mathbf{x}}^{(k)} \right\|^{2} \leq \frac{16\tau^{2}\gamma^{2}\rho_{\max}^{2}L^{2}}{(1-\beta)^{2}} \frac{1}{T} \sum_{k=0}^{T} \mathbb{E} \left\| \mathbf{x}^{(k)} - \bar{\mathbf{x}}^{(k)} \right\|^{2} + \frac{4\tau\gamma^{2}\rho_{\max}^{2}}{(1-\beta)^{2}} (\sigma^{2} + 4\tau b^{2}) + \frac{1}{(T+1)} \sum_{k=0}^{\tau-1} \mathbb{E} \left\| \mathbf{x}^{(k)} - \bar{\mathbf{x}}^{(k)} \right\|^{2}$$
(99)

We can conclude that

$$\frac{1}{T+1} \sum_{k=0}^{T} \mathbb{E} \left\| \mathbf{x}^{(k)} - \bar{\mathbf{x}}^{(k)} \right\|^{2} \leq \left(1 - \frac{16\tau^{2}\gamma^{2}\rho_{\max}^{2}L^{2}}{(1-\beta)^{2}} \right)^{-1} \frac{4\tau\gamma^{2}\rho_{\max}^{2}}{(1-\beta)^{2}} (\sigma^{2} + 4\tau b^{2})$$
(100)
+ $\left(1 - \frac{16\tau^{2}\gamma^{2}\rho_{\max}^{2}L^{2}}{(1-\beta)^{2}} \right)^{-1} \frac{1}{(T+1)} \sum_{k=0}^{\tau-1} \mathbb{E} \left\| \mathbf{x}^{(k)} - \bar{\mathbf{x}}^{(k)} \right\|^{2}$

where the step-size γ has to be small enough. Supposing

$$\frac{16\tau^2\gamma^2\rho_{\max}^2L^2}{(1-\beta)^2} \le \frac{1}{2} \Longrightarrow \gamma \le \frac{1-\beta}{6L\tau\rho_{\max}}$$
(101)

it guarantees that

$$\frac{1}{T+1} \sum_{k=0}^{T} \mathbb{E} \left\| \mathbf{x}^{(k)} - \bar{\mathbf{x}}^{(k)} \right\|^{2} \le \frac{8\tau\gamma^{2}\rho_{\max}^{2}}{(1-\beta)^{2}} (\sigma^{2} + 4\tau b^{2}) + \frac{2}{(T+1)} \sum_{k=0}^{\tau-1} \mathbb{E} \left\| \mathbf{x}^{(k)} - \bar{\mathbf{x}}^{(k)} \right\|^{2}$$
(102)

Since $\rho_{\max} \leq 1$, (101) can be further relaxed into the condition $\gamma \leq \frac{1-\beta}{6L\tau}$.

As we seen in (102), there is an extra terms of $\sum_{k=0}^{\tau-1} \mathbb{E} \|\mathbf{x}^{(k)} - \bar{\mathbf{x}}^{(k)}\|^2$ due to the initial phase. But it is easy to see the impact of this is small since it only contain the initial τ -iterations results and coefficient is diminished by T. When the T is large enough, the extra term is almost negligible. Moreover, we can use some warm-up strategy, such as allreduce, that forces all agents' iterates in the first period are the same, i.e. $\sum_{k=0}^{\tau-1} \mathbb{E} \|\mathbf{x}^{(k)} - \bar{\mathbf{x}}^{(k)}\|^2 = 0$. Under this situation, we immediately obtain the following corollary.

Corollary 3 Under the same assumptions as lemma 6 and using the all-reduce warm-up strategy at the first τ iterations, it holds

$$\frac{1}{T+1} \sum_{k=0}^{T} \mathbb{E} \left\| \mathbf{x}^{(k)} - \bar{\mathbf{x}}^{(k)} \right\|^2 \le \frac{8\tau\gamma^2 \rho_{\max}^2}{(1-\beta)^2} (\sigma^2 + 4\tau b^2)$$
(103)

Proof. Replacing $\sum_{k=0}^{\tau-1} \mathbb{E} \|\mathbf{x}^{(k)} - \bar{\mathbf{x}}^{(k)}\|^2$ by 0 gives the conclusion immediately.

Lastly, we revisit the quantity ρ_{\max}^2 by numerical experiment here. Looking at the (90) again, we relax our bounds by simply taking the maximum value of all $\|\prod_{i=t}^{k-1} \widehat{W}^{(i)}\|_2^2$. But this value can be much smaller than ρ_{\max}^2 . We just validate them by the numerical experiment in Fig. 12.

D.4 Proof of the convergence Theorem 1

Finally, we are ready to present the convergence theorem about the decentralized momentum SGD over one-peer exponential graph. Substituting the conclusion of the descent lemma 4 into the consensus lemma6, we immediately establish

$$\frac{1}{T+1} \sum_{k=1}^{T} \mathbb{E} \|\nabla f(\bar{\mathbf{x}}^{(k)})\|^2 \leq \frac{2(1-\beta)}{\gamma(T+1)} (\mathbb{E} f(\bar{\mathbf{z}}^{(0)}) - f^{\star}) + \frac{\gamma L}{n(1-\beta)} \sigma^2 + \frac{\beta L \gamma}{n(1-\beta)^2} \sigma^2 + \frac{8\tau \gamma^2 L^2 \rho_{\max}^2}{(1-\beta)^2} (\sigma^2 + 4\tau b^2) + \frac{2L^2}{(T+1)} \sum_{k=0}^{\tau-1} \mathbb{E} \left\| \mathbf{x}^{(k)} - \bar{\mathbf{x}}^{(k)} \right\|^2$$
(104)

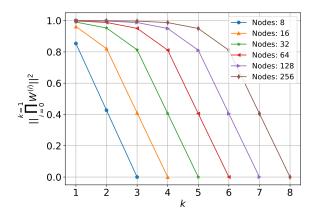


Figure 12: The value of $\|\prod_{i=0}^{k-1} \widehat{W}^{(i)}\|^2$ evolves with k over different number of nodes.

where the learning rate γ requires:

$$\gamma \le \min\left\{\frac{1-\beta}{6L\tau}, \frac{(1-\beta)^2}{2(1+\beta)L}\right\}$$
(105)

Simplifying and grouping the terms, we obtain

$$\frac{1}{T+1} \sum_{k=1}^{T} \mathbb{E} \|\nabla f(\bar{\mathbf{x}}^{(k)})\|^{2} \\
\leq \frac{2(1-\beta)}{\gamma(T+1)} \left(\mathbb{E} f(\bar{\mathbf{z}}^{(0)}) + \frac{\gamma L^{2}}{1-\beta} \sum_{k=0}^{\tau-1} \mathbb{E} \left\| \mathbf{x}^{(k)} - \bar{\mathbf{x}}^{(k)} \right\|^{2} - f^{\star} \right) \\
+ \frac{\gamma L}{n(1-\beta)^{2}} \sigma^{2} + \frac{8\tau \gamma^{2} L^{2} \rho_{\max}^{2}}{(1-\beta)^{2}} (\sigma^{2} + 4\tau b^{2}) \\
= O\left(\frac{(1-\beta)}{\gamma T}\right) + O\left(\gamma \frac{\sigma^{2}}{n(1-\beta)^{2}}\right) + O\left(\frac{\sigma^{2}\tau \gamma^{2}}{(1-\beta)^{2}}\right) + O\left(\frac{b^{2}\tau^{2}\gamma^{2}}{(1-\beta)^{2}}\right) \tag{106}$$

If we set the learning rate as $\gamma = O\left(\frac{\sqrt{n(1-\beta)^3}}{\sqrt{T}}\right)$, we have

$$\frac{1}{T}\sum_{k=1}^{T} \mathbb{E} \left\|\nabla f(\bar{\mathbf{x}}^{(k)})\right\|^2 = O\left(\frac{\sigma^2}{\sqrt{(1-\beta)nT}}\right) + O\left(\frac{n(1-\beta)\sigma^2\tau}{T}\right) + O\left(\frac{n(1-\beta)b^2\tau^2}{T}\right)$$
(107)

Last, we derive the transient iteration complexity for the data-homogeneous and data-heterogeneous scenarios, respectively.

$$\frac{\sigma^2}{\sqrt{(1-\beta)nT}} = \frac{n(1-\beta)\sigma^2\tau}{T} \implies T = (1-\beta)^3 n^3 \tau^2 \text{ (data-homogeneous)}$$
(108)

$$\frac{\sigma^2}{\sqrt{(1-\beta)nT}} = \frac{n(1-\beta)b^2\tau^2}{T} \implies T = (1-\beta)^3 n^3 \tau^4 (b^4/\sigma^4) \text{ (data-heterogeneous)} (109)$$

Absorbing the constants into $\Omega(\cdot)$ notation and replacing τ by $\log_2(n)$, we establish the transient iteration complexity as stated in Theorem 1.

D.5 Comparison with other commonly-used graphs

D.5.1 Comparison in per-iteration communication and transient iteration (Homogeneous)

Table 7 summarizes the per-iteration communication and transient iteration complexity of DmSGD with commonly-used topologies. The details of each topology and its associated weight matrix W

can be referred to Sec. A.3. Table 7 assumes homogeneous data distributions across all nodes. If the logarithm term can be ignored when n is large, it is observed that both static and one-peer exponential graphs can achieve $\tilde{\Omega}(1)$ per-iteration communication and $\tilde{\Omega}(n^3)$ transient iteration complexity, both of which are nearly best among all compared graphs. Table 7 is an extension of Table 1 by comparing with more topologies.

Table 7: Comparison in per-iteration communication time and transient iteration complexity between decentralized momentum SGD over various commonly-used topologes. The table assumes **homogeneous** data distributions across all nodes.

	Per-iter. Comm.	Transient iter. complexity
ring	$\Omega(2)$	$\Omega(n^7)$
star graph	$\Omega(n)$	$\Omega(n^7)$
2D-Grid	$\Omega(4)$	$\Omega(n^5 \log_2^2(n))$
2D-Torus	$\Omega(4)$	$\Omega(n^5)$
$rac{1}{2}$ -random graph	$\Omega(\frac{n}{2})$	$\Omega(n^3)$
bipartite random match	$\Omega(ar{1})$	N.A.
static exponential	$\Omega(\log_2(n))$	$\Omega(n^3 \log_2^2(n))$
one-peer exponential	$\Omega(1)$	$\Omega(n^3 \log_2^2(n))$

D.5.2 Comparison in per-iteration communication and transient iteration (Heterogeneous)

Table 8 summarizes the per-iteration communication and transient iteration complexity of DmSGD with commonly-used topologies when data distributions are heterogeneous. Compared to Table 7, it is observed that the transient iteration complexity achieved by each topology in the heterogeneous scenario is typically worse than that in the heterogeneous scenario. Again, if the logarithm term can be ignored when n is large, it is observed that both static and one-peer exponential graphs can achieve $\tilde{\Omega}(1)$ per-iteration communication and $\tilde{\Omega}(n^3)$ transient iteration complexity, both of which are nearly best among all compared graphs.

Table 8: Comparison in per-iteration communication time and transient iteration complexity between decentralized momentum SGD over various commonly-used topologes. The table assumes **heterogeneous** data distributions across all nodes.

	Per-iter. Comm.	Transient iter. complexity
ring	$\Omega(2)$	$\Omega(n^{11})$
star graph	$\Omega(n)$	$\Omega(n^{11})$
2D-Grid	$\Omega(4)$	$\Omega(n^7 \log_2^4(n))$
2D-Torus	$\Omega(4)$	$\Omega(n^7)$
$\frac{1}{2}$ -random graph	$\Omega(\frac{n}{2})$	$\Omega(n^3)$
bipartite random match	$\Omega(ilde{1})$	N.A.
static exponential	$\Omega(\log_2(n))$	$\Omega(n^3 \log_2^4(n))$
one-peer exponential	$\Omega(1)$	$\Omega(n^3 \log_2^4(n))$

D.5.3 Exponential graphs endow DmSGD with smaller transient iterations: numerical validation

In Tables 7 and 8, it is observed that exponential graphs endow DmSGD with smaller transient iterations. In this subsection, we validate it with numerical experiments.

We consider a distributed logistic regression problem with each local cost function as

$$f_i(x) = \frac{1}{M} \sum_{m=1}^{M} \ln[1 + \exp(-y_{i,m}h_{i,m})^T x],$$
(110)

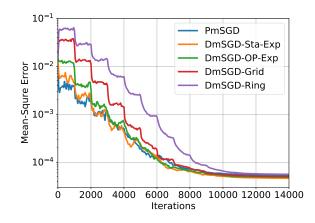


Figure 13: Convergence curves of DmSGD with various topologies. It is observed that DmSGD with exponential graphs has less transient iterations than with other graphs.

where $\{h_{i,m}, y_{i,m}\}_{m=1}^{M}$ are local data samples at agent i with $h_{i,m} \in \mathbb{R}^{d}$ being the feature vector and $y_{i,m} \in \{+1, -1\}$ being the corresponding label. Each $h_{i,m}$ is generated from the normal distribution $\mathcal{N}(0; 10I_d)$. To generate $y_{i,m}$, we first generate an auxiliary random vector $x_i^* \in \mathbb{R}^d$ with each entry following $\mathcal{N}(0, 1)$. Next, we generate $y_{i,m}$ from a uniform distribution $\mathcal{U}(0, 1)$. If $y_{i,m} \leq 1/[1 + \exp(-h_{i,m}^T x_i^*)]$ then $y_{i,m}$ is set as +1; otherwise $y_{i,m}$ is set as -1. We consider a non-iid scenario in which $x_i^* \neq x_j^* \forall i, j$. Each x_i^* is normalized. We set the number of nodes as 64.

Fig. 13 illustrates the convergence curves of DmSGD with different topologies as well as parallel momentum SGD (PmSGD). The momentum parameter $\beta = 0.8$. The mean-square-error in the *y*-axis indicates $\frac{1}{n} \sum_{i=1}^{n} \mathbb{E} ||x_i^{(k)} - x^*||^2$. We set d = 10 and M = 14000. The step-size γ is initialized as 0.2 and gets decreased by half for every 1000 iterations. We repeat all simulations 20 times and illustrate the mean of all trials. It is observed that DmSGD with static exponential graph converges closely to PmSGD, and it is with the shortest transient iterations. Also, DmSGD with one-peer exponential graph. However, both exponential graphs endow DmSGD with shorter transient iterations than grid and ring.

E More Experiments

E.1 Details of each topology and the weight matrix

The description of the tested topology and its associated weight matrix can be referred to Sec. A.3.1.

E.2 DmSGD with exponential graphs when *n* is not a power of 2

Under the same experimental setting as in Sec. 6.2, this subsection examines the performance of exponential graphs when n is not a power of 2. As shown in Table 9, one-peer exponential graph can still endow DmSGD with similar, or even better, training performance compared to its static counterpart.

Table 9: Comparison of top-1 validation accuracy(%) when using DmSGD with arbitrary numbers of nodes.

NODES	6(6x8 GPUs)	9(9x8 GPUs)	12(12x8 GPUs)	15(15x8 GPUs)
STATIC EXP.	76.21	75.93	75.73	76.03
ONE-PEER EXP.	76.16	76.17	75.85	76.19

E.3 Performance with DSGD

In empirical studies, we conducted a few more experiments to validate how DSGD performs over exponential graphs in deep learning. In Table 10, we repeated the same experiment in Table 2 except for the parameter setting $\beta = 0$ i.e. eliminating the influence of momentum. It is observed that:

- The accuracy performance of all DSGD scenarios has dropped over 7% compared to the DmSGD scenarios. This highlights the critical role of the momentum in DSGD for real deep learning experiments.
- DSGD over the one-peer exponential graph achieves similar accuracy as the static exponential graph, and both topologies enable DSGD with higher accuracy than the ring topology. This is consistent with the two conclusions listed above.
- The training time of DSGD over different topologies is similar to DmSGD listed in Table 2, and we, therefore, omitted it in the following table.

Table 10: Comparison of top-1 validation accuracy(%) when using DSGD with different topologies.

NODES	4(4x8 GPUs)	8(8x8 GPUs)	16(16x8 GPUs)
RING	68.85	68.62	68.78
STATIC EXP.	69.08	68.81	68.79
ONE-PEER EXP.	69.01	68.94	68.85

E.4 Example code for implementation

For the implementation of decentralized methods, we utilize BlueFog, which is an open-source high-performance decentralized deep training framework, to facilitate the topology organization, weight matrix generation, and efficient partial averaging.

Listing 1: Neighbor all reduce functionality for communication.

One major functionality for decentralized communication is *neighbor_allreduce*, as listed in Listing 1, implementing the following equation.

$$x_i^{(k+1)} = w_{ii}x_i^{(k)} + \sum_{j \in \mathcal{N}_i \setminus i} w_{ij}x_j^{(k)},$$
(111)

The argument *self_weight* stands for w_{ii} , and w_{ij} for communication with the other node j is achieved by either using *src_weights* in pull-mode or using *dst_weights* in push-mode.

Listing 2 gives two utility functions for one-peer exponential graphs generation. For each node, each call of function *GetOnePeerExpGraphGenerator* provides the one-peer nodes connection information for communication. Passing this connection information to *neighbor_allreduce* is achieved through updating the member variables of decentralized optimizer in *UpdateOnePeerExpGraph*.

```
# One-peer exponential graph generation
   def GetOnePeerExpGraphGenerator(size, self_rank):
2
       tau = math.ceil(math.log2(size)) # Periodic cycle
3
       index = 0
       while True:
5
          send_rank = (self_rank + 2**index) % size
6
          recv_rank = (self_rank - 2**index) % size
7
          yield send_rank, recv_rank
8
          index += 1
9
          index = index % tau
10
   # Graph update in each iteration
   one_peer_exp_graph_gen = GetOnePeerExpGraphGenerator(bf.size(), bf.rank())
   def UpdateOnePeerExpGraph(optimizer):
14
       dst_rank, src_rank = next(one_peer_exp_graph_gen)
15
       optimizer.dst_weights = {dst_rank: 1.0}
16
17
       optimizer.src_weights = {src_rank: 0.5} # Corresponds to W matrix
       optimizer.self_weight = 0.5 # Corresponds to the diagonal of W matrix
18
```

Listing 2: Utility functions for the generation of one-peer exponential graphs.

With that, Listing 3 shows a simplified code for model training. The overall code structure is similar as the traditional model training script, with few modifications for decentralized environment. On line 5, a decentralized optimizer wraps the original SGD optimizer. Under the hood, it registers the neighbor_allreduce communication function through the hook mechanism. On line 11, the one-peer exponential graphs get updated in each iteration. After the model forward propagation is computed locally, the backward propagation is performed on line 19. Meanwhile, it also triggers communication using *neighbor_allreduce*. In order to boost the training efficiency, the time of computation and communication are overlapped as much as possible through the multi-threading. Finally, line 21 updates the model until the communication finishes.

```
import bluefog.torch as bf
1
   ... # Model and data preparation
2
   # Generate decentralized optimizer
   optimizer = optim.SGD(model.parameters(), lr=lr, momentum=momentum)
4
   optimizer = DmSGDOptimizer(optimizer, model=model)
5
6
   . . .
   for epoch in range(num_epochs):
7
       # Training the model
8
       for data, target in train_loader:
9
           # Graph update in each iteration
10
           UpdateOnePeerExpGraph(optimizer)
11
           data, target = data.cuda(), target.cuda()
13
           optimizer.zero_grad()
           # Local forward propagation
14
           output = model(data)
15
16
           loss = F.cross_entropy(output, target_batch)
           # Local backward propagation
17
           # Meanwhile triggering neighbor_allreduce communication
18
           loss.backward()
19
           # Model update and wait until the communication finishes
20
           optimizer.step()
21
22
       # Validation
23
       . . .
```

Listing 3: Example of how to train a model using a DmSGD optimizer under a one-peer exponential graph. The communication graph is updated in each iteration.