Node-based Generalized Friendship Paradox fails

Anna Evtushenko Cornell University Ithaca, NY anna@infosci.cornell.edu

ABSTRACT

The Friendship Paradox—the principle that "your friends have more friends than you do"—is a combinatorial fact about degrees in a graph; but given that many Web-based social activities are correlated with a user's degree, this fact has been taken more broadly to suggest the empirical principle that "your friends are also more active than you are." This Generalized Friendship Paradox, the notion that any attribute positively correlated with degree obeys the Friendship Paradox, has been established mathematically in a network-level version that essentially aggregates uniformly over all the edges of a network.

Here we show, however, that the natural node-based version of the Generalized Friendship Paradox—which aggregates over nodes, not edges—may fail, even for degree-attribute correlations approaching 1. Whether this version holds depends not only on degree-attribute correlations, but also on the underlying network structure and thus can't be said to be a universal phenomenon. We establish both positive and negative results for this node-based version of the Generalized Friendship Paradox and consider its implications for social-network data.

CCS CONCEPTS

Theory of computation → Theory and algorithms for application domains;
 Applied computing → Sociology.

KEYWORDS

social networks, graph theory, friendship paradox, combinatorics

1 INTRODUCTION

The Friendship Paradox is a well-known graph-theoretical statement about the relationship between nodes' degrees (their number of neighbors, a first-order quantity) and their friends' degrees (a secondorder quantity) in a simple connected finite graph [9]. In fact, in any such graph, the mean of the latter is no smaller than the mean of the former, meaning the *gap* (difference) between them is non-negative, regardless of whether we calculate the second-order mean at the node level and then at the network level, or directly at the network level. For non-regular graphs, the statement may be strengthened to a strict inequality. In this way, the Friendship Paradox establishes a fundamental property of the node degrees, which are a key concept in both pure graph theory [7] and in analyses of the Web and other large networked systems [13].

The Friendship Paradox comes in two related forms, both of which represent natural ways of formalizing this gap. In one, the degrees of a node's friends feature separately in the final mean; we essentially aggregate over each edge separately. We refer to this as a "list" version because each node contributes a list of numbers, its friends' degrees, to the final mean. In the second version, for each Jon Kleinberg Cornell University Ithaca, NY kleinberg@cornell.edu

node, we calculate the average degree of its friends (the second-order degree for this node), and then average over those for a final mean [12]. We refer to this as a "singular" version because each node contributes one number, the mean of its friends' degrees, to the final mean. This is arguably the version that most naturally formalizes the colloquial formulation of the Friendship Paradox, expressed in Scott Feld's original paper on the subject, that "your friends have more friends than you do" [9].

It's intuitive to think of degree as a node attribute, and the next thought is whether *any* numbers assigned as attributes would produce results similar to when degrees act as attributes. Eom and Jo looked at just that in their 2014 paper, generalizing the Friendship Paradox (FP) to the Generalized Friendship Paradox (GFP) [8]. They claimed that as long as the degree sequence and the attribute sample of a non-regular simple connected finite graph are positively correlated, the gap between the second-order mean and the first order mean is positive, i.e. the list version of GFP holds. Note that the graph needs to be non-regular for the degree-attribute correlation to be defined. If either degrees or attributes of a graph's nodes are all equal, it is undefined. For both regular graphs and graphs where all attributes are equal, the gap would be 0.

The result of Eom and Jo makes concrete an important finding about network structure, which is that many correlates of degree seem to satisfy the principle that your friends have "more of it than you do." This is relevant in many contexts on the World Wide Web, where different types of user activity are often positively correlated with a user's degree in the underlying social network [6, 11, 14, 17]. For example, in an influential early analysis of the Facebook network as a paradigmatic example of a large Web-based social media system, Ugander et al. showed that attributes such as the time spent on the site exhibited an analogue of the friendship paradox, and observed that the correlation between time on site and number of friends made such a finding natural [16]. The correlation between degree and activity also forms part of the motivation for using individuals' social network degree in immunization strategies [4, 5]. And social comparison theory [1, 3, 10] suggests that the greater average degree of one's friends may be a source of comparison [18].

Eom and Jo's claim concerned specifically the list ("edge-based," "network-level") version of the paradox: as noted above, this is the version where the attributes of a node's friends feature separately in the final mean, and not as part of a fraction representing the node's single-number second-order quantity. Indeed, suppose in a graph *G* node *i*'s degree is d_i and attribute is a_i , the degree sequence has mean $\overline{d} > 0$ and standard deviation (s.d.) $\sigma_d > 0$ indicating non-regularity in degrees, the attribute sample has s.d. $\sigma_a > 0$ indicating nonregularity in attributes, and the degree-attribute correlation is $r_{d,a}$. Then the list version gap can be expressed as $g_{list} = r_{d,a}\sigma_d\sigma_a/\overline{d}$.

Since σ_d , σ_a , \overline{d} are all positive, any attribute sample with positive $r_{d,a}$ satisfies the list version of GFP (LGFP); an attribute with zero

correlation makes the gap 0, and negative correlation fails LGFP. In contrast to the regular Friendship Paradox, zero gap does not make a statement about a graph's regularity, since our domain is non-regular graphs.

Given the generality of this result, it is important to understand whether it also holds for the singular version of the Friendship Paradox, since that would be the most direct way to formalize the idea that for any attribute positively correlated with degree, including online activity metrics, "your" friends have more of it than "you" do (what's important here is the emphasis on individuals' singularnumber second-order values, implying an averaging over nodes). Surprisingly, we show in this paper that the principle that attributes positively correlated with degree lead to the gap being positive is false, as a general statement, for the singular version of the Generalized Friendship Paradox. Given how naturally the list version of the Friendship Paradox generalizes to attributes that are positively correlated with degree, it's striking to see GFP fail for the singular version. It's all the more notable since the two versions of the original Friendship Paradox tend to behave very similarly in a mathematical sense, and to exhibit roughly the same properties, whereas the failure of this generalization for one version but not the other drives an unexpected technical wedge between them.

This paper explores what conditions are required for the singular version of GFP to fail and to hold. We will refer to "the singular version of GFP" as SGFP. Below, we discuss that for degree-attribute correlations as close to 1 as we want we can find a graph topology and an attribute assignment for which SGFP fails (Section 3) but also that each "path to correlation 1" goes to infinity in the number of nodes (Section 5). We mention that correlation 1 can't fail SGFP for any topology because the calculations would reduce to those of the Singular Friendship Paradox (Section 4). We also show that we can split all graph topologies into those for which we can find an attribute sample with positive $r_{d,a}$ (at some value) and for which SGFP failsso-called anti-SGFP topologies; and those for which we can't find such a sample, meaning that any attribute sample with $r_{d,a} > 0$ leaves SGFP standing-pro-SGFP topologies (Section 6). We also explore how often random networks are pro-SGFP and how high SGFP-failing correlations may be (Section 7). Finally, we turn to real-world data and see that real attributes may fail SGFP (Section 8). We also find how non-trivially large SGFP-failing correlations may be for real social networks and explore what happens if we remove the social structure by rewiring the graphs (Section 9).

2 DEFINITIONS

Our domain is simple connected finite graphs^{*}. For a node *i* in such a graph on *n* nodes, let d_i be its degree and a_i be its attribute for some attribute assignment *a*. Let s_i be its singular second-order attribute, i.e. the single-number mean of its friends' attributes. Let the degree sequence have mean \overline{d} , the attribute sample have mean \overline{a} , and the set of second-order attributes have mean \overline{s} . Let the gap *g* be equal to the

difference between the mean second-order attribute and the mean first-order attribute, so

$$g = \frac{1}{n} \sum_{i=1}^{n} s_i - \frac{1}{n} \sum_{i=1}^{n} a_i$$

This can also be written more compactly as $g = \overline{s} - \overline{a}$, or in more detail as

$$g = \frac{1}{n} \sum_{i=1}^{n} \left(\frac{1}{d_i} \sum_{j \in \mathcal{N}(i)} a_j \right) - \frac{1}{n} \sum_{i=1}^{n} a_i \tag{1}$$

where N(i) is the set of neighbors, or friends, of *i*. We say that SGFP fails if q < 0.

If all degrees or all attributes in a graph are the same, the degreeattribute correlation is undefined. Let's show that in each of these cases, the gap is 0, so SGFP doesn't fail.

If all attributes are the same and equal to x, each node i is averaging over the same values to get their second-order attribute s_i , so

$$g(\forall a_i = x) = \frac{1}{n} \sum_{i=1}^n \left(\left(\frac{1}{d_i} \sum_{j \in N(i)} a_j \right) - a_i \right)$$
$$\frac{1}{n} \sum_{i=1}^n \left(\frac{1}{d_i} d_i x - x \right) = \frac{1}{n} \sum_{i=1}^n (x - x) = 0$$

If all degrees are the same, it is useful to rewrite the gap formula. In the first term of equation 1, index *i* refers to nodes (*seeds*) and index *j* to their friends, and we look at the seeds' calculations of their second-order attributes. Here, we do the opposite and see how each node *j*'s attribute features in its friends' second-order values. *j*'s coefficient in the second-order mean is equal to $\frac{1}{n}$ times the sum of *j*'s friends' reciprocal degrees:

$$g = \frac{1}{n} \sum_{j=1}^{n} a_j \left(\sum_{k \in N(j)} \frac{1}{d_k} \right) - \frac{1}{n} \sum_{j=1}^{n} a_j$$

where N(j) is the set of j's friends. We call $\sum_{k \in N(j)} \frac{1}{d_k}$, the sum of j's friends' reciprocal degrees, δ_j , and could also write:

$$g = \frac{1}{n} \sum_{j=1}^{n} \delta_j a_j - \frac{1}{n} \sum_{j=1}^{n} a_j$$

Note that in the case of all degrees being equal to y, $\delta_j = 1$ for each j, because there are y elements in the sum in δ_j (the number of elements is the number of j's friends) and each sum term is equal to $\frac{1}{y}$ (1 over the degree of each of j's friends):

$$\delta_j(\forall d_i = y) = \sum_{k \in N(j)} \frac{1}{d_k} = y\frac{1}{y} = 1$$

So the gap is equal to

$$g(\forall d_i = y) = \frac{1}{n} \sum_{j=1}^n a_j - \frac{1}{n} \sum_{j=1}^n a_j = 0$$

While graphs that exhibit regularity in degrees or attributes produce a gap of 0, these are not the only cases when that happens (See the end of Section 6 for details). For SGFP, it's important not to think of a gap of 0 as implying a graph's regularity.

Having dealt with the "regular" cases, below we will further assume that our simple connected finite graphs are non-regular and

^{*}We are looking at connected graphs, but similar to the Friendship Paradox, our results are easily generalized to disconnected graphs including those with isolates. For a graph with disjoint connected components of size ≥ 2 , the gap can be calculated node-by-node without regard for disconnectedness. If there are isolated nodes whose second-order attributes are undefined, we can simply disregard them. When dealing with real data, we follow these principles to calculate the gaps. For the theoretical part of this paper, we assume connectedness so we can rule out isolates and iterate over all node indices when computing various values

that for each attribute sample, not all its values are the same, so the correlation between the degree sequence and the attribute sample is defined. It is a measure of linear dependence between them and it is given by

$$r_{d,a} = \frac{\sum_{i=1}^{n} (a_i - \overline{a})(d_i - \overline{d})}{\sqrt{\sum_{i=1}^{n} (a_i - \overline{a})^2 \sum_{i=1}^{n} (d_i - \overline{d})^2}}$$
(2)

3 A PATH TO CORRELATION 1

We claim that for any $\varepsilon > 0$, there is a graph topology and an attribute assignment such that the degree-attribute correlation $r_{d,a} > 1 - \varepsilon$ and SGFP fails.

Take a graph with n nodes and some attribute assignment for which SGFP fails, meaning the gap g is negative. Take a look at an example in Figure 1.

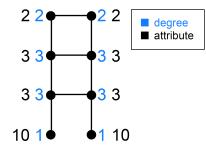


Figure 1: An example of a graph that we could add nodes to to grow the degree-attribute correlation to 1, and thus a possible start for a path to 1.

For the graph in Figure 1, the gap is equal to:

$$g = \overline{s} - \overline{a} = \frac{1}{8}(\frac{1}{2}(2+3) + \frac{1}{2}(2+3) + \frac{1}{3}(2+3+3) + \frac{1}{3}(2+3+3) + \frac{1}{3}(3+3+10) + \frac{1}{3}(3+3+10) + \frac{1}{1}(3) + \frac{1}{1}(3)) - \frac{1}{8}(2+2+3+3+3+3+10+10) = -\frac{7}{8} < 0$$

The degree-attribute correlation for that graph is $-\frac{17}{\sqrt{451}} \approx -0.80$.

Now, suppose that at each step, we add 4 new nodes to the graph: two nodes with degree 2, attribute 2 and second-degree attribute 2 ("triple-2" nodes) and two nodes with degree 3, attribute 3 and second-degree attribute 3 ("triple-3" nodes) while keeping the degrees, attributes and *second-order* attributes of the original nodes the same. For the graph in Figure 1, we can perform the first step as shown in Figure 2.

If a triple-2 node *i* comes between two nodes with attribute 2, its second-order attribute s_i will indeed be 2, and its friends' second-order attributes will not be affected, *i* effectively taking the place of the former attribute-2 friend for each of *its* friends. Similarly, adding triple-3 nodes in a certain way ensures their second-order attribute is 3 and preserves the second-order attributes of its friends. Note that in this construction, triple-2 nodes could be added one by one, but triple-3 nodes have to be added in pairs.

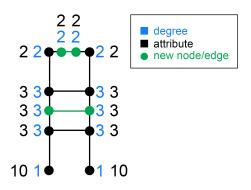


Figure 2: Adding nodes in a specific way preserves the Singular Generalized Friendship Paradox gap sign and increases the degree-attribute correlation to the limit of 1. This figure is an example of a first step of this process, with new nodes and edges in green.

Here, it will help us to rewrite the gap yet another way:

$$g = \frac{1}{n} \sum_{i=1}^{n} \left(s_i - a_i \right)$$

Since each new node p has $s_p = a_p$, the new node adds nothing to the sum. It does, however, increase the number of nodes n, so the gap remains negative but decreases in absolute value. (While we don't discuss this in detail, it is possible to counter the gap's convergence to 0 from below with a slightly more elaborate way of adding nodes). By induction, after each step, the gap is still negative. After k steps, with 2k triple-2 nodes and 2k triple-3 nodes added, the degree-attribute correlation is given by

$$r^{(k)} = \frac{\sum_{i=1}^{n} (a_i - \overline{a}^{(k)})(d_i - \overline{d}^{(k)}) + 2k(2 - \overline{a}^{(k)})(2 - \overline{d}^{(k)}) + 2k(3 - \overline{a}^{(k)})(3 - \overline{d}^{(k)})}{\sqrt{\sum_{i=1}^{n} (a_i - \overline{a}^{(k)})^2 + 2k(2 - \overline{a}^{(k)})^2 + 2k(3 - \overline{a}^{(k)})^2}} \times \frac{1}{\sqrt{\sum_{i=1}^{n} (d_i - \overline{d}^{(k)})^2 + 2k(2 - \overline{d}^{(k)})^2 + 2k(3 - \overline{d}^{(k)})^2}}}$$

with $\overline{a}^{(k)}$ and $\overline{d}^{(k)}$ the means of the graph's attribute sample and the degree sequence respectively after k steps. We're interested in the limit of $r^{(k)}$ as k goes to infinity. Since $\lim_{k\to\infty} \overline{d}^{(k)} = \lim_{k\to\infty} \overline{a}^{(k)} = 2.5$, $\lim_{k\to\infty} r^{(k)}$ equals

$$\lim_{k \to \infty} \frac{\sum_{i=1}^{n} (a_i - 2.5)(d_i - 2.5) + 4k \cdot 0.5^2}{\sqrt{\left(\sum_{i=1}^{n} (a_i - 2.5)^2 + 4k \cdot 0.5^2\right) \left(\sum_{i=1}^{n} (d_i - 2.5)^2 + 4k \cdot 0.5^2\right)}}$$

The sums are finite numbers which we can write as constants:

$$\lim_{k \to \infty} r^{(k)} = \lim_{k \to \infty} \frac{C_1 + k}{\sqrt{(C_2 + k)(C_3 + k)}} =$$

$$\lim_{k \to \infty} \frac{C_1 + k}{\sqrt{C_2 C_3 + C_2 k + C_3 k + k^2}} = 1$$

So, adding 2 triple-2 and 2 triple-3 nodes at a time preserves the negative gap and grows the correlation to 1 in the limit. $r_{d,a}$ may surpass $1 - \varepsilon$ in fewer or more steps depending on the degreeattribute correlation in the original graph, purposely taken to be very low in our example. It is also possible to progressively alter the non-original nodes' attributes to counter the gap's convergence to 1, instead keeping it constant in each step. Since our goal is to provide *a* path to 1 where the gap is *negative*, not large, we won't go into detail about those techniques here. For now, we have shown that for any $\varepsilon > 0$, there is a graph topology and an attribute assignment such that the degree-attribute correlation $r_{d,a} > 1 - \varepsilon$ and the gap is negative.

The correlation for the graph in Figure 1 is shown in Figure 3.

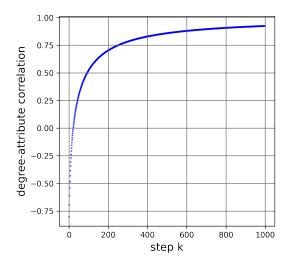


Figure 3: Degree-attribute correlation for the 8-node example in Figure 1 as we add pairs of triple-2 and triple-3 nodes.

4 CORRELATION 1 CAN'T FAIL SGFP

The path to 1 has 1 as the limit, not a destination that is reached, because an attribute sample with $r_{d,a} = 1$ can't fail SGFP.

Let's recall the gap formula:

$$g = \frac{1}{n} \sum_{i=1}^{n} \left(\frac{1}{d_i} \sum_{j \in N(i)} a_j \right) - \frac{1}{n} \sum_{i=1}^{n} a_i \qquad (1 \text{ revisited})$$

 $r_{d,a} = 1$ means that for each *i*, $a_i = \alpha + \beta d_i$ where $\beta > 0$. Plugging this into the gap formula we get:

$$g(r_{d,a}=1) = \frac{1}{n} \left(\sum_{i=1}^{n} \frac{1}{d_i} \sum_{j \in N(i)} (\alpha + \beta d_j) \right) - \frac{1}{n} \sum_{i=1}^{n} (\alpha + \beta d_i) = \frac{1}{n} \left(\sum_{i=1}^{n} \frac{1}{d_i} \sum_{j \in N(i)} (\alpha + \beta d_j) - \sum_{i=1}^{n} (\alpha + \beta d_i) \right) =$$

$$\frac{1}{n} \left(\sum_{i=1}^{n} \frac{1}{d_i} \sum_{j \in N(i)} \alpha + \sum_{i=1}^{n} \frac{1}{d_i} \sum_{j \in N(i)} (\beta d_j) - \sum_{i=1}^{n} \alpha - \sum_{i=1}^{n} (\beta d_i) \right) = \frac{1}{n} \left(\sum_{i=1}^{n} \frac{1}{d_i} \alpha d_i + \beta \sum_{i=1}^{n} \frac{1}{d_i} \sum_{j \in N(i)} d_j - \sum_{i=1}^{n} \alpha - \beta \sum_{i=1}^{n} d_i \right) = \frac{1}{n} \left(\alpha n + \beta \sum_{i=1}^{n} \frac{1}{d_i} \sum_{j \in N(i)} d_j - \alpha n - \beta \sum_{i=1}^{n} d_i \right)$$

And,

$$g(r_{d,a} = 1) = \frac{\beta}{n} \left(\sum_{i=1}^{n} \frac{1}{d_i} \sum_{j \in N(i)} d_j - \sum_{i=1}^{n} d_i \right)$$
(3)

Recall that the Singular Friendship Paradox (SFP) is a special case of SGFP with degrees acting as attributes. The gap formula for SFP, adapting equation 1 above, is:

$$g_{SFP} = \frac{1}{n} \left(\sum_{i=1}^{n} \frac{1}{d_i} \sum_{j \in N(i)} d_j - \sum_{i=1}^{n} d_i \right)$$
(4)

Now compare that to $g(r_{d,a} = 1)$ in equation 3. $g(r_{d,a} = 1) = \beta g_{SFP}$ and, since β is positive, $g(r_{d,a} = 1)$ has the same sign as g_{SFP} . That means that if SFP stands (and it does for all non-regular connected graphs, our domain here), so does SGFP in this specific case of $r_{d,a} = 1$.

5 EACH PATH TO 1 GOES TO INFINITY IN THE NUMBER OF NODES

Our earlier construction produced a sequence of graphs and attribute sample whose correlation with the degree sequence converged to 1, and where the gap was negative. In this sequence, the sizes of the graphs became arbitrarily large, and it's natural to ask if this is necessary; is it possible that for some fixed finite graph topology G, there is a sequence of attribute values with negative gap and degree correlation converging to 1?

In this section we show that this is not possible, because instead we able to show the following result: for every finite graph *G*, there is a constant $\gamma > 0$ such that any attribute sequence in *G* whose correlation with the degree sequence exceeds $1 - \gamma$ must produce a non-negative gap. Thus, every graph has a threshold strictly below 1 such that correlations above this threshold cannot fail SGFP.

To show this, we'll consider a graph G with degree sequence d_i , and a sequence of attribute samples A_k in G (with individual nodes' attributes denoted $a_i^{(k)}$) for which r_{d,A_k} converges to 1. We'll then establish the gaps for these attribute samples must eventually become non-negative as we move through the sequence.

We start with the following fact:

(*) For every $\varepsilon > 0$ there exists an $\alpha > 0$ such that the following holds. If $x = (x_1, ..., x_n)$ and $y = (y_1, ..., y_n)$ are vectors for which $\sum_{i=1}^n x_i^2 = \sum_{i=1}^n y_i^2 = 1$ and $\sum_{i=1}^n x_i y_i > 1 - \alpha$, then $|x_i - y_i| < \varepsilon$ for all *i*.

We prove this fact with $\alpha = \varepsilon^2/2$. Using this as the value of α in terms of ε , we first observe that

$$\sum_{i=1}^{n} (x_i - y_i)^2 = \sum_{i=1}^{n} (x_i^2 - 2x_i y_i + y_i^2)$$
$$= \sum_{i=1}^{n} x_i^2 + \sum_{i=1}^{n} y_i^2 - 2\sum_{i=1}^{n} x_i y_i$$
$$< 2 - 2(1 - \alpha) = 2\alpha = \varepsilon^2.$$

Thus for each *i* from 1 to *n* we have

$$(x_i - y_i)^2 \le \sum_{i=1}^n (x_i - y_i)^2 < \varepsilon^2$$

and taking square roots we have $|x_i - y_i| < \varepsilon$, which proves (*).

Now, fix a non-regular graph H on n nodes. For any n-dimensional vector $a = (a_1, ..., a_n)$, we can view it as an assignment of attribute values to the nodes of H. Let $g_H(x)$ be the gap for this vector of attributes under the gap definition in the paper. For the vector of degrees $d = (d_1, ..., d_n)$, the gap $g_H(d)$ is a constant $g_H > 0$, by the singular version of the Friendship Paradox.

As Section 6 shows, $g_H(a)$ is unaffected if we subtract the same constant from each coordinate of *a*; and if the sum of the coordinates of *a* is 0, then

$$g_H(a) = \frac{1}{n} \sum_{i=1}^n \delta_i a_i.$$

Applying this to the vector of degrees, let \overline{d} be the average degree in H; let $\omega = \sqrt{\sum_{i=1}^{n} (d_i - \overline{d})^2}$; and let $\tau_i = (d_i - \overline{d})/\omega$. Then the vector $\tau = (\tau_1, ..., \tau_n)$ is a unit vector whose coordinates sum to 0; that is, $\sum_{i=1}^{n} \tau_i^2 = 1$ and $\sum_i \tau_i = 0$. And since $\tau = d/\omega - \overline{d}/\omega$ for constants ω and \overline{d} , we have

$$g_H(\tau) = \frac{1}{n} \sum_{i=1}^n \delta_i \tau_i = g_H(d)/\omega = g_H/\omega > 0.$$

Now, suppose we have a sequence of attribute vectors $\{a^{(k)} : k = 1, 2, 3, ...\}$ such that $g_H(a^{(k)}) < 0$ for all k, and the correlation of $a^{(k)}$ with d converges to 1 as k goes to infinity. Since the correlation of two vectors is unaffected if we subtract the same constant from each coordiate of one of the vectors, and multiply the vector by a positive coefficient, we can assume without loss of generality that each $a^{(k)}$ is a unit vector whose coordinates sum to 0. Applying the same argument to transform d to τ , it follows that the correlation of the vectors $a^{(k)}$ with τ converges to 1 as k goes to infinity.

For two unit vectors x and y whose coordinates each sum to 0, their correlation is simply their inner product, since in this case the numerator of the expression for correlation is $\sum_{i=1}^{n} x_i y_i$ and the denominator is the square root of $(\sum_{i=1}^{n} x_i^2) (\sum_{i=1}^{n} y_i^2) = 1$. Therefore, the correlation of $a^{(k)}$ and τ is their inner product $\sum_{i=1}^{n} a_i^{(k)} \tau_i$.

Let δ^* be the maximum value of δ_i , the coefficients in the expression for the gap. We now apply our initial fact (*) with $\varepsilon = g_H/(\omega\delta^*)$, and we obtain the corresponding $\alpha = \varepsilon^2$. Since the correlation of $a^{(k)}$ and τ converges to 1 as k goes to infinity, there is a value of k for which this correlation is greater than $1-\alpha$; that is, $\sum_{i=1}^n a_i^{(k)} \tau_i > 1-\alpha$. By fact (*) for this k, we have $|a_i^{(k)} - \tau_i| < \varepsilon$ for all i.

For this *k*, we have

$$g_H(\tau) - g_H(a^{(k)}) = \frac{1}{n} \sum_{i=1}^n \delta_i(\tau_i - a_i^{(k)}) < \frac{1}{n} \sum_{i=1}^n \delta_i \varepsilon = \frac{1}{n} \sum_{i=1}^n \delta_i g_H/(\omega \delta^*) \le \frac{1}{n} \cdot ng_H/\omega = g_H/\omega,$$

and thus $g_H(\tau) - g_H(a^{(k)}) < g_H/\omega$. But this contradicts the fact that $g_H(\tau) = g_H/\omega$ and $g_H(a^{(k)}) < 0$. This contradiction establishes that there can't be such a sequence $a^{(k)}$ that produces a negative gap and whose correlation with τ (and hence with d) converges to 1.

6 DIFFERENTIATING BETWEEN PRO- AND ANTI-SGFP GRAPHS

Given the discussion so far, it is natural to ask which graphs *G* have the property that *some* attribute sample *a* on *G* fails SGFP while $r_{d,a} > 0$. We will call such a graph an *anti-SGFP* topology (since it is capable of refuting SGFP); and if a graph does not have this property then we call it *pro-SGFP*. For pro-SGFP topologies, $r_{d,a} > 0$ would imply a positive gap, $r_{d,a} = 0$ a gap of 0, and $r_{d,a} < 0$ a negative gap, which is the case for all non-regular connected topologies with the list version of GFP.

Is there a tractable characterization of the anti-SGFP and pro-SGFP graphs? We establish here that there is, through a clean characterization showing whether a graph is anti-SGFP or pro-SGFP.

First, consider a graph and an attribute assignment. Note that adding a constant *c* to each attribute doesn't change the gap:

$$g' = \frac{1}{n} \sum_{i=1}^{n} \left(\frac{1}{d_i} \sum_{j \in N(i)} (a_j + c) \right) - \frac{1}{n} \sum_{i=1}^{n} (a_i + c) = \frac{1}{n} \sum_{i=1}^{n} \left(c + \frac{1}{d_i} \sum_{j \in N(i)} a_j \right)$$
$$-c - \frac{1}{n} \sum_{i=1}^{n} a_i = c + \frac{1}{n} \sum_{i=1}^{n} \left(\frac{1}{d_i} \sum_{j \in N(i)} a_j \right) - c - \frac{1}{n} \sum_{i=1}^{n} a_i =$$
$$\frac{1}{n} \sum_{i=1}^{n} \left(\frac{1}{d_i} \sum_{j \in N(i)} a_j \right) - \frac{1}{n} \sum_{i=1}^{n} a_i = g$$

It also doesn't change the correlation, since in the correlation formula we subtract \overline{a} from each a_i , and if each a_i grows by c, \overline{a} grows exactly by c. Thus, for any SGFP-failing attribute assignment, we can change it so its mean \overline{a} is 0 by subtracting that original mean from each attribute value and retain the SGFP-failing property. Meaning, if we can find an attribute assignment a' with $r_{d,a'} > 0$ that fails SGFP, we can find an attribute assignment a with all the same characteristics and an additional constraint $\overline{a} = 0$. Then, our gap formula becomes:

$$g(\overline{a}=0) = \frac{1}{n} \sum_{i=1}^{n} \left(\frac{1}{d_i} \sum_{j \in N(i)} a_j \right)$$

or, given our discussion of δ_i above:

$$g = \frac{1}{n} \sum_{i=1}^{n} \delta_i a_i$$

where $\delta_i = \sum_{j \in N(i)} \frac{1}{d_j}$. The correlation becomes:

5

$$r_{d,a}(\overline{a}=0) = \frac{\displaystyle\sum_{i} a_i(d_i - \overline{d})}{\displaystyle\sqrt{\displaystyle\sum_{i} a_i^2 \sum_{i} (d_i - \overline{d})^2}}$$

The correlation is positive if and only if its numerator is positive:

$$\sum_{i} a_i (d_i - \overline{d}) > 0$$

From here, we get

$$\sum_{i} a_{i}d_{i} - \sum_{i} a_{i}\overline{d} = \sum_{i} a_{i}d_{i} - \overline{d}\sum_{i} a_{i} = \sum_{i} a_{i}d_{i} - \overline{d}0 = \sum_{i} a_{i}d_{i} > 0$$

So, if we have an attribute assignment *a* with mean 0 and $r_{d,a} > 0$ and that assignment fails SGFP, we have 3 constraints:

$$\sum_{i} a_{i} = 0 \tag{5}$$

$$\sum_{i} d_{i}a_{i} > 0 \tag{6}$$

$$\sum_{i} \delta_{i} a_{i} < 0 \tag{7}$$

Then, given a graph G, we want to see if we can find an attribute assignment that satisfies the 3 constraints above, which will determine whether it's a pro- or an anti-SGFP graph.

Before we go further, we want to show that if we can satisfy $\sum_i a_i = 0$, $\sum_i \delta_i a_i < 0$ (negative gap) and $\sum_i d_i a_i = 0$ (zero correlation) for a graph G, we will also be able to satisfy $\sum_i d_i a_i > 0$ (positive correlation). Let's say $g_0 = \frac{1}{n} \sum_i \delta_i a_i = x < 0$. Let node *i* be the highest-degree node, or one of them, and node *j* be the lowest-degree node, or one of them. Since the graph is non-regular, we know $d_i > d_j$. We will raise a_i by $\varepsilon > 0$ and decrease a_j by ε . \overline{a} will remain at 0, the change in $\sum_i d_i a_i$ will be $\varepsilon(d_i - d_j) > 0$ so we satisfy inequality 6 and get $r_{d,a} > 0$. The change in the gap will be $\frac{1}{n}\varepsilon(\delta_i - \delta_j)$. In order to keep the gap negative and inequality 7 satisfied, we need $\frac{1}{n}\varepsilon(\delta_i - \delta_i) < |x|$. If $\delta_i \leq \delta_i$, we are good with any $\varepsilon > 0$. If $\delta_i > \delta_j$ we choose ε such that

$$\varepsilon < \frac{n|x|}{(\delta_i - \delta_j)}$$

So, if there is an SGFP-failing attribute assignment with $r_{d,a} = 0$, there is also one with $r_{d,a} > 0$. This means that we can replace constraint \sum_{i}

with

$$d_i a_i > 0$$

We can also replace

$$\sum_{i} a_{i} = 0$$

 $\sum_{i} d_i a_i \ge 0$

with the equivalent pair of inequalities

$$\sum_{i} a_i \ge 0 \tag{9}$$

$$\sum_{i} -a_i \ge 0 \tag{10}$$

The final system has 4 inequalities

$$\begin{cases} \sum_{i} a_{i} \ge 0\\ \sum_{i} -a_{i} \ge 0\\ \sum_{i} d_{i}a_{i} \ge 0\\ \sum_{i} \delta_{i}a_{i} < 0 \end{cases}$$

We will use Farkas's Lemma to deal with them.

Farkas's Lemma: Let A be a matrix and b a vector. There exists a vector $x \ge 0$ satisfying Ax = b if and only if there does not exist a vector y satisfying yb < 0and $yA \ge 0$.

Our system fits naturally into the format of the "y" system in Farkas's Lemma: we let y be the vector $(a_1, a_2, ..., a_n)$, b be the vector $(\delta_1, \delta_2, \dots, \delta_n)$, and *A* be a matrix with *n* rows and 3 columns, where the first column is (d_1, d_2, \ldots, d_n) , the second column has all 1's, and the third column has all -1's, Then our system of inequalities is indeed yb < 0 and $yA \ge 0$.

By Farkas's Lemma, this system has no solution (in other words, the graph G is a pro-SGFP graph) if and only if the system Ax = bhas a solution with $x \ge 0$. What would this mean? Since A has only three columns, x is a 3-dimensional vector: $x = (x_1, x_2, x_3)$. The *i*th row of Ax = b corresponds to the equation $d_ix_1 + x_2 - x_3 = \delta_i$.

Now, it's unnecessary to have to write $x_2 - x_3$, where x_2 and x_3 are both non-negative in each of these *n* equations (one for each i = 1, 2, ..., n). Instead, we can define the variable $z = x_2 - x_3$ and notice that z can be an arbitrary number, not necessarily nonnegative, since it's equal to one arbitrary non-negative number minus another one, and hence can be anything at all. Let's also rewrite x_1 as x.

Therefore, our system yb < 0 and $yA \ge 0$ has no solution if and only if we can find two numbers, $x \ge 0$ and z (unconstrained in sign), so that $d_i x + z = \delta_i$ for each *i*. A graph *G* is a pro-SGFP graph if and only if two such numbers x and z exist; otherwise, it is an anti-SGFP graph.

Note that for a graph to have two nodes *i* and *j* such that $d_i =$ d_i but $\delta_i \neq \delta_i$ would be sufficient (but not necessary) for a graph to be anti-SGFP. That means that attaching a path v - w - x - y - zto any graph at node v would make said graph anti-SGFP: nodes x and y would both have degree 2, but $\delta_x = \frac{1}{d_w} + \frac{1}{d_y} = \frac{1}{2} + \frac{1}{2} = 1$ and $\delta_y = \frac{1}{d_x} + \frac{1}{d_z} = \frac{1}{2} + \frac{1}{1} = 1.5$. Attaching two leaf nodes to differentdegree nodes of any graph would make that graph anti-SGFP as well. It's clear than regular graphs satisfy the equation above, and it's interesting to think of this property as being part of the regularity of regular graphs. Then, we could think of pro-SGFP graphs as "semiregular", where they satisfy the equation (part 1) but do not actually have all nodes sharing degrees (part 2).

For a pro-SGFP graph G, the fact that we can't find an attribute sample *a* with $r_{d,a} > 0$ and a negative gap means that for all *a* the gap is non-negative. We can strengthen that to each gap being positive. Suppose we have a pro-SGFP graph G and an attribute sample asuch that $r_{d,a} > 0$ and the gap is 0. As shown above, we can alter a

(8)

to have mean 0 and keep $r_{d,a}$ and the gap the same. Then we have

$$\sum_{i}^{n} a_{i} = 0$$

$$\sum_{i}^{n} d_{i}a_{i} > 0$$

$$\sum_{i}^{n} \delta_{i}a_{i} = 0$$

$$\forall i, d_{i}x + z = \delta_{i}$$

with the second constraint satisfying the positive correlation requirement. Expressing the third constraint in terms of d_i given the fourth constraint, we get $x \sum_i d_i a_i + z \sum_i a_i = 0$. The first term is positive by the second constraint, and the second term is 0 by the first constraint. So the overall sum must be positive. This means that for pro-SGFP topologies, $r_{d,a} > 0$ implies specifically a positive gap.

Changing the sign of the second constraint to indicate zero and negative $r_{d,a}$, we can also see that for $r_{d,a} = 0$, the gap is 0, and for $r_{d,a} < 0$, it is negative. Exactly this is the case for *all* non-regular connected topologies and the list version of GFP, meaning all non-regular connected topologies are pro-LGFP.

Another thing to note is that a pro-SGFP topology with $r_{d,a} = 0$ is an example of a non-regular graph with differing attributes producing a gap of 0, the value of 0 not indicating regularity (we mentioned that there are such cases in the Introduction). As a final point, $r_{d,a} = 0$ may, but wouldn't always produce 0 gaps for anti-SGFP topologies.

7 PRO-SGFP TOPOLOGIES AREN'T COMMON

Given the Farkas' Lemma discussion in Section 6, if a graph has two differing degrees (true for all non-regular graphs) and two differing δ_i , being pro-SGFP means having $r_{d,\delta} = 1$ (if all δ_i are the same, the correlation is undefined). How common are pro-SGFP topologies in practice, and how many of them have defined $r_{d,\delta}$ equal to 1? To come up with a simple answer to that question, we use a $G_{n,p}$ random graph generator with $p = \frac{1}{2}$ which makes all edge arrangements (not to be confused with topologies, which are nodeID-agnostic) equally likely. We restrict the generator to only non-regular connected graphs and create 100,000 graphs for n = 3, 4...10. In addition to seeing what proportion of the graphs is pro-SGFP, we also want to find how high an $r_{d,a}$ an SGFP-failing attribute sample may have.

To see this, we use Simplex optimization (specifically the high performance dual revised simplex implementation algorithm) on the 4 constraints that we obtained in Section 6:

$$\begin{cases} \sum_{i} a_{i} \geq 0 \\ \sum_{i} -a_{i} \geq 0 \\ \sum_{i} d_{i}a_{i} \geq 0 \\ \sum_{i} \delta_{i}a_{i} < 0 \end{cases}$$

The last constraint represents a negative gap. We change it to $\sum_i \delta_i a_i \le -0.001$ for the purposes of linear optimization. The third constraint, given the first two, is the numerator of $r_{d,a}$. The denominator of $r_{d,a}$ is 1 is the sum of squares of the elements of *a* is 1, or $\sum_i a_i^2 = 1$. We

can't impose that in a linear program, so what we do is maximize the value of $\sum_i d_i a_i$ given the other three constraints and see what $r_{d,a}$ that produces for the found attribute sample. This $r_{d,a}$ may not be a true achievable maximum, so we call it a "high correlation" instead of a "max correlation" and denote it $r_G^{(high)}$ for a given graph *G*.

Table 1 provides the resulting proportions of pro-SGFP graphs as well as $r_G^{(\text{high})}$ and $r_{d,\delta}$ for pro- and anti-SGFP graphs. It's clear that as the number of nodes *n* increases, pro-SGFP topologies are seen less and less often. Also, all the pro-SGFP topologies we found have $r_{d,\delta} = 1$, meaning each of them has differing δ_i . Interestingly, $r_{d,\delta}$ is high even for anti-SGFP topologies. Naturally, for pro-SGFP topologies $r_G^{(\text{high})}$ is not positive since no attribute sample with $r_{d,a} > 0$ can't fail SGFP for a pro-SGFP topology. For anti-SGFP topologies, $r_G^{(\text{high})}$ is around 0.25. While the pro-SGFP proportion goes down as *n* grows, there are

While the pro-SGFP proportion goes down as *n* grows, there are some non-trivial pro-SGFP topologies that can be easily described. For example, for each *n*, there is one complete graph K_n , and $\binom{n}{2}$ labeled networks $K_n - e$, complete graphs missing an edge. And in fact, each $K_n - e$ ("knee") graph is pro-SGFP, as it only has two kinds of degrees (n - 1 and n - 2), and nodes that share degrees also share δ_i due to symmetry. For n = 3, the graph generator found only pro-SGFP topologies because the only 3-node connected non-regular topology is the 3-node path, which is $K_3 - e$.

n	proportion of pro-SGFP topologies (non-unique)	mean $r_G^{(high)}$ (pro-SGFP)	mean $r_G^{(high)}$ (anti-SGFP)	mean $r_{d,\delta}$ (pro- SGFP)	mean $r_{d,\delta}$ (anti- SGFP)
3	1	-0.0005	-	1	-
4	0.6458	-0.0005	0.2621	1	0.9622
5	0.0900	-0.0007	0.2265	1	0.9505
6	0.0620	-0.0006	0.2588	1	0.9398
7	0.0023	-0.0006	0.2584	1	0.9396
8	0.0014	-0.0006	0.2579	1	0.9402
9	0.0001	-0.0006	0.2519	1	0.9432
10	2e-05	-0.0010	0.2441	1	0.9471

Table 1: For n = 3, 4..10, we used the $G_{n,\frac{1}{2}}$ graph generator to find 100,000 instances of non-regular connected networks. The table describes how many of those are pro-SGFP for each n, and the correlations that may fail SGFP for each kind of networks and the degree-delta correlation $r_{d,\delta}$ for different groups.

8 FAILING SGFP WITH REAL NETWORK DATA

It's interesting whether attribute samples available as part of realworld data may fail SGFP. To provide an instance where that happens, we looked at 100 anonymized networks from the Facebook100 dataset (see [2, 15] for details on this data). This is a useful dataset because with 100 disconnected school networks it provides multiple related instances. The average network size is 12,803.16.

The dataset doesn't come with a lot of numerical attributes, but one useful field is gender, equal to male, female or not reported. We looked at one network at a time and, for each node *i*, created a

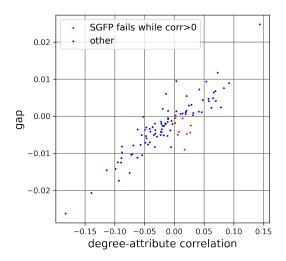


Figure 4: Plotting $r_{d,a}$ and the gap for 100 Facebook100 networks with "proportion of friends with the same reported gender" (including NULL) as attribute. For 9 schools, the gap is negative while $r_{d,a}$ is positive. These are real-world examples of failing SGFP with attributes positively correlated with degree.

data-driven attribute "prop_own" which indicated what proportion of *i*'s friends shared its gender value. With the attribute sample in place, we were able to calculate the degree-attribute correlation $r_{d,a}$ and the SGFP gap. Figure 4 plots those for the 100 schools. The 9 points in red represent schools with both positive $r_{d,a}$ and negative gap, demonstrating a failure of SGFP directly on these instances.

9 FINDING HIGH SGFP-FAILING CORRELATIONS FOR REAL NETWORKS

Another interesting question to ask of the Facebook100 data is how high $r_{d,a}$ can be for some SGFP-failing attribute sample. To see this, we use the optimization technique introduced in Section 7 and find $r_G^{(high)}$ for each school. In Figure 5, in blue, we plot $r_G^{(high)}$ vs $r_{d,\delta}$ of each school, expecting negative correlation between the two, since $r_{d,\delta}$ of 1 implies the graph is pro-SGFP and the highest-SGFP failing correlation is 0; if $r_{d,\delta}$ is lower than 1, the graph is anti-SGFP and we could expect to find a positive SGFP-failing correlation through optimization. The correlation for the blue points is -0.85, a strong linear relationship.

It is also interesting whether this relationship is influenced by the social structure inherent in Facebook100 data. To check this, we rewire each network using the configuration model (removing any parallel edges and self-loops). The resulting networks may contain isolates, but when computing the gap we could disregard them, and they also don't have weight in the optimization. We plot $r_{G}^{(high)}$ vs $r_{d,\delta}$ for the rewired networks in red in Figure 5. The correlation is -0.98 for the red points, and the $r_{d,\delta}$ values are similar to those of the random networks from Section 7. The striking difference between the two sets of points suggests that, given a degree sequence, social structure plays a role when it comes to higher possible SGFP-failing degree-attribute correlations. The results also suggest that, given a degree sequence, having social structure provides for smaller $r_{d,\delta}$.

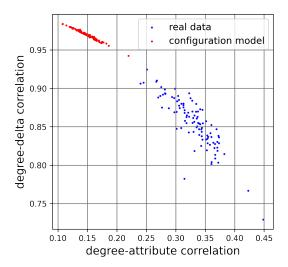


Figure 5: For Facebook100 data, it's possible to find SGFPfailing attribute samples with $r_{d,a}$ up to 0.45. When we remove social structure with a configuration model, the correlations we find with Simplex optimization are much lower.

10 CONCLUSION

In contrast to the Friendship Paradox and the List (network-level) Generalized Friendship Paradox, the Singular (node-level) Generalized Friendship Paradox is not a phenomenon that applies to networks in general, regardless of their structure. The degree-attribute correlation is not the only parameter that determines whether SGFP holds, and the correlation being positive or very close to 1 doesn't mean SGFP won't fail.

If the network structure is pro-SGFP, SGFP will fail if the degreeattribute correlation is negative. If the network structure is anti-SGFP, SGFP may fail for both negative and positive degree-attribute correlations; it would hold for negative correlations for attribute samples -a where $r_{d,a}$ is positive and SGFP fails.

Each real-world network we want to study needs to be checked for whether SGFP applies to it given its structure and attribute sample.

DATA AVAILABILITY

The dataset we've used, Facebook100, is introduced in a paper by Traud et al. and is available from the authors of that work [15].

REFERENCES

- George A Akerlof. 1997. Social distance and social decisions. *Econometrica: Journal of the Econometric Society* (1997), 1005–1027.
- [2] Kristen M Altenburger and Johan Ugander. 2018. Monophily in social networks introduces similarity among friends-of-friends. *Nature human behaviour* 2, 4 (2018), 284–290.
- [3] RS Burt et al. 2010. The shadow of other people: Socialization and social comparison in marketing. *The connected customer: The changing nature of consumer and business markets* (2010), 217–256.
- [4] Nicholas A Christakis and James H Fowler. 2010. Social network sensors for early detection of contagious outbreaks. *PloS one* 5, 9 (2010), e12948.
- [5] Reuven Cohen, Shlomo Havlin, and Daniel Ben-Avraham. 2003. Efficient immunization strategies for computer networks and populations. *Physical review letters* 91, 24 (2003), 247901.
- [6] Munmun De Choudhury, Scott Counts, and Michael Gamon. 2012. Not all moods are created equal! exploring human emotional states in social media. In Proceedings of the International AAAI Conference on Web and Social Media, Vol. 6.

- [7] Reinhard Diestel. 2005. Graph Theory (3 ed.).
- [8] Young-Ho Eom and Hang-Hyun Jo. 2014. Generalized friendship paradox in complex networks: The case of scientific collaboration. *Scientific reports* 4, 1 (2014), 1–6.
- [9] Scott L Feld. 1991. Why your friends have more friends than you do. Amer. J. Sociology 96, 6 (1991), 1464–1477.
- [10] Leon Festinger. 1954. A theory of social comparison processes. *Human relations* 7, 2 (1954), 117–140.
- [11] Nathan O Hodas, Farshad Kooti, and Kristina Lerman. 2013. Friendship paradox redux: Your friends are more interesting than you. In Seventh International AAAI Conference on Weblogs and Social Media.
- [12] Josh Brown Kramer, Jonathan Cutler, and AJ Radcliffe. 2016. The multistep friendship paradox. *The American Mathematical Monthly* 123, 9 (2016), 900– 908.
- [13] Mark E. J. Newman. 2003. The structure and function of complex networks. SIAM Rev. 45 (2003), 167–256.
- [14] Daniel M Romero, Wojciech Galuba, Sitaram Asur, and Bernardo A Huberman. 2011. Influence and passivity in social media. In *Joint European Conference on Machine Learning and Knowledge Discovery in Databases*. Springer, 18–33.
- [15] Amanda L Traud, Peter J Mucha, and Mason A Porter. 2012. Social structure of facebook networks. *Physica A: Statistical Mechanics and its Applications* 391, 16 (2012), 4165–4180.
- [16] Johan Ugander, Brian Karrer, Lars Backstrom, and Cameron Marlow. 2011. The anatomy of the facebook social graph. arXiv preprint arXiv:1111.4503 (2011).
- [17] Yin Zhu, Erheng Zhong, Sinno Jialin Pan, Xiao Wang, Minzhe Zhou, and Qiang Yang. 2013. Predicting user activity level in social networks. In Proceedings of the 22nd ACM international conference on Information & Knowledge Management. 159–168.
- [18] Ezra W Zuckerman and John T Jost. 2001. What makes you think you're so popular? Self-evaluation maintenance and the subjective side of the" friendship paradox". Social Psychology Quarterly (2001), 207–223.