# Exploiting Cross-Modal Prediction and Relation Consistency for Semi-Supervised Image Captioning

Yang Yang, Hongchen Wei, Hengshu Zhu Senior Member, IEEE, Dianhai Yu, Hui Xiong, Fellow, IEEE and Jian Yang Member, IEEE

Abstract-The task of image captioning aims to generate captions directly from images via the automatically learned crossmodal generator. To build a well-performing generator, existing approaches usually need a large number of described images (i.e., supervised image-sentence pairs), which requires a huge effects on manual labeling. However, in real-world applications, a more general scenario is that we only have limited amount of described images and a large number of undescribed images. Therefore, a resulting challenge is how to effectively combine the undescribed images into the learning of cross-modal generator (i.e., semi-supervised image captioning). To solve this problem, we propose a novel image captioning method by exploiting the Cross-modal Prediction and Relation Consistency (CPRC), which aims to utilize the raw image input to constrain the generated sentence in the commonly semantic space. In detail, considering that the heterogeneous gap between modalities always leads to the supervision difficulty of using the global embedding directly, CPRC turns to transform both the raw image and corresponding generated sentence into the shared semantic space, and measure the generated sentence from two aspects: 1) Prediction consistency. CPRC utilizes the prediction of raw image as soft label to distill useful supervision for the generated sentence, rather than employing the traditional pseudo labeling; 2) Relation consistency. CPRC develops a novel relation consistency between augmented images and corresponding generated sentences to retain the important relational knowledge. In result, CPRC supervises the generated sentence from both the informativeness and representativeness perspectives, and can reasonably use the undescribed images to learn a more effective generator under the semi-supervised scenario. The experiments show that our method outperforms state-of-the-art comparison methods on the MS-COCO "Karpathy" offline test split under complex nonparallel scenarios, e.g., CPRC achieves at least 6% improvements on CIDEr-D score considering different losses.

Index Terms—Cross-modal Learning, Image Captioning, Semi-Supervised Learning, Relation Consistency

#### I. INTRODUCTION

In real-world applications, object can always be represented by multiple source information, i.e., multiple modalities [1, 2].

Yang Yang, Hongchen Wei and Jian Yang are with the Nanjing University of Science and Technology, Nanjing 210094, China.

E-mail: yyang,weihc,csjyang@njust.edu.cn

Hengshu Zhu, Dianhai Yu are with Baidu Inc, Beijing 100000, China. E-mail:zhuhengshu,yudianhai@baidu.com

Hui Xiong is with the Management Science and Information Systems Department, Rutgers Business School, Rutgers University, Newark, NJ 07102, USA.

E-mail: hxiong@rutgers.edu

Yang Yang, Hongchen Wei and Jian Yang are with PCA Lab, Key Lab of Intelligent Perception and Systems for High-Dimensional Information of Ministry of Education, and Jiangsu Key Lab of Image and Video Understanding for Social Security, School of Computer Science and Engineering, Nanjing University of Science and Technology. Yang Yang is the corresponding author.

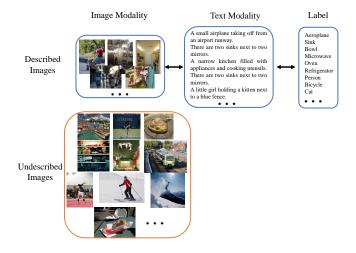


Fig. 1. Semi-supervised image-sentence pairs, which include limited described images and a huge number of undescribed images. It is notable that we have two types of supervision: text and label ground-truths. Described images have all the supervisions, whereas the undescribed images do not have any kind of supervision information here.

For example, the news always contains image and text information, the video can be divided into image, audio and text information. Along this line, the study of cross-modal learning has emerged for bridging the connections among different modalities, so as to better perform downstream tasks, in which the image captioning is one of the important research directions. Specifically, image captioning aims to automatically generate natural language descriptions for images, and has emerged as a prominent research problem in both academia and industry [3, 4, 5, 6]. For example, we can automatically broadcast road conditions by learning visual images to assist driving, and can also help visually impaired users to read more conveniently. In fact, the challenge of image captioning is to learn the generator between two heterogeneous modalities (i.e., the image and text modalities), which needs to recognize salient objects in an image using computer vision techniques and generate coherent descriptions using natural language processing.

To solve this problem, researchers firstly explored the neural encoder-decoder models [3, 7], which are composed of a CNN encoder and a LSTM (or Transformer) decoder. In detail, these methods firstly encode the image into a set of feature vectors using a CNN based model, each segmentation captures semantic information about an image region, then decode these feature vectors to words sequentially via a LSTM-based or Transformer-based network. Furthermore, [4, 8, 9] adopted the single or hierarchical attention mechanism that enables the model to focus on particular image regions during decoding process. To mitigate the incorrect or repetitive content, several researches consider to edit inputs independently from the problem of generating inputs [5, 10]. However, note that all these methods require full image-sentence pairs in advance, i.e., all the images need to be described manually, which is hard to accomplish in real-world applications. A more general scenario is shown in Figure 1, we have limited described images with corresponding label ground-truths, and a large number of undescribed images. Therefore, a resulting challenge is the "Semi-Supervised Image Captioning", which aims to conduct the captioning task by reasonably using the huge number of undescribed images and limited supervised data.

The key difficulty of semi-supervised image captioning is to design the pseudo supervision for the generated sentences. Actually, there have been some preliminary attempts recently. For example, [11, 12] proposed unsupervised captioning methods, which combined the adversarial learning [13] with traditional encoder-decoder models to evaluate the quality of generated sentences. In detail, based on the traditional encoder-decoder models, these approaches employ adversarial training to generate sentences such that they are indistinguishable from the sentences within auxiliary corpus. In order to ensure that the generated captions contain the visual concepts, they additionally distill the knowledge provided by a visual concept detector into the image captioning model. However, the domain discriminator and visual concept distiller do not fundamentally evaluate the matching degree and structural rationality of the generated sentence, so the captioning performance is poor. As for semi-supervised image captioning, a straightforward way is directly utilizing the undescribed images together with their machine-generated sentences [14, 15] as the pseudo image-sentence pair, to fine-tune the model. However, limited amount of parallel data can hardly establish a proper initial generator to generate precisely pseudo descriptions, which may have negative affection to the fine-tuning of visualsemantic mapping function.

To circumvent this issue, we attempt to utilize the raw image as pseudo supervision. However, heterogeneous gap between modalities always leads the supervision difficulty if we directly constrain the consistency between global embedding of image and sentence. Thereby, we switch to use the broader and effective semantic prediction information, rather than directly utilize the embedding, and introduce a novel approach, dubbed semi-supervised image captioning by exploiting the Cross-modal Prediction and Relation Consistency (CPRC). In detail, there are two common approaches for traditional semi-supervised learning: 1) Pseudo labeling: it minimizes the entropy of unlabeled data using predictions; 2) Consistency regularization: it transforms the unlabeled raw images using data augmentation techniques, then constrains the consistency of transformed instances' outputs. Different form these two techniques, we design cross-modal prediction and relation consistency by comprehensively considering the informativeness and representativeness: 1) Prediction consistency: we utilize the soft label of image to distill effective supervision for generated sentence; 2) Relation consistency:

we work on encouraging the generated sentences to have similar relational distribution to the augmented image inputs. The central tenet is that the relations of learned representations can better present the consistency than individual data instance [16]. Consequently, CPRC can effectively qualify the generated sentences from both the prediction confidence and distribution alignment perspectives, thereby to learn more robust mapping function. *Note that CPRC can be implemented with any current captioning model*, and we adopt several typical approaches for verification [17, 18]. Source code is available at https://github.com/njustkmg/CPRC.

In summary, the contributions in this paper can be summarized as follows:

- We propose a novel semi-supervised image captioning framework for processing undescribed images, which is universal for any captioning model;
- We design the cross-modal prediction and relation consistency to measure the undescribed images, which maps the raw image and corresponding generated sentence into the shared semantic space, and supervises the generated sentence by distilling the soft label from image prediction and constraining the cross-modal relational consistency;
- In experiments, our approach improves the performance under semi-supervised scenario, which validates that knowledge hidden in the content and relation is effective for enhancing the generator.

#### II. RELATED WORK

## A. Image Captioning

Image captioning approaches can be roughly divided into three categories: 1) Template based methods, which generate slotted captioning templates manually, and then utilize the detected keywords to fill the templates [19], but their expressive power is limited because of the need for designing templates manually; 2) Encoder-decoder based methods, which are inspired by the neural machine translation [20]. For example, [21] proposed an end-to-end framework with a CNN encoding the image to feature vector and a LSTM decoding to caption; [9] added an attention-on-attention module after both the LSTM and the attention mechanism, which can measure the relevance between attention result and query; and 3) Editing based methods, which consider editing inputs independent from generating inputs. For example, [10] learned a retrieval model that embeds the input in a task-dependent way for code generation; [5] introduced a framework that learns to modify existing captions from a given framework by modeling the residual information. However, all these methods need huge amount of supervised image-sentence pairs for training, whereas the scenario with large amount of undescribed images is more general in real applications. To handle the undescribed images, several attempts propose unsupervised image captioning approaches. [11] distilled the knowledge in visual concept detector into the captioning model to recognize the visual concepts, and adopted sentence corpus to teach the captioning model; [12] developed an unsupervised feature alignment method with adversarial learning that maps the scene graph features from the image to sentence modality.

Nevertheless, these methods mainly depend on employing the domain discriminator for learning plausible sentences, that are difficult for generating matched sentences. On the other hand, considering the semi-supervised image captioning, [14, 15] proposed to extract regional semantics from unannotated images as additional weak supervision to learn visual-semantic embeddings. However, the generated pseudo sentences are always unqualified to fine-tune the generator in real experiments.

## B. Semi-Supervised Learning

Recently, deep networks achieve strong performance by supervised learning, which requires a large number of labeled data. However, it comes at a significant cost when labeling by human labor, especially by domain experts. To this end, semisupervised learning, which concerns combining supervised and unsupervised learning techniques to perform certain learning tasks and permits harnessing the large amounts of unlabeled data in combination with typically smaller sets of labeled data, attracts more and more attention. Existing semi-supervised learning mainly considers two aspects: 1) Self-training [22]. The generality of self-training is to use a model's predictions to obtain artificial labels for unlabeled data. A specific variant is the pseudo-labeling, which converts the model predictions of unlabeled data to hard labels for calculating the crossentropy. Besides, pseudo-labeling is often used along with a confidence thresholding that retains sufficiently confident unlabeled instances. In result, pseudo-labeling results in entropy minimization, which has been used as a component for many semi-supervised algorithms, and has been validated to produce better results [23]. 2) Consistency regularization [24]. Early extensions include exponential moving average of model parameters [25] or using previous model checkpoints [26]. Recently, data augmentation, which integrates these techniques into the self-training framework, has shown better results [27, 28]. A mainstream technology is to produce random perturbations with data augmentation [29], then enforce consistency between the augmentations. For example, [27] proposed unsupervised data augmentation with distribution alignment and augmentation anchoring, which encourages each output to be close to the weakly-augmented version of the same input; [28] used a weakly-augmented example to generate an artificial label and enforce consistency against stronglyaugmented example. Furthermore, [30] combined the pseudo labeling and consistency regularization into a unified framework, which generates pseudo-labels using the model's predictions on weakly-augmented unlabeled images, and constrain the prediction consistency between weakly-augmented and strongly-augmented version. Note that the targets in previous semi-supervised methods are uniform and simple, i.e., the label ground-truths. However, cross-modal semi-supervised learning is more complicated, e.g., each image has the corresponding sentence and label ground-truth. It is more difficult for building cross-modal generator than single modal classifier with limited supervised data, thereby it may causes noise accumulation if we directly employ the traditional semi-supervised technique for the generated sentences.

The remainder of this paper is organized as follows. Section III presents the proposed method, including the model, solution, and extension. Section IV shows the experimental results on COCO dataset, under different semi-supervised setting. Section VI concludes this paper.

#### **III. PROPOSED METHOD**

# A. Notations

Without any loss of generality, define we the semi-supervised image-sentence as:  $\mathcal{D}$ set =  $\{\{\mathbf{v}_i, \mathbf{w}_i, \mathbf{y}_i\}_{i=1}^{N_l}, \{\mathbf{v}_j\}_{j=1}^{N_u}\}, \text{ where } \mathbf{v}_i \in \mathcal{R}^{d_v} \text{ denotes}$ the *i*-th image instance,  $\mathbf{w}_i \in \mathcal{R}^{d_w}$  represents the aligned sentence instance,  $\mathbf{y}_i \in \mathcal{R}^C$  denotes the instance label,  $\mathbf{y}_{i,k} = 1$  if *i*-th instance belongs to the *k*-th label, otherwise is 0.  $\mathbf{v}_i$  is the *j*-th undescribed image.  $N_l$  and  $N_u$  ( $N_l \ll N_u$ ) are the number of described and undescribed instances, respectively.

Definition 1: Semi-Supervised Image Captioning. Given limited parallel image-sentence pairs  $\{\mathbf{v}_i, \mathbf{w}_i, \mathbf{y}_i\}_{i=1}^{N_p}$  and a huge number of undescribed images  $\{\mathbf{v}_j\}_{j=1}^{N_u}$ , we aim to construct a generator G for image captioning by reliably utilizing the undescribed images.

#### B. The Framework

It is notable that CPRC focuses on employing the undescribed images, and is a general semi-supervised framework. Thereby the image-sentence generator, i.e.,  $G: \mathbf{v} \to \mathbf{w}$ , can be represented as any state-of-the-art captioning model. In this paper, considering the effectiveness and reproducibility, we adopt the attention model, i.e., AoANet [9], for G as base model. In detail, the G is an encoder-decoder based captioning model, which always includes an image encoder and a text decoder. Given an image  $\mathbf{v}$ , the target of G is to generate a natural language sentence  $\hat{\mathbf{w}}$  describing the image. The formulation can be represented as:  $\hat{\mathbf{w}} = D(E(\mathbf{v}))$ , where the encoder E is usually a convolutional neural network [31, 32] for extracting the embedding of raw image input. Note that E usually includes refining module such as attention mechanism [33], which aims to refine the visual embedding for suiting the language generation dynamically. The decoder Dis widely used RNN-based model for the sequence prediction  $\hat{\mathbf{w}}_i$ .

The learning process of CPRC is shown in Figure 2. Specifically, CPRC firstly samples a mini-batch of images from the dataset  $\mathcal{D}$  (including described and undescribed images), and adopts the data augmentation techniques for each undescribed image (i.e., each image has K variants). Then we can acquire the generated sentences for both augmented images and the raw image using the G, and compute the predictions for image inputs and generated sentences using the shared prediction classifier f. The model is trained through two main objects: 1) *supervised loss*, which is designed for described images, i.e., supervised image-sentence pairs. In detail, supervised loss considers both the label and sentence predictions, including: a) *generation cross-entropy*, which employs the cross-entropy loss or reinforcement learning based

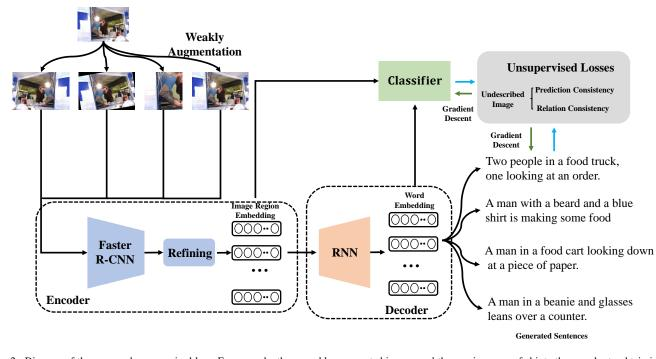


Fig. 2. Diagram of the proposed unsupervised loss. For example, three weakly-augmented images and the raw image are fed into the encoder to obtain image region embeddings, then four corresponding sentences are generated by the decoder. Then, the embeddings of image inputs and generated sentences are fed into the shared classifier to obtain the predictions. The model is trained by considering two objectives: 1) *supervised loss* includes the generation cross-entropy and prediction cross-entropy for described images. In detail, generated sentence. 2) *unsupervised loss* includes the prediction consistency and relation consistency utilizes the image's prediction as pseudo labels for corresponding generated sentence, and relation consistency consistency consist the generated sentences' distribution with image inputs' distribution.

reward [17] for generated sentence sequence and groundtruth sentence. b) prediction cross-entropy, which calculates the multi-label loss between image/sentence's prediction and label ground-truth. 2) unsupervised loss, which is designed for undescribed images. In detail, unsupervised loss considers both the informativeness and representativeness: a) prediction consistency, which uses the image's prediction as pseudo label to distill effective information for generated sentence, so as to measure the instance's informativeness; b) relation consistency, which adopts the relational structure of the augmented images as the supervision distribution for generated sentences, so as to measure the instance's representativeness. Therefore, in addition to the traditional loss for described images, we constrain the sentences generated from undescribed images by comprehensively using the raw image inputs as pseudo labels. The details are described as follows.

## C. Supervised Loss

1) Generation Loss: Given an image v, the decoder (Figure 2) generate a sequence of sentence  $\hat{\mathbf{w}} = \{w_1, w_2, \cdots, w_T\}$  describing the image, T is the length of sentence. Then, we can minimize the cross-entropy loss (i.e.,  $\ell_{XE}$ ) or maximize a reinforcement learning based reward [17] (i.e.,  $\ell_{RL}$ ), according to ground truth caption w:

$$\ell_{XE} = -\sum_{t=1}^{T} \log p(\mathbf{w}_t | \mathbf{w}_{1:t-1}),$$

$$\ell_{RL} = -\mathbb{E}_{\mathbf{w}_{1:T}} p[r(\mathbf{w}_{1:T})],$$
(1)

where  $\mathbf{w}_{1:T}$  denotes the target ground truth sequence,  $p(\cdot)$ is the prediction probability, the reward  $r(\cdot)$  is a sentencelevel metric for the sampled sentence and the ground-truth, which always uses the score of some metric (e.g. CIDEr-D [34]). In detail, as introduced in [17], captioning approaches traditionally train the models using the cross entropy loss. On the other hand, to directly optimize NLP metrics and address the exposure bias issue. [17] casts the generative models in the Reinforcement Learning terminology as [35]. In detail, traditional decoder (i.e., LSTM) can be viewed as an "agent" that interacts with the "environment" (i.e., words and image features). The parameters of the network define a policy, that results in an "action" (i.e., the prediction of the next word). After each action, the agent updates its internal "state" (i.e., parameters of the LSTM, attention weights etc). Upon generating the end-of-sequence (EOS) token, the agent observes a "reward" that is, e.g., the CIDEr score of the generated sentence.

2) Prediction Loss: On the other hand, we can measure the generation with classification task using label ground-truth y. We extract the embeddings of image input and generated sentence from the representation output layer. Considering that the image and corresponding sentence share the same semantic representations, the embeddings of image input and generated sentence can be further put into the shared classifier f for predicting. Thereby, the forward prediction process can be represented as:

$$\mathbf{p}^v = f(E_e(\mathbf{v})), \quad \mathbf{p}^w = f(D_e(E(\mathbf{v}))),$$

where  $\mathbf{p}^v$  and  $\mathbf{p}^w$  are normalized prediction distribution of image input and generated sentence.  $f(\cdot)$  denotes the shared classification model for text and image modalities. Without any loss of generality, we utilize three fully connected layer network here.  $E_e(\mathbf{v}), D_e(E(\mathbf{v})) \in \mathcal{R}^d$  represents the embeddings of image input and generated sentence. Note that  $E_e(\mathbf{v})$  and  $D_e(E(\mathbf{v}))$  are the final embeddings of image/text region embedding with  $mean(\cdot)$  operator. The commonly used image captioning dataset (i.e., COCO dataset) is a multilabel dataset, i.e., different from multi-class dataset that each instance only has one ground-truth, each instance has multiple labels. Therefore, we utilize the binary cross entropy loss (BCELoss) here:

$$\ell_p = \sum_{m \in \{v, w\}} H(\mathbf{p}^m, \mathbf{y}^m)$$
$$H(\mathbf{p}^m, \mathbf{y}^m) = -\sum_j (y_j^m \log p_j^m + (1 - y_j^m) \log(1 - p_j^m),$$
(2)

where  $H(\cdot)$  denotes the BCELoss for multi-label prediction, and the model's predictions are encouraged to be low-entropy (i.e., high-confidence) on supervised data.

## D. Unsupervised Loss

1) Prediction Consistency: First, we introduce the augmentation technique for transforming the images. Existing methods usually leverage two kinds of augmentations: a) Weak augmentation is a standard flip-and-shift strategy, which does not significantly change the content of the input. b) Strong augmentation always refers to the AutoAugment [36] and its variant, which uses reinforcement learning to find an augmentation strategy comprising transformations from the Python Imaging Library<sup>1</sup>. Considering that "strong" augmented (i.e., heavily-augmented) instances are almost certainly outside the data distribution, which leads to the low quality of generated sentence, we leverage the "weak" augmentation instead. In result, each image can be expanded to K + 1 variants, i.e.,  $\Psi(\mathbf{v}) = {\mathbf{v}_0, \mathbf{v}_1, \dots, \mathbf{v}_K}$ , 0 denotes the raw input.

Then, we input the augmented image set to the imagesentence generator G, and extract the embeddings of generated sentences from the representation output layer. The embeddings are further put into the shared classifier for prediction. Thereby, the prediction process can be represented as:

$$\mathbf{p}_{k}^{w} = f(D_{e}(E(\mathbf{v}_{k}))), \quad k \in \{0, 1, \cdots, K\},$$
 (3)

where  $f(\cdot)$  denotes the shared classification model for text and image modalities.  $D_e(E(\mathbf{v}_k)) \in \mathcal{R}^d$  represents the embedding of generated sentence. Similarly, we can acquire the prediction of image inputs:  $\mathbf{p}_k^v = f(E_e(\mathbf{v}_k)), \quad k \in \{0, 1, \dots, K\}, E_e(\mathbf{v}_k) \in \mathcal{R}^d$  represents the embedding of image. The commonly used image captioning dataset (i.e., COCO dataset) is a multi-label dataset, i.e., different from multi-class dataset that each instance only has one ground-truth, each instance in COCO has multiple labels. Therefore, traditional pseudolabeling that leverages "hard" labels (i.e., the arg max of

<sup>1</sup>https://www.pythonware.com/products/pil/

model's output) is inappropriate, because it is difficult to determine the number of "hard" label for each instance. As a consequence, we directly utilize the prediction of image for knowledge distillation [37] in the multi-label BCEloss:

$$\ell_{pc} = \sum_{k \in \{0, 1, \cdots, K\}} H(\mathbf{p}_{k}^{v}, \mathbf{p}_{k}^{w})$$
$$H(\mathbf{p}_{k}^{v}, \mathbf{p}_{k}^{w}) = -\sum_{j} (p_{k_{j}}^{v} \log p_{k_{j}}^{w} + (1 - p_{k_{j}}^{v}) \log(1 - p_{k_{j}}^{w})),$$
(4)

where  $H(\cdot)$  denotes the binary cross entropy loss (BCELoss), and the model's predictions are encouraged to be low-entropy (i.e., high-confidence) on unsupervised data.

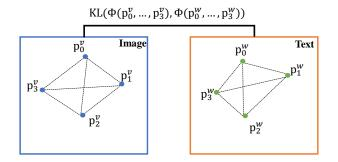


Fig. 3. The relational consistency. The blue and orange rectangles represent image domain and text domain, respectively. Any point inside the rectangles represents a specific instance in that domain. Relational Consistency: for example, given a tuple of image instances { $v_0$ ,  $v_1$ ,  $v_2$ ,  $v_3$ ,  $v_4$ }, relational consistency loss requires that the generated sentences, { $w_0$ ,  $w_1$ ,  $w_2$ ,  $w_3$ ,  $w_4$ }, should share the similar relation structure with the raw inputs.

2) Relation Consistency: Inspired by the linguistic structuralism [38] that relations can better present the knowledge than individual example, the primary information actually lies in the structure of the data space. Therefore, we define a new relation consistency loss,  $\ell_{rc}$ , using a metric learning-based constraint, which calculates the KL divergence of the similarity vectors between the image inputs and generated sentences. The relation consistency aims to ensure the structural knowledge using mutual relations of data examples in the raw inputs. Specifically, each image input can be denoted as a bag of K+1 instances, i.e.,  $\Psi(\mathbf{v})$ , while the corresponding generated sentences can also be represented as a bag of instances, i.e.,  $G(\Psi(\mathbf{v}))$ . With the shared classifier, the image and sentence prediction can be formulated as:

$$\mathbf{p}_k^v = f(E_e(\mathbf{v}_k)), \quad k \in \{0, 1, \cdots, K\}$$
  
$$\mathbf{p}_k^w = f(D_e(E(\mathbf{v}_k))), \quad k \in \{0, 1, \cdots, K\},$$

With the predictions of image inputs and generated sentences, the objective of relational consistency can be formulated as:

$$\ell_{rc} = KL(\Phi(\mathbf{p}_0^v, \mathbf{p}_1^v, \cdots, \mathbf{p}_K^v), \Phi(\mathbf{p}_0^w, \mathbf{p}_1^w, \cdots, \mathbf{p}_K^w)), \quad (5)$$

 $KL(a,b) = a \log \frac{a}{b}$  is the KL divergence that penalizes difference between the similarity distributions of image inputs and the similarity distributions of generated sentences.  $\Phi$  is a relation prediction function, which measures a relation energy of the given tuple. In detail,  $\Phi$  aims to measure the similarities formed by the examples in semantic prediction space:

$$\Phi(\mathbf{p}_{0}^{v}, \mathbf{p}_{1}^{v}, \cdots, \mathbf{p}_{K}^{v}) = [q_{mn}^{v}]_{m,n\in[0,\cdots,K]}$$

$$\Phi(\mathbf{p}_{0}^{w}, \mathbf{p}_{1}^{w}, \cdots, \mathbf{p}_{K}^{w}) = [q_{mn}^{w}]_{m,n\in[0,\cdots,K]}$$

$$q_{mn}^{v} = \frac{exp(d_{mn}^{v})}{\sum exp(d_{\cdot}^{v})}$$

$$q_{mn}^{w} = \frac{exp(d_{mn}^{w})}{\sum exp(d_{\cdot}^{w})},$$
(6)

where  $d_{mn}^v = -Dist(\mathbf{p}_m^v, \mathbf{p}_n^v), d_{mn}^w = -Dist(\mathbf{p}_m^w, \mathbf{p}_n^w)$ measures the distance between  $(\mathbf{p}_m^v, \mathbf{p}_n^v)$  and between  $(\mathbf{p}_m^w, \mathbf{p}_n^w)$  respectively,  $Dist(\mathbf{p}_m^v, \mathbf{p}_n^v) = \|\mathbf{p}_m^v - \mathbf{p}_n^v\|_2$  and  $Dist(\mathbf{p}_m^w, \mathbf{p}_n^w) = \|\mathbf{p}_m^w - \mathbf{p}_n^w\|_2$ .  $q_{mn}^v$  and  $q_{mn}^w$  denote the relative instance-wise similarity. Finally, we pull the  $[q_{mn}^v]$  and  $[q_{mn}^v]$  into vector form. In result, the relation consistency loss can deliver the relationship of examples by penalizing structure differences. Since the structure has higher-order properties than single output, it can transfer knowledge more effectively, and is more suitable for consistency measure.

## E. Overall Function

In summary, with the limited amount of parallel imagesentence pairs and large amount of undescribed images, we define the total loss by combining the Eq. 1, Eq. 2, Eq. 4 and Eq. 5:

$$L = \sum_{j=1}^{N_l} \ell_s(\mathbf{v}_i, \mathbf{w}_i, \mathbf{y}_i) + \sum_{j=1}^{N_u} \lambda_1 \ell_{pc}(\mathbf{v}_i) + \lambda_2 \ell_{rc}(\mathbf{v}_i)$$
$$\ell_s(\mathbf{v}_i, \mathbf{w}_i, \mathbf{y}_i) = \ell_c(\mathbf{v}_i, \mathbf{w}_i) + \ell_p(\mathbf{v}_i, \mathbf{w}_i, \mathbf{y}_i)$$
(7)

where  $\ell_c$  denotes the captioning loss, which can be adopted as  $\ell_{XE}$  or  $\ell_{RL}$  in Eq. 1. Note that  $\ell_c$  and  $\ell_p$  are with same order of magnitude, so we do not add hyper-parameter here.  $\lambda_1$  and  $\lambda_2$  are scale values that control the weights of different losses. In  $\ell_s$ , we use labeled images and sentences to jointly train the shared classifier f, which increases the amount of training data, as well as adjusts the classifier to better suit subsequent prediction of augmented images and generated sentences. Furthermore, considering that the pseudo labels  $\mathbf{p}^v, \mathbf{p}^w$  may exist noises, we can also adopt a confidence threshold that retains confident generated sentences. The Eq. 7 can be reformulated as:

$$L = \sum_{j=1}^{N_l} \ell_s(\mathbf{v}_i, \mathbf{w}_i, \mathbf{y}_i) + \sum_{j=1}^{N_u} \mathbf{1}(\max(\mathbf{p}_{j_0}^v) \ge \tau)$$
$$\{\lambda_1 \ell_{pc}(\mathbf{v}_i) + \lambda_2 \ell_{rc}(\mathbf{v}_i)\}$$
$$\ell_s(\mathbf{v}_i, \mathbf{w}_i, \mathbf{y}_i) = \ell_{XE}(\mathbf{v}_i, \mathbf{w}_i) + \ell_p(\mathbf{v}_i, \mathbf{w}_i, \mathbf{y}_i)$$
(8)

where  $\mathbf{p}_{j_0}^v$  denotes the prediction probability of the *j*-th raw image input,  $\tau$  is a scalar hyperparameter denoting the threshold above which we retain the generated sentences. The details are shown in Algorithm 1.

## Algorithm 1 The Code of CPRC

Input: Data:  $\mathcal{D} = \{\{\mathbf{v}_i, \mathbf{w}_i, \mathbf{y}_i\}_{i=1}^{N_p}, \{\mathbf{v}_j\}_{j=1}^{N_u}\}$ Parameters:  $\lambda_1, \lambda_2$ Output:

Image captioning mapping function: G

1: Initialize the G and f randomly;

- 2: while stop condition is not triggered do
- 3: for mini-batch sampled from  $\mathcal{D}$  do
- 4: Calculate  $\ell_s$  according to Eq. 1 and Eq. 2;
- 5: Calculate  $\ell_{pc}$  according to Eq. 4;
- 6: Calculate  $\ell_{rc}$  according to Eq. 5;
- 7: Calculate L according to Eq. 7 or Eq. 8;
- 8: Update model parameters of G, f using SGD;

9: end for

10: end while

#### **IV. EXPERIMENTS**

## A. Datasets

We adopt the popular MS COCO dataset [39] for evaluation, as former related methods are mostly practiced exclusively on this dataset [9, 17, 18, 40, 41]. MS COCO dataset contains 123,287 images (82,783 training images and 40,504 validation images), each labeled with 5 captions. The popular test sets are divided into two categories: online evaluation and offline evaluation. Considering that all methods are evaluated under semi-supervised scenario, online evaluation cannot be used, so we only use offline evaluation. The offline "Karpathy" data split [42] contains 5,000 images for validation, 5,000 images for testing, and the rest for training. To construct the semi-supervised scenario, we randomly selected examples with artificially set proportions as supervised data from the training set, and the rest are unsupervised data.

#### **B.** Implementation Details

The target of CPRC is to train the generator G. In detail, we employ AoANet [9] structure for G as base model. Meanwhile, we adopt fully connected networks for f with three fully connected layers (with 1024 dimension for the hidden layers). The dimension of original image vectors is 2048 and we project them to a new space with the dimension of 1024 following [9]. The K = 3, i.e., each image has three augmentations using random occlusion technique. As for the training process, we train AoANet for 40 epochs with a minibatch size of 16, and ADAM [43] optimizer is used with a learning rate initialized by  $10^{-4}$  and annealed by 0.8 every 3 epochs. The parameter  $\lambda_1$  and  $\lambda_2$  is tuned in  $\{0.01, 0.1, 1, 10\}$ , and  $\tau = 0.1$ . The entire network is trained on an Nvidia TITAN X GPU.

### C. Baselines and Evaluation protocol

The comparison models fall into three categories: 1) state-of-the-art supervised captioning methods: SCST [17], AoANet [9], AAT [40], ORT [41] and GIC [18]. Note that

Methods			(	Cross-Ent	ropy Los	ss			CIDEr-D Score Optimization							
	B@1	B@2	B@3	B@4	M	R	C	S	B@1	B@2	B@3	B@4	М	R	C	S
SCST	56.8	38.6	25.4	16.3	16.0	42.4	38.9	9.3	59.4	39.5	25.3	16.3	17.0	42.9	43.7	9.9
AoANet	67.9	49.8	34.7	23.2	20.9	49.2	69.2	14.3	66.8	48.6	34.1	23.6	21.8	48.7	70.4	15.2
AAT	63.2	45.8	31.7	21.3	19.0	47.6	58.0	12.4	66.7	48.1	33.3	22.7	20.4	47.8	63.5	13.2
ORT	63.6	45.8	31.7	21.4	19.4	46.9	61.1	12.6	65.3	46.5	31.9	21.3	20.3	47.2	62.0	13.3
GIC	63.0	46.8	33.2	20.0	19.2	50.3	50.5	12.3	64.7	46.9	32.0	20.7	19.0	47.8	55.7	12.5
Graph-align	-	-	-	-	-	-	-	-	67.1	47.8	32.3	21.5	20.9	47.2	69.5	15.0
UIC	-	-	-	-	-	-	-	-	41.0	22.5	11.2	5.6	12.4	28.7	28.6	8.1
A3VSE	68.0	50.0	34.9	23.3	20.8	49.3	69.6	14.5	67.6	49.6	35.2	24.5	22.1	49.3	72.4	15.3
AoANet+P	67.4	49.7	35.2	24.3	22.3	49.1	71.7	14.9	67.2	49.5	35.9	24.4	21.6	50.1	74.2	15.7
AoANet+C	67.1	49.4	35.2	24.5	22.7	49.5	71.5	14.9	67.8	49.4	35.5	24.7	22.0	50.0	73.9	15.6
PL	67.8	49.6	35.2	24.2	22.0	50.4	74.7	15.6	67.9	50.0	35.6	24.3	22.2	49.7	76.6	16.1
AC	67.8	48.8	34.6	23.7	21.9	49.1	69.7	14.5	67.9	50.0	25.3	24.1	22.1	49.7	73.0	15.5
Embedding+	65.1	46.4	31.9	21.5	20.7	47.6	65.1	14.1	65.6	47.1	32.3	22.6	20.8	47.8	69.1	14.5
Semantic+	68.3	49.9	34.9	23.8	21.5	49.9	70.3	14.7	69.3	50.8	35.5	24.1	21.6	50.0	72.7	14.9
Strong+	68.4	50.8	35.4	24.8	22.5	50.6	77.8	16.2	69.5	51.5	36.7	25.5	23.3	50.6	78.6	16.7
w/o Prediction	68.3	49.6	35.3	24.4	22.2	49.6	70.5	15.0	68.2	50.4	35.8	24.8	22.5	50.1	73.6	15.6
w/o Relation	68.1	50.0	35.5	24.8	22.4	50.5	75.2	15.8	68.3	50.5	35.8	24.9	22.7	50.4	76.9	16.3
w/o $ au$	66.9	49.8	34.5	24.2	21.5	49.5	76.2	15.4	68.5	50.8	36.2	25.0	22.5	49.8	77.5	16.2
CPRC	68.8	51.1	35.5	24.9	22.8	50.4	77.9	16.2	69.9	51.8	36.7	25.5	23.4	50.7	78.8	16.8

TABLE I Performance of comparison methods on MS-COCO "Karpathy" test split, where B@N, M, R, C and S are short for BLEU@N, METEOR, ROUGE-L, CIDER-D and SPICE scores.

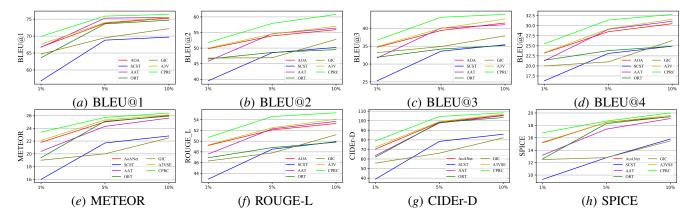


Fig. 4. Relationship between captioning performance with different ratio of supervised data.

these methods can only utilize the supervised image-sentence pairs. 2) state-of-the-art unsupervised captioning methods: Graph-align [12] and UIC [11]. These approaches utilize the independent image set and corpus set for training. 3) state-of-the-art semi-supervised method: A3VSE [15].

Moreover, we conduct extra ablation studies to evaluate each term in our proposed CPRC: 1) AoANet+P, we combine the label prediction consistency with the original AoANet generation loss as multi-task loss (only using the supervised data); 2) AoANet+C, we combine the relation consistency loss with the original AoANet generation loss as multi-task loss (only using the supervised data); 3) PL, we replace the prediction consistency with pseudo labeling as traditional semi-supervised methods; 4) AC, we replace the relation consistency with augmentation consistency as traditional semisupervised methods; 5) Embedding+, we replace the relational consistency loss with embedding consistency loss, which minimizes the difference between the embedding of image inputs and generated sentences; 6) Semantic+, we replace the relational consistency loss with prediction consistency loss, which minimizes the difference between the predictions of image inputs and generated sentences; 7) Strong+, we replace the weak augmentation with strong augmentation for CPRC; 8) w/o Prediction, CPRC only retains the relation consistency loss in Eq. 8; 9) w/o Relation, CPRC only retains the prediction consistency in Eq. 8; and 10) w/o  $\tau$ , CPRC removes the confidence threshold as Eq. 7. For evaluation, we use different metrics, including BLEU [44], METEOR [45], ROUGE-L [9], CIDEr-D [34] and SPICE [46], to evaluate the proposed method and comparison methods. All the metrics are computed with the publicly released code<sup>2</sup>.

In fact, the CIDer-D and SPICE metric is more suitable for the image caption task [34, 46]. One of the problems with using metrics such as BIEU, ROUGE, CIDEr and METEOR is that these metrics are primarily sensitive to n-gram overlap. However, n-gram overlap is neither necessary nor sufficient

<sup>2</sup>https://github.com/tylin/coco-caption

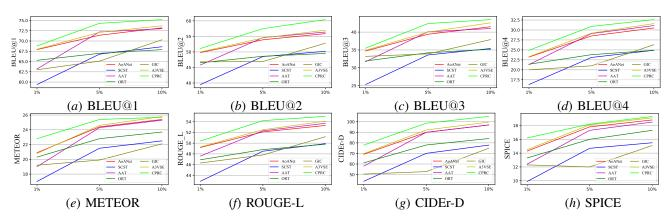


Fig. 5. Relationship between caption performance with different ratio of supervised data (Cross-Entropy Loss).



CPRC: a man doing a trick on a skateboard on a rail. AoANet: a man on a skateboard on a skateboard. A3VSE: a snowboarder is riding a trick on a skateboard. GT1: The skateboarder is putting on a show using the picnic table as his stage.

GT2: A skateboarder pulling tricks on top of a picnic table. GT3: A man riding on a skateboard on top of a table. GT4: A skate boarder doing a trick on a picnic table. GT5: A person is riding a skateboard on a picnic table with a crowd watching.



CPRC: a dog is standing next to a brown. AoANet: a close up of a dog in a chair. A3VSE: a dog is standing on top of a boat. GT1: A dog sticking its head into a small pet bed. GT2: a little dog checking out a pet bed. GT3: A small dog biting a small dog bed. GT4: A small dog sniffs the inside of its bed. GT5: A dog small dog sniffing a dog bed.



CPRC: a bathroom with a white sink and a toilet in it. AoANet: a bathroom with a sink and a sink. A3VSE: a bathroom with a toilet sink and sink. GT1: A bathroom with a toilet, sink, bath tub, and a small cabinet. GT2: a bath room with a bath tub a toilet and a sink. GT3: A bathroom with lighting and a toilet and other things. GT4: A large whirlpool tub in the corner of a tiled bathroom. GT5: A white bathroom with all of the necessities.

CPRC: a pizza sitting on top of a wooden cutting board.
AoANet: a pizza with cheese on a wooden board.
A3VSE: a pizza sitting on top of a cutting board.
GT1: A colorful pizza sits on a wooden cutting board.
GT2: An uncooked meat and vegetable pizza sitting on a wooden board.
GT3: A pizza with different toppings mushrooms, peppers, onions peperoni.
GT4: A pizza on a cutting board has colorful vegetables and pepperoni.
GT5: A pizza with multiple toppings sits on a wooden board.



CPRC: a person is jumping in the air with a snowboard. AoANet: a person riding a snowboard on a snowboard. A3VSE: a man jumping in the air on a skateboard. GT1: A man flying through the air while riding a snowboard. GT2: A man on a snowboard in the air above a pile of snow. GT3: A person is high in the air on their skateboard. GT4: Snowboarder performs airborne stunt after doing a jump GT5: A person up in the air on a snowboard.

CPRC: a group of horses standing in a field.
AoANet: two horses are standing in the snow on the snow.
A3VSE: two horses standing in the snow.
GT1: Two brown horses standing next to a white horse on a snow covered field.
GT2: A group of horses grazing in the snow.
GT3: horses eating grass through the snow in a field.

**GT4:** Three horses are grazing in the snow covered pasture. **GT5:** Three horses grazing in the snow with trees in the background.

Fig. 6. Examples of captions generated by CPRC and baseline models as well as the corresponding ground truths.

for two sentences to convey the same meaning [?]. As shown in the example provided by [46], consider the following two captions (a,b) from the MS COCO dataset:

(a) A young girl standing on top of a tennis court.

(b) A giraffe standing on top of a green field.

The captions describe two different images. However, the mentioned n-gram metrics produces a high similarity score due to the presence of the long 5-gram phrase "standing on top of a" in both captions. Meanwhile, the following captions (c,d) obtained from the same image:

(c) A shiny metal pot filled with some diced veggies.


(d) The pan on the stove has chopped vegetables in it.

These captions convey almost the same meaning, whereas exhibit low n-gram similarity as they have no words in common.

To solve this problem, SPICE [46] estimated caption quality by transforming both candidate and reference captions into a graph-based semantic representation (i.e., scene graph). The scene graph can explicitly encodes the objects, attributes and relationships found in image captions, abstracting away most of the lexical and syntactic idiosyncrasies of natural language in the process. CIDer-D [34] measured the similarity of a candidate sentence to a majority of how most people describe the image (i.e. the reference sentences).

# D. Qualitative Analysis

Table I presents the quantitative comparison results with state-of-the-art methods (i.e., 1% supervised data and 99% unsupervised in the training set), it is notable that supervised captioning methods can only develop the mapping functions with supervised data, and leave out the unsupervised data. For fairness, all the models are first trained under cross-entropy loss and then optimized for CIDEr-D score as [9]. "-" represents the results have not given in the raw paper. The results reveal that: 1) AoANet achieves the best scores on most metrics compared with the existing supervised methods. Therefore, CPRC adopts AoANet as the base image-sentence mapping function. 2) Unsupervised approach, i.e., UIC, achieve the worst performance on all metrics under different loss. This verifies that the generated sentence may mismatch the image





**Rotation 45 degrees** 

Turn around



a table

vegetables

vegetables.

Upside down

CPRC (raw): a sheep standing next to a baby sheep in a field. CPRC (Rotation 45 degrees): a sheep standing next to a baby sheep. CPRC (Turn around): two sheep standing in a grassy field. CPRC (Upside down): a cow sheep standing next to a herd of sheep. GT1: Adult sheep with young white lamb in farm setting. GT2: A large lamb stands next to a baby lamb. GT3: An adult sheep standing next to a baby sheep on a farm. GT4: A sheep and lamb in a grassy field next to fence.

GT5: A lamb standing next to its mother in a field.

CPRC (raw): a bowl of vegetables sitting next to a table. CPRC (Rotation 45 degrees): a bowl of vegetables and vegetables on

CPRC (Turn around): a plate of fruits and vegetables. CPRC (Upside down): a bowl of fruit and bananas on a table. GT1: A wooden table topped with green juice and with fruits and

GT5: A cup of green drink and some vegetables.

GT2: A smoothie is pictured next to several fruits and vegetables. GT3: a brown table two apples a banana a jar and some other green

GT4: There are fruits and vegetables set next to a green smoothie.

 Raw
 Rotation 45 degrees
 Turn around
 Upside down

Fig. 7. (Best viewed in color) Examples of captions generated by augmented images.

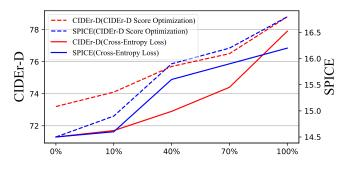


Fig. 8. Relationship between captioning performance with different ratio of unsupervised data (CIDEr-D Score Optimization).

with a high probability when only considering the domain discriminator. Graph-align performs better than supervised approaches, but worse than A3VSE on most metrics, because it ignores to measure specific example matching. 3) Semi-Supervised method, i.e., A3VSE, has little effect on improving the captioning performance, e.g., cross-entropy loss/CIDEr-D score optimization only improves 0.4/2.0 and 0.2/0.1 on CIDEr-D and SPICE scores comparing with AoANet, because it is more difficult to ensure the quality of generated sentences. 4) CPRC achieves the highest scores among all compared methods in terms of all metrics, on both the cross-entropy loss and CIDEr-D score optimization stage, except ROUGE-L on cross-entropy loss. For example, CPRC achieves a state-of-theart performance of 77.9/78.8 (CIDEr-D score) and 16.2/16.8 (SPICE score) under two losses (cross-entropy and CIDEr-D score), that acquires 8.7/8.4 and 1.9/1.6 improvements comparing with AoANet. The phenomena indicates that, with limited amount of supervised data, existing methods cannot construct a well mapping function, whereas CPRC can reliably utilize the undescribed image to enhance the model; and 5) CPRC performs better than w/o  $\tau$  on all metrics, which indicates the effectiveness of threshold confidence.

## E. Ablation Study

To quantify the impact of proposed CPRC modules, we compare CPRC against other ablated models with various

settings. The bottom half of Table I presents the results: 1) AoANet+P and AoANet+C achieve better performance than AoANet, which indicates that the prediction loss and relation consistency loss can improve the generator learning, because the labels can provide extra semantic information; meanwhile, AoANet+P performs better than AoANet+C on most metric, which indicates that prediction loss is more significant than relation consistency; 2) PL and AC perform worse than the w/o Prediction and w/o Relation, which verifies that traditional semi-supervised techniques considering pseudo labeling are not as good as cross-modal semi-supervised techniques considering raw image as pseudo supervision; 3) Embedding+ performs worse than the Semantic+, which reveals that embeddings are more difficult to compare than predictions since image and text have heterogeneous representations; 4) Strong+ performs worse than CPRC, which validates that the strong augmentation may impact the generated sentence, and further affect the prediction as well as causing the noise accumulation; 5) Both the w/o Prediction and w/o Relation can improve the captioning performance on most criteria, especially on the important criteria, i.e., CIDEr-D and SPICE. The results indicate that both the prediction and relation consistencies can provide effective supervision to ensure the quality of generated sentences; 6) The effect of w/o Relation is more obvious, which shows that prediction loss can further improve the scores by comprehensively considering the semantic information; and 7) CPRC achieves the best scores on most metrics, which indicates that it is better to combine the content and relation information.

## F. CPRC with Different Captioning Model

To explore the generality of CPRC, we conduct more experiments by incorporating CPRC with different supervised captioning approaches, i.e., SCST (encoder-decoder based model), GIC (attention based model). Note that we have not adopted the editing based method considering the reproducibility, the results are recorded in Table V. We find that all the methods, i.e., SCST, GIC and AoANet (results can refer to the Table I), have improved the performance after combing the



CPRC: two birds are flying under a red umbrella AoANet: a computer that is on the top of a pole A3VSE:

there is a picture of a computer on a computer GT1: A bird is just barely visible in the sky around a red umbrella.

GT2: A view of someone in the sky parachuting to the ground.

GT3: there is a kite that is being flown high in the sky GT4: close up of a paper with type on it and a blue sky GT5: A man is floating with a parachute high in the sky

CPRC: a plate of cake and apple on a plate

A3VSE: a piece of cake that is on a plate

apple bread dribbled with cream

apples on the plate.

fork

tastes like.

AoANet: a white plate with a piece of cake on it

GT1: A desert with icing and a sliced apple beside it.

GT2: A piece of cake with a fork and one and a half

GT3: An fresh apple and a half on a plate with a slice of

GT4: A dessert with cake and apples is on a plate with a

GT5: The cut apples give a hint about what the cake



CPRC: a teddy bear sitting on the beach with a surfboard AoANet: a group of teddy bears standing next to a beach A3VSE: a group of teddy bears sitting on a beach GT1: A giant sonic the hedgehog standing on a beach with a surfboard GT2: A cartoon character and North Shore surfboard are in the sands of this beach. GT3: A large figure and a surf board in the sand.

- GT4: A large Sonic statue on a beach next to a surf board. GT5: A cartoon character standing on the beach by a surf boards standing in the sand.
- CPRC: a couple of men flying a frisbee on a beach AoANet: a man is laying on the beach with a man on the beach
- A3VSE: a man is laying on a beach with a kite
- GT1: The men are both diving to catch the frisbee
- GT2: Two people on the beach are flying to catch a Frisbee.
- GT3: Two people are reaching for a toy on a beach. GT4: some men are jumping around at a beach
- GT5: Two people jump toward each other to catch a frisbee



CPRC: a group of people standing in a building with a AoANet: a group of people standing next to a large

building A3VSE: a group of people standing outside of a building

GT1: A bunch of people sit in an open court vard GT2: a small group of people standing around a ball patio

GT3: A group of people walking around a parking lot. GT4: A group of people in front of a white building GT5: Many people on a courtyard under a clock.',



CPRC: a plate of food with broccoli and broccoli AoANet: a plate of vegetables in a table A3VSE: a plate of pasta with vegetables GT1: A filled plate of Chinese food with broccoli

GT2: a broccoli dish on a plate on a table GT3: Some sort of dish on a plate with pasta, mushrooms

and broccoli GT4: There is broccoli in the food on the plate. GT5: Asian vegetable stir fry dish with wreath of broccol



CPRC: a knife is laying on top of a cutting board AoANet: a pair of scissors on a wooden table A3VSE: a pair of scissors sitting on a wooden table GT1: A knife sticking out of the side of a block of cheese GT2: A knife is cutting into a large vam. GT3: A white cutting board with a serrated steak knife cut into and resting on a vegetable. GT4: A knife and cheese sit on a cutting board. GT5: A block of cheese on a cutting board with a knife in it

CPRC: a woman standing in a kitchen with a oven AoANet: a woman in a woman in a kitchen A3VSE: a woman standing in a kitchen with a sink and a kitchen GT1: A tall woman is standing in a small kitchen. GT2: A girl is standing in a kitchen with a mug in her hands ... GT3: Woman in knitted jump pants and yellow sleeveless top, in kitchen scene with matching yellow tone area. GT4: a woman standing in a kitchen near a refrigerator and a stove GT5: A woman with pigtails is standing in a kitchen.

Fig. 9. Examples of captions generated by CPRC and baseline models as well as the corresponding ground truths (GT1-GT5 are the 5 given ground-truth sentences).

TABLE II PERFORMANCE OF CPRC WITH DIFFERENT CAPTION MODEL ON MS-COCO "KARPATHY" TEST SPLIT, WHERE B@N, M, R, C AND S ARE SHORT FOR BLEU@N, METEOR, ROUGE-L, CIDER-D AND SPICE SCORES.

and assorted mushroom varieties.

Methods		Cross-Entropy Loss									
1.10 alo ao	B@1	B@2	B@3	B@4	М	R	C	S			
SCST	56.8	38.6	25.4	16.3	16.0	42.4	38.9	9.3			
GIC	63.0	46.8	33.2	20.0	19.2	50.3	50.5	12.3			
SCST+CPR		45.9	31.7	21.6	19.4	45.8	48.1	10.2			
GIC+CPRC		47.5	34.5	21.4	19.2	50.8	57.7	13.4			
Methods		CIDEr-D Score Optimization									
	<b>B</b> @1	B@2	B@3	B@4	М	R	C	S			
SCST	59.4	39.5	25.3	16.3	17.0	42.9	43.7	9.9			
GIC	64.7	46.9	32.0	20.7	19.0	47.8	55.7	12.5			
SCST+CPR		48.0	33.7	22.7	20.4	47.9	48.7	10.7			
GIC+CPRC		47.9	34.8	21.8	19.8	48.2	58.9	13.6			

CPRC framework. This phenomena validates that CPRC can well combine the undescribed images for existing supervised captioning models.

## G. Influence of the Supervised and Unsupervised Images

To explore the influence of supervised data, we tune the ratio of supervised data, and the results are recorded in Figure 4 and Figure 5 with different metrics. Here, we find that with the percentage of supervised data increase, the performance of CPRC improves faster than other state-of-theart methods. This indicates that CPRC can reasonably utilize the undescribed images to improve the learning of generator. Furthermore, we validate the influence of unsupervised data, i.e., we fix the supervised ratio to 1%, and tune the ratio of unsupervised data in  $\{10\%, 40\%, 70\%, 100\%\}$ , the results are recorded in Figure 8. Note that one of the problems by using metrics, such as BIEU, ROUGE, CIDEr-D and METEOR to evaluate captions, is that these metrics are primarily sensitive to n-gram overlap [9, 46]. Therefore, we only give the results of CIDer-D and SPICE here (refer to the supplementary for more details). We find that with the percentage of unsupervised data increases, the performance of CPRC also improves. This indicates that CPRC can make full use of undescribed images for positive training.

TABLE III PERFORMANCE OF CPRC WITH DIFFERENT AUGMENTATION NUMBER ON MS-COCO "KARPATHY" TEST SPLIT, WHERE B@N, M, R, C AND S ARE SHORT FOR BLEU@N, METEOR, ROUGE-L, CIDER-D AND SPICE SCORES.

Methods		Cross-Entropy Loss										
	B@1	B@2	B@3	B@4	M	R	C	S				
K=1	67.5	48.9	34.6	22.5	21.1	48.4	74.7	15.5				
K=2	67.8	49.5	34.9	23.4	21.7	49.5	75.9	15.8				
K=3	68.8	51.1	35.5	24.9	22.8	50.4	77.9	16.2				
K=4	67.9	49.8	34.8	24.2	22.2	50.1	76.8	16.0				
K=5	67.6	49.7	34.5	23.8	22.0	49.8	76.2	16.0				
Methods	CIDEr-D Score Optimization											
lineunous	B@1	B@2	B@3	B@4	M	R	C	S				
K=1	68.0	50.1	35.7	24.8	22.0	49.5	77.1	16.1				
K=2	68.3	50.5	35.9	25.3	22.1	49.7	77.7	16.5				
K=3	69.9	51.8	36.7	25.5	23.4	50.7	78.8	16.8				
K=4	68.7	51.4	36.5	25.2	22.8	49.7	77.4	16.3				
K=5	68.3	50.8	35.9	25.1	22.7	49.4	77.3	16.2				

## H. Influence of the Augmentation Number

To explore the influence of augmentation number, i.e., K, we conduct more experiments. In detail, we tune the K in  $\{1, 2, 3, 4, 5\}$  and recorded the results in Table III. The results reveal that the CPRC achieves the best performance with K = 3, for the reason that additional inconsistent noises between image and sentence may be introduced with the the number of augmentations increase.

TABLE IV PERFORMANCE OF CPRC WITH DIFFERENT  $\tau$  ON MS-COCO "KARPATHY" TEST SPLIT, WHERE B@N, M, R, C AND S ARE SHORT FOR BLEU@N, METEOR, ROUGE-L, CIDER-D AND SPICE SCORES.

	Cross-Entropy Loss											
Methods	B@1	B@2	B@3	B@4	M	R	C	S				
	66.9 68.8 66.4 64.2	49.8 <b>51.1</b> 49.5 48.1	34.5 35.5 34.3 33.4	24.2 24.9 24.0 22.9	21.5 22.8 21.1 20.4	49.5 <b>50.4</b> 48.8 46.5	76.2 77.9 75.8 73.3	15.4 <b>16.2</b> 15.2 15.0				
Methods	B@1	CIDEr-D Score Optimization           B@1   B@2   B@3   B@4   M   R   C   S										
$egin{aligned} & \tau = 0 \ &  au = 0.1 \ &  au = 0.4 \ &  au = 0.7 \end{aligned}$	68.5 69.9 68.4 64.8	50.8 51.8 50.2 48.6	36.2 36.7 36.1 34.2	25.0 25.5 24.8 23.5	22.5 23.4 22.1 20.8	49.8 <b>50.7</b> 49.5 47.3	77.5 78.8 77.1 73.7	16.2 <b>16.8</b> 16.1 15.1				

### I. Influence of the Confidence Threshold

To explore the influence of confidence threshold, i.e.,  $\tau$ , we conduct more experiments. In detail, we tune the  $\tau$  in  $\{0, 0.1, 0.4, 0.7\}$  and recorded the results in Table IV. The results reveal that the performance of CPRC increases firstly, then decreases with the increasing of  $\tau$ . The reason is that fewer undescribed images are used with the increasing of  $\tau$ , thereby the generator training has not fully explored the unsupervised data.

## J. Visualization and Analysis

Figure 6 shows a few examples with captions generated by our CPRC and two baselines, A3VSE and AoANet, as well as the human-annotated ground truths. From these examples, we find that the generated captions of baseline models lack the logic of language and lose accurate for the image content, while CPRC can generate accurate captions in high quality.

Figure 7 shows an example of augmented images and corresponding generated captions. From these examples, we find that the generated captions basically have similar semantic information, which can help the prediction and relation consistencies for the undescribed images.

## V. INFLUENCE OF LABEL PREDICTION

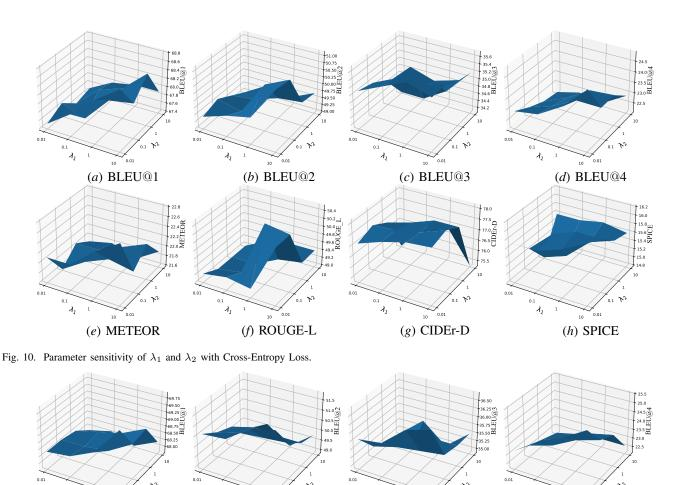
To explore the effect of prediction loss, we conduct more experiments and exhibit several cases. Figure 9 shows a few examples with captions generated by our CPRC and two baselines, A3VSE and AoA, as well as the humanannotated ground truths. From these examples, we find that the generated captions of baseline models lack the logic of language and inaccurate for the image content, while CPRC can generate accurate captions in high quality. Meanwhile, it can be clearly seen that the label prediction helps the generator to understand the image from the red part of the sentence generated by CPRC, for example, in figure 9 (a), the content of the image is complicated and the part of bird is not obvious, which causes the sentences generated by AoANet and A3VSE inconsistent with the ground-truths. But CPRC can generate a good description of "bird" and "umbrella" by combining label prediction information.

#### A. Sensitivity to Parameters

The main parameters are the  $\lambda_1$  and  $\lambda_2$  in Eq. 5 of the main body. We vary the parameters in  $\{0.01, 0.1, 1, 10\}$  to study its sensitivity for different performance, and record the results in Figure 10 and Figure 11. We find that CPRC always achieves the best performance with small  $\lambda_1$  (i.e.,  $\lambda_1 = 0.01$ ) and large  $\lambda_2$  (i.e.,  $\lambda_2 = 10$ ) in terms of all metrics, on both cross-entropy and CIDEr-D score optimization. This phenomenon also validates that the relation consistency loss plays an important role in enhancing the generator.

## VI. CONCLUSION

Since traditional image captioning methods are usually working on supervised multi-modal data, in this paper, we investigated how to use undescribed images for semi-supervised image captioning. Specifically, our method can take Crossmodal Prediction and Relation Consistency (CPRC) into consideration. CPRC employs prediction distillation for the predictions of sentences generated from undescribed images, and develops a novel relation consistency between augmented images and generated sentences to retain the important relational knowledge. As demonstrated by the experiments on the MS-COCO dataset, CPRC outperforms state-of-the-art methods in various complex semi-supervised scenarios.



 $\lambda_1$ 

 $\lambda_1$ 

(c) BLEU@3

(g) CIDEr-D

(b) BLEU@2

(f) ROUGE-L

 $\lambda_1$ 

 $\lambda_1$ 

Fig. 11. Parameter sensitivity of  $\lambda_1$  and  $\lambda_2$  with CIDEr-D Score Optimization.

# APPENDIX A INFLUENCE OF UNSUPERVISED DATA

 $\lambda_1$ 

1.

(a) BLEU@1

(e) METEOR

Furthermore, we explore the influence of unsupervised data, i.e., we fix the supervised ratio to 1%, and tune the data ratio from unsupervised data in  $\{10\%, 40\%, 70\%, 100\%\}$ , the results are recorded in Table V. We find that with the percentage of unsupervised data increases, the performance of CPRC also improves in terms of all metrics. This indicates that CPRC can make full use of undescribed images for positive training. But the growth rate slows down in the later period (i.e., after 70\%), probably owing to the interference of pseudo label noise.

#### ACKNOWLEDGMENT

 $\lambda_1$ 

(d) BLEU@4

(h) SPICE

This research was supported by NSFC (62006118), Natural Science Foundation of Jiangsu Province of China under Grant (BK20200460). NSFC-NRF Joint Research Project under Grant 61861146001, CCF- Baidu Open Fund (CCF-BAIDU OF2020011), Baidu TIC Open Fund.

## REFERENCES

- T. Baltrusaitis, C. Ahuja, and L. Morency, "Multimodal machine learning: A survey and taxonomy," *IEEE TPAMI*, vol. 41, no. 2, pp. 423–443, 2019.
- [2] E. S. Debie, R. F. Rojas, J. Fidock, M. Barlow, K. Kasmarik, S. G. Anavatti, M. Garratt, and H. A. Abbass, "Multimodal fusion for objective assessment of cognitive workload: A review," *IEEE Trans. Cybern.*, vol. 51, no. 3, pp. 1542–1555, 2021.

TABLE V PERFORMANCE WITH DIFFERENT RATIO DATA FROM UNSUPERVISED DATA (I.E., THE SUPERVISED IS FIXED WITH 1%) ON MS-COCO "KARPATHY" TEST SPLIT, WHERE B@N, M, R, C AND S ARE SHORT FOR BLEU@N, METEOR, ROUGE-L, CIDER-D AND SPICE SCORES.

Methods	Cross-Entropy Loss										
	B@1	B@2	B@3	B@4	M	R	C	S			
10%	68.3	49.5	34.9	23.3	21.4	49.6	71.7	14.6			
40%	66.9	48.7	34.2	23.4	22.9	49.6	72.9	15.6			
70%	68.4	50.6	35.6	24.4	22.9	50.5	74.4	15.9			
100%	68.8	51.1	35.7	24.9	22.9	50.4	77.9	16.2			
Methods	CIDEr-D Score Optimization										
litetitotis	B@1	B@2	B@3	B@4	М	R	C	S			
10%	68.7	51.0	25.6	23.9	22.4	50.6	74.1	14.9			
40%	69.2	50.2	35.6	24.1	22.9	50.8	75.7	15.9			
70%	69.4	51.3	36.5	24.8	22.8	50.7	76.5	16.2			
100%	69.9	51.8	36.7	25.5	23.4	50.7	78.8	16.8			

- [3] A. Karpathy and F. Li, "Deep visual-semantic alignments for generating image descriptions," in CVPR, 2015, pp. 3128–3137.
- [4] K. Xu, J. Ba, R. Kiros, K. Cho, A. C. Courville, R. Salakhutdinov, R. S. Zemel, and Y. Bengio, "Show, attend and tell: Neural image caption generation with visual attention," in *ICML*, 2015, pp. 2048–2057.
- [5] F. Sammani and M. Elsayed, "Look and modify: Modification networks for image captioning," in *BMVC*, 2019, p. 75.
- [6] Y. Bin, Y. Yang, F. Shen, N. Xie, H. T. Shen, and X. Li, "Describing video with attention-based bidirectional LSTM," *IEEE Trans. Cybern.*, vol. 49, no. 7, pp. 2631–2641, 2019.
- [7] Z. Yang, Y. Yuan, Y. Wu, W. W. Cohen, and R. Salakhutdinov, "Review networks for caption generation," in *NeurIPS*, 2016, pp. 2361–2369.
- [8] J. Lu, C. Xiong, D. Parikh, and R. Socher, "Knowing when to look: Adaptive attention via a visual sentinel for image captioning," in *CVPR*, 2017, pp. 3242–3250.
- [9] L. Huang, W. Wang, J. Chen, and X. Wei, "Attention on attention for image captioning," in *ICCV*, 2019, pp. 4633–4642.
  [10] T. B. Hashimoto, K. Guu, Y. Oren, and P. Liang, "A
- [10] T. B. Hashimoto, K. Guu, Y. Oren, and P. Liang, "A retrieve-and-edit framework for predicting structured outputs," in *NeurIPS*, 2018, pp. 10073–10083.
- [11] Y. Feng, L. Ma, W. Liu, and J. Luo, "Unsupervised image captioning," in CVPR, Long Beach, CA, 2019, pp. 4125–4134.
- [12] J. Gu, S. R. Joty, J. Cai, H. Zhao, X. Yang, and G. Wang, "Unpaired image captioning via scene graph alignments," in *ICCV*, Seoul, Korea, 2019, pp. 10322–10331.
- [13] I. J. Goodfellow, J. Pouget-Abadie, M. Mirza, B. Xu, D. Warde-Farley, S. Ozair, A. C. Courville, and Y. Bengio, "Generative adversarial nets," in *NeurIPS*, Montreal, Canada, 2014, pp. 2672–2680.
- [14] N. C. Mithun, R. Panda, E. E. Papalexakis, and A. K. Roy-Chowdhury, "Webly supervised joint embedding for crossmodal image-text retrieval," in ACMMM, 2018, pp. 1856–1864.
- [15] P. Huang, G. Kang, W. Liu, X. Chang, and A. G. Hauptmann, "Annotation efficient cross-modal retrieval with adversarial attentive alignment," in ACMMM, 2019, pp. 1758–1767.
- [16] W. Park, D. Kim, Y. Lu, and M. Cho, "Relational knowledge distillation," in CVPR, 2019, pp. 3967–3976.
- [17] S. J. Rennie, E. Marcheret, Y. Mroueh, J. Ross, and V. Goel, "Self-critical sequence training for image captioning," in *CVPR*, 2017, pp. 1179–1195.
- [18] Y. Zhou, M. Wang, D. Liu, Z. Hu, and H. Zhang, "More grounded image captioning by distilling image-text matching model," in *CVPR*, 2020, pp. 4776–4785.
- [19] B. Z. Yao, X. Yang, L. Lin, M. W. Lee, and S. C. Zhu, "I2T: image parsing to text description," *Proceedings of the IEEE*,

vol. 98, no. 8, pp. 1485-1508, 2010.

- [20] K. Cho, B. van Merrienboer, cCaglar Gulccehre, D. Bahdanau, F. Bougares, H. Schwenk, and Y. Bengio, "Learning phrase representations using RNN encoder-decoder for statistical machine translation," in *EMNLP*, 2014, pp. 1724–1734.
- [21] O. Vinyals, A. Toshev, S. Bengio, and D. Erhan, "Show and tell: A neural image caption generator," in *CVPR*, 2015, pp. 3156–3164.
- [22] Y. Grandvalet and Y. Bengio, "Semi-supervised learning by entropy minimization," in *NeurIPS*, 2004, pp. 529–536.
- [23] E. Arazo, D. Ortego, P. Albert, N. E. O'Connor, and K. McGuinness, "Pseudo-labeling and confirmation bias in deep semisupervised learning," in *IJCNN*, 2020, pp. 1–8.
- [24] P. Bachman, O. Alsharif, and D. Precup, "Learning with pseudoensembles," in *NeurIPS*, 2014, pp. 3365–3373.
- [25] A. Tarvainen and H. Valpola, "Mean teachers are better role models: Weight-averaged consistency targets improve semisupervised deep learning results," in *NeurIPS*, Long Beach, CA, 2017, pp. 1195–1204.
- [26] S. Laine and T. Aila, "Temporal ensembling for semi-supervised learning," in *ICLR*, Toulon, France, 2017.
- [27] Q. Xie, Z. Dai, E. H. Hovy, T. Luong, and Q. Le, "Unsupervised data augmentation for consistency training," in *NeurIPS*, 2020.
- [28] D. Berthelot, N. Carlini, E. D. Cubuk, A. Kurakin, K. Sohn, H. Zhang, and C. Raffel, "Remixmatch: Semi-supervised learning with distribution matching and augmentation anchoring," in *ICLR*, 2020.
- [29] G. French, M. Mackiewicz, and M. H. Fisher, "Self-ensembling for visual domain adaptation," in *ICLR*, 2018.
- [30] K. Sohn, D. Berthelot, C. Li, Z. Zhang, N. Carlini, E. D. Cubuk, A. Kurakin, H. Zhang, and C. Raffel, "Fixmatch: Simplifying semi-supervised learning with consistency and confidence," *CoRR*, vol. abs/2001.07685, 2020.
- [31] K. He, X. Zhang, S. Ren, and J. Sun, "Deep residual learning for image recognition," in *Proceedings of the 2016 IEEE Conference on Computer Vision and Pattern Recognition*, Las Vegas, NV, 2016, pp. 770–778.
- [32] S. Ren, K. He, R. B. Girshick, and J. Sun, "Faster R-CNN: towards real-time object detection with region proposal networks," *IEEE Trans. Pattern Anal. Mach. Intell.*, vol. 39, no. 6, pp. 1137–1149, 2017.
- [33] D. Bahdanau, K. Cho, and Y. Bengio, "Neural machine translation by jointly learning to align and translate," in *ICLR*, San Diego, CA, 2015.
- [34] R. Vedantam, C. L. Zitnick, and D. Parikh, "Cider: Consensusbased image description evaluation," in CVPR, 2015, pp. 4566– 4575.
- [35] M. Ranzato, S. Chopra, M. Auli, and W. Zaremba, "Sequence level training with recurrent neural networks," in *ICLR*, Y. Bengio and Y. LeCun, Eds., San Juan, Puerto Rico, 2016.
- [36] E. D. Cubuk, B. Zoph, D. Mané, V. Vasudevan, and Q. V. Le, "Autoaugment: Learning augmentation policies from data," *CoRR*, vol. abs/1805.09501, 2018.
- [37] Y. Lin, C. Wang, C. Chang, and H. Sun, "An efficient framework for counting pedestrians crossing a line using low-cost devices: the benefits of distilling the knowledge in a neural network," *Multim. Tools Appl.*, vol. 80, no. 3, pp. 4037–4051, 2021.
- [38] P. Matthews, "A short history of structural linguistics," 2001.
- [39] T. Lin, M. Maire, S. J. Belongie, J. Hays, P. Perona, D. Ramanan, P. Dollar, and C. L. Zitnick, "Microsoft coco: Common objects in context," in *ECCV*, 2014, pp. 740–755.
- [40] L. Huang, W. Wang, Y. Xia, and J. Chen, "Adaptively aligned image captioning via adaptive attention time," in *NeurIPS*, 2019, pp. 8940–8949.
- [41] S. Herdade, A. Kappeler, K. Boakye, and J. Soares, "Image captioning: Transforming objects into words," in *NeurIPS*, 2019, pp. 11135–11145.
- [42] A. Karpathy and L. Fei-Fei, "Deep visual-semantic alignments for generating image descriptions," *TPAMI*, vol. 39, no. 4, pp.

664-676, 2017.

- [43] D. P. Kingma and J. Ba, "Adam: A method for stochastic optimization," in *ICLR*, 2015.
- [44] K. Papineni, S. Roukos, T. Ward, and W. Zhu, "Bleu: a method for automatic evaluation of machine translation," in ACL, 2002, pp. 311–318.
- [45] S. Banerjee and A. Lavie, "METEOR: an automatic metric for MT evaluation with improved correlation with human judgments," in *IEEMMT*, 2005, pp. 65–72.
- [46] P. Anderson, B. Fernando, M. Johnson, and S. Gould, "SPICE: semantic propositional image caption evaluation," in *ECCV*, 2016, pp. 382–398.



Yang Yang received the Ph.D. degree in computer science, Nanjing University, China in 2019. At the same year, he became a faculty member at Nanjing University of Science and Technology, China. He is currently a Professor with the School of Computer Science and Engineering. His research interests lie primarily in machine learning and data mining, including heterogeneous learning, model reuse, and incremental mining. He has published over 10 papers in leading international journal/conferences. He serves as PC in leading conferences such as IJCAI,

AAAI, ICML, NIPS, etc.



**Hongchen Wei** is working towards the M.Sc. degree with the School of Computer Science and Engineering, in Nanjing University of Science and Technology, China. His research interests lie primarily in machine learning and data mining, including crossmodal learning.



Hengshu Zhu (SM'19) is currently a principal data scientist & architect at Baidu Inc. He received the Ph.D. degree in 2014 and B.E. degree in 2009, both in Computer Science from University of Science and Technology of China (USTC), China. His general area of research is data mining and machine learning, with a focus on developing advanced data analysis techniques for innovative business applications. He has published prolifically in refereed journals and conference proceedings, including IEEE Transactions on Knowledge and Data Engineering (TKDE).

IEEE Transactions on Mobile Computing (TMC), ACM Transactions on Information Systems (ACM TOIS), ACM Transactions on Knowledge Discovery from Data (TKDD), ACM SIGKDD, ACM SIGIR, WWW, IJCAI, and AAAI. He has served regularly on the organization and program committees of numerous conferences, including as a program co-chair of the KDD Cup-2019 Regular ML Track, and a founding co-chair of the first International Workshop on Organizational Behavior and Talent Analytics (OBTA) and the International Workshop on Talent and Management Computing (TMC), in conjunction with ACM SIGKDD. He was the recipient of the Distinguished Dissertation Award of CAS (2016), the Distinguished Dissertation Award of CAAI (2016), the Special Prize of President Scholarship for Postgraduate Students of CAS (2014), the Best Student Paper Award of KSEM-2011, WAIM-2013, CCDM-2014, and the Best Paper Nomination of ICDM-2014. He is the senior member of IEEE, ACM, and CCF.



**Dianhai Yu** is currently a chief machine learning architect at Baidu Inc. and in charge of the opensource deep learning platform PaddlePaddle. He joined Baidu in 2008 after graduating from Peking University. His research interests lie primarily in machine learning and natural language processing, including machine learning systems, scalable distributed deep learning, semantic computing, and human-machine dialogue systems. He has published over 10 papers in the field of Artificial Intelligence. He is the senior member of CCF. In 2019, He

received the CCF Outstanding Engineer Award.



Hui Xiong (IEEE Fellow) is currently a Full Professor at the Rutgers, the State University of New Jersey, where he received the 2018 Ram Charan Management Practice Award as the Grand Prix winner from the Harvard Business Review, RBS Dean's Research Professorship (2016), the Rutgers University Board of Trustees Research Fellowship for Scholarly Excellence (2009), the ICDM Best Research Paper Award (2011), and the IEEE ICDM Outstanding Service Award (2017). He received the Ph.D. degree from the University of Minnesota (UMN), USA. He

is a co-Editor-in-Chief of Encyclopedia of GIS, an Associate Editor of IEEE Transactions on Big Data (TBD), ACM Transactions on Knowledge Discovery from Data (TKDD), and ACM Transactions on Management Information Systems (TMIS). He has served regularly on the organization and program committees of numerous conferences, including as a Program Co-Chair of the Industrial and Government Track for the 18th ACM SIGKDD International Conference on Knowledge Discovery and Data Mining (KDD), a Program Co-Chair for the IEEE 2013 International Conference on Data Mining (ICDM), a General Co-Chair for the IEEE 2015 International Conference on Data Mining (ICDM), and a Program Co-Chair of the Research Track for the 2018 ACM SIGKDD International Conference on Knowledge Discovery and Data Mining. He is an IEEE Fellow and an ACM Distinguished Scientist.



Jian Yang (M'08) received the Ph.D. degree in pattern recognition and intelligence systems from the Nanjing University of Science and Technology (NUST), Nanjing, China, in 2002. In 2003, he was a Post-Doctoral Researcher with the University of Zaragoza, Zaragoza, Spain. From 2004 to 2006, he was a Post-Doctoral Fellow with the Biometrics Centre, The Hong Kong Polytechnic University, Hong Kong. From 2006 to 2007, he was a Post-Doctoral Fellow with the Department of Computer Science, New Jersey Institute of Technology,

Newark, NJ, USA. He is currently a Chang-Jiang Professor with the School of Computer Science and Engineering, NUST. He has authored more than 200 scientific papers in pattern recognition and computer vision. His papers have been cited more than 6000 times in the Web of Science and 15,000 times in the Scholar Google. His current research interests include pattern recognition, computer vision, and machine learning. Dr. Yang is a Fellow of IAPR. He is currently an Associate Editor of Pattern Recognition, Pattern Recognition Letters, the IEEE TRANSACTIONS ON NEURAL NETWORKS AND LEARNING SYSTEMS, and Neurocomputing.