Searching for Intermediate Mass Black Holes in the Milky Way's galactic halo

A. Franco^{*}, A.A. Nucita, F. De Paolis, F. Strafella and M. Maiorano

Department of Mathematics and Physics "Ennio De Giorgi", University of Salento, Via per Arnesano, I-73100, Italy, INFN, Sezione di Lecce, Via per Arnesano, I-73100, Italy, *E-mail: antonio.franco@le.infn.it

Intermediate Mass Black Holes (IMBHs) are a class of black holes with masses in the range $10^2 \div 10^5 M_{\odot}$, which can not directly derive from stellar evolution. Looking for these objects and estimating their abundance is important not only for a deeper understanding of their origin but also for unveiling the nature and distribution of the dark matter in the galactic halo. Since February 2018 to January 2020, the Large and Small Magellanic Cloud have been intensively monitored by the DECAM instrument, installed on the 4m V. Blanco Telescope (CTIO, Chile) with the main objective to discover microlensing events possibly due to IMBHs.

Here we outline the developed data analysis pipeline. We have tested it versus known variable sources finding many not previously known variables objects. A few sources show a light curve similar to that expected for a microlensing event, but further analysis is required to confirm the microlensing nature of these events.

For these sources, and in particular for the uncatalogued variable stars, we try to determine if they are periodic or not via a periodogram analysis.

Keywords: Intermediate Mass Black Holes, ISIS Subtraction package, Large Magellanic Cloud, Small Magellanic Cloud, DECAM, Microlensing, Variable stars.

1. Introduction

During the last years of XVIII century, the English pastor John Michell and the mathematician Pierre Simon de Laplace imagined the existence of some dark objects, which were called *dark stars*¹. The given name derived from the fact that if the radius of an object with mass M turns out to be $R = 2GM/c^2$ (where G is Newton's gravitational constant and c is the light speed), it cannot be visible from outside and therefore it would "appear" as *dark*.

The first actual mathematical description was provided in 1916 by Karl Schwarzschild with his solution of Einstein's field equations, representing the gravitational field around a non-rotating, spherical, and electrically neutral mass.

Half a century later, in 1967, John Wheeler coined the term *black hole* (BH) to indicate an object whose gravitational field is so large that does not let anything, even light, escape from its gravitational attraction. Unlike the classical formalization, General Relativity predicts the existence of an event horizon located at $r = r_S = 2GM/c^2$, which is called the Schwarzschild radius.

2. Black Holes Classification

There are three main kinds of black holes: stellar, intermediate, and supermassive BHs. The most common ones are stellar and supermassive BHs: the first one, with a mass less than 30 M_{\odot} , are produced by stellar death, when very massive stars with $M > 25 - 30 M_{\odot}$ reach the and of their lives.

Supermassive BHs, with $M \simeq 10^5 \div 10^{10} M_{\odot}$, are located at the center of almost every galaxy in the Universe and are also responsible for the AGN activity.

The most unknown and mysterious intermediate-mass black holes (IMBHs) have a hypothetical mass in the range $30 \div 10^5 M_{\odot}$ and might provide the Galactic Halo's dark matter contribution. Their formation and evolution are not well known as we are not able to observe many of these objects. There are four main possible mechanisms for IMBHs ^a formation¹¹:

- Evolution of Population III stars
- Stellar collisions in dense star clusters
- Primordial Black Holes^{12–17}

3. Gravitational microlensing

Gravitational microlensing may offer an efficient way to detect BHs if they populate the Galactic Halo. This phenomenon shows up when an object (the lens) stands in the way between the observer and a faraway source. Photons coming from the source are deflected by the gravitational field of the lens (see Ref. 18 for a review). Depending on the phenomenon geometry, we might observe virtual images of the source. If the images are separated by large enough angles, as happens in the case of lensed quasars, one can detect double or multiple images of the same source. In the case of unresolved images, we have a microlensing event. It might be possible to observe the luminosity variation of the source, that is called *amplification*, which follows the *Paczyński law*¹⁹:

$$u(t) = \frac{u(t)^2 + 2}{u(t)\sqrt{u(t)^2 + 4}} \tag{1}$$

where $u(t) = \beta(t)/\theta_E$ is the Lens-Source angular separation $(\beta(t))$ in Einstein's angle (θ_E) unit.

4. Searching for Intermediate Mass Black Holes with DECAM

Searching for IMBHs might be important to obtain significant information regarding the evolution of black holes and constrain their contribution to the halo dark

 $\mathbf{2}$

^aSearches for IMBHs have been attempted recently in dwarf spheroidal galaxies (dSph) where these objects are expected to form (see, e.g., Ref. 2–9). In fact, extrapolating the fundamental M_{BH} - M_{Bulge} relation (see, e.g., Ref. 10, for the supermassive BHs case) down to typical dSph masses, black holes in the typical IMBH mass range arise.

matter. This study could give major contributions about PBHs as dark matter candidates^{20,21}. This study can be carried out using the microlensing phenomenon and monitoring some regions in the sky with a very high stellar density, such as the Magellanic Clouds.

The microlensing rate toward the Large Magellanic Cloud (LMC in the following) is estimated to be²²:

$$\Gamma \approx \frac{1.66 \times 10^{-6}}{(M/M_{\odot})^{1/2}} \text{ event/year}$$
(2)

and, given $N_0 \approx 10^7$ the number of LMC stars, the number of expected microlensing events for solar mass lenses is :

$$N_{ev} = N_0 \,\Gamma(\mathbf{M}) \, t_{exp} \,\varepsilon(\mathbf{M}) \approx 50 \,\mathrm{events} \tag{3}$$

where $t_{exp} \simeq 2$ years is the duration of the survey and $\varepsilon \approx 0.1$ is the detection efficiency. Taking into account microlensing events with a duration up to two years, is possible to estimate the detectable mass limit that is $\leq 300 M_{\odot}$: we can therefore observe lenses in the IMBH mass range.

4.1. DECAM instrument

DECAM²³ (Dark Energy CAMera) is a high-performance, wide-field CCD imager mounted at the prime focus of the Victor M. Blanco 4m Telescope (CTIO, Chile). This camera consists of a grid of 62 CCDs (2048×4096 Pixels) which cover a field of view of ~ 3 deg^2 (~ 2.2 degree wide) with 0.263 arcsecond/pixel resolution. It uses a set of filters similar to those employed in the Sloan Digital Sky Survey (g,r,i,z,Y filters). It is active since September 2012 on behalf of the Dark Energy Survey (DES), finished in January 2019.

4.2. Blanco/DECAM survey

The proposal considered for this work, whose Principal Investigator is William Dawson, is related to the current rate of LIGO events that favors such a large abundance that IMBHs would make up the majority of dark matter. A Blanco/DECAM microlensing survey is useful to search for similar IMBHs in our Milky Way²⁴. The survey was designed to intensively observe the Magellanic Clouds for two years, from February 2018 to January 2020, acquiring several images toward 23 LMC fields and 6 SMC fields. In particular, the LMC survey, currently under study, has continuously monitored a portion of sky with 4h 40m < α < 6h 20m and $-73^{\circ} < \delta < -65^{\circ}$. The images have been acquired with a sampling of 7-10 days between each observation night, and a sub-sampling of few hours, acquiring 3-4 images during the same night. The final result is about 40 images acquired for each field and for each filter used (mainly in g and r bands, with just few images obtained in the *i* band).

In particular, for our aim, we have used 36 resampled images (bias, flat and dark subtracted) in the g band acquired toward the Large Magellanic Cloud.

 $\mathbf{4}$

4.3. Detection Method




Fig. 1. (a) Small frame within the observed field of view toward LMC. The red dot indicates an identified microlensing candidate at coordinates $\alpha = 84.126\,738^{\circ}, \delta = -68.797\,069^{\circ}$. (b) Differential luminosity over time for the microlensing candidate event.

In order to search for microlensing events, it is essential the detection of variable sources in the images. This goal can be achieved using the ISIS 2.2 subtraction package^{25,26}. The ISIS software, developed by Christophe Alard since the last years of the 90s, allows to perform the photometry of different objects through images difference, especially in very crowded field like LMC and SMC. The software works in multiple steps:

- Interpolation: images alignment;
- Creation of a reference image (from N selected "good" images from the hole sample) to compute the subtraction process;
- Subtraction between the reference image and each image of the sample, highlighting the brightness difference for variables;
- Detection of variable sources;

• Execution of the photometry for these objects.

Once a variable and potentially interesting source is identified, we use the Schwarzenberg-Czerny algorithm²⁷, providing the phased light curve, and attempting an estimate of the period of the source. This algorithm gives more reliable results, in particular for high signal/noise ratio values, where the Lomb-Scargle algorithm is not efficient enough²⁸.

4.4. Microlensing candidate analysis

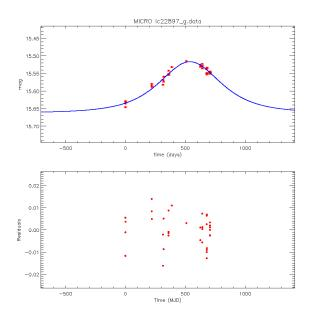


Fig. 2. The upper box shows the magnitude of the variable sources over two years of data (red dots) and the fitted Paczyński curve. The bottom box shows the residuals.

One of the most interesting variable sources detected so far is a microlensing like curve that seems to be associated with an object in the direction of LMC ($\alpha = 84.126738^\circ, \delta = -68.797069^\circ$). The field of view containing this source is shown in Fig. 1(a).

Using the ISIS software it appears that this source is clearly variable, as shown in Fig. 1(b). The corresponding light curve is shown in Fig. 2 from which it is apparent a Paczynski-like behavior, typical of a microlensing event. The fit and the residuals are shown in the upper and lower panels of Fig. 2, respectively.

The fit returns an estimate of the event Einstein time $t_E = (246.4\pm31.7)$ days and the baseline magnitude $m_0 = 15.66 \pm 0.01$. We note that the indicated magnitude represents the instrumental magnitude of the camera, without any photometric correction. In addition, it is important to understand the geometry of the phenomenon

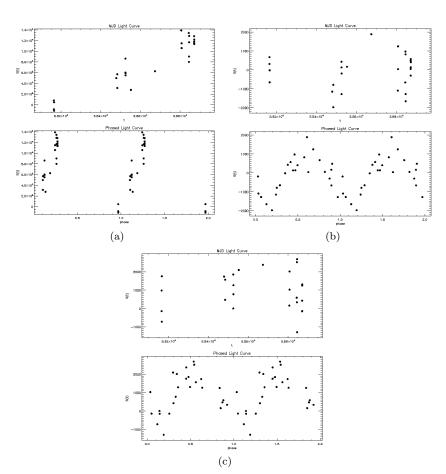


Fig. 3. The MJD light curves (upper panel) and phased light curve (lower panel) for three different variable sources. (a) Non-periodic variable and (b), (c) eclipsing binary candidates.

in order to estimate the lens mass. For these reasons new images toward the particularly interesting fields will be acquired in the next future in order to provide a better and complete results, that will be published after completion of the work.

4.5. Periodic variable sources candidate analysis

ISIS 2.2 and the Schwarzenberg-Czerny algorithm enable the recognition of a few periodic variables and allow to obtain an estimate of their period. This can be used both to confirm previously observed sources and to detect new ones. The observed data for three variable sources toward the LMC are shown in Fig. 3. Panel (a) shows the light curve for non-periodic variable source, at coordinates $\alpha_a = 84.530\,329^\circ, \delta_a = -68.791\,993^\circ$, displaying the increasing flux over time and highlighting the absence of a particular periodicity in the phased light curve. Panels (b) and (c) show two sources, at coordinates $\alpha_b = 84.486\,772^\circ, \delta_b = -68.799\,780^\circ$

and $\alpha_c = 84.303\,917^\circ$, $\delta_c = -68.741\,760^\circ$, displaying the variation of the flux with respect to the time (upper) and over two phases (bottom), enabling the estimate of the period that is $P_b \simeq 1.69$ days and $P_c \simeq 0.31$ days.

5. Conclusions

The detection of periodic and non-periodic variable sources has allowed confirming the goodness of the developed pipeline. In particular, the two years time window, the sampling and the efficiency of the DECAM instrument have shown the possibility to detect microlensing events. So far, many known variable sources have been identified in four DECAM fields of view - toward LMC - and some unknown variables are waiting to be studied more deeply. A few possible microlensing event candidates (e.g. that shown in Fig. 2), which wait for confirmation, have been also found in the data.

The contents presented in this paper will be discussed in more details in the the paper "Searching for galactic halo Intermediate Mass Black Holes through gravitational microlensing", by A. Franco et al., currently under preparation.

Acknowledgments

We acknowledge the support by the Euclid and TAsP (Theoretical Astroparticle Physics) projects of the Istituto Nazionale di Fisica Nucleare (INFN).

References

- S. J. CROTHERS, "A Brief History of Black Holes", Progress in Physics, Volume 2, Issue 2, pp.54-57 (2006).
- L. MANNI ET AL., "A XMM-Newton observation of a sample of four close dwarf spheroidal galaxies", Monthly Notices of the Royal Astronomical Society, Volume 451, Issue 3, p.2735-2749 (2015).
- 3. A. NUCITA ET AL., "Hint for a faint intermediate mass black hole in the Ursa Minor dwarf galaxy", New Astronomy, Volume 23, p. 107-112 (2013).
- 4. A. NUCITA ET AL., "An XMM-Newton search for X-ray sources in the Fornax dwarf galaxy", Astronomy and Astrophysics, Volume 550, id.A18, 13 pp. (2013).
- 5. A. NUCITA ET AL., "The high energy search for IMBHs in close dSph Milky Way satellites", Memorie della Societa Astronomica Italiana, v.84, p.645 (2013).
- A. NUCITA ET AL., "The high energy view of NGC 6388: hints for an IMBH?", Memorie della Societa Astronomica Italiana, v.84, p.643 (2013).
- A. NUCITA ET AL., "The XMM-Newton slew view of IGRJ17361-4441: A transient in the globular cluster NGC 6388", New Astronomy, Volume 17, Issue 6, p. 589-593 (2012).
- A. E. REINES ET AL., "Dwarf Galaxies with Optical Signatures of Active Massive Black Holes", The Astrophysical Journal, Volume 775, Issue 2, article id. 116, 24 pp. (2013).
- S. M. LEMONS ET AL., "An X-Ray Selected Sample of Candidate Black Holes in Dwarf Galaxies", The Astrophysical Journal, Volume 805, Issue 1, article id. 12, 10 pp. (2015).

- J. MAGORRIAN ET AL., "The Demography of Massive Dark Objects in Galaxy Centers", The Astronomical Journal, Volume 115, Issue 6, pp. 2285-2305 (1998).
- 11. J. E. GREENE, J. STRADER, L. C. HO, "Intermediate-Mass Black Holes", Annual Review of Astronomy and Astrophysics, vol. 58, p.257-312 (2020).
- 12. Y. B. ZEL'DOVICH AND I. NOVIKOV, The hypothesis of cores retarded during expansion and the hot cosmological model, Astronomicheskii Zhurnal, Vol. 43, p.758 (1966).
- 13. S. HAWKING, *Gravitationally collapsed objects of very low mass*, Monthly Notices of the Royal Astronomical Society, Vol. 152, p. 75 (1971).
- 14. B. J. CARR, S. W. HAWKING, "Black holes in the early Universe", Monthly Notices of the Royal Astronomical Society, Vol. 168, p. 399-416 (1974).
- P. H. FRAMPTON, "The Primordial Black Hole Mass Range", Modern Physics Letters A, Volume 31, Issue 12, id. 1650064 (2016).
- 16. J. GARCÌA-BELLIDO, Massive primordial black holes as dark matter and their detection with gravitational waves, Journal of Physics: Conference Series, (1) 2017.
- M. YU. KHLOPOV, "Primordial Black Holes", Research in Astronomy and Astrophysics, Volume 10, Issue 6, pp. 495-528 (2010).
- F. DE PAOLIS ET AL., "The Scales of Gravitational Lensing", Universe, vol. 2, issue 1, p. 6, https://doi.org/10.3390/universe2010006 (2016).
- B. PACZYŃSKI, "Gravitational microlensing by the galactic halo", Astrophysical Journal v.304, p.1-5 (1986).
- N. AFSHORDI, P. MCDONALD AND D. SPERGEL, Primordial black holes as dark matter: the power spectrum and evaporation of early structures, The Astrophysical Journal, Volume 594, Issue 2, pp. L71-L74 (2003).
- B. CARR, F. KÜHNEL AND M. SANDSTAD, Primordial black holes as dark matter, Physical Review D, Volume 94, Issue 8, id.083504 (2016).
- 22. K. GRIEST, "Galactic microlensing as a method of detecting massive compact halo objects", Astrophysical Journal v.366, p.412-421 (1991).
- R. A. SHAW, "NOAO Data Handbook (Version 2.2)", Tucson: National Optical Astronomy Observatory (2015).
- W. DAWSON, "Program Information for 2018A-0273", Blanco/DECAM survey proposal, https://www.noao.edu/noaoprop/abstract.mpl?2018A-0273.
- 25. C. ALARD, R. H. LUPTON, "A method for optimal image subtraction", The Astrophysical Journal, Volume 503, Issue 1, pp. 325-331 (1998).
- C. ALARD, "Image subtraction using spacially variable Kernel", Astronomy & Astrophysics, Astron. Astrophys. Suppl. Ser. 144, 363–370 (2000).
- A. SCHWARZENBERG-CZERNY, "Accuracy of period determination", Monthly Notices of the Royal Astronomical Society (ISSN 0035-8711), vol. 253, Nov. 15, 1991, p. 198-206 (1991).
- A. SCHWARZENBERG-CZERNY, "Fast and Statistically Optimal Period Search in Uneven Sampled Observations", Astrophysical Journal Letters v.460, p.L107 (1996).