# $\ell_{\infty}$ -Bounds of the MLE in the BTL Model under General Comparison Graphs

Wanshan Li<sup>1</sup>

Shamindra Shrotriya<sup>1</sup>

Alessandro Rinaldo<sup>1</sup>

<sup>1</sup>Department of Statistics & Data Science, Carnegie Mellon University, Pittsburgh, Pennsylvania, USA

### Abstract

The Bradley-Terry-Luce (BTL) model is a popular statistical approach for estimating the global ranking of a collection of items using pairwise comparisons. To ensure accurate ranking, it is essential to obtain precise estimates of the model parameters in the  $\ell_{\infty}$ -loss. The difficulty of this task depends crucially on the topology of the pairwise comparison graph over the given items. However, beyond very few well-studied cases, such as the complete and Erdös-Rényi comparison graphs, little is known about the performance of the maximum likelihood estimator (MLE) of the BTL model parameters in the  $\ell_{\infty}$ -loss under more general graph topologies. In this paper, we derive novel, general upper bounds on the  $\ell_{\infty}$  estimation error of the BTL MLE that depend explicitly on the algebraic connectivity of the comparison graph, the maximal performance gap across items and the sample complexity. We demonstrate that the derived bounds perform well and in some cases are sharper compared to known results obtained using different loss functions and more restricted assumptions and graph topologies. We carefully compare our results to Yan et al. (2012), which is closest in spirit to our work. We further provide minimax lower bounds under  $\ell_{\infty}$ -error that nearly match the upper bounds over a class of sufficiently regular graph topologies. Finally, we study the implications of our  $\ell_{\infty}$ bounds for efficient (offline) tournament design. We illustrate and discuss our findings through various examples and simulations.

# **1 INTRODUCTION**

Simultaneous or 'global' ranking of a set of items is a practical problem that arises naturally in a variety of domains. For example, one may wish to ascertain a 'best player' or 'best team' in a given sports league. Designing a principled statistical approach to global ranking of items is challenging due to data limitations and complex domain-specific relationships between the underlying items to be ranked.

A popular and practicable solution to estimating global ranking is to utilize pairwise comparison information across the items to be ranked, which is easily accessible across many application domains. The BTL model (Bradley and Terry, 1952; Luce, 1959) is a popular statistical model for pairwise comparison data. A similar model was also originally studied in Zermelo (1929). The continued practical and theoretical interest in the BTL model stems from its relatively simple parametric form which provides a good balance between interpretability and tractability for theoretical analysis. The BTL model is domain-agnostic, making it an ideal benchmarking tool across a variety of ranking applications e.g. sports analytics (Fahrmeir and Tutz, 1994; Masarotto and Varin, 2012; Cattelan et al., 2013), and bibliometrics (Stigler, 1994; Varin et al., 2016).

Formally, we can describe the BTL model as follows. Suppose that we have n distinct items, each with a (fixed but unobserved) positive strength or preference score  $w_i^*$ ,  $i \in [n]$ , quantifying item i's propensity to beat other items in pairwise comparisons. The BTL model assumes that the comparisons between different pairs are independent and the outcomes of comparisons between any given pair, say item i and item j, are i.i.d. Bernoulli random variables, with winning probability  $p_{ij}$ , defined as

$$p_{ij} := \mathbf{Pr}\left(i \text{ beats } j\right) := \frac{w_i^*}{w_i^* + w_j^*}, \, \forall \, i, j \in [n].$$
(1)

A common reparametrization is to set, for each i,  $w_i^* = \exp(\theta_i^*)$ , where  $\theta^* := (\theta_1^*, \dots, \theta_n^*)^\top \in \mathbb{R}^n$ . By convention, we assume that  $\sum_{i \in [n]} \theta_i^* = 0$  for parameter identifiability.

From a theoretical perspective, much attention in the BTL literature has been paid to two popular estimators, namely the maximum likelihood estimator (MLE) and the spectral

method (Jain et al., 2020). Recently, Chen et al. (2020) show that the MLE attains a sharper minimax rate of the Hamming top-k loss compared to the spectral method. In this paper, we thus focus on the MLE, which we formally define later in Section 2.

## General pairwise comparison graphs

Given n items to be compared, the pairwise comparison scheme among them can be expressed through an undirected simple graph  $\mathcal{G}(V, E)$ , where the vertex set V := [n] and the edge set  $E := \{(i, j) : i \text{ and } j \text{ are compared }\}$  is determined by the comparison scheme. Correspondingly, if we define the directed edge set as  $E_d := \{(i, j, k) : (i \text{ beats } j) k \text{ times}\}$ , then the induced directed simple graph  $\mathcal{G}(V, E_d)$  is called a *directed* comparison graph. It is a classical result (Ford, 1957; Simons and Yao, 1999; Hunter, 2004) that the BTL model is identifiable if and only if  $\mathcal{G}(V, E)$  is connected, and the MLE of the model parameters exists and is consistent if and only if  $\mathcal{G}(V, E_d)$  is strongly connected. Henceforth, *comparison graph*.

Typically one is interested in getting sharp bounds for the estimation risk, which could be based on a norm-induced metric  $\|\hat{\theta} - \theta^*\|_p$  or a ranking metric, e.g., Kendall's tau distance (Kendall, 1938). What makes risk analysis of BTL model estimators particularly challenging is a combination of the type of estimation risk loss considered, and the assumptions on the topology of  $\mathcal{G}(V, E)$ .

# Core questions of interest

Among all the metrics measuring uncertainty of estimators of BTL parameters, the  $\ell_{\infty}$ -loss directly connects with ranking metrics, e.g. binary and Hamming top-k (partial) ranking loss (see, e.g. Chen et al., 2019, 2020).

It is thus natural to study the MLE for the BTL parameters in the  $\ell_{\infty}$ -loss, to better understand the risk optimality of the MLE and further justify its use for practical global and partial ranking problems. In this spirit, Yan et al. (2012) focus specifically on proving  $\ell_{\infty}$ -error bounds for the BTL MLE for general comparison graphs. However, a notable limitation in their setting is that they impose a strictly dense comparison graph assumption, which may be impractical in many real world applications. This leaves a gap in the literature, summarized in the following questions:

**Core questions:** For the BTL model, how does the MLE perform with respect to the  $\ell_{\infty}$  loss, under much weaker assumptions on the pairwise comparison graph compared to Yan et al. (2012)? That is, assuming only that the comparison graph is connected. Moreover, what are the implications of such bounds in applications?

Providing a sharp analysis to these questions with a detailed comparison to recent theoretical results in the BTL literature motivates our work in this paper.

## **Relevant and related literature**

We give a brief overview of the work that addresses the challenge of comparison graph topology in ranking. When the comparison graph is a complete graph, Simons and Yao (1999) give a high-probability upper bound for the  $\ell_{\infty}$  loss, i.e.,  $\|\hat{\theta} - \theta^*\|_{\infty}$  and obtain the asymptotic distribution of the MLE. In the setting where the comparison graph follows the Erdös-Rényi graph model, Chen and Suh (2015), Chen et al. (2019), Chen et al. (2020) and Han et al. (2020) derive highprobability upper bounds for the  $\ell_{\infty}$  loss. Moreover, Chen et al. (2019) show that both MLE and spectral method are minimax optimal in terms of the binary top-k ranking loss, i.e., whether the items with the highest k out of n preference scores are perfectly identified; Chen et al. (2020) consider a Hamming Loss for top-k items and show that the MLE is minimax optimal compared to the spectral method with differences arising in constant factors.

For a broader class of comparison graphs beyond complete and Erdös-Rényi graph, researchers have studied the explicit dependence of the estimation risk on graph topology. In particular, Yan et al. (2012) give a high-probability upper bound for the  $\ell_{\infty}$ -loss for relatively dense graphs. Hajek et al. (2014); Shah et al. (2016) give a high probability upper bound for the  $\ell_2$  or Euclidean loss  $\|\boldsymbol{\theta} - \boldsymbol{\theta}^*\|_2$ , establish upper and lower bounds of  $\mathbb{E}\|\hat{\theta} - \theta^*\|_2$  and show the minimax optimality of the constraint MLE across a wide range of graph topologies. Recently, Agarwal et al. (2018) give sharp upper bounds for a novel spectral method in the  $\ell_1$ -loss  $\|\hat{\boldsymbol{\pi}} - \boldsymbol{\pi}^*\|_1$  for  $\boldsymbol{\pi}^* = \mathbf{w}^* / \|\mathbf{w}^*\|_1$  instead of  $\boldsymbol{\theta}^*$ . Hendrickx et al. (2019, 2020) propose a weighted least square method to estimate  $w^*$  and prove a sharp upper bound for their estimator in  $\mathbb{E}[\sin^2(\hat{\mathbf{w}}, \mathbf{w}^*)]$  or equivalently in  $\mathbb{E}\|\hat{\mathbf{w}}/\|\hat{\mathbf{w}}\|_2 -$  $\mathbf{w}^*/\|\mathbf{w}^*\|_2\|_2^2$ , in the sense that this upper bound matches a instance-wise lower bound up to constant factors.

# Contributions

Our contributions in this paper are fourfold and are summarized as follows:

• Upper bounds: We derive a novel upper bound for the  $\ell_{\infty}$ -error of the regularized MLE in BTL model allowing for general graph topology. Our upper bounds hold under minimal assumptions on graph topologies, i.e., assuming only that the comparison graph is connected. Given such generality, we show our  $\ell_{\infty}$  bound is tighter than existing results under a broad range of graph topologies, and works well in general. In particular, we carefully compare our work analytically and in simulation to Yan et al. (2012), which is closest in spirit to our work.

A minor corollary of our techniques results in the state

of the art  $\ell_2$ -loss bounds for the Erdös-Rényi graph.

- Lower bounds: We derive minimax lower bounds for BTL parameter estimation in  $\ell_{\infty}$ -loss. We analyze specific graph topologies satisfying certain regularity connectivity conditions under which the BTL MLE is nearly minimax optimal.
- Implications for tournament design: We show that the BTL MLE in  $\ell_{\infty}$ -loss satisfies a unique subadditivity property, and how our  $\ell_{\infty}$  bounds can exploit this property for efficient (offline) tournament design.
- Extension to the unregularized BTL model: We also extend our upper bounds under  $\ell_{\infty}$ -loss to the unregularized ('vanilla') BTL MLE, which is also frequently used in practice.

Due to the more complicated form of the vanilla BTL MLE upper bounds and space limitations, we present these analagous results and their proofs separately in Appendix A.7. Henceforth, MLE refers to the regularized BTL MLE unless stated otherwise. In addition to our theoretical contributions a core aspect throughout our paper is to emphasize the interpretability of our results, the associated assumptions, and implications for practical ranking tasks.

### Organization of the paper

The rest of the paper is organized as follows. In Section 2, we present our main results for the upper bound in Theorem 1 and an interpretation of the key components of the bound. In Section 3, we discuss minimax lower bounds using the  $\ell_{\infty}$  risk loss in Theorem 5. In Section 4, we show some practical implications of our results in efficient tournament design from a ranking perspective. In Section 5, we conduct extensive numerical simulations to validate the optimality of our bounds compared to related results in the literature.

### Notation

We typically use lowercase for scalars, e.g., (x, y, z, ...), boldface lowercase for vectors, e.g.,  $(\mathbf{x}, \mathbf{y}, \mathbf{z}, ...)$ , and boldface uppercase for matrices, e.g.  $(\mathbf{X}, \mathbf{Y}, \mathbf{Z}, ...)$ . We denote the finite set  $\{1, ..., n\}$  by [n]. For asymptotics, we denote  $x_n \leq y_n$  or  $x_n = O(y_n)$  and  $u_n \geq v_n$  or  $u_n = \Omega(v_n)$  if  $\forall n$ ,  $x_n \leq c_1 y_n$  and  $u_n \geq c_2 v_n$  for some constants  $c_1, c_2 > 0$ . We denote  $\mathbf{e}_i$  as a vector whose entries are all 0 except that the *i*-th entry is 1.  $a_n = o(b_n)$  means  $a_n/b_n \to 0$  as  $n \to \infty$  and conversely,  $a_n = \omega(b_n)$  means  $b_n/a_n \to 0$  as  $n \to \infty$ . We denote  $\mathbf{1}_n \in \mathbb{R}^n$  to be a vector of ones.

## **2 UPPER BOUNDS**

Recall that given n items to be compared, the comparison scheme among them defines the comparison graph  $\mathcal{G}(V, E)$ , where V = [n] and  $E = \{(i, j) : i \text{ and } j \text{ are compared } \}$ . We denote the corresponding adjacency matrix as  $A \in \mathbb{R}^{n \times n}$ , and its  $(i, j)^{\text{th}}$  entry is  $A_{ij} := 1\{(i, j) \in E\}$ . The associated (unnormalized) graph Laplacian is the symmetric, positive-semidefinite matrix  $\mathcal{L}_{\mathbf{A}} := \mathbf{D} - \mathbf{A}$ , where  $\mathbf{D} = \operatorname{diag}(n_1, \ldots, n_n)$ , with  $n_i := \sum_{j=1}^n A_{ij}$  the degree of node *i*. It is well known that the smallest eigenvalue of  $\mathcal{L}_A$  is 0 with an eigenvector  $\mathbf{1}_n$ . Let  $\lambda_2(\mathcal{L}_A)$  be the second smallest eigenvalue of  $\mathcal{L}_A$ , known as the algebraic connectivity of  $\mathcal{G}$  (Das, 2004), then  $\mathcal{G}$  is connected if and only if  $\lambda_2(\mathcal{L}_{\mathbf{A}}) > 0$ . Following the standard in the BTL literature we assume a that for each edge (i, j) of the comparison graph, the corresponding items i and j are compared L times, each leading to an independent outcome  $y_{ii}^{(l)} \in \{0, 1\}$ , where  $l \in [L]$ . If pairs are compared different number of times, we take L to be the smallest number of pairwise comparisons over the edge set, as a worst-case scenario. The corresponding sample averages are denoted with  $\bar{y}_{ij} = \frac{1}{L} \sum_{l=1}^{L} y_{ij}^{(l)}$  and are sufficient statistics for the model parameters. The  $\ell_2$ -regularized MLE is defined as

$$\hat{\boldsymbol{\theta}}_{\rho} = \operatorname*{arg\,min}_{\mathbf{1}_{n}^{\top}\boldsymbol{\theta}=0} \ell_{\rho}(\boldsymbol{\theta};\mathbf{y}), \ \ell_{\rho}(\boldsymbol{\theta};\mathbf{y}) = \ell(\boldsymbol{\theta};\mathbf{y}) + \frac{\rho}{2} \|\boldsymbol{\theta}\|_{2}^{2}, \ (2)$$

where  $\ell(\boldsymbol{\theta}; \mathbf{y})$  is the negative log-likelihood, given by

$$\ell(\boldsymbol{\theta}; \mathbf{y}) \coloneqq -\sum_{1 \leq i < j \leq n} A_{ij} \{ \bar{y}_{ij} \log \psi(\theta_i - \theta_j) + (1 - \bar{y}_{ij}) \log[1 - \psi(\theta_i - \theta_j)] \},$$
(3)

and  $t \in \mathbb{R} \mapsto \psi(t) = 1/[1 + e^{-t}]$  the sigmoid function.

Under this notational setup, we are ready to state the  $\ell_{\infty}$  upper bound of the BTL MLE in Theorem 1.

**Theorem 1.** Assume the BTL model with parameter  $\theta^* = (\theta_1^*, \ldots, \theta_n^*)^\top$  such that  $\mathbf{1}_n^\top \theta^* = 0$  and a comparison graph  $\mathcal{G} = \mathcal{G}([n], E)$  with adjacency matrix  $\mathbf{A}$ , algebraic connectivity  $\lambda_2(\mathcal{L}_{\mathbf{A}})$  and maximum and minimum degrees  $n_{\max}$  and  $n_{\min}$ . Suppose that each pair of items  $(i, j) \in E$  are compared L times. Let  $\kappa = \max_{i,j} |\theta_i^* - \theta_j^*|$  and  $\kappa_E = \max_{(i,j)\in E} |\theta_i^* - \theta_j^*|$  and set  $\rho \ge c_\rho \kappa^{-2} e^{-2.5\kappa_E} n^{-4} n_{\max}^{1/2}$ . Assume that  $\mathcal{G}$  is connected or  $\lambda_2(\mathcal{L}_A) > 0$ . Then with probability at least  $1 - O(n^{-4})$ , the regularized MLE  $\hat{\theta}_\rho$  from (2) satisfies

$$\|\hat{\boldsymbol{\theta}}_{\rho} - \boldsymbol{\theta}^{*}\|_{\infty} \lesssim \frac{e^{2\kappa_{E}}}{\lambda_{2}} \frac{n_{\max}}{n_{\min}} \left( \sqrt{\frac{n+r}{L}} + \rho\kappa \sqrt{\frac{n}{n_{\max}}} \right) + \frac{e^{\kappa_{E}}}{\lambda_{2}} \sqrt{\frac{n_{\max}(\log n+r)}{L}}, \quad (4)$$

$$\|\hat{\boldsymbol{\theta}}_{\rho} - \boldsymbol{\theta}^*\|_2 \lesssim \frac{e^{\kappa_E}}{\lambda_2} \left( \sqrt{\frac{n_{\max}(n+r)}{L}} + \rho \kappa \sqrt{n} \right)$$
(5)

where  $\lambda_2 = \lambda_2(\mathcal{L}_{\mathbf{A}})$ ,  $r := \kappa_E + \log \kappa$  provided that  $L \leq n^8 e^{5\kappa_E} \max\{1, \kappa\}$ , and L is large enough so that the right hand side of Equation (4) is smaller than a sufficiently small constant C > 0. In particular, if we set

$$ho=c_
ho/\kappa\sqrt{n_{
m max}/L}$$
 for some  $c_
ho>0$ , then

$$\|\hat{\boldsymbol{\theta}}_{\rho} - \boldsymbol{\theta}^{*}\|_{\infty} \lesssim \frac{e^{2\kappa_{E}}}{\lambda_{2}} \frac{n_{\max}}{n_{\min}} \sqrt{\frac{n+r}{L}} + \frac{e^{\kappa_{E}}}{\lambda_{2}} \sqrt{\frac{n_{\max}(\log n+r)}{L}} \\ \|\hat{\boldsymbol{\theta}}_{\rho} - \boldsymbol{\theta}^{*}\|_{2} \lesssim \frac{e^{\kappa_{E}}}{\lambda_{2}} \sqrt{\frac{n_{\max}(n+r)}{L}}.$$
(6)

As a brief sketch, the proof is based on a gradient descent procedure initialized at  $\theta^{(0)} = \theta^*$  and the idea is to control  $\|\theta^{(T)} - \hat{\theta}_{\rho}\|_{\infty}$  using the linear convergence property and  $\|\theta^{(T)} - \theta^*\|_{\infty}$  using the leave-one-out technique in Chen et al. (2019) and Chen et al. (2020). In fact, our work confirms that such a line of argument extends to more general graph topologies beyond the Erdös-Rényi graph, which is non-trivial. The proof details can be found in Appendix A.2.

### Interpretation of key terms

The upper bound in Equation (4) contains several distinct terms, which interact with each other in non-trivial ways and express different aspects of the intrinsic difficulty of the estimation task.

- The factor  $\frac{e^{\kappa_E}}{\lambda_2(\mathcal{L}_A)}$  combines two sources of statistical hardness: the maximal gap in performance  $\kappa_E$  among the ranked items over the edge set E, and the algebraic connectivity  $\lambda_2(\mathcal{L}_A)$  of the comparison graph. It is intuitively clear that the larger the performance gap among the compared items, the more difficult it is to accurately estimate the model parameters. Furthermore, the smaller the algebraic connectivity, the less connected the comparison graph is, due to the presence of bottlenecks<sup>1</sup>. This in turn will increase the chance of obtaining a highly erroneous ranking or of gathering data from which a global ranking cannot be elicited at all. The minimal and maximal degrees  $n_{\min}$  and  $n_{\max}$  further quantify the impact of the connectivity of the comparison graph.
- We note that the factor <sup>1</sup>/<sub>λ<sub>2</sub>(L<sub>A</sub>)</sub> can be equivalently replaced with <sup>1</sup>/<sub>λ<sub>2</sub>(I)</sub> (see Lemma 10 in Appendix A.2). Here, I := ∇<sup>2</sup>ℓ<sub>0</sub>(θ\*; y) is the Fisher information matrix at θ\* and λ<sub>2</sub>(I) its smallest non-zero eigenvalue. The fact that the bound depends on the Fisher information is not too surprising. This is so, since this quantity in exponential families quantifies the curvature of the likelihood and the intrinsic difficulty of estimating θ\*.
- Our bounds depend on both κ and κ<sub>E</sub>, which is nonstandard in the literature. By definition, κ<sub>E</sub> ≤ κ and in many cases, κ<sub>E</sub> can be much smaller than κ. We discuss this further in Section 5.
- The term r := κ<sub>E</sub> + log κ shows the impact of large κ and κ<sub>E</sub>. When κ ≤ n and κ<sub>E</sub> ≤ log n, r is negligible.

We will consider this parameter range throughout the paper unless stated otherwise.

, • The term  $\sqrt{\frac{n}{L}}$  describes explicitly the impact of a high-dimensional parameter space on the estimation problem in relation to L, the number of samples for each comparison, which can be thought of as a measure of the sample size required for each of the n parameters. The inverse root dependence on L is to be expected and, we conjecture, not improvable.

Remark 1. In the case of dense graphs, e.g., complete graphs,  $\lambda_2(\mathcal{L}_{\mathbf{A}})$  is large enough so that even L = 1 will ensure a consistent estimator as  $n \to \infty$ . But for sparse graphs, L needs to be larger to compensate for weaker connectivity. The assumption that  $L \leq n^8 e^{5\kappa_E} \max\{1,\kappa\}$  is a technical condition. There is nothing special in the exponent for n. Any fixed number larger than 8 can be used which will only affect the constants in the bounds. The condition  $L \leq n^8 e^{5\kappa_E} \max\{1,\kappa\}$  may seem counter-intuitive, since it places an upper bound on the sample size. But a control over L is needed because as L gets larger, the optimal choice of the regularization parameter  $\rho = c_{\rho} \frac{1}{\kappa} \sqrt{\frac{n_{\text{max}}}{L}}$ gets smaller and, accordingly, the convergence rate of the gradient descent procedure upon which our proof is based degrades. The optimal choice  $\rho = c_{\rho} \frac{1}{\kappa} \sqrt{\frac{\bar{n}_{\text{max}}}{L}}$  depends on  $\kappa$ , which is unknown before an estimator is produced, however, one can set  $\rho = c_{\rho} \sqrt{\frac{n_{\text{max}}}{L}}$  and the upper bound will only change by a factor  $\max\{1, \kappa\}$  in the first term of Equation (6).

# 2.1 COMPARISON TO OTHER WORK

To the best of our knowledge, Yan et al. (2012); Hajek et al. (2014); Shah et al. (2016); Negahban et al. (2017); Agarwal et al. (2018); Hendrickx et al. (2019, 2020) are the only existing papers that study estimation error for the BTL model on a comparison graph with general topology. Since Negahban et al. (2017); Agarwal et al. (2018); Hendrickx et al. (2019, 2020) estimate the the preference scores  $w^*$  rather than  $\theta^*$ , we cannot directly compare our results with theirs because there is no tight two-sided relationship between their metrics of error and ours. Therefore, here we only compare our results to those in Yan et al. (2012); Hajek et al. (2014); Shah et al. (2016), as is summarized in Table 1. We include the comparison to the other four papers in Appendix A.1.

 $\ell_{\infty}$  loss: Yan et al. (2012) establish an  $\ell_{\infty}$ -bound depending on  $n_{ij}$ , the number of common neighbors of item i and item j in the comparison graph, under a strong assumption that  $n_{ij} \ge cn$  for some constant  $c \in (0, 1)$ . This constraint on graph topology is stronger than ours since it requires the graph to be dense. In particular, when the comparison graph comes from an Erdös-Rényi model ER(n, p),  $\min_{i,j} n_{ij} \asymp np^2$ . Then the conditions in Yan et al. (2012) requires p to be bounded away from 0 and their bound becomes  $\frac{e^{\kappa}}{p} \sqrt{\frac{\log n}{npL}}$ , while our bound is  $\frac{e^{2\kappa_E}}{\sqrt{p}} \sqrt{\frac{\log n}{npL}}$ . Our

<sup>&</sup>lt;sup>1</sup>Here, bottlenecks can be formally described as small connected subgraphs with very few edges separating dense portions of the graph.

bound is tighter for moderate or small  $\kappa_E$ , and importantly, allows p to vanish. Furthermore, in Section 5, we show by some specific examples that  $\min_{i,j} n_{ij}$  could be 0 even for many fairly dense graphs, to illustrate that the Yan et al. (2012) upper bound cannot apply to many realistic settings.

 $\ell_2$  loss: Hajek et al. (2014); Shah et al. (2016) consider constrained MLE  $\hat{\theta} := \min_{\|\theta\|_{\infty} \leq B} \ell_0(\theta)$  for a known parameter *B* such that  $\|\theta^*\|_{\infty} \leq B$ . Setting aside the fact that their results require stricter conditions than ours, our  $\ell_2$ bound is tighter than theirs for general parameter settings with moderate *B*,  $\kappa$  and for a broad range of graphs with moderate  $\lambda_2(\mathcal{L}_A)$ , i.e., not too sparse or irregular.

Norm	Reference	Upper bound	
$\ \cdot\ _{\infty}$	Yan et al. (2012)	$\frac{e^{\kappa}}{\min_{i,j} n_{ij}} \sqrt{\frac{n_{\max} \log n}{L}}$	
	Our work	See Theorem 1	
$\ \cdot\ _2^2$	Hajek et al. (2014)	$e^{8B} \frac{ E \log n}{\lambda_2 (\mathcal{L}_A)^2 L}$	
	Shah et al. (2016)	$e^{8B} rac{n\log n}{\lambda_2(\mathcal{L}_A)L}$	
	Our work	$rac{e^{2\kappa_E}}{\lambda_2(\mathcal{L}_{\mathbf{A}})^2}rac{n_{\max}n}{L}$	

 Table 1: Comparison of results in literature.

We re-emphasize that Hendrickx et al. (2020) also provide upper bounds for a general fixed comparison graph that matches an instance-wise lower bound, for their parameter of interest  $\mathbf{w}^* := (e^{\theta_1^*}, \dots, e^{\theta_n^*})^\top$ , instead of  $\theta^*$ . However, their error metric, i.e.,  $\sin(\hat{\mathbf{w}}, \mathbf{w}^*)$ , is quite different from other similar papers in the BTL literature, including our work. As such, it is not clear how to compare to their results. Furthermore, as noted in Section 1, from the perspective of ranking, an entry-wise metric like  $\|\cdot\|_{\infty}$  is more informative than vector-level metrics like  $\|\cdot\|_2$  and  $\sin(\cdot, \cdot)$ .

## 2.2 SPECIAL CASES OF GRAPH TOPOLOGIES

We can check some common types of comparison graph topologies and see in what order the necessary sample complexity  $N_{\text{comp}} = |E|L$  needs to be to achieve consistency, i.e.,  $\|\hat{\theta} - \theta^*\|_{\infty} = o(1)$ . The results are summarized in Table 2. For path and star graphs, we used the specialized bounds in Propositions 3 and 4. As shown in Table 2, our

Graph	N <sub>comp</sub>	N <sub>comp</sub>
Graph	(Yan et al., 2012)	(Our work)
Complete	$\Omega(n^2)$	$\Omega(n^2)$
Bipartite	N/A	$\Omega(n^2)$
Path	N/A	$\omega(e^{2\kappa_E}n^2\log n)$
Star	N/A	$\omega(e^{2\kappa_E}n\log n)$
Barbell	N/A	$\omega(e^{2\kappa_E}n^5\log n)$

**Table 2:** Magnitude of  $N_{\text{comp}}$  to ensure  $\|\hat{\theta} - \theta^*\|_{\infty} = o(1)$ .

bound now applies to a much broader class of graph topolo-

gies under the  $\ell_{\infty}$ -norm compared to Yan et al. (2012).

*Remark* 2. For the path graph, star graph, and barbell graph, the necessary sample complexity induced by directly applying our  $\ell_{\infty}$  bound is larger than the sample complexity induced by the  $\ell_2$  bound in Shah et al. (2016), though they require more stringent conditions than ours. Thus we provide specialized sharp upper bounds in the case of path and star graph in Proposition 3 and 4. Additionally, in Section 4, we illustrate that by applying a *unique* sub-additivity property of  $\ell_{\infty}$ -loss, we can achieve a much smaller sample complexity in graphs with bottlenecks like the barbell graph.

**Erdös-Rényi graph:** By applying a union bound on  $\lambda_2(\mathcal{L}_A)$ ,  $n_{\max}$ , and  $n_{\min}$  to the sample-wise bounds in Theorem 1, we obtain a corollary in the setting where the comparison graph follows the Erdös-Rényi model ER(n, p).

**Corollary 2** (Erdös-Rényi graph). As a corollary to Theorem 1, suppose that the comparison graph comes from an Erdös-Rényi graph ER(n, p), then under the same conditions, with probability at least  $1 - O(n^{-4})$ , it holds that

$$\|\hat{oldsymbol{ heta}}_
ho - oldsymbol{ heta}^*\|_\infty \lesssim e^{2\kappa_E} \sqrt{rac{\log n}{np^2 L}}, \|\hat{oldsymbol{ heta}}_
ho - oldsymbol{ heta}^*\|_2 \lesssim e^{\kappa_E} \sqrt{rac{1}{pL}}.$$

The full form of Corollary 2 with a proof can be found at the end of Appendix A.2. For the Erdös-Rényi comparison graph ER(n, p), the tightest  $\ell_{\infty}$ -norm error bound  $e^{2\kappa}\sqrt{\frac{\log n}{npL}}$  is proved in Chen et al. (2019) and Chen et al. (2020). Han et al. (2020) establish an  $\ell_{\infty}$ -norm upper bound of  $e^{2\kappa}\sqrt{\frac{\log n}{np}} \cdot \frac{\log n}{\log(np)}$ . Negahban et al. (2017) obtain an  $\ell_2$ -norm upper bound of  $e^{4\kappa}\frac{\log n}{pL}$  and a lower bound of  $e^{-\kappa}\frac{1}{pL}$ . Thus the derived  $\ell_2$ -bound in Corollary 2 in Erdös-Rényi case is minimax optimal.

In this case our derived  $\ell_{\infty}$ -bound cannot achieve the rate established in Chen et al. (2019), Chen et al. (2020), though our  $\ell_2$ -bound exhibits the optimal rate proved in Negahban et al. (2017). The reason why our bound does not imply the optimal  $\ell_{\infty}$ -rate under a Erdös-Rényi comparison graph is that our bound is a sample-wise bound and thus cannot leverage some regular property of Erdös-Rényi graph beyond algebraic connectivity and degree homogeneity that is exhibited with high probability.

**Tree graphs:** For extremely sparse graphs like tree graphs, the general upper bound in Theorem 1 is loose compared to the lower bound in Theorem 5. Therefore, we separately prove some sharp upper bounds for path and star graphs as a complement to our general theory, in these frequently studied cases. For example, single-elimination sports tournaments are commonly designed as a binary tree graph. By the spectral property of path and star graphs (see Appendix A.6), one can verify that the upper bounds in both norms match the  $\ell_{\infty}$  lower bound in Theorem 5 and the  $\ell_2$  lower bound in Shah et al. (2016), up to  $\sqrt{\log n}$  and  $e^{2\kappa_E}$  factors.

**Proposition 3** (Path graph). Suppose the comparison graph is a path graph ([n], E) with  $E = \{(i, i + 1)\}_{i \in [n-1]}$  and  $L > ce^{2\kappa_E} n \log n$  for some universal constant c, then with probability at least  $1 - n^{-4}$ , the vanilla MLE  $\hat{\theta}_0$  satisfies

$$\begin{split} \|\hat{\boldsymbol{\theta}}_0 - \boldsymbol{\theta}^*\|_{\infty} &\lesssim e^{\kappa_E} \sqrt{\frac{n \log n}{L}}, \\ \|\hat{\boldsymbol{\theta}}_0 - \boldsymbol{\theta}^*\|_2 &\lesssim e^{\kappa_E} n \sqrt{\frac{\log n}{L}}. \end{split}$$

**Proposition 4** (General tree graph). Suppose the graph is a tree graph ([n], E) where each item i and j are compared L times such that  $L > ce^{2\kappa_E} n \log n$  for some universal constant c. Then with probability at least  $1-n^{-4}$ , the vanilla MLE  $\hat{\theta}_0$  satisfies

$$\begin{split} \|\hat{\boldsymbol{\theta}}_0 - \boldsymbol{\theta}^*\|_{\infty} &\lesssim e^{\kappa_E} \sqrt{\frac{D\log n}{L}}, \\ \|\hat{\boldsymbol{\theta}}_0 - \boldsymbol{\theta}^*\|_2 &\lesssim e^{\kappa_E} \sqrt{\frac{Dn\log n}{L}}, \end{split}$$

where  $D := \max_{i,j} |path(i, j)|$  is the diameter. In particular, for star graph, the upper bound is given by D = 1.

The full form of Proposition 3 and Proposition 4 with proofs are found in Appendix A.2. Briefly, the proofs leverage the closed-form solution of vanilla MLE under the tree graph.

# **3 LOWER BOUNDS**

In this section, we derive a minimax lower bound for the  $\ell_{\infty}$  loss. Towards that end, we first introduce some new notation. Let  $N_{\text{comp}}$  be the total number of comparisons that have been observed, so in our setting,  $N_{\text{comp}} = |E|L$  where |E| is number of edges in the comparison graph  $\mathcal{G}$ . Denote the two items involved in the *i*-th comparison as  $(i_1, i_2)$  such that  $i_1 < i_2$ . Let  $\tilde{\mathcal{L}}_A = \frac{1}{N_{\text{comp}}} \sum_{i=1}^{N_{\text{comp}}} (\mathbf{e}_{i_1} - \mathbf{e}_{i_2})(\mathbf{e}_{i_1} - \mathbf{e}_{i_2})^{\top}$  be the normalized graph Laplacian with pseudo inverse  $\tilde{\mathcal{L}}_A^{\dagger}$  and eigenvalues  $0 = \lambda_1(\tilde{\mathcal{L}}_A) \leq \lambda_2(\tilde{\mathcal{L}}_A) \leq \cdots \leq \lambda_n(\tilde{\mathcal{L}}_A)$ . With the main notation in place, our minimax lower bound is summarized in the following result.

**Theorem 5.** Assume that the comparison graph  $\mathcal{G}$  is connected and the sample size  $N_{\text{comp}} \geq \frac{c_2 \operatorname{tr}(\hat{\mathcal{L}}_A^{\dagger})}{e^{2\kappa_{\kappa}^2}}$ , any estimator  $\tilde{\boldsymbol{\theta}}$  based on  $N_{\text{comp}}$  comparisons with outcomes from the BTL model satisfies

$$\sup_{\boldsymbol{\theta}^* \in \Theta_{\kappa}} \mathbb{E}\left[ \| \widetilde{\boldsymbol{\theta}} - \boldsymbol{\theta}^* \|_{\infty}^2 \right] \gtrsim \frac{e^{-2\kappa}}{nN_{\text{comp}}} \times \max\left\{ n^2, \max_{n' \in \{2, \dots, n\}} \sum_{i = \lceil 0.99n' \rceil}^{n'} [\lambda_i(\tilde{\mathcal{L}}_A)]^{-1} \right\}$$

where  $\Theta_{\kappa} = \{ \theta \in \mathbb{R}^n : \mathbf{1}_n^{\top} \theta = 0, \| \theta \|_{\infty} \leq \kappa \}.$ 

The proof of Theorem 5 largely leverages the lower bound construction from Theorem 2 in Shah et al. (2016). The main modification in adapting it to our setting is to construct an  $\ell_{\infty}$ -packing set. This is done by utilizing the *tight* topological equivalence of  $\ell_{\infty}$  and  $\ell_2$  norms in finite dimensions.

We can compare this lower bound with the upper bound in Theorem 1. In our setting, the comparisons distribute evenly over all pairs, so  $N_{\text{comp}} = |E|L$ , and  $\lambda_i(\tilde{\mathcal{L}}_A) = \frac{1}{|E|}\lambda_i(\mathcal{L}_A)$ . Thus, given a comparison graph with  $\lambda_2(\tilde{\mathcal{L}}_A) \asymp \frac{1}{n}$ , the lower bound becomes

$$\sup_{\boldsymbol{\theta}^* \in \Theta_{\kappa}} \mathbb{E}\left[ \| \widetilde{\boldsymbol{\theta}} - \boldsymbol{\theta}^* \|_{\infty} \right] \gtrsim e^{-\kappa} \sqrt{\frac{n}{N_{\text{comp}}}}$$
(7)

In ER(n, p) case, this lower bound becomes  $e^{-\kappa}\sqrt{\frac{1}{npL}}$ which matches the upper bound in Chen et al. (2019). For some "regular" graph topology with  $\lambda_2(\tilde{\mathcal{L}}_A) \approx \frac{1}{n}$  like complete graph, expander graph with  $\phi = \Omega(n)$  and complete bipartite graph with two partition sets of size  $\Omega(n)$ , the upper bound becomes

$$\|\hat{oldsymbol{ heta}}_
ho - oldsymbol{ heta}^*\|_\infty \lesssim e^{2\kappa} \sqrt{rac{n\log n}{N_{ ext{comp}}}}$$

Therefore, when the comparison graph topology is sufficiently regular, our upper bound matches the lower bound up to a log *n* factor and a factor of  $e^{3\kappa}$ . As a final remark, Negahban et al. (2017) show that the minimax lower bound for  $\ell_2$ -loss and Erdös-Rényi comparison graph ER(n, p) is  $e^{-\kappa} \frac{1}{pL}$ , which matches our  $\ell_2$  upper bound up to a factor of  $e^{2\kappa}$ .

# 4 IMPLICATIONS FOR TOURNAMENT DESIGN

In this section, we discuss how our results can be leveraged to construct more efficient tournament design from a ranking perspective in sports leagues.

As discussed in Section 2.2, for some comparison graphs with small  $\lambda_2(\mathcal{L}_A)$ , the requirement on L and  $N_{\text{comp}}$  for consistency is stringent. However, as we show next, we can significantly relax the requirement on the sample complexity  $N_{\text{comp}}$  by adaptively varying the number pairwise comparisons observed over different subsets of the items in a manner that leverages different degrees of connectivity of the comparison graphs.

The basic idea is that model parameters corresponding to a subset of items inducing a highly connected sub-graph require relatively few observations. On the other hand, the outcomes of comparisons with items corresponding to nodes of the comparison graph that are part of a "graph bottleneck" are especially important in yielding accurate global ranking and, therefore, should be more heavily sampled (in the sense of having a larger number L of observations). The case of a Barbell graph consisting of two complete subgraphs connected by few "bridge" edges (as is shown in Figure 2) is an extreme illustration of this situation and will be discussed below. In this case, it is clear that the parameters corresponding the items adjacent to the bridge edges ought to be estimated with higher accuracy and therefore, for those items L should be set larger. Furthermore, it is possible to estimate the model parameters separately over different sub-graphs and combine these estimators in a way that could lead to an improved rate, compared to a joint or omnibus estimator. Indeed, the next result shows that the  $\ell_{\infty}$ -error rate of the combined estimator is bounded by the sum of the error rates for estimating the parameters of the individual sub-graphs.

Formally, let  $I_1, I_2, I_3$  be three subsets of [n] such that  $\bigcup_{j=1}^{3} I_j = [n]$  and, for each  $j \neq k$ ,  $I_j \not\subseteq I_k$  and for i = 1, 2,  $I_i \cap I_3 \neq \emptyset$ . Assume that the sub-graphs induced by  $I_j$ 's are connected and the number of comparisons for all pairs can be different across sub-graphs. Let  $\theta^*$  be the vector of preference scores in the BTL model over n items and  $\hat{\theta}_{(j)}$  be the MLE of  $\theta^*_{(j)} \in \mathbb{R}^{|I_j|}$  for the BTL model involving only items in  $I_j, j = 1, 2, 3$ . Also define the augmented version  $\tilde{\theta}_{(j)} \in \mathbb{R}^n$  such that  $\tilde{\theta}_{(j)}(I_j) = \hat{\theta}_{(j)}$ .

Now take two nodes  $t_1 \in I_1 \cap I_3$ ,  $t_2 \in I_2 \cap I_3$ , and let  $\delta_3 = \tilde{\theta}_{(1)}(t_1) - \tilde{\theta}_{(3)}(t_1)$ ,  $\delta_2 = \tilde{\theta}_{(3)}(t_2) - \tilde{\theta}_{(2)}(t_2)$ . An ensemble estimator *add-MLE*  $\hat{\theta} \in \mathbb{R}^n$  is a vector such that  $\hat{\theta}(I_1) = \hat{\theta}_{(1)}, \hat{\theta}(S_2) = \tilde{\theta}_{(2)}(S_2) + \delta_3 + \delta_2$ , and  $\hat{\theta}(S_3) = \tilde{\theta}_{(3)}(S_3) + \delta_3$ , where  $S_2 = I_2 \setminus I_1$  and  $S_3 = I_3 \setminus (I_1 \cup I_2)$ . Notice that the value of  $\hat{\theta}$  depends on the choice of  $t_1, t_2$ , but the estimation error of all ensemble estimators can be well-bounded, as is shown in Proposition 6.

**Proposition 6** (Subadditivity of  $\ell_{\infty}$ -loss in BTL). Under the setting above, for any add-MLE  $\hat{\theta} \in \mathbb{R}^n$  based on  $\hat{\theta}_{(1)}, \hat{\theta}_{(2)}, \hat{\theta}_{(3)}$ , it holds that

$$d_{\infty}(\hat{\boldsymbol{\theta}}, \boldsymbol{\theta}^*) \le 4\sum_{i=1}^3 d_{\infty}(\hat{\boldsymbol{\theta}}_{(i)}, \boldsymbol{\theta}_{(i)}^*), \tag{8}$$

where  $d_{\infty}(\mathbf{v}_1, \mathbf{v}_2) := \|(\mathbf{v}_1 - \operatorname{avg}(\mathbf{v}_1)\mathbf{1}) - (\mathbf{v}_2 - \operatorname{avg}(\mathbf{v}_2)\mathbf{1})\|_{\infty}$  and  $\operatorname{avg}(\mathbf{x}) := \frac{1}{n} \mathbf{1}_n^\top \mathbf{x}$  for  $\mathbf{x} \in \mathbb{R}^n$ .

The proof of Proposition 6 is found in Appendix A.5. For some types of graph topologies the above result can be used to devise a *divide-and-conquer strategy* for estimating the model parameters with better sample complexity than that of an omnibus estimator, i.e., the joint-MLE in our setting. Indeed, as discussed in Section 2.2, for a barbell graph containing two size-n/2 complete sub-graphs connected by a single edge, we need  $N_{comp} = \Omega(n^5 \log n)$  for an o(1) error bound of the joint-MLE. From a practical perspective, we note that such a divide and conquer strategy gives flexibility in the number of comparisons in each sub-graph. For example, if we set L = 1 for the two complete sub-graphs to get MLEs  $\hat{\theta}_1$ ,  $\hat{\theta}_2$ , and set L = n for the two items linking the two sub-graphs to get an MLE  $\hat{\theta}_3$ , and combine them by shifting  $\hat{\theta}_2$  by the difference of two entries of  $\hat{\theta}_3$ , then a total sample complexity *reduction* to  $N_{\text{comp}} = \Omega(n^2)$  will ensure  $\ell_{\infty}$ -norm error of order  $O(e^{2\kappa_E}\sqrt{\log n}/\sqrt{n}) = o(1)$ , because for a complete graph of size m, the  $\ell_{\infty}$ -norm error is  $O(e^{2\kappa_E}\sqrt{\log m}/\sqrt{mL})$ . In Example 7 and Appendix A.4.1, we show some simulation results illustrating the advantage of using subadditivity in estimation, where we generalize the add-MLE to Island graph and Barbell graph with multiple bridge edges that can have more than 3 dense sub-graphs.

Note that such flexible tournament design is similar to the idea of *active ranking* (Heckel et al., 2019; Ren et al., 2019), but there is still a substantial difference between our setting and active ranking. Active ranking assumes that one can design the tournament in an *online* manner, so that the next pair of items to be compared is determined by the newest outcomes of comparisons. However, in practice many tournaments can only be designed *offline*, i.e., before any games are played. Under this common setting, our  $\ell_{\infty}$ -subadditivity property provides a useful offline approach to efficient tournament design.

## **5 EXAMPLES AND SIMULATIONS**

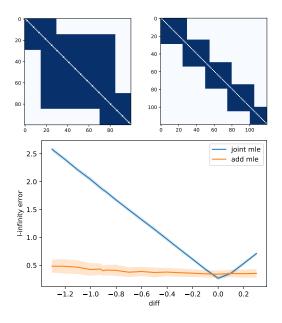
In this section, we conduct numerical experiments on simulated data with two main goals. First, we illustrate the utility of the subadditivity property in Proposition 6 in the case of Island graphs (see Example 7). Second, we demonstrate the relative tightness of our  $\ell_{\infty}$  upper bound compared to Yan et al. (2012), since their work is closest in spirit to ours. Specifically, we compare the two bounds in a setting where analytical comparison is not directly feasible (see Example 8). All of our reproducible code is openly accessible<sup>2</sup>.

In the BTL model, the maximal winning probability is  $p_{\max}(\kappa) = 1/(1 + e^{-\kappa})$ . To get a sense,  $p_{\max}(2.20) = 0.900$ ,  $p_{\max}(4.59) = 0.990$ . A winning probability larger than 0.99 is fairly rare in practice, so it would not be too constraining to set  $\kappa = 2.2$  in our simulation. But analytically our result allows  $\kappa$  to diverge with n.

In our experiments, we set  $\theta_i^* = \theta_1^* + (i-1)\delta$  for i > 1 with  $\delta = \kappa/(n-1)$ . We additionally assign  $\theta_1^*$  to ensure that  $\mathbf{1}_n^{\top} \boldsymbol{\theta}^* = 0$ , for parameter identifiability. Under this setting, for some special graphs, e.g., the Island graph in Example 7,  $\kappa_E$  can be much smaller than  $\kappa$ , showing an advantage of our upper bound in representing the dependency on the maximal performance gap  $\kappa_E$  along the edge set, rather than  $\kappa$  the whole vertex set. However, there may be some cases where the majority of edges have small performance gaps and only a few edges have large gaps. Here, the control in the upper bound purely by  $\kappa_E$  can again be loose. An interesting future

<sup>&</sup>lt;sup>2</sup>Repo: https://github.com/MountLee/btl\_mle\_l\_inf

direction is to make upper bounds tighter in such cases by including more structural parameters, like the proportion of small-gap edges. We include some illustrative examples in Appendix A.4.



**Figure 1:** Left: Adjacency matrix of a 3-Island graph, with yellow indicating 1 and purple indicating 0;  $\lambda_2(\mathcal{L}_{\mathbf{A}}) = 11.92$ . Right: Adjacency matrix of a general Island graph, with  $n_{\text{island}} = 30$ ,  $n_{\text{overlap}} = 5$ , n = 120;  $\lambda_2(\mathcal{L}_{\mathbf{A}}) = 1.19$ . Bottom: comparison of the error of the joint-MLE and the add-MLE. The curve is obtained as the average of 100 trials with one standard deviation shown by the colored area.

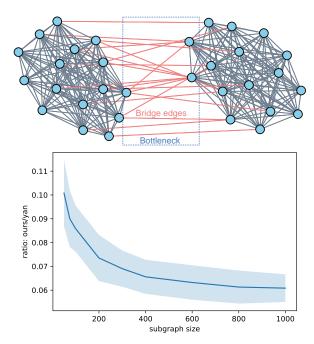
**Example 7** (Graph with  $\min_{i,j} n_{ij} = 0$ ). In this case, we intend to illustrate that  $\min_{i,j} n_{ij}$  could be 0 or quite close to 0 for even fairly dense graphs, making the upper bound in Yan et al. (2012) less effective. Consider a *3-Island* comparison graph  $\mathcal{G}$  with n nodes. The induced sub-graphs on node sets  $V_1, V_2, V_3$  with  $|V_i| = n_i$  are complete graphs, where  $V_1 \cap V_3 = \emptyset, V_1 \cup V_2 \cup V_3 = [n]$ , and  $V_i \cap V_2 \neq \emptyset$  for i = 1, 3. There is no edge except for those within  $V_1, V_2, V_3$ . This graph  $\mathcal{G}$  is connected, and can be fairly dense if we make  $n_2$  large, but  $\min_{i,j} n_{ij} = 0$  always holds since  $V_1 \cap V_3 = \emptyset$  and the two induced sub-graphs are complete. See Figure 1 left panel for a visualization of the adjacency matrix of such a graph.

We can also consider more general *Island* graphs. A general Island graph is determined by n, the size of the graph,  $n_{island}$ , the size of island sub-graphs, and  $n_{overlap}$ , the number of overlapped nodes between islands. Each island sub-graph is a complete graph, and there is no edge outside islands. For Island graphs, it holds that  $\min_{i,j} n_{ij} = 0$  and  $\kappa_E \approx \kappa \cdot n_{island}/n$ . Figure 1 top panel shows the adjacency matrix of two Island graphs. Figure 1 bottom panel shows the comparison of the  $\ell_{\infty}$ -error of the joint-MLE and the add-MLE (see the detailed definition in Ap-

pendix A.4) while varying the difference in the average of preference scores of each island sub-graph, where we set  $n_{\rm island} = 50$ ,  $n_{\rm overlap} = 5$ , L = 10. Every point on the lines is the average of 100 trials. It can be seen that the add-MLE by the divide-and-conquer strategy largely dominates the joint-MLE in  $\ell_{\infty}$ -error.

In Example 7, we show a common family of graphs which is fairly dense while  $\min_{i,j} n_{ij} = 0$ , so that the upper bound in Yan et al. (2012) does not hold. Next in Example 8 we consider another family of graphs where their upper bound holds but still relatively looser than our bound.

**Example 8** (Barbell graph with random *bridge* edges). Consider a generalized Barbell graph  $\mathcal{G}$  containing  $n = n_1 + n_2$  nodes, where the induced sub-graph on nodes  $\{1, \dots, n_1\}$  and  $\{n_1 + 1, \dots, n\}$  are complete graphs, and the two sub-graphs are connected by some bridge edges (i, j) for some  $1 \le i \le n_1$  and  $n_1 + 1 \le j \le n$ . Denote the set of bridge edges as  $E_l$ , then  $|E_l|/(n_1n_2)$  quantifies the connectivity of  $\mathcal{G}$ : the larger  $|E_l|/(n_1n_2)$  is, the denser or more regular  $\mathcal{G}$  is.



**Figure 2:** Top: visualization of a Barbell graph with random bridge edges. Bottom: The ratio of our bound and the bound in Yan et al. (2012) under the Barbell graph with random bridge edges and sub-graph size  $n_1 = n_2 = n_s$  varying. The curve is obtained as the average of 100 trials with one standard deviation shown by the colored area.

In Figure 2 we show a comparison of the real  $\ell_{\infty}$ -loss  $\|\hat{\theta} - \theta^*\|_{\infty}$ , and the upper bounds of  $\ell_{\infty}$ -error in Yan et al. (2012) and our paper. We include this relative comparison to numerically demonstrate that our bound is in general tighter than Yan et al. (2012), since there is no *known* analyt-

ical relationship between  $\min_{i,j} n_{ij}$  and  $\lambda_2(\mathcal{L}_A)$  for general graphs. In our experiment, we set  $n_1 = n_2 = n_s$ , L = 10, and randomly link  $|E_l| = n_1 n_2 p$  edges between the two complete sub-graphs, and vary  $n_s$  from 50 to 1000 with  $p = 3 \log(n_s)/n_s$ . Every point on the line is the average of 100 trials. It can be seen that our upper bound has a faster vanishing rate, compared to Yan et al. (2012) for this simulated scenario. This is evident as the plotted ratio of our upper bound relative to the upper bound in Yan et al. (2012) has a steady decreasing trend, as n increases. It should be noted that there are leading constant factors in both upper bounds, and for convenience we set them to be 1 for both bounds. Thus, one should focus on the trend of the curve rather than the magnitude of the ratio in Figure 2.

# 6 DISCUSSION

In this work we provide a sharp risk analysis of the MLE for the BTL global ranking model, under a more general graph topology, in the  $\ell_\infty\text{-loss}.$  This addresses a major gap in the BTL literature, in extending the comparison graph to more general and thus more practical settings, compared to dense graph setting in Yan et al. (2012). Specifically we derive a novel upper bound for the  $\ell_{\infty}$  and  $\ell_2$ -loss of the BTL-MLE, showing explicit dependence on the algebraic connectivity of the graph, the sample complexity, and the maximal performance gap between compared items. We also derive lower bounds for the  $\ell_{\infty}$ -loss and analyze specific topologies under which the MLE is nearly minimax optimal. We also show that the  $\ell_{\infty}$ -loss satisfies a unique subadditivity property for the BTL MLE and utilize our derived bounds for efficient tournament design. We note that our upper bound is suboptimal in the cases where the graph topology is extremely sparse or irregular. Although we provide sharp upper bounds for path and star graphs as separate propositions, we still miss optimality other graph topologies. A good future direction would be to optimize the upper and lower bounds in such comparison graph regimes. Another promising direction is to extend this analysis to the multi-user ranking models as in Jin et al. (2020).

### Acknowledgments

We would like to thank Heejong Bong from the Carnegie Mellon University (CMU) Department of Statistics & Data Science, for his valuable feedback and discussions during this work. We would also like to thank the anonymous reviewers for their feedback which greatly helped improve our exposition.

## Bibliography

Arpit Agarwal, Prathamesh Patil, and Shivani Agarwal. Accelerated Spectral Ranking. In Proceedings of the 35th International Conference on Machine Learning, ICML 2018, Stockholmsmässan, Stockholm, Sweden, July 10-15, 2018, pages 70-79, 2018. URL http://proceedings.mlr.press/v80/agarwal18b.html.

- Noga Alon, Oded Schwartz, and Asaf Shapira. An Elementary Construction of Constant-Degree Expanders. *Comb. Probab. Comput.*, 17(3):319–327, May 2008. ISSN 0963-5483. doi: 10.1017/S0963548307008851. URL https://doi.org/10.1017/S0963548307008851.
- Ralph Allan Bradley and Milton E. Terry. Rank analysis of incomplete block designs. I. The method of paired comparisons. *Biometrika*, 39:324–345, 1952. ISSN 0006-3444. doi: 10.2307/2334029. URL https://doi.org/ 10.2307/2334029.
- Andries E. Brouwer and Willem H. Haemers. *Spectra of* graphs. Springer, 2012.
- Sébastien Bubeck. Convex Optimization: Algorithms and Complexity. *Found. Trends Mach. Learn.*, 8(3–4): 231–357, November 2015. ISSN 1935-8237. doi: 10. 1561/2200000050. URL https://doi.org/10.1561/ 220000050.
- Manuela Cattelan, Cristiano Varin, and David Firth. Dynamic Bradley-Terry modelling of sports tournaments. *J. R. Stat. Soc. Ser. C. Appl. Stat.*, 62(1):135–150, 2013. ISSN 0035-9254. doi: 10.1111/j.1467-9876.2012.01046. x. URL https://doi.org/10.1111/j.1467-9876.2012.01046.x.
- Pinhan Chen, Chao Gao, and Anderson Y. Zhang. Partial Recovery for Top-*k* Ranking: Optimality of MLE and Sub-Optimality of Spectral Method. *arXiv:2006.16485*, 2020. URL http://arxiv.org/abs/2006.16485v1.
- Yuxin Chen and Changho Suh. Spectral MLE: Top-K Rank Aggregation from Pairwise Comparisons. In *Proceedings of the 32nd International Conference on Machine Learning, ICML 2015, Lille, France, 6-11 July 2015,* pages 371–380, 2015. URL http://proceedings.mlr. press/v37/chena15.html.
- Yuxin Chen, Jianqing Fan, Cong Ma, and Kaizheng Wang. Spectral method and regularized MLE are both optimal for top-*K* ranking. *Ann. Statist.*, 47(4):2204–2235, 2019. ISSN 0090-5364. doi: 10.1214/18-AOS1745.
- K.Ch. Das. The Laplacian spectrum of a graph. *Computers & Mathematics with Applications*, 48(5):715–724, 2004. ISSN 0898-1221. doi: https://doi.org/10.1016/j.camwa. 2004.05.005. URL https://www.sciencedirect.com/science/article/pii/S0898122104003074.
- Ludwig Fahrmeir and Gerhard Tutz. Dynamic Stochastic Models for Time-Dependent Ordered Paired Comparison Systems. *Journal of the American Statistical Association*, 89(428):1438–1449, 1994. ISSN 01621459. URL http: //www.jstor.org/stable/2291005.

- L. R. Ford. Solution of a Ranking Problem from Binary Comparisons. *The American Mathematical Monthly*, 64 (8):28–33, 1957. ISSN 00029890, 19300972. URL http: //www.jstor.org/stable/2308513.
- Bruce E. Hajek, Sewoong Oh, and Jiaming Xu. Minimax-optimal Inference from Partial Rankings. In Advances in Neural Information Processing Systems 27: Annual Conference on Neural Information Processing Systems 2014, December 8-13 2014, Montreal, Quebec, Canada, pages 1475– 1483, 2014. URL http://papers.nips.cc/paper/ 5361-minimax-optimal-inference-from-partial-r
- Ruijian Han, Rougang Ye, Chunxi Tan, and Kani Chen. Asymptotic theory of sparse Bradley–Terry model. *Ann. Appl. Probab.*, 30(5):2491–2515, 2020. ISSN 1050-5164. doi: 10.1214/20-AAP1564.
- Reinhard Heckel, Nihar B. Shah, Kannan Ramchandran, and Martin J. Wainwright. Active ranking from pairwise comparisons and when parametric assumptions do not help. *Ann. Statist.*, 47(6):3099–3126, 2019. ISSN 0090-5364. doi: 10.1214/18-AOS1772.
- Julien M. Hendrickx, Alexander Olshevsky, and Venkatesh Saligrama. Graph Resistance and Learning from Pairwise Comparisons. In Kamalika Chaudhuri and Ruslan Salakhutdinov, editors, *Proceedings of the 36th International Conference on Machine Learning, ICML 2019, 9-15 June 2019, Long Beach, California, USA*, volume 97 of *Proceedings of Machine Learning Research*, pages 2702–2711. PMLR, 2019. URL http://proceedings. mlr.press/v97/hendrickx19a.html.
- Julien M. Hendrickx, Alex Olshevsky, and Venkatesh Saligrama. Minimax Rate for Learning From Pairwise Comparisons in the BTL Model. In *Proceedings of the 37th International Conference on Machine Learning, ICML 2020, 13-18 July 2020, Virtual Event*, volume 119 of *Proceedings of Machine Learning Research*, pages 4193–4202. PMLR, 2020. URL http://proceedings. mlr.press/v119/hendrickx20a.html.
- David R. Hunter. MM algorithms for generalized Bradley-Terry models. *Ann. Statist.*, 32(1):384–406, 2004. ISSN 0090-5364. doi: 10.1214/aos/1079120141.
- Lalit Jain, Anna C. Gilbert, and Umang Varma. Spectral methods for ranking with scarce data. In Ryan P. Adams and Vibhav Gogate, editors, *Proceedings of the Thirty-Sixth Conference on Uncertainty in Artificial Intelligence, UAI 2020, virtual online, August 3-6, 2020,* volume 124 of *Proceedings of Machine Learning Research,* pages 609– 618. AUAI Press, 2020. URL http://proceedings. mlr.press/v124/jain20a.html.

- Tao Jin, Pan Xu, Quanquan Gu, and Farzad Farnoud. Rank aggregation via heterogeneous thurstone preference models. In *The Thirty-Fourth AAAI Conference on Artificial Intelligence, AAAI 2020, The Thirty-Second Innovative Applications of Artificial Intelligence Conference, IAAI 2020, The Tenth AAAI Symposium on Educational Advances in Artificial Intelligence, EAAI 2020, New York, NY, USA, February 7-12, 2020*, pages 4353– 4360. AAAI Press, 2020. URL https://ojs.aaai.org/ index.php/AAAI/article/view/5860.
- 1483, 2014. URL http://papers.nips.cc/paper/ 5361-minimax-optimal-inference-from-partial-rankings. http://www.jstor.org/stable/2332226.
  - R. Duncan Luce. *Individual Choice Behavior: A Theoretical analysis*. Wiley, New York, NY, USA, 1959.
  - Guido Masarotto and Cristiano Varin. The ranking lasso and its application to sport tournaments. *Ann. Appl. Stat.*, 6(4):1949–1970, 2012. ISSN 1932-6157. doi: 10. 1214/12-AOAS581. URL https://doi.org/10.1214/ 12-AOAS581.
  - Sahand Negahban, Sewoong Oh, and Devavrat Shah. Rank Centrality: Ranking from Pairwise Comparisons. *Oper. Res.*, 65(1):266–287, 2017. doi: 10.1287/opre.2016.1534.
  - Wenbo Ren, Jia (Kevin) Liu, and Ness Shroff. On sample complexity upper and lower bounds for exact ranking from noisy comparisons. In *Advances in Neural Information Processing Systems*, volume 32, 2019. URL https: //proceedings.neurips.cc/paper/2019/file/ be3087e74e9100d4bc4c6268cdbe8456-Paper.pdf.
  - Nihar B. Shah, Sivaraman Balakrishnan, Joseph Bradley, Abhay Parekh, Kannan Ramchandran, and Martin J. Wainwright. Estimation from Pairwise Comparisons: Sharp Minimax Bounds with Topology Dependence. *Journal of Machine Learning Research*, 17(58):1–47, 2016. URL http://jmlr.org/papers/v17/15-189. html.
  - Gordon Simons and Yi-Ching Yao. Asymptotics when the number of parameters tends to infinity in the Bradley-Terry model for paired comparisons. *Ann. Statist.*, 27 (3):1041–1060, 06 1999. doi: 10.1214/aos/1018031267. URL https://doi.org/10.1214/aos/1018031267.
  - S. M. Stigler. Citation patterns in the journals of statistics and probability. *Statist. Sci.*, 9:94–108., 1994.
  - Cristiano Varin, Manuela Cattelan, and David Firth. Statistical modelling of citation exchange between statistics journals. *J. Roy. Statist. Soc. Ser. A*, 179(1):1–63, 2016. ISSN 0964-1998. doi: 10.1111/rssa.12124. URL https://doi.org/10.1111/rssa.12124.
  - Roman Vershynin. Introduction to the non-asymptotic analysis of random matrices, 2011.

- Holger Wendland. *Numerical linear algebra*. Cambridge Texts in Applied Mathematics. Cambridge University Press, Cambridge, 2018. ISBN 978-1-316-60117-4; 978-1-107-14713-3. An introduction.
- Ting Yan, Yaning Yang, and Jinfeng Xu. Sparse Paired Comparisons in the Bradley-Terry Model. *Statistica Sinica*, 22 (3):1305–1318, 2012. ISSN 10170405, 19968507. URL http://www.jstor.org/stable/24309985.
- Bin Yu. Assouad, Fano, and Le Cam. In *Festschrift for Lucien Le Cam*, pages 423–435. Springer, New York, 1997.
- E. Zermelo. Die Berechnung der Turnier-Ergebnisse als ein Maximumproblem der Wahrscheinlichkeitsrechnung. *Math. Z.*, 29(1):436–460, 1929. ISSN 0025-5874. doi: 10. 1007/BF01180541. URL https://doi.org/10.1007/ BF01180541.

# A APPENDIX

The Appendix contains following parts:

- A.1 Detail on comparison of results.
- A.2 Proof in Section 2, i.e., upper bounds in Theorem 1, Corollary 2, and Propositions 3 and 4.
- A.3 Proof in Section 3, i.e., lower bounds in Theorem 5.
- A.4 Additional experiments.
- A.5 Other supporting results, including the proof for Proposition 6.
- A.6 Special cases of comparison graphs, details related to Section 2.1.
- A.7 Upper bound for unregularized/vanilla MLE.

## A.1 COMPARISON OF RESULTS

This section is a complement to Section 2.1. We will summarize all existing works on the estimation error of Bradley-Terry model in two tables, and then compare our results with the results in Negahban et al. (2017); Agarwal et al. (2018); Hendrickx et al. (2020) in detail.

For simplicity, in Table 3 and Table 4 we use  $\kappa$  to replace B for results in Hajek et al. (2014); Shah et al. (2016) as  $\kappa \simeq B$  when  $\mathbf{1}^{\top} \boldsymbol{\theta}^* = 0$ , and in Table 4 we omit the lower bound as they are usually in fairly complex forms.

Norm	Reference	Upper Bound	
	Simons and Yao (1999)	$p = 1,  \lesssim e^{\kappa} \sqrt{\frac{\log n}{nL}}$	
	Yan et al. (2012)	$\lesssim e^{2\kappa} \frac{1}{p} \sqrt{\frac{\log n}{npL}}$	
$\ \cdot\ _{\infty}$	Han et al. (2020)	$\lesssim e^{2\kappa} \sqrt{rac{\log n}{np}} \cdot rac{\log n}{\log(np)}$	
	Chen et al. (2019), Chen et al. (2020)	$\lesssim e^{2\kappa} \sqrt{rac{\log n}{npL}}$	
	Our work	$\lesssim e^{2\kappa_E} \sqrt{rac{\log n}{np^2L}}$	
	Hajek et al. (2014)	$\frac{\sqrt{np} L}{\lesssim e^{8\kappa} \frac{\log n}{pL}}$	
$\ \cdot\ _{2}^{2}$	Shah et al. (2016)	$\frac{\sim}{\lesssim} e^{8\kappa} \frac{\log n}{pL},  \gtrsim e^{-2\kappa} \frac{1}{pL}$	
	Negahban et al. (2017)	$\frac{p_L}{\lesssim e^{4\kappa} \frac{\log n}{pL}},  \gtrsim e^{-\kappa} \frac{1}{pL}$	
	Chen et al. (2019), Chen et al. (2020)	$\lesssim e^{2\kappa} \frac{1}{pL}$	
$\sin^2(\cdot, \cdot) (\hat{\mathbf{w}})$	Hendrickx et al. (2020)	$\lesssim e^{2\kappa} \frac{1}{pL\ w\ _2^2}$	
$\ \cdot\ _1$ ( $\hat{\mathbf{w}}$ )	Agarwal et al. (2018)	$\lesssim e^{\kappa} \sqrt{\frac{\log n}{L}}$	

**Table 3:** Comparison of results under ER(n, p) in literature.

Norm	Reference	Upper Bound	
$\ \cdot\ _{\infty}$	Yan et al. (2012)	$\frac{e^{\kappa}}{\min_{i,j} n_{ij}} \sqrt{\frac{n_{\max} \log n}{L}}$	
	Our work	$\frac{e^{2\kappa_E}}{\lambda_2(\mathcal{L}_{\mathbf{A}})} \frac{n_{\max}}{n_{\min}} \sqrt{\frac{n}{L}} + \frac{e^{\kappa_E}}{\lambda_2(\mathcal{L}_{\mathbf{A}})} \sqrt{\frac{n_{\max}\log n}{L}}$	
	Hajek et al. (2014)	$\frac{1}{\sum e^{8\kappa} \frac{ E  \log n}{\lambda_2(\mathcal{L}_A)^2 L}}$	
$\ \cdot\ _{2}^{2}$	Shah et al. (2016)	$\lesssim e^{8\kappa} \frac{n \log n}{\lambda_2(\mathcal{L}_A)L}$	
	Our work	$rac{e^{2\kappa_E}}{\lambda_2(\mathcal{L}_{\mathbf{A}})^2}rac{n_{\max}n}{L}$	
$\sin^2(\cdot, \cdot) (\hat{\mathbf{w}})$	Hendrickx et al. (2020)	$\lesssim e^{2\kappa} \frac{Tr(\mathcal{L}_{A}^{\dagger})}{L\ w\ _{2}^{2}}$	
$\ \cdot\ _1 \left(\hat{\mathbf{w}} ight)$	Agarwal et al. (2018)	$\lesssim \frac{\eta e^{\kappa} n_{avg}}{\lambda_2 (D^{-1}A) n_{\min}} \sqrt{\frac{\log n}{L}}$	

Table 4: Comparison of results for a fixed general comparison graph in literature.

In Negahban et al. (2017), they establish an  $\ell_2$  upper bound for  $\|\hat{\pi} - \tilde{\pi}\|_2 / \|\tilde{\pi}\|_2$  in the order of  $\frac{e^{2.5\kappa}}{\lambda_2(\mathcal{L}_{rw})} \sqrt{\frac{n_{\max}\log n}{L}}$  where  $\tilde{\pi}(i) := w_i / \sum_j w_j$  with  $w_i = \exp(\theta_i)$ ,  $\hat{\pi}$  is the rank centrality estimantor of  $\tilde{\pi}$ ,  $\lambda_2$  refers to the second smallest eigenvalue,  $\mathcal{L}_{rw} = D^{-1}A$  (which has the same spectrum as  $D^{-1/2}\mathcal{L}_A D^{-1/2}$ ), and  $\mathcal{L}_A = D - A$ . Recall that our  $\ell_2$  upper bound is for  $\|\hat{\theta} - \theta\|_2$  and the order is  $\frac{e^{\kappa_E}}{\lambda_2(\mathcal{L}_A)} \sqrt{\frac{n_{\max}n}{L}}$ . We can now see that it's hard to give a general comparison between the two results because 1. for a general graph, there is no precise relationship between  $\lambda_2(\mathcal{L}_{rw})$  and  $\lambda_2(\mathcal{L}_A)$ ; 2. more importantly, for a general model parameter  $\theta$ , there is no tight two-sided bound between  $\|\hat{\theta} - \theta\|_2$  and  $\|\pi - \tilde{\pi}\|_2 / \|\tilde{\pi}\|_2$ . Although, it would be a very interesting future work to give a tight description of these two relevant pairs of quantities and make a meaningful comparison.

Agarwal et al. (2018) establish an  $\ell_1$ -norm upper bound for the score parameter  $\tilde{\pi}_i := w_i / \sum_j w_j$  with  $w_i = \exp(\theta_i)$ . Their bound is of the order  $\frac{\eta e^{\kappa} n_{avg}}{\lambda_2 (D^{-1}A) n_{\min}} \sqrt{\frac{\log n}{L}}$ , where  $n_{avg} = \sum_{i \in [n]} \tilde{\pi}_i n_i$ ,  $D = \operatorname{diag}(n_1, \cdots, n_n)$ , and  $\eta := \log\left(\frac{n_{avg}}{n_{\min}\pi_{\min}}\right)$  with  $\pi_{\min} = \min_{i \in [n]} \tilde{\pi}_i$ .

In Hendrickx et al. (2020), they propose a novel weighted least square method to estimate vector w, with  $w_i = \exp(\theta_i)$ , and provide delicate theoretical analysis of their method. Their estimator shows a sharp upper bound for  $\mathbb{E}[\sin^2(\hat{w}, w)]$  and equivalently for  $\mathbb{E}\|\hat{w}/\|\hat{w}\|_2 - w/\|w\|_2\|_2^2$ , in the sense that the upper bound for  $\mathbb{E}[\sin^2(\hat{w}, w)]$  matches a instance-wise lower bound up to constant factors. Such a universal sharp/optimal bound for general comparison graph (although the lower bound is not in the form of minimax rate) is unique in literature. For convenience of comparison, here we assume  $w_i$ 's are O(1) (otherwise we can put a factor  $e^{2B}$  in the bound  $\frac{Tr(\mathcal{L}_A^{\dagger})}{L}$ ). Then their upper bound is of the order  $\frac{Tr(\mathcal{L}_A^{\dagger})}{L\|w\|_2^2}$ , where  $\mathcal{L}_A^{\dagger}$ refers to the Moore-Penrose pseudo inverse of the graph Laplacian of the comparison graph. To correct for their different choice of metric, we need to multiply  $\|w\|_2^2$  to their bound, and it becomes  $\frac{Tr(\mathcal{L}_A^{\dagger})}{L}$ . On the other hand, the upper bound for expected  $\ell_2$  loss in Shah et al. (2016) is  $\frac{n}{L\lambda_2(\mathcal{L}_A)}$ . Since  $\lambda_2(\mathcal{L}_A)$  is the smallest positive eigenvalue of  $\mathcal{L}_A$ , it holds that  $Tr(\mathcal{L}_A^{\dagger}) < n/\lambda_2(\mathcal{L}_A)$ , and hence the upper bound for expected error in Hendrickx et al. (2020) is tighter than the one in Shah et al. (2016). Although, it should be noted that the loss function in Hendrickx et al. (2020) is not directly comparable to a plain  $\ell_2$  loss, and we are just doing an approximate comparison.

In our paper, however, we provide a high probability bound for  $\|\hat{\theta} - \theta\|_2^2$  in the order of  $\frac{n_{\max}n}{L\lambda_2^2(\mathcal{L}_A)}$ . It's usually hard to make a fair comparison between a high probability bound and a bound for expected metrics, but in Hajek et al. (2014); Shah et al. (2016), they also provide a high probability bound in equation (8b) of Theorem 2. As we discussed in Section 2.2 and Section 5, the  $\ell_2$  bound is not the primary focus of our paper, and although our theoretical analysis is not optimized for  $\ell_2$  error, our bound is still tighter than the bound in Hajek et al. (2014); Shah et al. (2016) for moderately dense and regular graphs, and is only worse for fairly sparse and irregular graphs.

### A.2 PROOF IN SECTION 2

*Proof of Theorem 1.* We will use a gradient descent sequence defined recursively by  $\theta^{(0)} = \theta^*$  and, for t = 1, 2, ...,

$$\theta^{(t+1)} = \theta^{(t)} - \eta [\nabla \ell_{\rho}(\theta^{(t)}) + \rho \theta^{(t)}].$$

Our proof builds heavily on the ideas and techniques developed by Chen et al. (2019) and further extended by Chen et al. (2020), and contains two key steps. In the first step, we control  $\|\theta^{(T)} - \hat{\theta}_{\rho}\|$  for *T* large enough, by leveraging the convergence property of gradient descent for strong convex functions. In the second step, we control  $\|\theta^{(T)} - \theta^*\|$  through a leave-one-out argument. The proof can be sketched as follows:

- 1. Bound  $\|\theta^{(T)} \hat{\theta}_{\rho}\|_{\infty}$ , for large *T* using the linear convergence property of gradient descent for strongly-convex and smooth functions.
- 2. Bound  $\|\theta^{(T)} \theta^*\|_{\infty}$  for large T using the leave-one-out argument.
- 3. Finally,  $\|\hat{\theta}_{\rho} \theta^*\|_{\infty}$  is controlled by triangle inequality.

**Step 1.** Bound  $\|\theta^{(T)} - \hat{\theta}_{\rho}\|_{\infty}$ , for large *T*.

1. Linear convergence, orthogonality to  $1_n$ . We say that a function  $\ell$  is  $\alpha$ -strongly convex if  $\nabla^2 \ell(x) \succeq \alpha I_n$  and  $\beta$ -smooth if  $\|\nabla \ell(x) - \nabla \ell(y)\|_2 \le \beta \|x - y\|_2$  for all  $x, y \in \text{dom}(\ell)$ . By Lemma 10, we know that  $\ell_{\rho}(\cdot)$  is  $\rho$ -strongly convex and  $(\rho + n_{\text{max}})$ -smooth. By Theorem 3.10 in Bubeck (2015), we have

$$\|\theta^{(t)} - \hat{\theta}_{\rho}\|_{2} \le (1 - \frac{\rho}{\rho + n_{\max}})^{t} \|\theta^{(0)} - \hat{\theta}_{\rho}\|_{2}.$$
(9)

Besides, as we start with  $\theta^*$  that satisfies  $1_n^{\top} \theta^* = 0$ , it holds that  $1_n^{\top} \theta^{(t)} = 0$  for all  $t \ge 0$ . To see this, just notice that

$$\nabla \ell_{\rho}(\theta) = \rho \theta + \sum_{(i,j) \in E} [-\bar{y}_{ij} + \psi(\theta_i - \theta_j)](\boldsymbol{e}_i - \boldsymbol{e}_j)$$

and  $1_n^{\top}(\boldsymbol{e}_i - \boldsymbol{e}_j)$  for any i, j. Then by  $1_n^{\top} \theta^{(t)} = 0, \forall t \text{ and } (9)$ , we have  $1_n^{\top} \hat{\theta}_{\rho} = 0$ .

2. Control  $\|\theta^* - \hat{\theta}_{\rho}\|_2$ . By a Taylor expansion, we have that

$$\ell_{\rho}(\hat{\theta}_{\rho};y) = \ell_{\rho}(\theta^{*};y) + (\hat{\theta}_{\rho} - \theta^{*})^{\top} \nabla \ell_{\rho}(\theta^{*};y) + \frac{1}{2} (\hat{\theta}_{\rho} - \theta^{*})^{\top} \nabla^{2} \ell_{\rho}(\xi;y) (\hat{\theta}_{\rho} - \theta^{*}),$$

where  $\xi$  is a convex combination of  $\theta^*$  and  $\hat{\theta}_{\rho}$ . By Cauchy-Schwartz inequality,

$$|(\hat{\theta}_{\rho} - \theta^*)^{\top} \nabla \ell_{\rho}(\theta^*; y)| \le \|\nabla \ell_{\rho}(\theta^*; y)\|_2 \|\theta^* - \hat{\theta}_{\rho}\|_2.$$

The two inequalities above and the fact that  $\ell_{\rho}(\theta^*; y) \ge \ell_{\rho}(\hat{\theta}_{\rho}; y)$  yield that

$$\|\theta^* - \hat{\theta}_{\rho}\|_2 \le \frac{2\|\nabla \ell_{\rho}(\theta^*; y)\|_2}{\rho_{\min}(\nabla^2 \ell_{\rho}(\xi; y))}.$$

By Lemma 9,  $\|\nabla \ell_{\rho}(\theta^*; y)\|_2 \lesssim \sqrt{\frac{n_{\max}(n+r)}{L}}$ . This fact, together with  $\rho_{\min}(\nabla^2 \ell_{\rho}(\xi; y)) \ge \rho$  and  $\rho \asymp \frac{1}{\kappa} \sqrt{\frac{n_{\max}}{L}}$ , gives that  $\|\theta^* - \hat{\theta}_{\rho}\|_2 \le c\kappa\sqrt{n+r}$ , for some c > 0.

3. Bound  $\|\theta^{(T)} - \hat{\theta}_{\rho}\|_2$ . Take  $T = \lfloor \kappa^2 e^{3\kappa_E} n^6 \rfloor$  and remember that  $L \leq \kappa^2 e^{4\kappa_E} n^8$ . The previous two steps imply that

$$\|\theta^{(T)} - \hat{\theta}_{\rho}\|_{2} \le c(1 - \frac{\rho}{\rho + n_{\max}})^{T} \kappa \sqrt{n + r} \le c \exp\left(-\frac{T\rho}{\rho + n_{\max}}\right) \kappa \sqrt{n + r}$$

Let  $\tilde{f}_d = \frac{e^{2\kappa_E}}{\lambda_2(\mathcal{L}_A)} \frac{n_{\max}}{n_{\min}} \sqrt{\frac{n+r}{L}} + \frac{e^{\kappa_E}}{\lambda_2(\mathcal{L}_A)} \sqrt{\frac{n_{\max}(\log n+r)}{L}}$  and consider inequality  $e^{-g} \kappa \sqrt{n+r} \leq \tilde{f}_d$ . The solution is given by  $g \geq \log \kappa + \frac{1}{2} \log(n+r) - \log \tilde{f}_d$  and the inequality holds as long as  $g \geq \kappa + 6 \log n + 3 \log \kappa$  since  $L \leq \max\{1, \kappa\} e^{3\kappa_E} n^8$ . Take  $g = \kappa + 5 \log n + \log \kappa$ , then as long as

$$T\rho \ge 2n_{\max}ng$$

it holds that  $T\rho > \frac{1}{2}g(\rho + n_{\max})$ , then  $\|\theta^{(T)} - \hat{\theta}_{\rho}\|_2 \le c \exp(-g)\kappa\sqrt{n+r}$  is smaller than  $\tilde{C}_d \tilde{f}_d$  for some constant  $\tilde{C}_d$ . Since  $T = \lfloor \kappa^2 e^{3\kappa_E} n^6 \rfloor$  and  $\rho \ge \frac{c_\rho}{\kappa} \sqrt{\frac{n_{\max}}{\kappa^2 e^{4\kappa_E} n^8}}$ , we have

 $T\rho \ge c_{\rho}\kappa e^{\kappa_E} n^2 \sqrt{n_{\max}} \ge 2n_{\max} ng.$ 

In conclusion, we have

$$\|\theta^{(T)} - \hat{\theta}_{\rho}\|_{\infty} \le \|\theta^{(T)} - \hat{\theta}_{\rho}\|_{2} \le \tilde{C}_{d}\tilde{f}_{d}.$$

The arguments above also hold with  $\tilde{f}_a = \frac{e^{\kappa_E}}{\lambda_2(\mathcal{L}_A)} \sqrt{\frac{n_{\max}(n+r)}{L}}$ , i.e., we have  $\|\theta^{(T)} - \hat{\theta}_{\rho}\|_2 \leq \tilde{C}_a \tilde{f}_a$  for some constant  $\tilde{C}_a$ .

**Step 2.** Bound  $\|\theta^{(T)} - \theta^*\|_{\infty}$  by a leave-one-out argument.

Denote  $\psi(x) = \frac{1}{1+e^{-x}}$  and  $r = \log \kappa + \kappa_E$ , and define the leave-one-out negative log-likelihood as

$$\ell_n^{(m)}(\theta) = \sum_{1 \le i < j \le n: i, j \ne m} A_{ij} \left[ \bar{y}_{ij} \log \frac{1}{\psi(\theta_i - \theta_j)} + (1 - \bar{y}_{ij}) \log \frac{1}{1 - \psi(\theta_i - \theta_j)} \right] + \sum_{j \in [n] \setminus \{m\}} A_{mj} \left[ \psi\left(\theta_m^* - \theta_j^*\right) \log \frac{1}{\psi(\theta_m - \theta_j)} + \psi\left(\theta_j^* - \theta_m^*\right) \log \frac{1}{\psi(\theta_j - \theta_m)} \right],$$
(10)

so the leave-one-out gradient descent sequence is, for t = 0, 1, ...,

$$\theta^{(t+1,m)} = \theta^{(t,m)} - \eta \left( \nabla \ell_n^{(m)} \left( \theta^{(t,m)} \right) + \rho \theta^{(t,m)} \right).$$

We initialize both sequences by  $\theta^{(0)} = \theta^{(0,m)} = \theta^*$  and use step size  $\eta = \frac{1}{\rho + n_{\max}}$ . By assumption 2,  $\lambda_2(\mathcal{L}_{\mathbf{A}}) > 0$ , so we can let  $f_a = C_a \frac{e^{\kappa_E}}{\lambda_2(\mathcal{L}_A)} \left[ \sqrt{\frac{n_{\max}(n+r)}{L}} + \rho \kappa(\theta^*) \sqrt{n} \right]$ ,  $f_b = 10e^{\kappa_E} \frac{\sqrt{n_{\max}}}{n_{\min}} f_a$ ,  $f_c = C_c \frac{e^{\kappa_E}}{\lambda_2(\mathcal{L}_A)} \sqrt{\frac{n_{\max}(\log n+r)}{L}}$ ,  $f_d = f_b + f_c$  with sufficiently large constant  $C_c > 0$  and  $C_a \gg C_c$ . By assumption 1, we have  $f_c + f_d \le 0.1$ . We will show in Lemma 12, 13, 14, 15 that for all  $0 \le t \le T = \lfloor \kappa^2 e^{3\kappa_E} n^6 \rfloor$ 

$$\|\theta^{(t)} - \theta^*\|_2 \le f_a, \max_{m \in [n]} |\theta_m^{(t,m)} - \theta_m^*| \le f_b, \max_{m \in [n]} \|\theta^{(t,m)} - \theta^{(t)}\|_2 \le f_c, \|\theta^{(t)} - \theta^*\|_{\infty} \le f_d.$$
(11)

When t = 0, (11) holds since  $\theta^{(0)} = \theta^{(0,m)} = \theta^*$ . By Lemma 12, 13, 14, 15, and a union bound, we know that (11) holds for all  $0 \le t \le T = \lfloor \kappa^2 e^{3\kappa_E} n^6 \rfloor$  with probability at least  $1 - O(n^{-4})$ . Therefore, using the result in step 1, we have

$$\|\hat{\theta}_{\rho} - \theta^*\|_{\infty} \le \|\hat{\theta}_{\rho} - \theta^{(T)}\|_{\infty} + \|\theta^{(T)} - \theta^*\|_{\infty} \le 2f_d$$

As a byproduct, we have

$$\|\hat{\theta}_{\rho} - \theta^*\|_2 \le \|\hat{\theta}_{\rho} - \theta^{(T)}\|_2 + \|\theta^{(T)} - \theta^*\|_2 \le 2f_a$$

**Lemma 9.** With probability at least  $1 - O(\kappa^{-2}e^{-3\kappa_E}n^{-10})$  the gradient of the regularized log-likelihood satisfies

$$\|\nabla \ell_{\rho}(\theta^*)\|_2^2 \lesssim \frac{n_{\max}(n+r)}{L} + \rho \kappa(\theta^*) \sqrt{n}.$$

In particular, for  $\rho \approx \frac{1}{\kappa(\theta^*)} \sqrt{\frac{n_{\max}}{L}}$ , we have  $\|\nabla \ell_{\rho}(\theta^*)\|_2^2 \lesssim \frac{n_{\max}(n+r)}{L}$ .

Proof. Triangle inequality gives

$$\|\nabla \ell_{\rho}(\theta^{*})\|_{2} \leq \|\nabla \ell_{0}(\theta^{*})\|_{2} + \rho \|\theta^{*}\|_{2}$$

By definition of  $\kappa(\theta^*)$ , we have  $\|\theta^*\|_2 \leq \sqrt{n} \kappa(\theta^*)$ . For the first term, by Lemma 16 we have

$$\|\nabla \ell_0(\theta^*)\|_2^2 = \sum_{i=1}^n \left[ \sum_{j \in \mathcal{N}(i)} [\bar{y}_{ij} - \psi(\theta_i^* - \theta_j^*)] \right]^2 \le C_1 \frac{n_{\max}(n+r)}{L}.$$

**Lemma 10.** Let  $\kappa_E(x) = \max_{(i,j)\in E} |x_i - x_j|$ , then  $\forall \theta \in \mathbb{R}^n$ ,

$$\lambda_{\max}(\nabla^2 \ell_{\rho}(\theta; y)) \le \rho + \frac{1}{2} n_{\max},$$

$$\lambda_2(\nabla^2 \ell_{\rho}(\theta; y)) \ge \rho + \frac{1}{4e^{\kappa_E(\theta)}} \lambda_2(\mathcal{L}_A).$$
(12)

In particular, we have

$$\lambda_2(\nabla^2 \ell_{\rho}(\theta; y)) \ge \rho + \frac{1}{4e^{\kappa_E(\theta^*)}e^{2\|\theta - \theta^*\|_{\infty}}} \lambda_2(\mathcal{L}_A).$$

*Proof.* Use the fact that

$$\nabla^2 \ell_0(\theta; y) = \sum_{(i,j)\in E} \frac{e^{\theta_i} e^{\theta_j}}{(e^{\theta_i} + e^{\theta_j})^2} (\boldsymbol{e}_i - \boldsymbol{e}_j) (\boldsymbol{e}_i - \boldsymbol{e}_j)^\top,$$

and  $\forall (i,j) \in E$ ,  $\frac{1}{4 \exp(\kappa_E(\theta))} \leq \frac{e^{\theta_i} e^{\theta_j}}{(e^{\theta_i} + e^{\theta_j})^2} \leq \frac{1}{4}$ ,  $\kappa_E(x_1) \leq \kappa_E(x_2) + 2||x_1 - x_2||_{\infty}$ . In addition, the largest eigenvalue of graph Laplacian satisfies (Corollary 3.9.2 in Brouwer and Haemers (2012))

$$\lambda_{\max}(\mathcal{L}_A) \le \max_{(i,j)\in E} (n_i + n_j) \le 2n_{\max}.$$
(13)

Lemma 11. Provided that (11) holds, then

$$\max_{m \in [n]} \|\theta^{(t+1,m)} - \theta^*\|_{\infty} \le f_c + f_d,$$

$$\max_{m \in [n]} \|\theta^{(t+1,m)} - \theta^*\|_2 \le f_c + f_a.$$
(14)

Proof. By triangle inequality, we have

$$\max_{m \in [n]} \|\theta^{(t,m)} - \theta^*\|_{\infty} \le \max_{m \in [n]} \|\theta^{(t,m)} - \theta^{(t)}\|_{\infty} + \|\theta^{(t)} - \theta^*\|_{\infty} \le f_c + f_d$$
$$\max_{m \in [n]} \|\theta^{(t,m)} - \theta^*\|_2 \le \max_{m \in [n]} \|\theta^{(t,m)} - \theta^{(t)}\|_2 + \|\theta^{(t)} - \theta^*\|_2 \le f_c + f_a.$$

**Lemma 12.** Suppose (11) holds, and the step size satisfies  $0 < \eta \leq \frac{1}{\rho + n_{\max}}$ . If

$$f_d \le 0.1 \text{ and } f_a \ge C_a \frac{e^{\kappa_E(\theta^*)}}{\lambda_2(\mathcal{L}_A)} \left[ \sqrt{\frac{n_{\max}(n+r)}{L}} + \rho \kappa(\theta^*) \sqrt{n} \right],$$

for some large constant  $C_a$ , then with probability at least  $1 - O(\kappa^{-2}e^{-3\kappa_E}n^{-10})$  we have

$$\|\theta^{(t+1)} - \theta^*\|_2 \le f_a$$

Proof. By the form of the gradient descent, we have that

$$\theta^{(t+1)} - \theta^* = \theta^{(t)} - \eta \nabla \ell_{\rho}(\theta^{(t)}) - \theta^*$$
  
=  $\theta^{(t)} - \eta \nabla \ell_{\rho}(\theta^{(t)}) - [\theta^* - \eta \nabla \ell_{\rho}(\theta^*)] - \eta \nabla \ell_{\rho}(\theta^*)$   
=  $\left[I_n - \eta \int_0^1 \nabla^2 \ell_{\rho}(\theta(\tau)) \mathrm{d}\tau\right] (\theta^{(t)} - \theta^*) - \eta \nabla \ell_{\rho}(\theta^*),$ 

where  $\theta(\tau) = \theta^* + \tau(\theta^{(t)} - \theta^*)$ . Letting  $H = \int_0^1 \nabla^2 \ell_{\rho}(\theta(\tau)) d\tau$ , by the triangle inequality,

$$\|\theta^{(t+1)} - \theta^*\|_2 \le \|(I_n - \eta H)(\theta^{(t)} - \theta^*)\|_2 + \eta \|\nabla \ell_\rho(\theta^*)\|_2.$$
(15)

Setting  $\kappa_E(x) = \max_{(i,j)\in E} |x_i - x_j|$ , then, for sufficiently small  $\epsilon$ , we have that

$$\kappa_E(\theta(\tau)) \le \kappa_E(\theta^*) + 2\|\theta^{(t)} - \theta^*\|_{\infty} \le \kappa_E(\theta^*) + \epsilon.$$
(16)

as long as

$$2f_d \le \epsilon. \tag{17}$$

Then, by Lemma 10 and setting  $\epsilon = 0.2$ , for any  $\tau \in [0, 1]$ ,

$$\rho + \frac{\lambda_2(\mathcal{L}_A)}{10e^{\kappa_E(\theta^*)}} \le \rho + \frac{\lambda_2(\mathcal{L}_A)}{8e^{\kappa_E(\theta^*)}e^{\epsilon}} \le \lambda_2(\nabla^2 \ell_\rho(\theta(\tau))) \le \lambda_{\max}(\nabla^2 \ell_\rho(\theta(\tau))) \le \rho + \frac{1}{2}n_{\max}.$$
(18)

Since  $\mathbf{1}_n^{\top}(\boldsymbol{\theta}^{(t)} - \boldsymbol{\theta}^*) = 0$ , we obtain that

$$\|(I_n - \eta H)(\theta^{(t)} - \theta^*)\|_2 \le \max\{|1 - \eta \lambda_2(H)|, |1 - \eta \lambda_{\max}(H)|\} \|\theta^{(t)} - \theta^*\|_2.$$
(19)

By (18) and the fact that  $\eta \leq \frac{1}{\rho + n_{\max}}$ , we get

$$\|(I_n - \eta H)(\theta^{(t)} - \theta^*)\|_2 \le (1 - \frac{\eta \lambda_2(\mathcal{L}_A)}{10e^{\kappa_E(\theta^*)}})\|\theta^{(t)} - \theta^*\|_2.$$
<sup>(20)</sup>

By Lemma 9 and the induction hypothesis, we have

$$\|\theta^{(t+1)} - \theta^*\|_2 \le (1 - \frac{\eta\lambda_2(\mathcal{L}_A)}{10e^{\kappa_E(\theta^*)}})f_a + C\eta \left[\sqrt{\frac{n_{\max}(n+r)}{L}} + \rho\kappa(\theta^*)\sqrt{n}\right] \le f_a$$
(21)

as long as

$$f_a \ge C_a \frac{e^{\kappa_E(\theta^*)}}{\lambda_2(\mathcal{L}_A)} \left[ \sqrt{\frac{n_{\max}(n+r)}{L}} + \rho \kappa(\theta^*) \sqrt{n} \right]$$
(22)

for some large constant  $C_a$ .

Lemma 13. Suppose (11) holds and assume that

$$\begin{aligned} I. \ f_a &= C_a \frac{e^{\kappa_E(\theta^*)}}{\lambda_2(\mathcal{L}_A)} \left[ \sqrt{\frac{n_{\max}(n+r)}{L}} + \rho \kappa(\theta^*) \sqrt{n} \right], \ f_c &= C_c \frac{e^{\kappa_E(\theta^*)}}{\lambda_2(\mathcal{L}_A)} \sqrt{\frac{n_{\max}(\log n+r)}{L}} \ \text{with} \ C_a \gg C_c. \end{aligned}$$

$$\begin{aligned} 2. \ \frac{n_{\min}}{10e^{\kappa_E(\theta^*)}} f_b &\geq \frac{3\sqrt{n_{\max}}}{4} f_a. \end{aligned}$$

$$\begin{aligned} 3. \ f_c &= f_d \leq 0.1. \end{aligned}$$

then as long as the step size satisfies  $0 < \eta \leq \frac{1}{\rho + n_{\max}}$ , with probability at least  $1 - O(\kappa^{-2}e^{-3\kappa_E}n^{-10})$  we have

$$\max_{m \in [n]} \left| \theta_m^{(t+1,m)} - \theta_m^* \right| \le f_b.$$

*Proof.* Recall that the gradient descent step for leave-one-out estimator  $\theta^{(m)}$  is defined as

$$\theta^{(t+1,m)} = \theta^{(t,m)} - \eta \left( \nabla \ell_n^{(m)} \left( \theta^{(t,m)} \right) + \rho \theta^{(t,m)} \right),$$

where

$$\ell_n^{(m)}(\theta) = \sum_{1 \le i < j \le n: i, j \ne m} A_{ij} \left[ \bar{y}_{ij} \log \frac{1}{\psi\left(\theta_i - \theta_j\right)} + (1 - \bar{y}_{ij}) \log \frac{1}{1 - \psi\left(\theta_i - \theta_j\right)} \right] \\ + \sum_{j \in [n] \setminus \{m\}} A_{mj} \left[ \psi\left(\theta_m^* - \theta_j^*\right) \log \frac{1}{\psi\left(\theta_m - \theta_j\right)} + \psi\left(\theta_j^* - \theta_m^*\right) \log \frac{1}{\psi\left(\theta_j - \theta_m\right)} \right] \right]$$

Direct calculations give

$$\begin{split} [\nabla \ell_n^{(m)}(\theta)]_m &= \sum_{j \in [n] \setminus \{m\}} A_{mj} \left[ \psi(\theta_m^* - \theta_j^*)(\psi(\theta_m^* - \theta_j^*) - 1) + (1 - \psi(\theta_m^* - \theta_j^*))\psi(\theta_m - \theta_j) \right] \\ &= \sum_{j \in [n] \setminus \{m\}} A_{mj} \left[ -\psi(\theta_m^* - \theta_j^*) + \psi(\theta_m - \theta_j) \right]. \end{split}$$

Thus, we have

$$\theta_m^{(t+1,m)} - \theta_m^* = \left(1 - \eta \rho - \eta \sum_{j \in [n] \setminus \{m\}} A_{mj} \psi'(\xi_j)\right) (\theta_m^{(t,m)} - \theta_m^*) - \rho \eta \theta_m^* + \eta \sum_{j \in [n] \setminus \{m\}} A_{mj} \psi'(\xi_j) (\theta_j^{(t,m)} - \theta_j^*),$$

where  $\xi_j$  is a scalar between  $\theta_m^* - \theta_j^*$  and  $\theta_m^{(t,m)} - \theta_j^{(t,m)}$ . Notice that  $\psi'(x) = \frac{e^x}{(1+e^x)^2} \leq \frac{1}{4}$  for any  $c \in \mathbb{R}$ , thus by Cauchy-Schwartz inequality we have

$$\left|\sum_{j\in[n]\setminus\{m\}} A_{mj}\psi'(\xi_j)(\theta_j^{(t,m)} - \theta_j^*)\right| \le \frac{1}{4}\sqrt{n_{\max}} \|\theta^{(t,m)} - \theta^*\|_2.$$
(23)

Also, since  $\eta \leq \frac{1}{\rho + n_{\max}}$ ,

$$1 - \eta \rho - \eta \sum_{j \in [n] \setminus \{m\}} A_{mj} \psi'(\xi_j) \ge 1 - \eta \rho - \eta \frac{n_{\max}}{4} \ge 0$$

Therefore,

$$0 \le 1 - \eta \rho - \eta \sum_{j \in [n] \setminus \{m\}} A_{mj} \psi'(\xi_j) \le 1 - \eta n_{\min} \min_{j \in \mathcal{N}(m)} \psi'(\xi_j)$$

Since  $\xi_j$  is a scalar between  $\theta_m^* - \theta_j^*$  and  $\theta_m^{(t,m)} - \theta_j^{(t,m)}$ , we have

$$\max_{j \in \mathcal{N}(m)} |\xi_j| \le \max_{j \in \mathcal{N}(m)} |\theta_m^* - \theta_j^*| + \max_{j \in \mathcal{N}(m)} |\theta_m^* - \theta_j^* - (\theta_m^{(t,m)} - \theta_j^{(t,m)})|$$
$$\le \kappa_E(\theta^*) + 2 \|\theta^{(t,m)} - \theta^*\|_{\infty} \le \kappa_E(\theta^*) + \epsilon$$

as long as

$$\|\theta^{(t,m)} - \theta^*\|_{\infty} \le f_c + f_d \le \epsilon/2.$$
(24)

Let  $\epsilon = 0.2$ , then  $e^{\epsilon} \leq 5/4$  and

$$\psi'(\xi_j) = \frac{e^{\xi_j}}{(1+e^{\xi_j})^2} = \frac{e^{-|\xi_j|}}{(1+e^{-|\xi_j|})^2} \ge \frac{e^{-|\xi_j|}}{4} \ge \frac{1}{4e^{\epsilon+\kappa_E(\theta^*)}} \ge \frac{1}{5e^{\kappa_E(\theta^*)}}.$$

By triangle inequality we get

$$\begin{aligned} |\theta_{m}^{(t+1,m)} - \theta_{m}^{*}| &\leq \left(1 - \frac{\eta n_{\min}}{10e^{\kappa_{E}(\theta^{*})}}\right) |\theta_{m}^{(t,m)} - \theta_{m}^{*}| + \rho \eta \|\theta^{*}\|_{\infty} + \frac{\eta \sqrt{n_{\max}}}{4} \|\theta^{(t,m)} - \theta^{*}\|_{2} \\ &\leq f_{b} - \frac{\eta n_{\min}}{10e^{\kappa_{E}(\theta^{*})}} f_{b} + \eta \rho \kappa(\theta^{*}) + \eta \frac{\sqrt{n_{\max}}}{4} (f_{a} + f_{c}) \leq f_{b} \end{aligned}$$
(25)

as long as

$$\frac{n_{\min}}{10e^{\kappa_E(\theta^*)}}f_b \ge \rho\kappa(\theta^*) + \frac{\sqrt{n_{\max}}}{4}(f_a + f_c).$$

By assumption,  $f_a = C_a \frac{e^{\kappa_E(\theta^*)}}{\lambda_2(\mathcal{L}_A)} \left[ \sqrt{\frac{n_{\max}(n+r)}{L}} + \rho \kappa(\theta^*) \sqrt{n} \right], f_c = C_c \frac{e^{\kappa_E(\theta^*)}}{\lambda_2(\mathcal{L}_A)} \sqrt{\frac{n_{\max}(\log n+r)}{L}} \text{ with } C_a \gg \max\{C_c, 1\},$  so

$$f_a \gg f_c$$
, and  $\frac{\sqrt{n_{\max}}}{4} f_a \gg \frac{n_{\max}}{\lambda_2(\mathcal{L}_A)} \left[ \sqrt{\frac{n+r}{L}} + \sqrt{\frac{n}{n_{\max}}} \rho \kappa(\theta^*) \right] \ge \rho \kappa(\theta^*).$ 

Therefore, a sufficient condition for  $|\theta_m^{(t+1,m)} - \theta_m^*| \le f_b$  is

$$\frac{n_{\min}}{10e^{\kappa_E(\theta^*)}}f_b \ge \frac{3\sqrt{n_{\max}}}{4}f_a,$$

which is satisfied by our assumption.

**Lemma 14.** Suppose (11) holds with  $f_c = C_c \frac{e^{\kappa_E(\theta^*)}}{\lambda_2(\mathcal{L}_A)} \sqrt{\frac{n_{\max}(\log n+r)}{L}}$  for some sufficiently large constant  $C_c$ ,  $f_d = f_b + f_c$ , then as long as the step size satisfies  $0 < \eta \leq \frac{1}{\rho + n_{\max}}$ , with probability at least  $1 - O(\kappa^{-2}e^{-3\kappa_E}n^{-10})$  we have

$$\max_{m \in [n]} \|\theta^{(t+1,m)} - \theta^{(t)}\|_2 \le f_c.$$

Proof. By the update rules, we have

$$\begin{aligned} \theta^{(t+1)} - \theta^{(t+1,m)} &= \theta^{(t)} - \eta \nabla \ell_{\rho}(\theta^{(t)}) - \left[\theta^{(t,m)} - \eta \nabla \ell_{\rho}^{(m)}(\theta^{(t,m)})\right] \\ &= \theta^{(t)} - \eta \nabla \ell_{\rho}(\theta^{(t)}) - \left[\theta^{(t,m)} - \eta \nabla \ell_{\rho}(\theta^{(t,m)})\right] \\ &- \eta \left[\nabla \ell_{\rho}(\theta^{(t,m)}) - \nabla \ell_{\rho}^{(m)}(\theta^{(t,m)})\right] \\ &= v_{1} - v_{2}, \end{aligned}$$

where

$$v_1 = \left[I_n - \eta \int_0^1 \nabla^2 \ell_\rho(\theta(\tau)) \mathrm{d}\tau\right] (\theta^{(t)} - \theta^{(t,m)}), \quad v_2 = \eta \left[\nabla \ell_\rho(\theta^{(t,m)}) - \nabla \ell_\rho^{(m)}(\theta^{(t,m)})\right]$$

Now following the same arguments towards (20), as long as  $\eta \leq \frac{1}{\rho + n_{\max}}$ , we can get

$$\|v_1\|_2 \le (1 - \frac{\eta \lambda_2(\mathcal{L}_A)}{10e^{\kappa_E(\theta^*)}}) \|\theta^{(t)} - \theta^{(t,m)}\|_2.$$

For  $v_2$ , we know that

$$\frac{1}{\eta}v_{2} = \sum_{i \in [n] \setminus \{m\}} \left\{ A_{mi} \left[ \psi(\theta_{i}^{(t,m)} - \theta_{m}^{(t,m)}) - \bar{y}_{im} \right] - A_{mi} \left[ \psi(\theta_{i}^{(t,m)} - \theta_{m}^{(t,m)}) - \psi(\theta_{i}^{*} - \theta_{m}^{*}) \right] \right\} (\boldsymbol{e}_{i} - \boldsymbol{e}_{m}) \\
= \sum_{i \in [n] \setminus \{m\}} A_{mi} \left[ \psi(\theta_{i}^{*} - \theta_{m}^{*}) - \bar{y}_{im} \right] (\boldsymbol{e}_{i} - \boldsymbol{e}_{m}).$$

By the form of the derivatives and Lemma 16, we know that with probability at least  $1 - O(n^{\kappa^{-2}e^{-3\kappa_E}n^{-10}})$ ,

$$\|\frac{1}{\eta}v_{2}\|_{2}^{2} = \left[\sum_{i\in[n]\setminus\{m\}} A_{im}\left(\bar{y}_{im} - \psi\left(\theta_{i}^{*} - \theta_{m}^{*}\right)\right)\right]^{2} + \sum_{i\in[n]\setminus\{m\}} A_{im}\left(\bar{y}_{im} - \psi\left(\theta_{i}^{*} - \theta_{m}^{*}\right)\right)^{2} \\ \lesssim \frac{n_{\max}(\log n + r)}{L} + \frac{\log n + n_{\max} + r}{L} \lesssim \frac{n_{\max}(\log n + r)}{L}.$$
(26)

Therefore, we have

 $\|\theta^{(t+1)} - \theta^{(t+1,m)}\|_2 \le \|v_1\|_2 + \|v_2\|_2$ 

$$\leq (1 - \frac{\eta \lambda_2(\mathcal{L}_A)}{10e^{\kappa_E(\theta^*)}}) \|\theta^{(t)} - \theta^{(t,m)}\|_2 + C\eta \sqrt{\frac{n_{\max}(\log n + r)}{L}}$$

$$\leq (1 - \frac{\eta \lambda_2(\mathcal{L}_A)}{10e^{\kappa_E(\theta^*)}}) f_c + C\eta \sqrt{\frac{n_{\max}(\log n + r)}{L}} \leq f_c,$$
(27)

where the last inequality is due to the fact that  $C_c$  is a sufficiently large constant by our assumption and

$$\frac{\eta \lambda_2(\mathcal{L}_A)}{30e^{\kappa_E(\theta^*)}} f_c \ge C\eta \sqrt{\frac{n_{\max}(\log n+r)}{L}} \Leftarrow f_c = C_c \frac{e^{\kappa_E(\theta^*)}}{\lambda_2(\mathcal{L}_A)} \sqrt{\frac{n_{\max}(\log n+r)}{L}}.$$
(28)

**Lemma 15.** Suppose (11) holds and  $f_d \ge f_b + f_c$ , then with probability at least  $1 - O(\kappa^{-2}e^{-3\kappa_E}n^{-10})$  we have  $\|\theta^{(t+1)} - \theta^*\|_{\infty} \le f_d.$ 

*Proof.* By Lemma 13 and Lemma 14 we have

$$\begin{aligned} |\theta_m^{(t+1)} - \theta_m^*| &\leq |\theta_m^{(t+1)} - \theta_m^{(t+1,m)}| + |\theta_m^{(t+1,m)} - \theta_m^*| \\ &\leq \|\theta^{(t+1)} - \theta^{(t+1,m)}\|_2 + |\theta_m^{(t+1,m)} - \theta_m^*| \leq f_c + f_b \leq f_d, \end{aligned}$$

since  $f_d \ge f_b + f_c$  by our assumption.

**Lemma 16.** With probability at least  $1 - O(\kappa^{-2}e^{-3\kappa_E}n^{-10})$  it holds that

$$\max_{i \in [n]} \left[ \sum_{j \in \mathcal{N}(i)} [\bar{y}_{ij} - \psi(\theta_i^* - \theta_j^*)] \right]^2 \leq C \frac{(\log n + r) \cdot n_{\max}}{L},$$

$$\sum_{i=1}^n \left[ \sum_{j \in \mathcal{N}(i)} [\bar{y}_{ij} - \psi(\theta_i^* - \theta_j^*)] \right]^2 \leq C \frac{(n + r) \cdot n_{\max}}{L}.$$

$$\max_{i \in [n]} \sum_{j \in \mathcal{N}(i)} [\bar{y}_{ij} - \psi(\theta_i^* - \theta_j^*)]^2 \leq C \frac{\log n + n_{\max} + r}{L},$$
(29)

where  $r = \log \kappa + \kappa_E$ .

Proof. To prove the first inequality, notice that by Hoeffding's inequality we have

$$\mathbb{P}\left(\sum_{j$$

where  $r = \log \kappa + \kappa_E$ . By union bound we know that on an event B with probability at least  $1 - \kappa^{-2} e^{-3\kappa_E} n^{-10}$  we have  $\forall i \in [n], \left[\sum_{j < i} A_{ij} [\bar{y}_{ij} - \psi(\theta_i^* - \theta_j^*)]\right]^2 < \frac{8n_{\max}(\log n + r)}{L}$ .

Next we prove the second inequality. Consider the unit ball  $S = \{v \in \mathbb{R}^n : \sum_{i \in [n]} v_i^2 = 1\}$  in  $\mathbb{R}^n$ . By Lemma 5.2 of Vershynin (2011), we can pick a subset  $U \subset S$  so that  $\log |\mathcal{U}| \le cn$  and for any  $v \in S$ , there exists a vector  $u \in \mathcal{U}$  such that  $||u - v||_2 \le \frac{1}{2}$ . For a given  $v \in S$ , pick  $u \in \mathcal{U}$  such that  $||u - v||_2 \le \frac{1}{2}$  and we have

$$\sum_{i=1}^{n} v_i \left[ \sum_{j \in \mathcal{N}(i)} [\bar{y}_{ij} - \psi(\theta_i^* - \theta_j^*)] \right] = \sum_{i=1}^{n} u_i \left[ \sum_{j \in \mathcal{N}(i)} [\bar{y}_{ij} - \psi(\theta_i^* - \theta_j^*)] \right] + \sum_{i=1}^{n} (v_i - u_i) \left[ \sum_{j \in \mathcal{N}(i)} [\bar{y}_{ij} - \psi(\theta_i^* - \theta_j^*)] \right] \\ \leq \sum_{i=1}^{n} u_i \left[ \sum_{j \in \mathcal{N}(i)} [\bar{y}_{ij} - \psi(\theta_i^* - \theta_j^*)] \right] + \frac{1}{2} \sqrt{\sum_{i=1}^{n} \left[ \sum_{j \in \mathcal{N}(i)} [\bar{y}_{ij} - \psi(\theta_i^* - \theta_j^*)] \right]^2}.$$

Taking maximum over v and the left hand side can achieve  $\sqrt{\sum_{i=1}^{n} \left[\sum_{j \in \mathcal{N}(i)} [\bar{y}_{ij} - \psi(\theta_i^* - \theta_j^*)]\right]^2}$ , thus we have

$$\sqrt{\sum_{i=1}^{n} \left[\sum_{j \in \mathcal{N}(i)} [\bar{y}_{ij} - \psi(\theta_i^* - \theta_j^*)]\right]^{2^{1}}} \leq 2 \max_{u \in \mathcal{U}} \sum_{i=1}^{n} u_i \left[\sum_{j \in \mathcal{N}(i)} [\bar{y}_{ij} - \psi(\theta_i^* - \theta_j^*)]\right]$$
$$= 2 \max_{u \in \mathcal{U}} \sum_{i < j} A_{ij} (u_i - u_j) \left[\bar{y}_{ij} - \psi(\theta_i^* - \theta_j^*)\right].$$

To apply Hoeffding's inequality and union bound, we should account for  $|\mathcal{U}| \leq e^{cn}$ , so we can get that with probability at least  $1 - \kappa^{-2} e^{-3\kappa_E} n^{-10}$  it holds that

$$\sum_{i=1}^{n} \left[ \sum_{j \in \mathcal{N}(i)} [\bar{y}_{ij} - \psi(\theta_i^* - \theta_j^*)] \right]^2 \le C_1 \frac{1}{L} \left[ (\log n + n + r) \sum_{i < j} A_{ij} (u_i - u_j)^2 \right]$$
$$\le C_1 \frac{(\log n + n + r) \lambda_{\max}(\mathcal{L}_A)}{L},$$

where  $r = \log \kappa + \kappa_E$ . Since  $\lambda_{\max}(\mathcal{L}_A) \leq 2n_{\max}$ , the second inequality is proved.

Next we prove the third inequality. For each  $i \in [n]$ , let  $\mathcal{V}_i := \{v \in \mathbb{R}^{n-1} : \sum_{j \neq i} A_{ij}v_j^2 \leq 1\}$ . By Lemma 5.2 of Vershynin (2011), we can pick a subset  $\mathcal{U}_i \subset \mathcal{V}_i$  so that  $\log |\mathcal{U}_i| \leq 2 \sum_{j \neq i} A_{ij}$  and for any  $v \in \mathcal{V}_i$ , there exists a vector  $u \in \mathcal{U}_i$  such that  $||u - v||_2 \leq \frac{1}{2}$ . For a given  $v \in \mathcal{V}_i$ , pick  $u \in \mathcal{U}_i$  such that  $||u - v||_2 \leq \frac{1}{2}$  and we have

$$\sum_{j \in \mathcal{N}(i)} v_{ij} [\bar{y}_{ij} - \psi(\theta_i^* - \theta_j^*)] = \sum_{j \in \mathcal{N}(i)} u_{ij} [\bar{y}_{ij} - \psi(\theta_i^* - \theta_j^*)] + \sum_{j \in \mathcal{N}(i)} (v_{ij} - u_{ij}) [\bar{y}_{ij} - \psi(\theta_i^* - \theta_j^*)] \\ \leq \sum_{j \in \mathcal{N}(i)} u_{ij} [\bar{y}_{ij} - \psi(\theta_i^* - \theta_j^*)] + \frac{1}{2} \sqrt{\sum_{j \in \mathcal{N}(i)} [\bar{y}_{ij} - \psi(\theta_i^* - \theta_j^*)]^2}$$

Taking maximum over v and the left hand side can achieve  $\sqrt{\sum_{j \in \mathcal{N}(i)} [\bar{y}_{ij} - \psi(\theta_i^* - \theta_j^*)]^2}$ , thus we have

$$\sqrt{\sum_{j \in \mathcal{N}(i)} [\bar{y}_{ij} - \psi(\theta_i^* - \theta_j^*)]^2} \le 2 \max_{u \in \mathcal{U}_i} \sum_{j \in \mathcal{N}(i)} u_{ij} [\bar{y}_{ij} - \psi(\theta_i^* - \theta_j^*)].$$

Therefore,

$$\sqrt{\max_{i\in[n]}\sum_{j\in\mathcal{N}(i)}[\bar{y}_{ij}-\psi(\theta_i^*-\theta_j^*)]^2} \le 2\max_{i\in[n]}\max_{u\in\mathcal{U}_i}\sum_{j\in\mathcal{N}(i)}u_{ij}[\bar{y}_{ij}-\psi(\theta_i^*-\theta_j^*)].$$

Now a straightforward application of Hoeffding's inequality and union bound gives

$$\max_{i \in [n]} \sum_{j \in \mathcal{N}(i)} [\bar{y}_{ij} - \psi(\theta_i^* - \theta_j^*)]^2 \le C \frac{1}{L} \left[ \log n + n_{\max} + \kappa_E + \log \kappa \right]$$

with probability at least  $1 - O(\kappa^{-2}e^{-3\kappa_E}n^{-10})$ .

**Corollary 2** (Erdös-Rényi graph). Suppose that the comparison graph comes from an Erdös-Rényi graph ER(n,p). Assume that  $\mathbf{1}_n^{\top} \boldsymbol{\theta}^* = 0$ ,  $\kappa \leq n$ ,  $\kappa_E \leq \log n$ ,  $L \leq n^8 e^{4\kappa_E} \max\{1,\kappa\}$ ,  $np > C_1 \log n$ , and  $L \geq C_2 \max\{1,\kappa\} e^{4\kappa_E} n/\log^2 n$  for some sufficiently large constants  $C_1, C_2 > 0$ . Set  $\rho = c_{\rho}/\kappa \sqrt{n_{max}/L}$ . Then  $\mathbf{1}_n^{\top} \hat{\boldsymbol{\theta}}_{\rho} = 0$ , and with probability at least  $1 - O(n^{-4})$ , it holds that

$$\begin{aligned} \|\hat{\boldsymbol{\theta}}_{\rho} - \boldsymbol{\theta}^{*}\|_{\infty} \lesssim e^{2\kappa_{E}} \sqrt{\frac{1}{np^{2}L}} + e^{\kappa_{E}} \sqrt{\frac{\log n}{npL}}, \\ \|\hat{\boldsymbol{\theta}}_{\rho} - \boldsymbol{\theta}^{*}\|_{2} \lesssim e^{\kappa_{E}} \sqrt{\frac{1}{pL}}. \end{aligned}$$
(30)

*Proof of Corollary* 2. For an ER(n,p) graph  $\mathcal{G}$  with  $p \ge c \frac{\log n}{n}$  for some larege c > 0, it holds with probability at least  $1 - O(n^{-10})$  that  $\mathcal{G}$  is connected, and

$$\frac{1}{2}np \le n_{\min} \le n_{\max} \le 2np,$$

and

$$\lambda_2\left(\mathcal{L}_A\right) = \min_{u \neq 0: \mathbf{1}_n^\top u = 0} \frac{u^\top \mathcal{L}_A u}{\|u\|^2} \ge \frac{np}{2}.$$

The proof can be seen in either Chen et al. (2019) or Chen et al. (2020). Thus, by a union bound, we can replace the corresponding quantities in upper bounds in Theorem 1 and get the high probability bounds in Corollary 2.

**Proposition 3** (Path graph). Suppose the comparison graph is a path graph ([n], E) with  $E = \{(i, i + 1)\}_{i \in [n-1]}$  and for each *i*, item *i* and item i + 1 are compared  $L_{i,i+1}$  times such that  $\min_i L_{i,i+1} > ce^{2\kappa_E} n \log n$  for some universal constant *c*, then with probability at least  $1 - n^{-4}$ , the vanilla MLE  $\hat{\theta}_0$  satisfies

$$\|\hat{\theta}_0 - \theta^*\|_{\infty} \lesssim \sqrt{\sum_{i=1}^{n-1} \frac{\exp(2|\theta_i^* - \theta_{i+1}^*|) \log n}{L_{i,i+1}}}.$$
(31)

In particular, when  $L_{i,i+1} = L$  for all  $i \in [n-1]$ , we have

$$\|\hat{\boldsymbol{\theta}}_0 - \boldsymbol{\theta}^*\|_{\infty} \lesssim e^{\kappa_E} \sqrt{\frac{n\log n}{L}}, \|\hat{\boldsymbol{\theta}}_0 - \boldsymbol{\theta}^*\|_2 \lesssim e^{\kappa_E} n \sqrt{\frac{\log n}{L}}$$
(32)

Proof of Proposition 3. Consider a path graph with edge set  $E = \{(i, i+1) : i \in [n-1]\}$ . Let  $M_{ij}$  be the number of wins of item *i* against item *j*. For the ease of notations, in this proof we use  $\hat{\theta}$  to denote the vanilla MLE  $\hat{\theta}_0$ . We know that

$$\nabla \ell \left( \theta \right)_{i} = \sum_{j \in \mathcal{N}(i)} \left( \frac{M_{ij}}{M_{ij} + M_{ji}} - \frac{\exp(\theta_{i} - \theta_{j})}{1 + \exp(\theta_{i} - \theta_{j})} \right)$$

Thus the vanilla MLE solving  $\nabla \ell(\theta) = 0$  is given by

$$\hat{\theta}_{i+1} - \hat{\theta}_i = \log M_{i+1,i} - \log M_{i,i+1} := \log R_{i+1,i},$$

where  $M_{ij} := \#\{i \text{ beats } j\}$  and  $R_{ij} := \frac{M_{ij}}{M_{ji}}$ .

Let  $\hat{\theta}_1 = 0$  and we can get

$$\hat{\theta}_1 = 0, \ \hat{\theta}_{i+1} = \sum_{j=1}^i (\log R_{j+1,j} - \log r_{j+1,j}), \ i = 1, \cdots, n-1,$$

where  $\log R_{j+1,j} := \log M_{j+1,j} - \log M_{j,j+1}$ ,  $\log r_{j+1,j} = \theta_{j+1}^* - \theta_j^*$ . Shifting  $\theta^*$  to make  $\theta_1^* = 0$  and we have

$$|\hat{\theta}_{i+1} - \theta_{i+1}^*| = \left|\sum_{j=1}^{i} (\log R_{j+1,j} - \log r_{j+1,j})\right|$$
(33)

Let  $F_{ij} := \frac{M_{ij}}{L_{ij}}$  with  $L_{ij} = M_{ij} + M_{ji}$  and we have

$$\log R_{ij} - \log r_{ij} = \log \frac{1 - F_{ji}}{F_{ji}} - \log \frac{1 - p_{ji}}{p_{ji}}.$$

Now using the Talyor expansion of  $f(x) = \log(\frac{1}{x} - 1)$  at  $p_{ji}$ , we can get

$$\log R_{ij} - \log r_{ij} = -v_{ij}(F_{ij} - p_{ij}) + \frac{1}{2} \frac{1 - 2z_{ji}}{z_{ji}^2 (1 - z_{ji})^2} (F_{ij} - p_{ij})^2,$$

where  $v_{ij} := [p_{ij}(1-p_{ij})]^{-1} = 2 + r_{ij} + r_{ji} = v_{ji} \le 4 \exp(|\theta_i^* - \theta_j^*|)$ , and  $z_{ji}$  is a number between  $p_{ji}$  and  $F_{ji}$ . We know that  $v_{ij}(F_{ij} - p_{ij})$  is a subgaussian- $\frac{v_{ij}^2}{4L_{ij}}$  variable. In particular, for the path graph, by a standard sub-Gaussian tail bound on the first term, we can show that with probability at least  $1 - n^{-9}$ , it holds for  $i = 1, \dots, n-1$  simultaneously and some constant C > 0 that

$$\sum_{j=1}^{i} v_{j,j+1}(F_{j,j+1} - p_{j,j+1})| \le C \sqrt{\sum_{j} \frac{v_{j,j+1}^2 \log n}{L_{j,j+1}}}$$

Using Chernoff's method we can show a slightly sharper bound that if  $\min_j L_{ij} > 25e^{2\kappa_E} \log n$  then with probability at least  $1 - n^{-9}$ ,

$$\max_{j} |F_{ij} - p_{ij}| \le C \sqrt{\frac{\log n}{L_{ij} v_{ij}}}.$$

Since  $e^{\kappa_E} = \max_{(i,j)\in E} \frac{p_{ji}}{p_{ij}} \ge \frac{1}{\frac{1}{p_{ij}p_{ji}}p_{ij}^2} = \frac{1}{v_{ij}p_{ij}^2}$ , the last inequality and the condition on  $L_{ij}$  imply that  $|F_{ij} - p_{ij}| \le \min\{p_{ij}, p_{ji}\}/5$  simultaneously, and consequently  $z_{ji} \in [0.8p_{ji}, 1.2p_{ji}]$ . Therefore, the second term can be bounded as

$$\frac{1}{2} \frac{1 - 2z_{ji}}{z_{ji}^2 (1 - z_{ji})^2} (F_{ij} - p_{ij})^2 \le c \frac{1}{p_{ij}^2 p_{ji}^2} (F_{ij} - p_{ij})^2 \le c \frac{v_{ij} \log n}{L_{ij}}$$

In particular, for the path graph, the summation of the second term is controlled by  $\sum_{j} \frac{v_{j,j+1} \log n}{L_{j,j+1}}$ . Thus, when

$$\min_{j} L_{j,j+1} > c e^{\kappa_E} n \log n,$$

for some sufficiently large constant c, the summation of the second term is negligible compared to the bound on the summation of the first term  $\sqrt{\sum_{j} \frac{v_{j,j+1}^2 \log n}{L_{j,j+1}}}$ . Therefore, the error (33) can be bounded as

$$|\hat{\theta}_{i+1} - \theta_{i+1}^*| \le C \sqrt{\sum_{j=1}^{i} \frac{\exp(2|\theta_j^* - \theta_{j+1}^*|) \log n}{L_{j,j+1}}},$$

which implies that  $\|\hat{\theta} - \theta^*\|_{\infty} \leq C \sqrt{\sum_{i=1}^{n-1} \frac{\exp(2|\theta_i^* - \theta_{i+1}^*|) \log n}{L_{i,i+1}}}$ .

In the special case  $L_{i,i+1} = L$  for all i, we have  $\|\hat{\theta} - \theta^*\|_{\infty} \le C\sqrt{\frac{\exp(2\kappa_E)n\log n}{L}}$  and  $\|\hat{\theta} - \theta^*\|_2 \le n\sqrt{\frac{\exp(2\kappa_E)\log n}{L}}$ .  $\Box$ 

In Shah (2016) they prove the lower bound  $e^{-\kappa} \frac{n}{\sqrt{L}}$  for  $\ell_2$  error under path graph, while in our paper we prove the lower bound  $e^{-\kappa} \sqrt{\frac{n}{L}}$  for  $\ell_{\infty}$  error under path graph. Thus the upper bound above on the closed-form MLE achieves the minimax lower bound up to a  $\sqrt{\log n}$  and  $\exp(2\kappa_E)$  factor.

**Proposition 4** (General tree graph). Suppose the graph is a tree graph ([n], E) where item *i* and *j* are compared  $L_{ij}$  times such that  $\min_{i,j} L_{ij} > ce^{2\kappa_E} n \log n$  for some universal constant *c*. Then with probability at least  $1 - n^{-4}$ , the vanilla MLE  $\hat{\theta}_0$  satisfies

$$\|\hat{\boldsymbol{\theta}}_{0} - \boldsymbol{\theta}^{*}\|_{\infty} \lesssim \sqrt{\max_{i_{1}, i_{2}} \sum_{(i, j) \in \text{path}(i_{1}, i_{2})} \frac{\exp(2|\boldsymbol{\theta}_{i}^{*} - \boldsymbol{\theta}_{j}^{*}|) \log n}{L_{ij}}}.$$
(34)

In particular, when  $L_{i,j} = L$ , we have

$$\|\hat{\boldsymbol{\theta}}_0 - \boldsymbol{\theta}^*\|_{\infty} \lesssim e^{\kappa_E} \sqrt{\frac{D\log n}{L}}, \|\hat{\boldsymbol{\theta}}_0 - \boldsymbol{\theta}^*\|_2 \lesssim e^{\kappa_E} \sqrt{\frac{Dn\log n}{L}}$$
(35)

*Proof of Proposition 4.* Suppose  $\mathcal{G} = ([n], E)$  is a tree graph and let D be the diameter of the graph, i.e.,  $D = \max_{i,j\in[n]} |\text{path}(i,j)|$  where  $\text{path}(i,j) := \{(i,i_1), (i_2,i_3), \cdots, (i_m,j)\} \subseteq E$  is the shortest path from i to j. For instance, for complete graph and star graph, D = 1; for path graph, D = n - 1; for a complete binary tree with depth or height h, D = 2h.

The key property of a tree graph is that it has three equivalent definitions: 1. it is a maximal loop-free graph; 2. it is a minimal connected graph; 3. it is a simple graph with |E| = |V| - 1. By the first definition, it can be seen that for any two nodes i and j, there is exactly one path from i to j, otherwise there will be a loop. Using this property, for a fixed item  $i_0$ , the MLE equation

$$\nabla \ell\left(\theta\right)_{i} = \sum_{j \in \mathcal{N}(i)} \left( \frac{M_{ij}}{M_{ij} + M_{ji}} - \frac{\exp(\theta_{i} - \theta_{j})}{1 + \exp(\theta_{i} - \theta_{j})} \right) = 0, \ \forall i \in [n]$$

can be solved by

$$\hat{\theta}_{i_0} = 0, \quad \hat{\theta}_l = \sum_{(i,j) \in \text{path}(i_0,l)} (\log R_{ji} - \log r_{ji}), \ l \neq i_0.$$

Note that, the choice of  $i_0$  is not crucial for the  $\ell_{\infty}$  bound, as such shifting would at most lead to an inflation on the  $\ell_{\infty}$  error by 2. In fact, if we let  $\hat{\epsilon}$  with  $\hat{\epsilon}_{i_0} = 0$  be the entry-wise error when we choose  $\hat{\theta}_{i_0} = \theta_{i_0} = 0$ , then after shifting  $\hat{\theta}$  to get  $\tilde{\theta}$  with  $\tilde{\theta}_{i_1} = \theta_{i_1} = 0$  for some  $i_1 \neq i_0$  we will get  $\|\tilde{\epsilon}\|_{\infty} \le \|\hat{\epsilon}\|_{\infty} + \|\hat{\epsilon}_{i_1}\mathbf{1}_n\|_{\infty} \le 2\|\hat{\epsilon}\|_{\infty}$ .

Following the same argument in the proof of Proposition 3, we can show that when  $\min_{(i,j)\in E} L_{i,j} > e^{2\kappa_E} n \log n$ , we have

$$\|\hat{\theta} - \theta^*\|_{\infty} \lesssim \sqrt{\max_{i_1, i_2} \sum_{(i,j) \in \text{path}(i_1, i_2)} \frac{\exp(2|\theta_i^* - \theta_j^*|) \log n}{L_{ij}}}.$$

Again, the overall  $\ell_{\infty}$  error is determined by the extreme values of  $|\theta_i^* - \theta_j^*|$  and  $1/L_{ij}$ .

To simplify the bound, we can consider the uniform sampling scheme under which  $L_{ij} = L$  for all  $(i, j) \in E$ . By the definition  $D = \max_{i,j \in [n]} |\text{path}(i,j)|$ , we have

$$\|\hat{\theta} - \theta^*\|_{\infty} \lesssim \sqrt{\frac{\exp(2\kappa_E)D\log n}{L}},\tag{36}$$

and as a corollary,

$$\|\hat{\theta} - \theta^*\|_2 \lesssim \sqrt{\frac{\exp(2\kappa_E)Dn\log n}{L}}.$$
(37)

In particular, for a path graph, D = n - 1 and the two bounds become the same bounds in Proposition 3.

For a star graph, D = 1 and the bounds become

$$\|\hat{\theta} - \theta^*\|_{\infty} \lesssim \sqrt{\frac{\exp(2\kappa_E)\log n}{L}}, \quad \|\hat{\theta} - \theta^*\|_2 \lesssim \sqrt{\frac{\exp(2\kappa_E)n\log n}{L}},$$

which are both sharp up to a  $\log n$  factor according to the lower bounds in Shah et al. (2016) and our work. In addition, for the star graph, one can actually show with much simpler arguments that the condition on L can be relaxed to  $L > ce^{2\kappa_E} \log n$ , because in a star graph essentially we are just comparing n - 1 pairs separately.

### A.3 PROOF IN SECTION 3

Let  $F(t) = \frac{1}{1+e^{-t}}$ , then the Bradley-Terry model can be written as  $p_{ij} = F[(w_i^* - w_j^*)/\sigma]$  with  $\sigma = 1$ . We have  $\max_{t \in [0, 2\kappa/\sigma]} F'(t) = F'(0) = 1/4$ , so  $\zeta$  in Lemma 21 satisfies

$$\zeta = c e^{\frac{2\kappa}{\sigma}}.$$

Moreover, we denote  $\mathcal{W} := \{ \boldsymbol{\theta}^* \mid \| \boldsymbol{\theta}^* \|_{\infty} \leq B \}$ . Since  $\mathbf{1}_n^\top \boldsymbol{\theta}^* = 0$ , we have  $B \asymp \kappa := \max_{i,j} |\boldsymbol{\theta}_i^* - \boldsymbol{\theta}_j^*|$  (in general, there is no more information, but for some special cases, e.g., when entries of  $\boldsymbol{\theta}^*$  are equal-spaced, we have  $\kappa = 2B$ ). In what follows in this section, we still use quantity  $\sigma$  for generality, but keep in mind that in our setting  $\sigma = 1$ . We still use B to differ it from  $\kappa$ .

### A.3.1 Background and Required Results

Before writing our proof of Theorem 5 we note down specific results from (Shah et al., 2016) and other sources that we will use repeatedly.

**Definition 17** (Pairwise  $(\delta, \beta)$ -packing set from (Shah et al., 2016)). Let  $\theta \in \mathbb{R}^n$  be a parameter to be estimated, as indexed over a class of probability distributions  $\mathcal{P} := \{\mathbb{P}_{\theta} \mid \theta \in \mathcal{W}\}$ , and let  $\rho : \mathbb{R}^n \times \mathbb{R}^n \to \mathbb{R}_{\geq 0}$  be a pseudo-metric. Suppose there exist a finite set of M vectors  $\{\theta^1, \ldots, \theta^M\}$  such that the following conditions hold:

$$\min_{j,k\in[M],j\neq k}\rho\left(\theta^{j},\theta^{k}\right)\geq\delta\text{ and }\frac{1}{\binom{M}{2}}\sum_{j,k\in[M],j\neq k}D_{\mathrm{KL}}\left(\mathbb{P}_{\theta^{j}}\|\mathbb{P}_{\theta^{k}}\right)\leq\beta$$

Then we refer to  $\{\theta^1, \ldots, \theta^M\}$  as  $(\delta, \beta)$ -packing set.

**Lemma 18** (Fano minimax lower bound). Suppose that we can construct a  $(\delta, \beta)$ -packing set with cardinality M, then the minimax risk is lower bounded as:

$$\inf_{\widehat{\theta}} \sup_{\theta^* \in \mathcal{W}} \mathbb{E}\left[\rho\left(\widehat{\theta}, \theta^*\right)\right] \ge \frac{\delta}{2} \left(1 - \frac{\beta + \log 2}{\log M}\right)$$

Proof. See (Yu, 1997, Lemma 3) for details.

**Lemma 19** (Equivalence of  $\|\cdot\|_{\infty}$  and  $\|\cdot\|_2$  norms). *Given any vector*  $\theta \in \mathbb{R}^n$ *, with*  $n \in \mathbb{N}$  *fixed, the following inequalities holds:* 

$$\frac{1}{\sqrt{n}} \|\theta\|_2 \le \|\theta\|_\infty \le \|\theta\|_2$$

*Proof.* The result is standard e.g. see (Wendland, 2018, Proposition 2.10) for a more general version and proof. For the sake of completeness we provide a direct proof of the equivalent statement  $\|\theta\|_{\infty} \le \|\theta\|_2 \le \sqrt{n} \|\theta\|_{\infty}$  as follows:

$$\begin{aligned} \|\theta\|_{\infty} &= \max_{i \in [n]} |\theta_i| = \sqrt{\max_{i \in [n]} |\theta_i|^2} \le \sqrt{\sum_{i=1}^{n} {\theta_i}^2} \le \|\theta\|_2 \\ \|\theta\|_2 &= \sqrt{\sum_{i=1}^{n} {\theta_i}^2} \le \sqrt{\sum_{i=1}^{n} \max_{i \in [n]} |\theta_i|^2} = \sqrt{n \max_{i \in [n]} |\theta_i|^2} = \sqrt{n} \|\theta\|_{\infty} \end{aligned}$$

This proves the lower and upper inequalities respectively, as required.

*Remark* 3. We note that the above inequalities are tight i.e. have optimal constants. In the case of the upper bound consider  $\theta = \mathbf{1}_n = (1, \dots, 1)^\top \in \mathbb{R}^n$ . So  $\|\theta\|_{\infty} = 1$  and  $\|\theta\|_2 = \sqrt{n} = \sqrt{n} \|\theta\|_{\infty}$  showing the tightness of the upper bound. In the case of the lower bound, consider  $\theta = \mathbf{e}_1$  i.e. WLOG the first standard basis vector in  $\mathbb{R}^n$ . We then have that  $\|\theta\|_{\infty} = \|\theta\|_2 = 1$ , which shows tightness in the lower bound.

**Lemma 20** (Lemma 7 in (Shah et al., 2016)). For any  $\alpha \in (0, \frac{1}{4})$ , there exists a set of  $M(\alpha)$  binary vectors  $\{z^1, \ldots, z^{M(\alpha)}\} \subset \{0, 1\}^n$  such that

$$\alpha n \le \left\| z^j - z^k \right\|_2^2 \le n \quad \text{for all } j \ne k \in [M(\alpha)], \text{ and}$$

$$\langle e_1, z^j \rangle = 0 \quad \text{for all } j \in [M(\alpha)]$$
(38)
(39)

**Lemma 21** (Lemma 8 in (Shah et al., 2016)). For any pair of quality score vectors  $\theta^j$  and  $\theta^k$ , and for

$$\zeta := \frac{\max_{x \in [0, 2B/\sigma]} F'(x)}{F(2B/\sigma)(1 - F(2B/\sigma))}$$

we have

$$D_{\mathrm{KL}}\left(\mathbb{P}_{\theta^{j}} \| \mathbb{P}_{\theta^{k}}\right) \leq \frac{N_{comp}\zeta}{\sigma^{2}} \left(\theta^{j} - \theta^{k}\right)^{\top} L\left(\theta^{j} - \theta^{k}\right) =: \frac{N_{comp}\zeta}{\sigma^{2}} \left\|\theta^{j} - \theta^{k}\right\|_{L}^{2}$$

**Lemma 22** (Lemma 14 in (Shah et al., 2016)). The Laplacian matrix  $\tilde{\mathcal{L}}_{\mathbf{A}}$  satisfies the trace constraints:

$$\operatorname{tr}\left(\tilde{\mathcal{L}}_{\mathbf{A}}\right) = 2 \tag{40}$$

$$\operatorname{tr}\left(\tilde{\mathcal{L}}_{\mathbf{A}}^{\dagger}\right) \geq \frac{n^{2}}{4} \tag{41}$$

Proof. See (Shah et al., 2016, Lemma 14) for details.

The challenge - constructing a suitable pairwise packing set that meets Definition 17. The main tool to use here is the Varshamov-Gilbert Lemma

### A.3.2 Sketch of Lower Bound Proof

In brief, we seek a minimax lower bound proof of the same form as (Shah et al., 2016, Theorem 2(a)), except in our case we choose our packing set norm to the  $\ell_{\infty}$  norm, rather than the  $\ell_2^2$  in (Shah et al., 2016, Theorem 2(a)). We leverage their construction directly in two main ways. First, we use the slightly modified version of Fano's Lemma that enables the  $(\delta, \beta)$ -packing set to be constructed for the  $\ell_{\infty}$  norm, not the  $\ell_{\infty}^2$  norm, consistent with our high probability upper bound per Lemma 18. Second, we can switch out their use of the  $(\delta, \beta)$ -packing set in the  $\ell_2$  norm to the  $(\delta', \beta')$ -packing set in the  $\ell_{\infty}$ norm. This is done by using the topological equivalence of norms in finite dimensions per Lemma 19, which is shown to be tight in the dimension per Remark 3. For the sake of clarity, we use much of the same wording as the proof from (Shah et al., 2016, Appendix B), for the convenience of the reader.

### A.3.3 Lower Bound Proof - Part I

Our proof follows directly the approach taken from (Shah et al., 2016, Section B.1). The normalized Laplacian  $\tilde{\mathcal{L}}_{\mathbf{A}}$  of the comparison graph is symmetric and positive-semidefinite. We can thus decompose this via diagonalization as  $L = U^{\mathsf{T}} \Lambda U$  where  $U \in \mathbb{R}^{n \times n}$  is an orthonormal matrix, and  $\Lambda$  is a diagonal matrix of nonnegative eigenvalues  $\Lambda_{jj} = \lambda_j(L)$  for each  $j \in [n]$ . Similar to (Shah et al., 2016, Section B.1) we first prove that the minimax risk is lower bounded by  $c\sigma^2 \frac{n^2}{N_{\text{comp}}}$ .

Fix scalars  $\alpha \in (0, \frac{1}{4})$  and  $\delta > 0$ , with values to be specified later. Obtain set of vectors on the Boolean Hypercube  $\{0, 1\}^n$  i.e.  $\{z^1, \ldots, z^{M(\alpha)}\}$  given by Lemma 20, where  $M(\alpha)$  is set to be

$$M(\alpha) := \left\lfloor \exp\left\{\frac{n}{2}(\log 2 + 2\alpha \log 2\alpha + (1 - 2\alpha)\log(1 - 2\alpha))\right\}\right\rfloor.$$
(42)

Define another set of vectors of the same cardinality  $\{\theta^j \mid j \in [M(\alpha)]\}$  via  $\theta^j := \frac{\delta}{\sqrt{n}} U^\top P z^j$ , where P is a permutation matrix. The permutation matrix P has the constraint that it keeps the first coordinate constant i.e.  $P_{11} = 1$ . By construction for each  $j \neq k$  we have that

$$\left\|\theta^{j} - \theta^{k}\right\|_{\infty} \stackrel{(i)}{\geq} \frac{1}{\sqrt{n}} \left\|\theta^{j} - \theta^{k}\right\|_{2} \stackrel{(ii)}{=} \frac{1}{\sqrt{n}} \left(\frac{\delta}{\sqrt{n}} \left\|z^{j} - z^{k}\right\|_{2}\right) \stackrel{(iii)}{\geq} \delta\sqrt{\frac{\alpha}{n}}$$
(43)

Here (i) follows from Lemma 19. Additionally (ii) follows since  $\theta^j := \frac{\delta}{\sqrt{n}} U^\top P z^j$ . In the case of the final inequality (iii), we have  $\frac{\delta^2}{n^2} ||z^j - z^k||_2^2 \ge \frac{\alpha n \delta^2}{n^2} = \frac{\alpha \delta^2}{n}$ . Since the set  $\{z^1, \ldots, z^{M(\alpha)}\}$  are binary vectors with a minimum Hamming distance at least  $\alpha n$  using Equation (38). Consider, any distinct  $j, k \in [M(\alpha)]$ , then for some subset  $\{i_1, \ldots, i_r\} \subseteq \{2, \ldots, n\}$  with  $\alpha n \le r \le n$  it must follow that

$$\left\|\theta^{j}-\theta^{k}\right\|_{\tilde{\mathcal{L}}_{\mathbf{A}}}^{2} = \frac{\delta^{2}}{n} \left\|U^{\top}Pz^{j}-U^{\top}Pz^{k}\right\|_{\tilde{\mathcal{L}}_{\mathbf{A}}}^{2} = \frac{\delta^{2}}{n} \left\|z^{j}-z^{k}\right\|_{\Lambda}^{2} = \frac{\delta^{2}}{n} \sum_{m=1}^{r} \lambda_{i_{m}}(\tilde{\mathcal{L}}_{\mathbf{A}})$$

The last part follows since  $\Lambda$  is a diagonal matrix of non-negative eigenvalues with  $\Lambda_{ii} = \lambda_j(L)$ . Now for given  $\{a_2, \ldots, a_n\}$  such that  $\alpha n \leq \sum_{i=2}^n a_i \leq n$  we have that

$$\frac{1}{\binom{M(\alpha)}{2}} \sum_{j \neq k} \left\| \theta^j - \theta^k \right\|_{\tilde{\mathcal{L}}_{\mathbf{A}}}^2 = \frac{\delta^2}{n} \sum_{i=2}^n a_i \lambda_i(\tilde{\mathcal{L}}_{\mathbf{A}})$$

The permutation matrix P is chosen such that the last n-1 coordinates are permuted to have  $a_1 \ge ... \ge a_n$  and keep the  $n^{\text{th}}$  coordinate fixed. By this particular choice, and using the fact that tr  $(\tilde{\mathcal{L}}_{\mathbf{A}}) = 2$  we have that:

$$\frac{1}{\binom{M(\alpha)}{2}}\sum_{j\neq k}\left\|\theta^{j}-\theta^{k}\right\|_{\tilde{\mathcal{L}}_{\mathbf{A}}}^{2}=\frac{\delta^{2}}{n}\frac{n}{n-1}\operatorname{tr}\left(\tilde{\mathcal{L}}_{\mathbf{A}}\right)\leq\frac{2\delta^{2}}{n}\operatorname{tr}\left(\tilde{\mathcal{L}}_{\mathbf{A}}\right)=\frac{4\delta^{2}}{n}$$

Now by the choice of P above, we have that for every choice of  $j \in [M(\alpha)]$ 

$$\langle \tilde{\mathcal{L}}_{\mathbf{A}}, \theta^j \rangle = \frac{\delta}{\sqrt{n}} \mathbf{e}_1^\top P z^j = \mathbf{e}_1^\top z^j = 0$$

where the last equality follows from Equation (39). Now the basic condition needs to be verified i.e. did the  $\theta^j$  we chose satisfy the boundedness constraint, to ensure that  $\theta^j \in \mathcal{W}_B$ ? Setting  $\delta^2 = 0.01 \frac{\sigma^2 n^2}{4N_{\text{comp}}\zeta}$ , it indeed follows that  $\|\theta^j\|_{\infty} \leq \frac{\delta}{\sqrt{n}} \|z^j\|_2 \leq \delta \leq B$ . Here (*i*) follows since  $z^j \in \{0,1\}^n$ . Furthermore (*ii*) follows from our choice of  $\delta$  and our assumption that  $N_{\text{comp}} \geq \frac{c\sigma^2 \operatorname{tr}(\tilde{\mathcal{L}}_A^{\dagger})}{\zeta B^2}$  with c = 0.002, where Lemma 22 guarantees that  $N_{\text{comp}} \geq \frac{c\sigma^2 n^2}{4\zeta B^2}$ . We have thus verified that each vector  $\theta_j$  also satisfies the boundedness constraint  $\|\theta^j\|_{\infty} \leq B$ , which is required for membership in  $\mathcal{W}_B$ . Finally by Lemma 21 we have that:

$$D_{\mathrm{KL}}\left(\mathbf{P}_{\theta^{j}} \| \mathbf{P}_{\theta^{k}}\right) \le \frac{N_{\mathrm{comp}} \zeta}{\sigma^{2}} \frac{4\delta^{2}}{n} = 0.01n \tag{44}$$

To summarize, we have now constructed a  $(\delta', \beta')$ -packing set with respect to the norm  $\rho\left(\theta^{j}, \theta^{k}\right) := \left\|\theta^{j} - \theta^{k}\right\|_{\infty}$ , where  $\delta' = \delta \sqrt{\frac{\alpha}{n}}$  from Equation (43), and  $\beta' = 0.01d$  from Equation (44).

Finally we have by substituting  $(\delta', \beta')$  into the pairwise Fano's lower bound (Lemma 18) that:

$$\sup_{\theta^* \in \mathcal{W}_B} \mathbb{E}\left[\left\|\widetilde{\theta} - \theta^*\right\|_{\infty}\right] \ge \delta \sqrt{\frac{\alpha}{n}} \left(1 - \frac{0.01n + \log 2}{\log M(\alpha)}\right) = c\sigma \sqrt{\frac{n}{\zeta N_{\text{comp}}}} \left(1 - \frac{0.01n + \log 2}{\log M(\alpha)}\right)$$

which yields the claim, after appropriate substitution of  $\delta$  and setting  $\alpha = 0.01$ .

For the case of  $n \leq 9$ , consider the set of the three *n*-length vectors  $z^1 = (0, \ldots, -1)$ ,  $z^2 = (0, \ldots, 0)$  and  $z^3 = (0, \ldots, 0)$ . Construct the packing set  $(\theta^1, \theta^2, \theta^3)$  from these three vectors  $(z^1, z^2, z^3)$  as done above for the case of n > 9. From the calculations made for the general case above, we have for all pairs  $\min_{j \neq k} \|\theta^j - \theta^k\|_{\infty}^2 \geq \frac{1}{9} \min_{j \neq k} \|\theta^j - \theta^k\|_2^2 \geq \frac{\delta^2}{81}$  and  $\max_{j,k} \|\theta^j - \theta^k\|_{\tilde{\mathcal{L}}_A}^2 \leq 4\delta^2$ , and as a result  $\max_{j,k} D_{\mathrm{KL}}(\mathbf{P}_{\theta^j} \| \mathbf{P}_{\theta^k}) \leq \frac{4N_{\mathrm{comp}}\zeta\delta^2}{\sigma^2}$ . Choosing  $\delta^2 = \frac{\sigma^2 \log 2}{8N_{\mathrm{comp}}\zeta}$  and applying the pairwise Fano's lower bound (Lemma 18) yields the claim.

For the other case, the lower bound in terms of  $\lambda_i(\tilde{\mathcal{L}}_{\mathbf{A}})$ , the argument is similar, and we end up with an extra factor of  $\frac{1}{n'}$ .

### A.3.4 Lower Bound Proof - Part II

Given an integer  $n' \in \{2, ..., n\}$ , and constants  $\alpha \in (0, \frac{1}{4}), \delta > 0$ , define the integer:

$$M'(\alpha) := \left\lfloor \exp\left\{\frac{n'}{2}(\log 2 + 2\alpha \log 2\alpha + (1 - 2\alpha)\log(1 - 2\alpha))\right\} \right\rfloor$$
(45)

Applying Lemma 20 using n' as the dimension results in a subset  $\{z^1, \ldots, z^{M'(\alpha)}\}$  of the Boolean hypercube  $\{0, 1\}^{n'}$ , with specified properties. We then define a finite set of size  $M'(\alpha)$ , of *n*-length vectors  $\{\tilde{\theta}^1, \ldots, \tilde{\theta}^{M'(\alpha)}\}$  using:

$$\widetilde{\theta}^{j} = \left[0\left(z^{j}\right)^{\top} 0 \cdots 0\right]^{\top} \quad \text{ for each } j \in [M(\alpha)]$$

For each  $j \in [M(\alpha)]$ , let us define  $\theta^j := \frac{\delta}{\sqrt{n'}} U^\top \sqrt{\Lambda^\dagger} \tilde{\theta}^j$ . For the first standard basis vector  $\mathbf{e}_1 \in \mathbb{R}^n$ , we then have that  $\langle \mathbf{1}_n, \theta^j \rangle = \frac{\delta}{\sqrt{n'}} \tilde{\mathcal{L}}_{\mathbf{A}}^\top U^\top \sqrt{\Lambda^\dagger} \tilde{\theta}^j = 0$ . Here the main fact used is  $\tilde{\mathcal{L}}_{\mathbf{A}} \mathbf{1}_n = 0$ . Additionally we have that for any  $j \neq k$ , we have that:

$$\left\|\theta^{j} - \theta^{k}\right\|_{\infty}^{2} \ge \frac{1}{n} \left\|\theta^{j} - \theta^{k}\right\|_{2}^{2} = \frac{1}{n} \frac{\delta^{2}}{n'} \left(\widetilde{\theta}^{j} - \widetilde{\theta}^{k}\right)^{\top} \Lambda^{\dagger} \left(\widetilde{\theta}^{j} - \widetilde{\theta}^{k}\right) \ge \frac{1}{n} \frac{\delta^{2}}{n'} \sum_{i \in \lceil (1-\alpha)n' \rceil}^{n'} \frac{1}{\lambda_{i}}$$
(46)

Now, setting  $\delta^2 = 0.01 \frac{\sigma^2 n'}{N_{\rm comp} \zeta}$  results in:

$$\left\|\theta^{j}\right\|_{\infty} \leq \frac{\delta}{\sqrt{n'}} \left\|\sqrt{\Lambda^{\dagger}} \tilde{\theta}^{j}\right\|_{2} \stackrel{(i)}{\leq} \frac{\delta}{\sqrt{n'}} \sqrt{\operatorname{tr}\left(\Lambda^{\dagger}\right)} \stackrel{(ii)}{=} \frac{\delta}{\sqrt{n'}} \sqrt{\operatorname{tr}\left(L^{\dagger}\right)} \stackrel{(iii)}{\leq} B \tag{47}$$

where inequality (i) follows from the fact that  $z^j$  has entries in  $\{0, 1\}$ ; step (ii) follows because the matrices  $\sqrt{\Lambda^{\dagger}}$  and  $\sqrt{\tilde{\mathcal{L}}_{\mathbf{A}}^{\dagger}}$  have the same eigenvalues; and inequality (iii) follows from our choice of  $\delta$  and our assumption  $N_{\text{comp}} \geq \frac{c\sigma^2 \operatorname{tr}(\tilde{\mathcal{L}}_{\mathbf{A}}^{\dagger})}{\zeta B^2}$  on the sample size with c = 0.01. We have thus verified that each vector  $\theta^j$  also satisfies the boundedness constraint  $\|\theta^j\|_{\infty} \leq B$ , as required for membership in  $\mathcal{W}_B$ . Furthermore, for any pair of distinct vectors in this set, we have:

$$\left\|\theta^{j}-\theta^{k}\right\|_{\tilde{\mathcal{L}}_{\mathbf{A}}}^{2}=\frac{\delta^{2}}{n'}\left\|z^{j}-z^{k}\right\|_{2}^{2}\leq\delta^{2}$$

By Lemma 21 we have that:

$$D_{\mathrm{KL}}\left(\mathbf{P}_{\theta^{j}} \| \mathbf{P}_{\theta^{k}}\right) \leq \frac{N_{\mathrm{comp}} \zeta}{\sigma^{2}} \left\| \theta^{j} - \theta^{k} \right\|_{\tilde{\mathcal{L}}_{\mathbf{A}}}^{2} = 0.01 n'$$

$$\tag{48}$$

Finally we have by substituting  $(\delta', \beta')$  into the pairwise Fano's lower bound (Lemma 18) that:

$$\sup_{\theta^* \in \mathcal{W}_B} \mathbb{E}\left[ \left\| \widetilde{\theta} - \theta^* \right\|_{\infty} \right] \ge \frac{\frac{\delta}{\sqrt{n'd'}} \sqrt{\sum_{i=\lceil (1-\alpha)n' \rceil}^{n'} \frac{1}{\lambda_i}}}{2} \left( 1 - \frac{0.01n' + \log 2}{\log M'(\alpha)} \right)$$

Substituting our choice of  $\delta$  and setting  $\alpha = 0.01$  proves the claim for n' > 9.

For the case of  $n' \leq 9$ . Consider the packing set of the three n'-length vectors  $\theta^1 = \delta U \sqrt{\Lambda^{\dagger}} (0, 1, \dots, 0), \ \theta^2 = -\theta^1$  and  $\theta^3 = (0, \dots, 0)$ . Then we have for all pairs  $\min_{j \neq k} \|\theta^j - \theta^k\|_{\infty}^2 \geq \frac{1}{9} \min_{j \neq k} \|\theta^j - \theta^k\|_2^2 \geq \frac{\delta^2}{9\lambda_2(L)}$  and  $\max_{j,k} \|\theta^j - \theta^k\|_{\tilde{\mathcal{L}}_{\mathbf{A}}}^2 \leq 4\delta^2$ , and as a result  $\max_{j,k} D_{\mathrm{KL}} (\mathbf{P}_{\theta^j} \| \mathbf{P}_{\theta^k}) \leq \frac{4N_{\mathrm{comp}}\zeta\delta^2}{\sigma^2}$ . Choosing  $\delta^2 = \frac{\sigma^2 \log 2}{8N_{\mathrm{comp}}\zeta}$  and applying the pairwise Fano's lower bound (Lemma 18) yields the claim.

### A.4 ADDITIONAL EXPERIMENTS

In this section, we show some additional results of experiments. The section has three parts:

- 1. Experiments related to Section 4.
- 2. Extra comparisons as a supplement to Section 5.
- 3. Experiments to illustrate that in some cases  $\kappa_E$  is still loose and point out a potential future direction.

### A.4.1 Subadditivity

In this section, we show some simulation results illustrating the advantage of using subadditivity property in the estimation of the BTL model, as we discuss in Section 4.

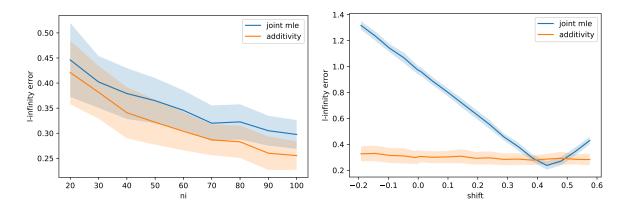
**Island graph.** In this setting, we consider the Island graph with *n* nodes described in Example 7 and denote the node set of the *k*-th island as  $V_k$ . Suppose we get the estimator  $\hat{\theta}^{(k)} \in \mathbb{R}^{|V_k|}$  (k > 1) based on *k*-th Island  $V_k$  with the augmented version  $\tilde{\theta}^{(k)} \in \mathbb{R}^n$  such that the subvector  $\tilde{\theta}^{(k)}(V_k) = \hat{\theta}^{(k)}$ . We can define the ensemble estimator add-MLE in the following way: first shift  $\tilde{\theta}^{(k)}$  and get

$$\check{\boldsymbol{\theta}}^{(k)} = \hat{\boldsymbol{\theta}}^{(k)} + s_k, s_k = s_{k-1} + \tilde{\boldsymbol{\theta}}^{(k-1)}(n_{\text{island}}) - \tilde{\boldsymbol{\theta}}^{(k)}(n_{\text{overlap}}), s_0 = 0.$$

Then construct  $\tilde{\theta}^{add} \in \mathbb{R}^n$  such that for all  $k, \tilde{\theta}^{add}(V_k) = \check{\theta}^{(k)}$ . At last, we centerize  $\check{\theta}^{(k)}$  and get

$$\hat{oldsymbol{ heta}}^{add} = ilde{oldsymbol{ heta}}^{add} - oldsymbol{1}_n \cdot rac{1}{n} oldsymbol{1}_n^ op ilde{oldsymbol{ heta}}^{add}.$$

For the ease of implementation and precise description of the performance, we construct the true parameter  $\theta^*$  by first set  $\theta^*(i) = \theta^*(1) + (i-1)\delta$  such that  $\operatorname{avg}(\theta^*) = 0$ , and then shift  $\theta^*_{(k)} := \theta^*(V_k)$  by  $s_k := -(k-1)s$  and call  $s \in \mathbb{R}$  the shifting coefficient. Figure 3 shows that add-MLE outperforms the joint-MLE, where "shift" in the right panel is the shifting coefficient *s*. Notice that to save space and for the ease of understanding, we transform "shift" to "diff" in the Section 5 so that "diff" shows the difference in the average:  $\operatorname{avg}(\theta^*_{(k-1)}) - \operatorname{avg}(\theta^*_{(k)})$ . We set L = 10 for all pairs.



**Figure 3:** Estimation errors given by joint-MLE and add-MLE on Island graphs. The y-axis is  $\|\hat{\theta} - \theta^*\|_{\infty}$ . In the left panel, the x-axis is the size of islands  $n_{island}$  while  $n_{overlap} = 5$ , k = 3, L = 10 in all cases. In the right panel, the x-axis is s, the shifting coefficient while  $n_{island} = 50$ ,  $n_{overlap} = 5$ , k = 5, L = 10. The lines show the average of 100 trials with the standard deviation shown as the shaded area.

**Barbell graph.** In this setting, a barbell graph  $\mathcal{G}_{barbell}([n], E)$  of two equal-sized complete subgraphs  $\mathcal{G}_1, \mathcal{G}_2$  linked by a set of bridge edges  $E_{bridge} = \{(i, j) : i \in \mathcal{G}_1, j \in \mathcal{G}_2, (i, j) \in E\}$  are generated as is discussed in Example 8. Note that the vertex sets  $V_1, V_2$  of  $\mathcal{G}_1, \mathcal{G}_2$  are disjoint and  $V_1 \cup V_2 = [n]$ . We set L = 10 for all pairs. Again, two methods of estimation are compared:

• Joint-MLE. A single regularized MLE  $\hat{\theta}^{joint}$  is fitted on  $\mathcal{G}_{barbell}$ .

• Add-MLE. Two regularized MLE's  $\hat{\theta}^{(1)}$  and  $\hat{\theta}^{(2)}$  are fitted separately on  $\mathcal{G}_1$  and  $\mathcal{G}_2$ . Then for each  $e = (i, j) \in E_{bridge}$ , we calculate

$$\hat{d}_e := \log(\frac{\hat{p}_e}{1 - \hat{p}_e}),$$

where  $\hat{p}_e = \text{clip}(\frac{win_{ij}}{win_{ij}+loss_{ij}}, p_{up}, p_{lb})$  for e = (i, j) with two constants  $0 < p_{lb} < p_{up} < 1$  for regularity. We take  $p_{lb} = 0.1, p_{up} = 0.9$ . Then for  $e = (i, j) \in E_{bridge}$ , the shifting constant  $\hat{s}_e$  is defined as

$$\hat{s}_e := \hat{d}_e - (\tilde{\theta}_i^{(1)} - \tilde{\theta}_j^{(2)}),$$

where  $\tilde{\theta}^{(i)}$  is the augmented version of  $\hat{\theta}^{(1)}$  satisfying  $\tilde{\theta}^{(i)}(V_i) = \hat{\theta}^{(1)}$ . Then the average  $\hat{s}_E$  is calculated via  $\hat{s}_E := \frac{1}{|E|} \sum_{e \in E} \hat{s}_e$  and the add-MLE  $\hat{\theta}^{add}$  is constructed via

$$ilde{ heta}_i^{add} \coloneqq egin{cases} ilde{ heta}_i^{(1)}, i \in \mathcal{G}_1, \ ilde{ heta}_i^{(2)} - \hat{s}_E, i \in \mathcal{G}_2, \end{cases}$$

and  $\hat{\boldsymbol{\theta}}^{add} = \tilde{\boldsymbol{\theta}}^{add} - \mathbf{1}_n \cdot \frac{1}{n} \mathbf{1}_n^\top \tilde{\boldsymbol{\theta}}^{add}.$ 

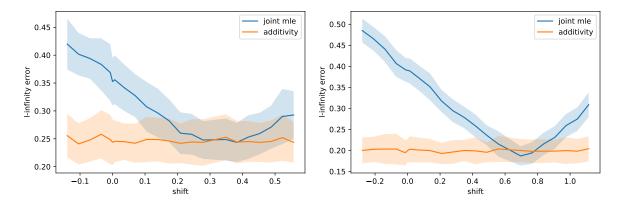
Notice that we slightly change the way of constructing the add-MLE in Section 4 to exploit multiple random bridge edges in this setting.

Similar to the Island graph case, we let  $\mathcal{G}_1$  be the complete graph of node  $\{1, \ldots, \frac{n}{2}\}$  and  $\mathcal{G}_2$  the complete graph of nodes  $\{\frac{n}{2} + 1, \ldots, n\}$ . To set the true parameter, we let

$$\theta_i^* = \begin{cases} \theta_1^* + (i-1)\delta, i \leq \frac{n}{2}, \\ -s + \theta_1^* + (i-1)\delta, i > \frac{n}{2}, \end{cases}$$

where  $s \in \mathbb{R}$  is the shifting coefficient.

As we can see from Figure 4, the performance of the add-MLE is more stable than that of the joint-MLE, while ensuring better or similar  $\ell_{\infty}$  estimation error.



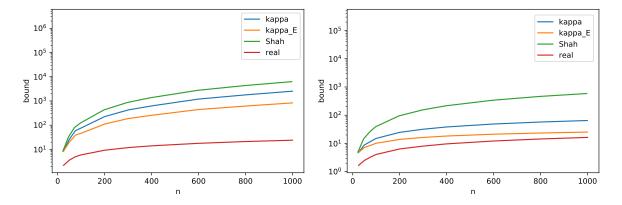
**Figure 4:** Estimation errors given by joint-MLE and add-MLE on Barbell graphs with 100 nodes(left) and 200 nodes (right). Two equal-sized complete subgraphs are linked by 10 (left) and 20 (right) randomly sampled bridge edges. The y-axis is  $\|\hat{\theta} - \theta^*\|_{\infty}$  and the x-axis is *s*, the shifting coefficient. L = 100 for bridge edges and L = 10 for non-bridge edges. The lines show the average of 100 trials with the standard deviation shown as the shaded area.

#### A.4.2 Extra comparisons

A one-sentence summary of this section is, we demonstrate our discussions in Section 5 by real cases that  $\kappa_E$  can give much tighter upper bounds than  $\kappa$ .

We consider a k-banded graph where comparisons are made only for pairs with difference in indices smaller or equal to k. That is, the edge set of the comparison graph is  $E_k := \{(i, j) : |i - j| \le k\}$ . We consider two settings,  $k = \sqrt{n}$  and  $k = n/\log n$ , and in each setting, we set  $\kappa = \log(n)$ , L = 10 and  $\theta_i^* = \theta_1^* + (i - 1)\delta$  for i > 1 with  $\delta = \kappa/(n - 1)$ .

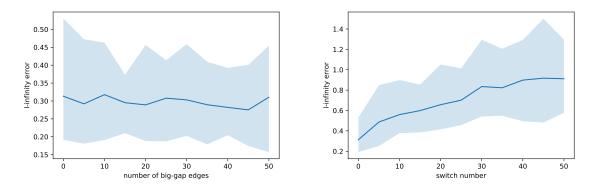
We compare the real  $\ell_2$ -error of the regularized MLE and three upper bounds: the upper bound for the  $\ell_2$ -error provided by our paper using  $\kappa$  and  $\kappa_E$ , and the one provided by Shah et al. (2016). As is shown in Figure 5,  $\kappa_E$  gives tighter upper bounds than  $\kappa$  in the setting of banded comparison graph. It should be noted that all curves are going up because for a banded graph, L needs to be sufficiently large to guarantee o(1)  $\ell_{\infty}$  error, and we set L = 10 simply for illustration of the effectiveness of  $\kappa_E$  versus  $\kappa$  here.



**Figure 5:** Comparison under the *k*-banded graph with  $k = \sqrt{n}$  (left) and  $k = n/\log(n)$  (right). Each point on lines is an average of 20 trials. The two curves of upper bounds kappa and Shah are manually shifted downwards so that they started at the same level with the curve for kappa\_E, to remove the affect of the choice of constant (though all leading constants are set to be 1 here) and make it easier to compare the increasing rate of the bound.

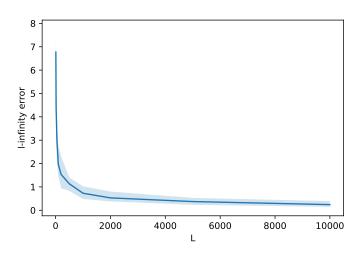
#### A.4.3 Cases where $\kappa_E$ is loose

Consider a path graph of n nodes and edge set  $\{(i, i+1) : i \in [n-1]\}$ . Assume  $\theta_i^* = \theta_1^* + (i-1)\delta$ , then  $\kappa_E = \delta$  and  $\kappa = (n-1)\delta$ . In this case, a factor of  $e^{\kappa_E}$  gives tighter control than  $e^{\kappa}$ . However, if we add one edge (1, n) into the graph,  $\kappa_E$  becomes  $(n-1)\delta$  and our upper bound will increase a lot, which is counter-intuitive because the newly-added 1 out of n edges should not affect the estimation accuracy too much. In other words, the bound gets looser after the new edge is added.



**Figure 6:** Experiment on the path graph. Left: the  $\ell_{\infty}$  error of the regularized MLE when adding new edges with big performance gaps to the path graph. Right: the  $\ell_{\infty}$  error of the regularized MLE when switch some pairs of the performance parameter  $\{\theta_i^*\}$  so that there are more big-gap edges while keeping the algebraic connectivity. The results show that when the proportion of big-gap edges is small, the estimation error would not be affected a lot. Both experiments are under  $\kappa \approx 6.9$ , equal-gap  $\theta^*$ , n = 200 and L = 5000 and based on 40 trials for each hyperparameter, with 0.05 and 0.95 quantiles shown by the shaded area.

The reason is that  $\kappa_E$  itself is not enough to provide tight control across all comparison graphs. For instance, to avoid such loose cases, one also needs to take into account the proportion of edges with big performance gaps compared to edges with small performance gaps.



**Figure 7:** Experiment on the path graph, under  $\kappa \approx 6.9$ , equal-gap  $\theta^*$ , n = 200 and based on 40 trials for each hyperparameter *L*, with 0.05 and 0.95 quantiles shown by the shaded area.

Figure 6 shows some numerical results on the impact of big-gap edges. In the left panel, we add edges to the top-right and bottom-left corner of the adjacency matrix so that their performance gaps are big. In the right panel, we switch some pairs of parameters  $\{\theta_i^*\}$  so that there are more big-gap edges while keeping the algebraic connectivity. The first switch will switch  $\theta_1^*, \theta_{[n/2]+1}^*$ . The *i*-th switch will switch the pair  $\theta_{2i-1}^*, \theta_{[n/2]+2i-1}^*$ . As an example, taking n = 8,  $\theta_1^* = 0$ , and  $\delta = 1, 2$  switches will make parameters change as

$$(1,2,3,4,5,6,7,8) \longrightarrow (5,2,7,4,1,6,3,8).$$
(49)

In the left panel, as new big-gap edges come in, the algebraic connectivity of the graph gets larger as well, keeping estimation errors in the same level. In the right panel, as we keep the algebraic connectivity constant, the impact of the proportion of big-gap edges is shown more clearly.

Another thing we need to point out is that for cases like path graphs, even if we ignore the factor of  $\kappa$ , bounding estimation error itself is hard due to the poor connectivity of the graph, as is argued in Shah et al. (2016) (their upper bound for both path and cycle graphs is not optimal). As we have shown in Section 2.2, even for *d*-regular graphs with relatively small *d*, the algebraic connectivity is not big enough and our upper bound cannot match the lower bound. But as the comparison graph gets denser and more regular,  $\kappa_E$  will get closer to  $\kappa$ , making the difference between  $e^{\kappa_E}$  and  $e^{\kappa}$  not as dramatic, although in finite sample phase the difference can still be big because it is an exponential factor.

The last thing we want is that the estimation itself (without providing a theoretical tight upper bound for the estimation error) under the path graph is hard: one need a huge L to make accurate estimation when n is big, as is shown in Figure 7.

### A.5 OTHER SUPPORTING RESULTS

**Proposition 6.** (Subadditivity) Let  $I_1, I_2, I_3$  be three subsets of [n] such that  $\bigcup_{j=1}^3 I_j = [n]$  and, for each  $j \neq k$ ,  $I_j \not\subseteq I_k$  and for  $i = 1, 2, I_i \cap I_3 \neq \emptyset$ . Assume that the sub-graphs induced by the  $I_j$ 's are connected. Let  $\theta^*$  be the vector of preference scores in the BTL model over n items and  $\hat{\theta}_{(j)}$  be the MLE of  $\theta^*_{(j)}$  for the BTL model involving only items in  $I_j, j = 1, 2, 3$ , with augmented versions  $\tilde{\theta}_{(j)} \in \mathbb{R}^n$  such that  $\tilde{\theta}_{(j)}(I_j) = \hat{\theta}_{(j)}$ . Take two nodes  $t_1 \in I_1 \cap I_3, t_2 \in I_2 \cap I_3$ , and let  $\delta_3 = \tilde{\theta}_{(1)}(t_1) - \tilde{\theta}_{(3)}(t_1), \delta_2 = \tilde{\theta}_{(3)}(t_2) - \tilde{\theta}_{(2)}(t_2)$ . An ensemble MLE  $\hat{\theta} \in \mathbb{R}^n$  is a vector such that  $\hat{\theta}(I_1) = \hat{\theta}_{(1)}, \hat{\theta}(S_2) = \tilde{\theta}_{(2)}(S_2) + \delta_3 + \delta_2$ , and  $\hat{\theta}(S_3) = \tilde{\theta}_{(3)}(S_3) + \delta_3$ , where  $S_2 = I_2 \setminus I_1$  and  $S_3 = I_3 \setminus (I_1 \cup I_2)$ . It holds for any ensemble MLE  $\hat{\theta}$  that

$$\frac{1}{4}d_{\infty}(\hat{\theta}, \theta^{*}) \le d_{\infty}(\hat{\theta}_{(1)}, \theta^{*}_{(1)}) + d_{\infty}(\hat{\theta}_{(2)}, \theta^{*}_{(2)}) + d_{\infty}(\hat{\theta}_{(3)}, \theta^{*}_{(3)}),$$
(50)

where  $d_{\infty}(\mathbf{v}_1, \mathbf{v}_2) := \|(\mathbf{v}_1 - \mathbf{1}^\top \operatorname{avg}(\mathbf{v}_1)) - (\mathbf{v}_2 - \mathbf{1}^\top \operatorname{avg}(\mathbf{v}_2))\|_{\infty}$ , where  $\operatorname{avg}(\mathbf{x}) := \frac{1}{n} \mathbf{1}_n^\top \mathbf{x}$ .

*Proof of Proposition 6.* First, for each i = 1, 2, 3, we may shift  $\hat{\theta}_{(i)}$  and  $\theta^*_{(i)}$  separately by constant vectors to ensure that so that

$$\operatorname{avg}(\hat{\boldsymbol{\theta}}_{(i)}) = \frac{1}{|I_i|} \mathbf{1}_{|I_i|}^\top \hat{\boldsymbol{\theta}}_{(i)} = 0 \quad \text{and} \quad \operatorname{avg}(\boldsymbol{\theta}_{(i)}^*) = 0$$

so that

$$d_{\infty}(\hat{\boldsymbol{\theta}}_{(i)}, \boldsymbol{\theta}_{(i)}^*) = \|\hat{\boldsymbol{\theta}}_{(i)} - \boldsymbol{\theta}_{(i)}^*\|_{\infty}.$$
(51)

Next, for each i = 1, 2, 3, let  $\tilde{\theta}_{(i)} \in \mathbb{R}^n$  be the augmented version of  $\hat{\theta}_{(i)} \in \mathbb{R}^{|I_i|}$ , given by

$$\hat{\boldsymbol{\theta}}_{(i)}(I_i) = \hat{\boldsymbol{\theta}}_{(i)}, \quad \hat{\boldsymbol{\theta}}_{(i)}(j) = 0, \ j \notin I_i,$$

where  $\mathbf{v}(j)$  refers to the *j*-th entry of vector  $\mathbf{v}$ . Similarly, we define

$$\tilde{\boldsymbol{\theta}}_{(i)}^*(I_i) = \boldsymbol{\theta}_{(i)}^*, \quad \tilde{\boldsymbol{\theta}}_{(i)}^*(j) = 0, \ j \notin I_i,$$

Step 1. We now define the ensemble MLE  $\hat{\theta}$  and show the subadditivity property. The idea is to first fix  $\tilde{\theta}_{(1)}$ , and then shift the entries of  $\tilde{\theta}_{(2)}$  and  $\tilde{\theta}_{(3)}$  with coordinates in  $I_2$  and  $I_3$  respectively to comply with the differences in the common entries of  $I_1, I_3$  and  $I_2, I_3$ .

Let  $S_1 = I_1$ ,  $S_2 = I_2 \setminus I_1$  (note that we don't put any constraint on  $I_1 \cap I_2$ ),  $S_3 = I_3 \setminus (I_1 \cup I_2)$ . We allow  $S_3$  to be  $\emptyset$ , but by the assumption that  $I_j \not\subseteq I_k$ , we have  $S_2 \neq \emptyset$ . Since  $\bigcup_{j=1}^3 I_j = [n]$  and  $I_i \cap I_3 \neq \emptyset$  for i = 1, 2, we have  $\bigcup_{j=1}^3 S_j = [n]$ and  $S_i \cap S_k = \emptyset$  for any  $i \neq k$ . Pick an arbitrary  $t_1 \in I_1 \cap I_3$ ,  $t_2 \in I_2 \cap I_3$ , and let

$$\delta_3 = \tilde{\theta}_{(1)}(t_1) - \tilde{\theta}_{(3)}(t_1), \ \delta_2 = \tilde{\theta}_{(3)}(t_2) - \tilde{\theta}_{(2)}(t_2)$$

Notice that since there is no constraint on  $I_1 \cap I_2$ ,  $t_1$  can be equal to  $t_2$ . Moreover, define  $\check{\theta}_{(3)}$  and  $\check{\theta}_{(2)}$  by

$$\check{\theta}_{(3)}(j) = \begin{cases} \tilde{\theta}_{(3)}(j) + \delta_3, & j \in S_3, \\ 0, & j \notin S_3, \end{cases} \quad \text{and} \quad \check{\theta}_{(2)}(j) = \begin{cases} \tilde{\theta}_{(2)}(j) + \delta_3 + \delta_2, & j \in S_2, \\ 0, & j \notin S_2, \end{cases}$$

respectively. Letting

$$\hat{\boldsymbol{\theta}} = \tilde{\boldsymbol{\theta}}_{(1)} + \check{\boldsymbol{\theta}}_{(2)} + \check{\boldsymbol{\theta}}_{(3)}, \tag{52}$$

it can be seen that

$$\hat{\theta}(j) = \begin{cases} \theta_{(1)}(j), & j \in S_1, \\ \tilde{\theta}_{(2)}(j) + \delta_3 + \delta_2, & j \in S_2, \\ \tilde{\theta}_{(3)}(j) + \delta_3, & j \in S_3. \end{cases}$$

Step 2. Let  $\delta_3^* = \tilde{\theta}_{(1)}^*(t_1) - \tilde{\theta}_{(3)}^*(t_1), \delta_2^* = \tilde{\theta}_{(3)}^*(t_2) - \tilde{\theta}_{(2)}^*(t_2)$ . Define a new true parameter  $\check{\theta}^*$  by shifting  $\theta^*$  via

$$\check{\boldsymbol{\theta}}^{*}(j) = \begin{cases} \tilde{\boldsymbol{\theta}}^{*}_{(1)}(j), & j \in S_{1}, \\ \tilde{\boldsymbol{\theta}}^{*}_{(2)}(j) + \delta_{3}^{*} + \delta_{2}^{*}, & j \in S_{2}, \\ \tilde{\boldsymbol{\theta}}^{*}_{(3)}(j) + \delta_{3}^{*}, & j \in S_{3}. \end{cases}$$

It can be verified that  $\check{\theta}^* = \theta^* + (\tilde{\theta}^*(t_1) - \theta^*(t_1))\mathbf{1}_n$ , i.e.,  $\check{\theta}^*$  is a shift of  $\theta^*$ . To show this, it suffices to show that for all  $j \in [n]$ ,

$$\check{\boldsymbol{\theta}}^*(j) - \boldsymbol{\theta}^*(j) = \widetilde{\boldsymbol{\theta}}^*(t_1) - \boldsymbol{\theta}^*(t_1).$$
(53)

In fact, for  $j \in S_1$ , since  $\tilde{\theta}^*_{(1)}(I_1)$  is a shift of  $\theta^*(I_1)$ , Equation (53) holds immediately by the definition of  $\check{\theta}^*$ . For  $j \in S_3$ , we have

$$\tilde{\boldsymbol{\theta}}^*(j) - \boldsymbol{\theta}^*(j) = \tilde{\boldsymbol{\theta}}^*_{(3)}(j) + \tilde{\boldsymbol{\theta}}^*_{(1)}(t_1) - \tilde{\boldsymbol{\theta}}^*_{(3)}(t_1) - \boldsymbol{\theta}^*(j).$$

Since  $t_1 \in I_3$  and  $\tilde{\theta}^*_{(1)}(I_3)$  is a shift of  $\theta^*(I_3)$ , it holds that  $\tilde{\theta}^*_{(3)}(j) - \theta^*(j) = \tilde{\theta}^*_{(3)}(t_1) - \theta^*(t_1)$  and Equation (53) follows. For  $j \in S_2$ , we have

$$\begin{split} \check{\boldsymbol{\theta}}^{*}(j) - \boldsymbol{\theta}^{*}(j) &= \tilde{\boldsymbol{\theta}}^{*}_{(2)}(j) + \tilde{\boldsymbol{\theta}}^{*}_{(1)}(t_{1}) - \tilde{\boldsymbol{\theta}}^{*}_{(3)}(t_{1}) + \tilde{\boldsymbol{\theta}}^{*}_{(3)}(t_{2}) - \tilde{\boldsymbol{\theta}}^{*}_{(2)}(t_{2}) - \boldsymbol{\theta}^{*}(j) \\ &= \tilde{\boldsymbol{\theta}}^{*}_{(2)}(j) - \boldsymbol{\theta}^{*}(j) + \tilde{\boldsymbol{\theta}}^{*}_{(3)}(t_{2}) - \tilde{\boldsymbol{\theta}}^{*}_{(2)}(t_{2}) + \tilde{\boldsymbol{\theta}}^{*}_{(1)}(t_{1}) - \tilde{\boldsymbol{\theta}}^{*}_{(3)}(t_{1}). \end{split}$$

Since  $t_2 \in I_2$  and  $\tilde{\theta}^*_{(2)}(I_2)$  is a shift of  $\theta^*(I_2)$ , it holds that  $\tilde{\theta}^*_{(2)}(j) - \theta^*(j) = \tilde{\theta}^*_{(2)}(t_2) - \theta^*(t_2)$  and thus

$$\check{\boldsymbol{\theta}}^*(j) - \boldsymbol{\theta}^*(j) = \tilde{\boldsymbol{\theta}}^*_{(3)}(t_2) - \boldsymbol{\theta}^*(t_2) + \tilde{\boldsymbol{\theta}}^*_{(1)}(t_1) - \tilde{\boldsymbol{\theta}}^*_{(3)}(t_1)$$

Again, since  $t_1, t_2 \in I_3$ , we have  $\tilde{\theta}^*_{(3)}(t_2) - \theta^*(t_2) = \tilde{\theta}^*_{(3)}(t_1) - \theta^*(t_1)$  and Equation (53) follows.

Step 3. Now we are ready to show the conclusion of the proposition. To analyze the error, we first notice that for any  $\mathbf{v}, \mathbf{u} \in \mathbb{R}^n$  and  $a \in \mathbb{R}$ ,

$$d_{\infty}(\mathbf{u}, \mathbf{v}) = d_{\infty}(\mathbf{u}, \mathbf{v} + a\mathbf{1}_n) \le \|\mathbf{u} - (\mathbf{v} + a\mathbf{1}_n)\|_{\infty} + \frac{1}{n} \sum_{i=1}^n |u_i - (v_i + a)| \le 2\|\mathbf{u} - (\mathbf{v} + a\mathbf{1}_n)\|_{\infty}$$

Since  $\check{\theta}^*$  is a shift of  $\theta^*$ , we have

$$d_{\infty}(\hat{\boldsymbol{\theta}}, \boldsymbol{\theta}^*) \leq 2 \|\hat{\boldsymbol{\theta}} - \check{\boldsymbol{\theta}}^*\|_{\infty}.$$

For  $j \in S_1$ ,

$$|\hat{\boldsymbol{\theta}}(j) - \check{\boldsymbol{\theta}}^*(j)| = |\tilde{\boldsymbol{\theta}}_{(1)}(j) - \tilde{\boldsymbol{\theta}}^*_{(1)}(j)| \le \|\hat{\boldsymbol{\theta}}_{(1)} - \boldsymbol{\theta}^*_{(1)}\|_{\infty}$$

For  $j \in S_3$ ,

$$|\hat{\theta}(j) - \check{\theta}^{*}(j)| = |\tilde{\theta}_{(3)}(j) - \tilde{\theta}^{*}_{(3)}(j)| + |\delta_{3} - \delta_{3}^{*}| \le 2 \|\hat{\theta}_{(1)} - \theta^{*}_{(1)}\|_{\infty} + \|\hat{\theta}_{(3)} - \theta^{*}_{(3)}\|_{\infty}$$

For  $j \in S_2$ .

$$\begin{aligned} |\boldsymbol{\theta}(j) - \boldsymbol{\theta}^{*}(j)| &= |\boldsymbol{\theta}_{(2)}(j) - \boldsymbol{\theta}_{(2)}^{*}(j)| + |\delta_{3} - \delta_{3}^{*}| + |\delta_{2} - \delta_{2}^{*}| \\ &\leq \|\hat{\boldsymbol{\theta}}_{(1)} - \boldsymbol{\theta}_{(1)}^{*}\|_{\infty} + 2\|\hat{\boldsymbol{\theta}}_{(2)} - \boldsymbol{\theta}_{(2)}^{*}\|_{\infty} + 2\|\hat{\boldsymbol{\theta}}_{(3)} - \boldsymbol{\theta}_{(3)}^{*}\|_{\infty} \end{aligned}$$

Therefore by definition of  $\|\cdot\|_{\infty}$  and Equation (51),

$$\begin{aligned} \|\hat{\boldsymbol{\theta}} - \check{\boldsymbol{\theta}}^*\|_{\infty} &\leq 2(\|\hat{\boldsymbol{\theta}}_{(1)} - \boldsymbol{\theta}_{(1)}^*\|_{\infty} + \|\hat{\boldsymbol{\theta}}_{(2)} - \boldsymbol{\theta}_{(2)}^*\|_{\infty} + \|\hat{\boldsymbol{\theta}}_{(3)} - \boldsymbol{\theta}_{(3)}^*\|_{\infty}) \\ &= 2(d_{\infty}(\hat{\boldsymbol{\theta}}_{(1)}, \boldsymbol{\theta}_{(1)}^*) + d_{\infty}(\hat{\boldsymbol{\theta}}_{(2)}, \boldsymbol{\theta}_{(2)}^*) + d_{\infty}(\hat{\boldsymbol{\theta}}_{(3)}, \boldsymbol{\theta}_{(3)}^*)), \end{aligned}$$

and we have

$$\frac{1}{4}d_{\infty}(\hat{\theta}, \theta^{*}) \leq d_{\infty}(\hat{\theta}_{(1)}, \theta^{*}_{(1)}) + d_{\infty}(\hat{\theta}_{(2)}, \theta^{*}_{(2)}) + d_{\infty}(\hat{\theta}_{(3)}, \theta^{*}_{(3)}).$$

**Lemma 23.** Given a d-Cayley graph, where  $(i, j) \in E$  if and only if  $i - j \equiv k \pmod{n}$  with  $-d \leq k \leq d$ ,  $k \neq 0$ . It satisfies  $\lambda_2(\mathcal{L}_{\mathbf{A}}) \approx d^3/n^2$ .

*Proof.* By definition, a *d*-Cayley graph is a 2*d*-regular graph, and it's well known that (see, e.g. Brouwer and Haemers, 2012) the spectra of its adjacency matrix  $\mathbf{A}$  is given by

$$\lambda_j(\mathbf{A}) = \sum_{k=1}^d (\zeta_j^k + \zeta_{-j}^k), \quad \zeta_j := \cos \frac{2\pi j}{n} + \sqrt{-1} \sin \frac{2\pi j}{n},$$

for  $j = 1, \dots, n$ . Thus,  $\lambda_2(\mathcal{L}_{\mathbf{A}}) = 2d - 2\sum_{k=1}^d \cos(\frac{2\pi k}{n})$ . Since  $\cos(\frac{2\pi k}{n}) = 1 - 2\sin^2\frac{\pi}{n}k$  and for  $k \le d < 0.5n$ ,  $\sin\frac{\pi}{n}k \in (0.5\frac{\pi}{n}k, \frac{\pi}{n}k)$ , we have

$$\lambda_2(\mathcal{L}_{\mathbf{A}}) = c' 4\pi^2 / n^2 \sum_{k=1}^d k^2 = c d^3 / n^2,$$

for some factor  $c \in (2\pi^2/3, 4\pi^2/3)$ .

_	 	

### A.6 SPECIAL CASES OF COMPARISON GRAPHS

By Theorem 1, for the estimator  $\hat{\theta}_{\rho}$  to be consistent, L needs to be sufficiently large. We can check some common types of comparison graph topologies and see in what order the necessary sample complexity  $N_{\text{comp}} = |E|L$  needs to be, to achieve consistency. To simplify results, we assume  $e^{2\kappa_E} \leq \log n$ . Spectral properties of graphs listed here can be found in well-known textbooks (Brouwer and Haemers, 2012). Shah et al. (2016) provide analogous comparisons. Per Section 2.2 we include results for the *d*-Caley graphs, and expander graphs here. For reader convenience other results from Section 2.2 are also noted below.

**Complete graph:** In this case,  $\lambda_2(\mathcal{L}_{\mathbf{A}}) = n_{\max} = n_{\min} = n - 1$ . Thus, we need  $e^{2\kappa_E} \log n/n = o(L)$ . Hence  $L = \Omega(1)$  and  $N_{\text{comp}} = \Omega(n^2)$ .

**Expander graph:** If the comparison graph is a *d*-regular expander graph with edge expansion (or Cheeger number) coefficient  $\phi$ , then  $\lambda_2(\mathcal{L}_{\mathbf{A}}) \ge \phi^2/(2d)$  (Alon et al., 2008),  $n_{\max} = n_{\min} = d$ . Here  $\phi$  is defined by  $\phi := \min_{|S|} e(S, T)/|S|$  where  $\{S, T\}$  is a partition of the vertex set and  $|S| \le |T|$ . We need  $d^2 e^{2\kappa_E}/\phi^4 \cdot (e^{2\kappa_E}n \lor d\log n) = o(L)$ , so  $N_{\text{comp}} = \Omega(nd^3 e^{2\kappa_E}/\phi^4 \cdot (e^{2\kappa_E}n \lor d\log n))$ .

**Complete bipartite graph:** If the comparison graph has two partitioned sets of size  $m_1$  and  $m_2$  such that  $m_1 \leq m_2$ , then  $\lambda_2(\mathcal{L}_{\mathbf{A}}) = m_1$ ,  $n_{\max} = m_2$ ,  $n_{\min} = m_1$ . We need  $e^{2\kappa_E}m_2/m_1^2 \cdot [(e^{2\kappa_E}nm_2/m_1^2) \vee \log n] = o(L)$ . When  $m_1 = \Omega(n)$ , we have  $N_{\text{comp}} = \Omega(n^2)$ .

*d*-Cayley graph:  $(i, j) \in E$  if and only if  $i - j \equiv k \pmod{n}$  with  $-d \leq k \leq d, k \neq 0$ . It is a 2*d*-regular graph, and  $\lambda_2(\mathcal{L}_{\mathbf{A}}) \approx d^3/n^2$  (see Appendix A.5),  $n_{\max} = n_{\min} = 2d$ . Thus, we need  $e^{2\kappa_E} n^4/d^6 \cdot (e^{2\kappa_E} n \vee 2d \log n) = o(L)$ , so  $N_{\text{comp}} = \Omega(e^{2\kappa_E} n^5/d^5 \cdot (e^{2\kappa_E} n \vee 2d \log n))$  for d = o(n) and  $N_{\text{comp}} = \Omega(n^2)$  for  $d = \Omega(n)$ .

**Path or Cycle graph:** When comparisons occur based on a path or cycle comparison graph, then by Proposition 3,  $\|\hat{\theta}_0 - \theta^*\|_{\infty} \leq e^{\kappa_E} \sqrt{\frac{n \log n}{L}}$ . Thus, we need  $e^{2\kappa_E} n \log n = o(L)$  and  $N_{\text{comp}} = \Omega(e^{2\kappa_E} n^2 \log n)$ .

**Star graph:** A star graph on *n* node is a tree graph with diameter D = 1. By Proposition 4, we have  $\|\hat{\theta}_0 - \theta^*\|_{\infty} \lesssim e^{\kappa_E} \sqrt{\frac{\log n}{L}}$ . Thus, we need  $e^{2\kappa_E} \log n = o(L)$  and  $N_{\text{comp}} = \Omega(e^{2\kappa_E} n \log n)$ .

**Barbell graph:** It contains two size-n/2 complete sub-graphs connected by 1 edge, so  $\lambda_2(\mathcal{L}_{\mathbf{A}}) \simeq 1/n$ ,  $n_{\max} = n/2$ ,  $n_{\min} = n/2 - 1$ . We need  $e^{2\kappa_E} n^3 \log n = o(L)$ , and  $N_{\text{comp}} = e^{2\kappa_E} n^5 \log n$ .

### A.7 UPPER BOUND FOR UNREGULARIZED/VANILLA MLE

### A.7.1 Main theorem

The unregularized or vanilla MLE is defined as

$$\hat{\boldsymbol{\theta}} := \underset{\boldsymbol{\theta} \in \mathbb{R}^n: \ \mathbf{1}_n^{\top} \boldsymbol{\theta} = 0}{\arg\min} \ \ell(\boldsymbol{\theta}; \mathbf{y}), \tag{54}$$

where  $\ell(\boldsymbol{\theta}; \mathbf{y})$  is the negative log-likelihood, given by

$$\ell(\boldsymbol{\theta}; \mathbf{y}) \coloneqq -\sum_{1 \leq i < j \leq n} A_{ij} \left\{ \bar{y}_{ij} \log \psi(\theta_i - \theta_j) + (1 - \bar{y}_{ij}) \log[1 - \psi(\theta_i - \theta_j)] \right\},\tag{55}$$

and  $t \in \mathbb{R} \mapsto \psi(t) = 1/[1 + e^{-t}]$  the sigmoid function. To make the expressions of results simpler, we consider the parameter range  $\kappa \leq n$  and  $\kappa_E \leq \log n$  as discussed in the comments after Theorem 1.

**Theorem 24** (Vanilla MLE). Assume the BTL model with parameter  $\boldsymbol{\theta}^* = (\theta_1^*, \dots, \theta_n^*)^\top$  such that  $\mathbf{1}_n^\top \boldsymbol{\theta}^* = 0$  and a comparison graph  $\mathcal{G} = \mathcal{G}([n], E)$  with adjacency matrix  $\mathbf{A}$ , algebraic connectivity  $\lambda_2(\mathcal{L}_{\mathbf{A}})$  and maximum and minimum degrees  $n_{\max}$  and  $n_{\min}$ , respectively. Suppose that each pair of items  $(i, j) \in E$  are compared L times. Let  $\kappa = \max_{i,j} |\theta_i^* - \theta_j^*|$  and  $\kappa_E = \max_{(i,j)\in E} |\theta_i^* - \theta_j^*|$ . Assume that  $\mathcal{G}$  is connected, or equivalently,  $\lambda_2(\mathcal{L}_A) > 0$ . In addition, assume that 1.  $\lambda_2(\mathcal{L}_A)^2 L > Ce^{2\kappa_E} \max\{n_{\max} \log n, e^{2\kappa_E} n \frac{n_{\max}^2}{n_{\min}^2}\}$  for some large constant C > 0, and 2.  $\lambda_2(\mathcal{L}_{\mathbf{A}}) \geq 2e^{2\kappa_E} n_{\max}/n_{\min}$ . Then, with probability at least  $1 - O(n^{-5})$ , the unregularized MLE  $\hat{\boldsymbol{\theta}}$  from (54) satisfies

$$\|\hat{\theta} - \theta^*\|_{\infty} \lesssim e^{\kappa_E} \sqrt{\frac{n_{\max} \log n}{L n_{\min}^2}} + s \sqrt{\frac{n_{\max}}{L}} \left[ 1 + \frac{e^{\kappa_E} \sqrt{\log n}}{n_{\min}} + s \sqrt{\frac{n}{n_{\max}}} \right],\tag{56}$$

where  $s := \frac{e^{2\kappa_E} n_{\max}}{\lambda_2 n_{\min}}$ , and

$$\|\hat{\boldsymbol{\theta}} - \boldsymbol{\theta}^*\|_2 \lesssim \frac{e^{\kappa_E}}{\lambda_2(\mathcal{L}_{\mathbf{A}})} \sqrt{\frac{n_{\max}n}{L}},\tag{57}$$

provided that  $L \leq n^5$ ,  $\kappa < n$ ,  $\kappa_E \leq \log n$ , and the right hand side of Equation (56) is smaller than a sufficiently small constant C > 0.

Remark 4. The expression of the  $\ell_{\infty}$  bound looks messy, but in the ER(n, p) case it reduces to the same form as the upper bound of the regularized MLE in Corollary 2. Moreover, for vanilla MLE we require an additional pure topological assumption  $\lambda_2(\mathcal{L}_{\mathbf{A}}) \geq 2e^{2\kappa_E} n_{\max}/n_{\min}$ , which is stringent in some sense as it exclude many graphs with small  $n_{\min}$ . But for such graphs with high degree heterogeneity  $n_{\max}/n_{\min}$ , it's reasonable that we need some regularity in our objective function. We believe that this condition can be weakened, and the  $\ell_{\infty}$  upper bound can be improved or tightened by improving the proof techniques, which can be a good future direction for researchers.

To prove Theorem 24, we need two lemmas, Lemma 25 anbd 26.

**Lemma 25.** Under the setting of Theorem 24, it holds with probability at least  $1 - O(n^{-5})$  that

$$\|\hat{\boldsymbol{\theta}} - \boldsymbol{\theta}^*\|_{\infty} \le 5. \tag{58}$$

Following Chen et al. (2020), we decompose the full negative loglikelihood function as

$$\ell_n(\boldsymbol{\theta}) = \ell_n^{(-m)}\left(\boldsymbol{\theta}_{-m}\right) + \ell_n^{(m)}\left(\boldsymbol{\theta}_{-m}\right),\tag{59}$$

where  $\theta_m \in \mathbb{R}$  is the *m*-th entry of  $\theta$  and  $\theta_{-m} \in \mathbb{R}^{n-1}$  is the subvector containing the rest of entries, and the two functions are given by

$$\ell_n^{(-m)}\left(\boldsymbol{\theta}_{-m}\right) = \sum_{1 \le i < j \le n: i, j \ne m} A_{ij} \left[ \bar{y}_{ij} \log \frac{1}{\psi\left(\theta_i - \theta_j\right)} + \left(1 - \bar{y}_{ij}\right) \log \frac{1}{1 - \psi\left(\theta_i - \theta_j\right)} \right],$$
$$\ell_n^{(m)}\left(\theta_m | \boldsymbol{\theta}_{-m}\right) = \sum_{j \in [n] \setminus \{m\}} A_{mj} \left[ \bar{y}_{mj} \log \frac{1}{\psi\left(\theta_m - \theta_j\right)} + \left(1 - \bar{y}_{mj}\right) \log \frac{1}{1 - \psi\left(\theta_m - \theta_j\right)} \right].$$

Let  $H^{(-m)} := \nabla^2 \ell_n^{(-m)}(\ell_{-m})$ , and

$$\boldsymbol{\theta}_{-m}^{(m)} = \operatorname*{argmin}_{\boldsymbol{\theta}_{-m}: \|\boldsymbol{\theta}_{-m} - \boldsymbol{\theta}_{-m}^*\|_{\infty \leq 5}} \ell_n^{(-m)} \left(\boldsymbol{\theta}_{-m}\right).$$

**Lemma 26.** Under the setting of Theorem 24, it holds with probability at least  $1 - O(n^{-9})$  that

$$\max_{m \in [n]} \|\theta_{-m}^{(m)} - \theta_{-m}^* - a_m I_{n-1}\|_2^2 \le C \frac{e^{2\kappa_E} n_{\max} n}{L\lambda_2 (\mathcal{L}_A)^2}$$
(60)

for some constant C > 0, where  $a_m = \operatorname{avg}\left(\theta_{-m}^{(m)} - \boldsymbol{\theta}_{-m}^*\right) := \frac{1}{n-1} \mathbf{1}_{n-1}^{\top} \left(\theta_{-m}^{(m)} - \boldsymbol{\theta}_{-m}^*\right).$ 

Proof of Theorem 24. Again we define the leave-one-out negative log-likelihood as

$$\ell_{n}^{(m)}(\theta) = \sum_{1 \le i < j \le n: i, j \ne m} A_{ij} \left[ \bar{y}_{ij} \log \frac{1}{\psi(\theta_{i} - \theta_{j})} + (1 - \bar{y}_{ij}) \log \frac{1}{1 - \psi(\theta_{i} - \theta_{j})} \right] \\ + \sum_{i \in [n] \setminus \{m\}} A_{mj} \left[ \psi(\theta_{i}^{*} - \theta_{m}^{*}) \log \frac{1}{\psi(\theta_{i} - \theta_{m})} + \psi(\theta_{m}^{*} - \theta_{i}^{*}) \log \frac{1}{\psi(\theta_{m} - \theta_{i})} \right],$$
(61)

For the  $\ell_2$  bound, notice that by Taylor expansion

$$\ell_n(\hat{\theta}) = \ell_n(\theta^*) + (\hat{\theta} - \theta^*)^T \nabla \ell_n(\theta^*) + \frac{1}{2} (\hat{\theta} - \theta^*)^T H(\xi) (\hat{\theta} - \theta^*)$$

where  $\xi$  is a convex combination of  $\hat{\theta}$  and  $\theta^*$ . By Lemma 25, we have  $\|\hat{\theta} - \theta^*\|_{\infty} \leq 5$  and hence  $\|\xi - \theta^*\|_{\infty} \leq 5$ . By Lemma 10, we have  $\frac{1}{2}(\hat{\theta} - \theta^*)^T H(\xi)(\hat{\theta} - \theta^*) \geq ce^{-\kappa_E}\lambda_2 \|\hat{\theta} - \theta^*\|_2^2$  for some constant c > 0. By the fact that  $\ell_n(\theta^*) \geq \ell_n(\hat{\theta})$ , Cauchy-Schwartz inequality, and Lemma 9, we have

$$\|\hat{\boldsymbol{\theta}} - \boldsymbol{\theta}^*\|_2 \lesssim rac{e^{\kappa_E}}{\lambda_2} \|
abla \ell(\boldsymbol{\theta}^*)\|_2 \leq rac{e^{\kappa_E}}{\lambda_2} \sqrt{rac{n_{\max}n}{L}}.$$

For the  $\ell_{\infty}$  bound, the proof can be sketched as following steps.

- 0. By Lemma 25,  $\|\hat{\theta} \theta^*\|_{\infty} \le 5$  with probability at least  $1 O(n^{-5})$ .
- 1. By Lemma 26, it holds with probability exceeding  $1 O(n^{-9})$  that,

$$\max_{m \in [n]} \|\theta_{-m}^{(m)} - \theta_{-m}^* - a_m \mathbf{1}_{n-1}\|_2^2 \le C \frac{e^{2\kappa_E} n_{\max} n}{L\lambda_2 (\mathcal{L}_A)^2}$$

where 
$$a_m = \operatorname{avg}\left(\theta_{-m}^{(m)} - \boldsymbol{\theta}_{-m}^*\right) := \frac{1}{n-1} \mathbf{1}_{n-1}^{\top} \left(\theta_{-m}^{(m)} - \boldsymbol{\theta}_{-m}^*\right).$$

2. Show that on the same event,

$$\max_{m \in [n]} \|\theta_{-m}^{(m)} - \widehat{\theta}_{-m} - a_m \mathbf{1}_{n-1}\|_2^2 \leq C_1 \frac{\max_{m \in [n]} \sum_{i \in \mathcal{N}(m)} (\bar{y}_{mi} - \psi (\theta_m^* - \theta_i^*))^2}{\lambda_2 (\mathcal{L}_A)^2 e^{-2\kappa_E}} + C_1 \frac{e^{2\kappa_E} n_{\max}}{\lambda_2 (\mathcal{L}_A)^2} \|\widehat{\theta} - \theta^*\|_{\infty}^2.$$
(62)

Following the same arguments towards Equation (74), we can get

$$\|\boldsymbol{\theta}_{-m}^{(m)} - \hat{\boldsymbol{\theta}}_{-m} - \bar{a}_m \mathbf{1}_{n-1}\|_2^2 \le \frac{e^{2\kappa_E}}{c^2 \lambda_2 (\mathcal{L}_A)^2} \|\nabla \ell_n^{(-m)}(\hat{\boldsymbol{\theta}}_{-m})\|_2^2.$$

By Equation (59), for each  $i \in [n] \setminus \{m\}$ , we have

$$\frac{\partial}{\partial \boldsymbol{\theta}_{i}} \ell_{n}^{(-m)}\left(\boldsymbol{\theta}_{-m}\right) = \frac{\partial}{\partial \boldsymbol{\theta}_{i}} \ell_{n}(\boldsymbol{\theta}) - \frac{\partial}{\partial \boldsymbol{\theta}_{i}} \ell_{n}^{(m)}\left(\boldsymbol{\theta}_{m} \mid \boldsymbol{\theta}_{-m}\right),$$

Using the fact that  $\nabla \ell_n(\hat{\theta}) = 0$ , we get

$$\frac{\partial}{\partial \theta_{i}} \ell_{n}^{(-m)} \left(\boldsymbol{\theta}_{-m}\right)_{|\boldsymbol{\theta} = \widehat{\boldsymbol{\theta}}} = -\frac{\partial}{\partial \theta_{i}} \ell_{n}^{(m)} \left(\boldsymbol{\theta}_{m} \mid \boldsymbol{\theta}_{-m}\right)|_{\boldsymbol{\theta} = \widehat{\boldsymbol{\theta}}} = -A_{mi} \left[ \bar{y}_{mi} - \psi(\widehat{\boldsymbol{\theta}}_{m} - \widehat{\boldsymbol{\theta}}_{i}) \right].$$

Therefore, we have

$$\begin{split} \|\nabla \ell_{n}^{(-m)}(\widehat{\theta}_{-m})\|_{2}^{2} &= \sum_{i \in [n] \setminus \{m\}} A_{mi} \left[ \bar{y}_{mi} - \psi(\widehat{\theta}_{m} - \widehat{\theta}_{i}) \right]^{2} \\ &\leq 2 \sum_{i \in [n] \setminus \{m\}} A_{mi} \left( \bar{y}_{mi} - \psi(\theta_{m}^{*} - \theta_{i}^{*}) \right)^{2} \\ &+ 2 \sum_{i \in [n] \setminus \{m\}} A_{mi} \left[ \psi(\theta_{m}^{*} - \theta_{i}^{*}) - \psi(\widehat{\theta}_{m} - \widehat{\theta}_{i}) \right]^{2} \\ &\leq 2 \sum_{i \in [n] \setminus \{m\}} A_{mi} \left( \bar{y}_{mi} - \psi(\theta_{m}^{*} - \theta_{i}^{*}) \right)^{2} + 2 \|\widehat{\theta} - \theta^{*}\|_{\infty}^{2} \sum_{i \in [n] \setminus \{m\}} A_{mi} \left( \bar{y}_{mi} - \psi(\theta_{m}^{*} - \theta_{i}^{*}) \right)^{2} + 4n_{\max} \|\widehat{\theta} - \theta^{*}\|_{\infty}^{2}. \end{split}$$

Now use the fact that  $\mathbf{1}_n^{\top} \boldsymbol{\theta}^* = \mathbf{1}_n^{\top} \hat{\boldsymbol{\theta}} = 0$ , we have

$$\|a_m \mathbf{1}_{n-1} - \bar{a}_m \mathbf{1}_{n-1}\|_2^2 = (n-1)[\operatorname{avg}(\widehat{\theta}_{-m} - \theta_{-m}^*)]^2 = \frac{(\widehat{\theta}_m - \theta_m^*)^2}{n-1} \le \frac{\|\widehat{\theta} - \theta^*\|_{\infty}^2}{n-1}$$

These results, together with the fact that  $\lambda_2(\mathcal{L}_{\mathbf{A}}) \leq 2n_{\max} \leq 2n$ , give Equation (62). 3. Show that on the same event,

$$\|\widehat{\theta} - \theta^*\|_{\infty} \cdot C_4 e^{-\kappa_E} n_{\min} \leq \max_{m \in [n]} |\sum_{i \in \mathcal{N}(m)} (\bar{y}_{mi} - \psi (\theta^*_m - \theta^*_i))| + \sqrt{n_{\max}} \max_{m \in [n]} \|\theta^{(m)}_{-m} - \theta^*_{-m} - a_m \mathbf{1}_{n-1}\|_2 + \sqrt{n_{\max}} \max_{m \in [n]} \|\theta^{(m)}_{-m} - \widehat{\theta}_{-m} - a_m \mathbf{1}_{n-1}\|_2.$$
(63)

First, define two univariate functions as some proxy of gradient and hessian:

$$g^{(m)}(\theta_m \mid \boldsymbol{\theta}_{-m}) = \frac{\partial}{\partial \theta_m} \ell_n^{(m)}(\theta_m \mid \boldsymbol{\theta}_{-m}) = -\sum_{i \in [n] \setminus \{m\}} A_{mi}(\bar{y}_{mi} - \psi(\theta_m - \theta_i))$$
$$h^{(m)}(\theta_m \mid \boldsymbol{\theta}_{-m}) = \frac{\partial^2}{\partial \theta_m^2} \ell_n^{(m)}(\theta_m \mid \boldsymbol{\theta}_{-m}) = \sum_{i \in [n] \setminus \{m\}} A_{mi}\psi(\theta_m - \theta_i)\psi(\theta_i - \theta_m).$$

By the definition of  $\hat{\theta}$  and the shift invariance of  $\ell_n$ , we have  $\ell_n(\hat{\theta}) \leq \ell_n(\theta)$  for any  $\theta \in \mathbb{R}^n$ , thus

$$\ell_n^{(m)}(\theta_m^* \mid \hat{\boldsymbol{\theta}}_{-m}) + \ell_n^{(-m)}(\hat{\boldsymbol{\theta}}_{-m}) \ge \ell_n(\hat{\boldsymbol{\theta}}).$$

This implies

$$\ell_n^{(m)}(\theta_m^* \mid \hat{\theta}_{-m}) \ge \ell_n^{(m)}(\hat{\theta}_m \mid \hat{\theta}_{-m}) \\ = \ell_n^{(m)}(\theta_m^* \mid \hat{\theta}_{-m}) + (\hat{\theta}_m - \theta_m^*)g^{(m)}(\theta_m^* \mid \hat{\theta}_{-m}) + \frac{1}{2}(\hat{\theta}_m - \theta_m^*)^2 h^{(m)}(\xi \mid \hat{\theta}_{-m}),$$

where  $\xi$  is a convex combination of  $\theta_m^*$  and  $\hat{\theta}_m$ . By Lemma 25, we have  $|\xi - \theta_m^*| \le |\hat{\theta}_m - \theta_m^*| \le 5$ . Thus for any  $i \ne m$  it holds that  $|\xi - \hat{\theta}_i| \le |\xi - \theta_m^*| + |\theta_m^* - \theta_i^*| + |\hat{\theta}_i - \theta_i^*| \le 10 + \kappa$ . By definition of  $h^{(m)}$ , we have  $\frac{1}{2}h^{(m)}(\xi|\hat{\theta}_{-m}) \ge c_2 e^{-\kappa_E} n_{\min}$  for some constant  $c_2 > 0$ . Therefore, we get

$$(\hat{\theta}_m - \theta_m^*)^2 \le \frac{e^{2\kappa_E}}{(c_2 n_{\min})^2} |g^{(m)}(\theta_m^* \mid \hat{\theta}_{-m})|^2.$$
(64)

To bound  $|g^{(m)}(\theta_m^* \mid \hat{\pmb{\theta}}_{-m})|,$  we decompose it as

$$|g^{(m)}(\theta_m^* \mid \hat{\theta}_{-m})| = \left| \sum_{i \in [n] \setminus \{m\}} A_{mi}(\bar{y}_{mi} - \psi(\theta_m^* - \hat{\theta}_i)) \right|$$

$$\leq \left| \sum_{i \in [n] \setminus \{m\}} A_{mi}(\bar{y}_{mi} - \psi(\theta_m^* - \theta_i^*)) \right|$$
(65)

+ 
$$\left| \sum_{i \in [n] \setminus \{m\}} A_{mi}(\psi(\theta_m^* - \theta_i^*) - \psi(\theta_m^* - \theta_i^{(m)} + a_m)) \right|$$
 (66)

$$+\left|\sum_{i\in[n]\setminus\{m\}}A_{mi}(\psi(\theta_m^*-\theta_i^{(m)}+a_m)-\psi(\theta_m^*-\widehat{\theta}_i))\right|.$$
(67)

By Cauchy-Schwartz inequality, we can bound (66) and (67) by

$$\left|\sum_{i\in[n]\setminus\{m\}} A_{mi}(\psi(\theta_m^*-\theta_i^*)-\psi(\theta_m^*-\theta_i^{(m)}+a_m))\right|^2 \le n_{\max} \|\boldsymbol{\theta}_{-m}^{(m)}-\boldsymbol{\theta}_{-m}^*-a_m \mathbf{1}_{n-1}\|_2^2,$$
$$\left|\sum_{i\in[n]\setminus\{m\}} A_{mi}(\psi(\theta_m^*-\theta_i^{(m)}+a_m)-\psi(\theta_m^*-\widehat{\theta}_i))\right|^2 \le n_{\max} \|\boldsymbol{\theta}_{-m}^{(m)}-\widehat{\boldsymbol{\theta}}_{-m}-a_m \mathbf{1}_{n-1}\|_2^2.$$

Plugging these bounds into Equation (64) and taking maximum over  $m \in [n]$  give the desired bound (63). 4. Plug (63) back into (62) and get

$$\begin{split} \max_{m \in [n]} \|\theta_{-m}^{(m)} - \widehat{\theta}_{-m} - a_m \mathbf{1}_{n-1}\|_2^2 &\lesssim \frac{e^{2\kappa_E}}{\lambda_2 (\mathcal{L}_A)^2} \max_m \sum_{i \in \mathcal{N}(m)} (\bar{y}_{mi} - \psi_{mi}^*)^2 \\ &+ \frac{e^{4\kappa_E}}{\lambda_2 (\mathcal{L}_A)^2} \frac{n_{\max}}{n_{\min}^2} \max_{m \in [n]} |\sum_{i \in \mathcal{N}(m)} (\bar{y}_{mi} - \psi_{mi}^*)|^2 \\ &+ \frac{e^{4\kappa_E}}{\lambda_2 (\mathcal{L}_A)^2} \frac{n_{\max}^2}{n_{\min}^2} \max_{m \in [n]} \|\theta_{-m}^{(m)} - \theta_{-m}^* - a_m \mathbf{1}_{n-1}\|_2^2 \\ &+ \frac{e^{4\kappa_E}}{\lambda_2 (\mathcal{L}_A)^2} \frac{n_{\max}^2}{n_{\min}^2} \max_{m \in [n]} \|\theta_{-m}^{(m)} - \hat{\theta}_{-m} - a_m \mathbf{1}_{n-1}\|_2^2. \end{split}$$

as we assume  $\frac{e^{2\kappa_E}}{\lambda_2(\mathcal{L}_A)} \frac{n_{\max}}{n_{\min}} \leq \frac{1}{2}$ , we have

$$\max_{m\in[n]} \|\theta_{-m}^{(m)} - \widehat{\theta}_{-m} - a_m \mathbf{1}_{n-1}\|_2^2 \lesssim \frac{e^{2\kappa_E} (\log n + n_{\max})}{\lambda_2 (\mathcal{L}_A)^2 L} + \frac{e^{4\kappa_E}}{\lambda_2 (\mathcal{L}_A)^2} \frac{n_{\max}^2}{n_{\min}^2} \frac{\log n}{L} + \frac{e^{4\kappa_E}}{\lambda_2 (\mathcal{L}_A)^2} \frac{n_{\max}^2}{n_{\min}^2} \frac{e^{2\kappa_E} n_{\max} n}{\lambda_2 (\mathcal{L}_A)^2 L}.$$
(68)

5. Plug (68) back into (63) and we can get

$$\begin{aligned} \|\widehat{\theta} - \theta^*\|_{\infty}^2 &\lesssim \frac{e^{2\kappa_E}}{n_{\min}^2} \frac{n_{\max} \log n}{L} + \frac{e^{2\kappa_E} n_{\max}^2}{n_{\min}^2 n} \frac{e^{2\kappa_E} n_{\max} n}{\lambda_2 (\mathcal{L}_A)^2 L} \\ &+ \frac{e^{2\kappa_E} n_{\max}}{n_{\min}^2 \lambda_2 (\mathcal{L}_A)^2 L} \left[ e^{2\kappa_E} (\log n + n_{\max}) + \frac{e^{4\kappa_E} n_{\max}^2 \log n}{n_{\min}^2} + \frac{e^{6\kappa_E} n_{\max}^3 n}{\lambda_2 (\mathcal{L}_A)^2 n_{\min}^2} \right] \end{aligned}$$
(69)

One term can be reduced and the inequality becomes

$$\|\hat{\theta} - \theta^*\|_{\infty} \lesssim e^{\kappa_E} \sqrt{\frac{n_{\max} \log n}{L n_{\min}^2}} + e^{2\kappa_E} \sqrt{\frac{n_{\max}^3}{L \lambda_2 (\mathcal{L}_A)^2 n_{\min}^2}} \left[ 1 + e^{\kappa_E} \sqrt{\frac{\log n}{n_{\min}^2}} + e^{2\kappa_E} \sqrt{\frac{n_{\max} n}{\lambda_2 (\mathcal{L}_A)^2 n_{\min}^2}} \right].$$
(70)

### A.7.2 Proof of Lemmas

Proof of Lemma 25. We will use a gradient descent sequence defined by

$$\theta^{(t+1)} = \theta^{(t)} - \eta [\nabla \ell_n(\theta^{(t)}) + \rho \theta^{(t)}]$$

The leave-one-out negative log-likelihood is defined as

$$\begin{split} \ell_n^{(m)}(\theta) &= \sum_{1 \le i < j \le n: i, j \ne m} A_{ij} \left[ \bar{y}_{ij} \log \frac{1}{\psi\left(\theta_i - \theta_j\right)} + (1 - \bar{y}_{ij}) \log \frac{1}{1 - \psi\left(\theta_i - \theta_j\right)} \right] \\ &+ \sum_{i \in [n] \setminus \{m\}} A_{mi} \left[ \psi\left(\theta_i^* - \theta_m^*\right) \log \frac{1}{\psi\left(\theta_i - \theta_m\right)} + \psi\left(\theta_m^* - \theta_i^*\right) \log \frac{1}{\psi\left(\theta_m - \theta_i\right)} \right], \end{split}$$

so the leave-one-out gradient descent sequence is defined as

$$\theta^{(t+1,m)} = \theta^{(t,m)} - \eta [\nabla \ell_n^{(m)}(\theta^{(t,m)}) + \rho \theta^{(t,m)}].$$

We initialize both sequences by  $\theta^{(0)} = \theta^{(0,m)} = \theta^*$  and set  $\rho = \frac{1}{\kappa} \sqrt{\frac{n_{\max}}{L}}$  and step size  $\eta = \frac{1}{\lambda + n_{\max}}$ . We will show that under the assumption  $\lambda_2(\mathcal{L}_A)^2 L > Ce^{2\kappa_E} \max\{n_{\max} \log n, e^{2\kappa_E} nn_{\max}^2/n_{\min}^2\}$  for some large constant C > 0, we have

$$\max_{m \in [n]} \|\theta^{(t,m)} - \theta^{(t)}\|_{2} \leq f_{1} := C_{1} \frac{e^{\kappa_{E}}}{\lambda_{2}} \sqrt{\frac{n_{\max} \log n}{L}} \leq 1$$

$$\|\theta^{(t)} - \theta^{*}\|_{2} \leq f_{2} := C_{2} \frac{e^{\kappa_{E}}}{\lambda_{2}} \sqrt{\frac{n_{\max} n}{L}} \leq \sqrt{\frac{n}{\log n}}$$

$$\max_{m \in [n]} |\theta^{(t,m)}_{m} - \theta^{*}_{m}| \leq f_{3} := C_{3} \frac{e^{2\kappa_{E}}}{\lambda_{2}} \frac{n_{\max}}{n_{\min}} \sqrt{\frac{n}{L}} \leq 1.$$
(71)

A useful fact given that (71) holds is that

$$\|\theta^{(t,m)} - \theta^*\|_{\infty} \le f_1 + f_2.$$
(72)

We again have the Taylor expansion

$$\theta^{(t+1)} - \theta^{(t+1,m)} = [(1 - \eta\rho)I_n - \eta H(\xi)](\theta^{(t)} - \theta^{(t,m)}) - \eta [\nabla \ell_n(\theta^{(t,m)}) - \nabla \ell_n^{(m)}(\theta^{(t,m)})]$$

Now by the fact that  $\lambda_{\min,\perp}(H(\xi)) \ge c_0 e^{-\kappa} \lambda_2$ , we have

$$\| \left( (1 - \eta \rho) I_n - \eta H(\xi) \right) \left( \theta^{(t)} - \theta^{(t,m)} \right) \|_2 \le (1 - \eta \rho - c_1 \eta \lambda_2) \| \theta^{(t)} - \theta^{(t,m)} \|_2$$

for some constant  $c_1 > 0$  and the other term can be bounded as

$$\begin{aligned} \|\nabla \ell_n(\theta^{(t,m)}) - \nabla \ell_n^{(m)}(\theta^{(t,m)})\|_2^2 \\ &= \left[\sum_{j \in [n] \setminus \{m\}} A_{jm} \left(\bar{y}_{jm} - \psi \left(\theta_j^* - \theta_m^*\right)\right)\right]^2 + \sum_{j \in [n] \setminus \{m\}} A_{jm} \left(\bar{y}_{jm} - \psi \left(\theta_j^* - \theta_m^*\right)\right)^2 \\ &\leq C_1 \frac{1}{L} n_{\max} \log n + C_1 \frac{1}{L} (\log n + n_{\max}). \end{aligned}$$

Therefore, for

$$\|\theta^{(t+1)} - \theta^{(t+1,m)}\|_2 \le (1 - c_1 \eta \lambda_2) f_1 + \eta \sqrt{2C_1 \frac{1}{L} n_{\max} \log n} \le f_1$$

to hold, we need  $f_1 > C \frac{e^{\kappa_E}}{\lambda_2} \sqrt{\frac{n_{\max} \log n}{L}}$  for some sufficiently large positive constant C > 0. Next, we bound  $\|\theta^{(t+1)} - \theta^*\|$ . By Tarlor expansion,

$$\theta^{(t+1)} - \theta^* = \left( (1 - \eta \lambda) I_n - \eta H(\xi) \right) \left( \theta^{(t)} - \theta^* \right) - \eta \lambda \theta^* - \eta \nabla \ell_n \left( \theta^* \right).$$

Equation (41) becomes

$$\left((1-\eta\lambda)I_n-\eta H(\xi)\right)\left(\theta^{(t)}-\theta^*\right) \le \left(1-\eta\lambda-c_2\eta\lambda_2\right)\|\theta^{(t)}-\theta^*\|_2$$

and equation (42) becomes

$$\left\|\nabla \ell_n\left(\theta^*\right)\right\|_2^2 = \sum_{i=1}^n \left[\sum_{j\in[n]\setminus\{i\}} A_{ij}\left(\bar{y}_{ij} - \psi\left(\theta_i^* - \theta_j^*\right)\right)\right]^2 \le C_2 \frac{nn_{\max}}{L},$$

for some constants  $c_2, C_2 > 0$ . Therefore,

$$\|\theta^{(t+1)} - \theta^*\|_2 \le (1 - c_2 \eta \lambda_2) f_2 + \eta \sqrt{C_2 \frac{n n_{\max}}{L}} + \eta \lambda \|\theta^*\|_2.$$

For  $\|\theta^{(t+1)} - \theta^*\| \le f_2$  to hold, we need  $\frac{\lambda_2}{e^{\kappa_E}} f_2 > C \sqrt{\frac{n_{\max}n}{L}}$  for some sufficiently large constant C, which is guaranteed by the definition of  $f_2$ .

Next, we bound  $|\theta_m^{(t+1,m)} - \theta_m^*|$ . Note that by the definition of the gradient descent

$$\theta_m^{(t+1,m)} - \theta_m^* = \left[ 1 - \eta\lambda - \eta \sum_{j \in [n] \setminus \{m\}} A_{mj}\psi'(\xi_j) \right] (\theta_m^{(t,m)} - \theta_m^*) - \lambda\eta\theta_m^* + \eta \sum_{j \in [n] \setminus \{m\}} A_{mj}\psi'(\xi_j)(\theta_j^{(t,m)} - \theta_j^*)$$

where  $\xi_j$  is a scalar between  $\theta_m^* - \theta_j^*$  and  $\theta_m^{(t,m)} - \theta_j^{(t,m)}$ . Since  $\|\theta^{(t,m)} - \theta^*\|_{\infty} \leq 3$ , we have  $|\xi_j - \theta_m^* + \theta_j^*| \leq |\theta_m^* - \theta_j^* - \theta_m^{(t,m)} + \theta_j^{(t,m)}| \leq 6$  and  $\|\xi\|_{\infty}$  is bounded. Therefore,

$$\sum_{j \in [n] \setminus \{m\}} A_{mj} \psi'(\xi_j) \ge c_3 \min_{i \in [n]} n_i$$

and

$$|\sum_{j \in \mathcal{N}(m)} A_{mj} \psi'(\xi_j) (\theta_j^{(t,m)} - \theta_j^*)| \le \sqrt{\sum_{j \in \mathcal{N}(m)} [A_{mj} \psi'(\xi_j)]^2} \sqrt{\sum_{j \in \mathcal{N}(m)} (\theta_j^{(t,m)} - \theta_j^*)^2} \le c_4 \sqrt{n_{\max}} (f_1 + f_2).$$

for some constant  $c_3, c_4 > 0$ . Thus we have

$$|\theta_m^{(t+1,m)} - \theta_m^*| \le (1 - c_3 \eta n_{\min}) + \eta \sqrt{n_{\max}} (f_1 + f_2) + \lambda \eta |\theta_m^*|$$

For  $|\theta_m^{(t+1,m)} - \theta_m^*| \le f_3$  to hold, we need  $\frac{n_{\min}}{e^{\kappa_E}} f_3 > C\sqrt{n_{\max}} f_2$  for some sufficiently large constant C > 0, which is ensured by the definition of  $f_2, f_3$ .

As the last step, we again use the fact that  $\ell_{\rho}(\cdot)$  is  $\rho$ -strongly convex and  $(\rho + n_{\max})$ -smooth (see definition in the paragraph before Equation (9)), so by Theorem 3.10 in Bubeck (2015), we have

$$\|\theta^{(t)} - \hat{\theta}_{\rho}\|_{2} \le (1 - \frac{\rho}{\rho + n_{\max}})^{t} \|\theta^{*} - \hat{\theta}_{\rho}\|_{2}.$$
(73)

By a union bound, Equation (71) holds for all  $t \le T$  with probability at leaast  $1 - O(Tn^{-10})$ . Triangle inequality implies that

$$\|\hat{\theta}_{\rho} - \theta^*\|_{\infty} \le \|\theta^{(T)} - \hat{\theta}_{\rho}\|_{2} + \|\theta^{(T)} - \theta^*\|_{\infty} \le (1 - \frac{\rho}{\rho + n_{\max}})^T \sqrt{n} \|\hat{\theta}_{\rho} - \theta^*\|_{\infty} + 2$$

Take  $T = n^5$  and remember that  $L \leq n^5$ . If  $\rho > n_{\text{max}}$ , then  $(1 - \frac{\rho}{\rho + n_{\text{max}}})^T \sqrt{n} \leq 2^{-n^5} \sqrt{n} \leq 1/2$ . Otherwise, since

$$(1 - \frac{\rho}{\rho + n_{\max}})^T \sqrt{n} \le \exp\left(-\frac{T\rho}{\rho + n_{\max}}\right) \sqrt{n},$$

using the fact that  $\kappa < n$ , we have

$$(1 - \frac{\rho}{\rho + n_{\max}})^T \sqrt{n} \le \exp\left(-\frac{T}{c\kappa}\sqrt{\frac{1}{n_{\max}L}}\right) \kappa \sqrt{n} \le ce^{-n} n^{3/2} \le \frac{1}{2}$$

In conclusion, we have  $\|\hat{\theta}_{\rho} - \theta^*\|_{\infty} \leq \frac{1}{2} \|\hat{\theta}_{\rho} - \theta^*\|_{\infty} + 2$ , thus  $\|\hat{\theta}_{\rho} - \theta^*\|_{\infty} \leq 4$ , with probability at least  $1 - O(n^{-5})$ .  $\Box$ 

*Proof of Lemma 26.* By definition,  $\theta_{-m}^{(m)}$  is a constrained MLE on a subset of the data, thus by Taylor expansion, for  $\xi$  given by a convex combination of  $\theta_{-m}^*$  and  $\theta_{-m}^{(m)}$ , we have

$$\ell_{n}^{(-m)} \left(\boldsymbol{\theta}_{-m}^{*}\right) \geq \ell_{n}^{(-m)} \left(\boldsymbol{\theta}_{-m}^{(m)}\right) \\ = \ell_{n}^{(-m)} \left(\boldsymbol{\theta}_{-m}^{*}\right) + \left(\boldsymbol{\theta}_{-m}^{(m)} - \boldsymbol{\theta}_{-m}^{*} - a_{m} \mathbf{1}_{n-1}\right)^{T} \nabla \ell_{n}^{(-m)} \left(\boldsymbol{\theta}_{-m}^{*}\right) \\ + \frac{1}{2} \left(\boldsymbol{\theta}_{-m}^{(m)} - \boldsymbol{\theta}_{-m}^{*} - a_{m} \mathbf{1}_{n-1}\right)^{T} H^{(-m)}(\xi) \left(\boldsymbol{\theta}_{-m}^{(m)} - \boldsymbol{\theta}_{-m}^{*} - a_{m} \mathbf{1}_{n-1}\right),$$

where we use the invariant property of  $\ell_n^{(-m)}(\boldsymbol{\theta}_{-m})$ , i.e.,  $\ell_n^{(-m)}(\boldsymbol{\theta}_{-m}) = \ell_n^{(-m)}(\boldsymbol{\theta}_{-m} + c\mathbf{1}_{n-1})$ . By the fact that  $\|\xi - \boldsymbol{\theta}_{-m}^*\|_{\infty} \le \|\boldsymbol{\theta}_{-m}^{(m)} - \boldsymbol{\theta}_{-m}^*\|_{\infty} \le 5$  and Lemma 10, we have

$$(\boldsymbol{\theta}_{-m}^{(m)} - \boldsymbol{\theta}_{-m}^* - a_m \mathbf{1}_{n-1})^T H^{(-m)}(\xi) (\boldsymbol{\theta}_{-m}^{(m)} - \boldsymbol{\theta}_{-m}^* - a_m \mathbf{1}_{n-1}) \ge c e^{-\kappa_E} \lambda_2(\mathcal{L}_{A_{-m}}) \|\boldsymbol{\theta}_{-m}^{(m)} - \boldsymbol{\theta}_{-m}^* - a_m \mathbf{1}_{n-1}\|_2^2$$

Applying Cauchy-Schwartz inequality to the expansion and we can get

$$\|\boldsymbol{\theta}_{-m}^{(m)} - \boldsymbol{\theta}_{-m}^* - a_m \mathbf{1}_{n-1}\|_2^2 \le \frac{e^{2\kappa_E}}{c^2 \lambda_2 (\mathcal{L}_{A_{-m}})^2} \|\nabla \ell_n^{(-m)}(\boldsymbol{\theta}_m^*)\|_2^2$$

Where  $A_{-m}$  is the adjacency matrix of the comparison graph with node m excluded. By the interlacing property of the eigenvalue sequences of Laplacians of graph and its induced subgraph (see, e.g. Brouwer and Haemers, 2012, Proposition 3.2.1), we have  $\lambda_2(\mathcal{L}_{A_{-m}}) \geq \lambda_2(\mathcal{L}_A)$ , thus

$$\|\boldsymbol{\theta}_{-m}^{(m)} - \boldsymbol{\theta}_{-m}^{*} - a_{m} \mathbf{1}_{n-1}\|_{2}^{2} \leq \frac{e^{2\kappa_{E}}}{c^{2}\lambda_{2}(\mathcal{L}_{A})^{2}} \|\nabla \ell_{n}^{(-m)}(\boldsymbol{\theta}_{m}^{*})\|_{2}^{2}.$$
(74)

Now by Lemma 9, it holds with probability at least  $1 - O(n^{-10})$  that

$$\|\boldsymbol{\theta}_{-m}^{(m)} - \boldsymbol{\theta}_{-m}^* - a_m \mathbf{1}_{n-1}\|_2^2 \le C \frac{e^{2\kappa_E} n_{\max} n}{L\lambda_2 (\mathcal{L}_A)^2},$$

and the conclusion is guaranteed by a union bound.