# A Self-Explainable Stylish Image Captioning Framework via Multi-References

Chengxi Li University of Kentucky cli289@uky.edu Brent Harrison University of Kentucky harrison@cs.uky.edu

#### Abstract

In this paper, we propose to build a stylish image captioning model through a Multistyle Multi modality mechanism (2M). We demonstrate that with 2M, we can build an effective stylish captioner and that multireferences produced by the model can also support explaining the model through identifying erroneous input features on faulty examples. We show how this 2M mechanism can be used to build stylish captioning models and show how these models can be utilized to provide explanations of likely errors in the models.

#### 1 Introduction

While classic image captioning approaches show deep understanding of image composition and language construction, they often lack elements that make communication distinctly human. To address this issue, some researchers have tried to add personality to image captioning in order to generate *stylish* captions. In general, stylish captioning systems are divided into two categories based on how they are trained: single style and multistyle. Single-style training involves training one model for each personality, whereas multi-style techniques learn to generate captions in many different styles using one model.

Past attempts at generating multi-style captioners, such as (Shuster et al., 2019), have struggled, likely because they require greater knowledge about the input image as compared to single style captioners. One way to address this is to utilize multi-modality (Zhang et al., 2021); however, many times the multi-modal approaches focus on generating features that describe local visual inputs, rather than a global context.

We attempt to address this limitation of multimodality features by allowing the model to selfselect the most salient features from both visual and textual features according to the current global context. Specifically, we use ResNext features, as used by Shuster *et al.*'s work describing global features, as well as region-based dense caption features generated by the DenseCap network (Johnson et al., 2016) for local features. into natural language.

One issue with this approach is that both ResNext and dense caption features are generated using pre-trained networks. This increases the likelihood that our generated text is erroneous, since these models were not trained for our specific problem. In situations like this, it is beneficial for the model to be able to explain the source of said erroneous text generation so that a human operator can work to correct them. Through experiments, we discover that our proposed multistyle model with multi-modality (image+text) inputs, which we refer to as 2M, could be used to produce *multi-references* (in text), which are easily interpreted by humans and can help identify the source of errors, such as poor style training or if the errors result from ResNext, or dense captions, present in the stylish captions.

With all these considerations, we show the value of our approach by building two stylish captioners: one using a Multi-UPDOWN captioner, and another created by fine tuning a multimodal transformer. We also use the multi-references produced by these models to construct a multi-view tree which can be used to generate explanations for any errors present in generated text. We design our evaluations to answer two questions: 1. Can the 2M concept help to build an effective multi-style stylish caption model? 2. Can the 2M concept help to explain errors in the model? We evaluate stylish caption model's performance using various quantitative NLP metrics, and we perform a qualitative analysis to evaluate the overall expressiveness and diversity of generated captions. Secondly, we evaluate how 2M could help us identify feature errors. We perform the quantitative evaluation and examine the predicting accuracy on two stylish capioners where we built with multi-UPDOWN models and transformer. We also perform qualitative evaluation on multiple datasets by walking through examples and demonstrate the multi-references are helpful in explaining the model to humans.

## 2 Related Work

We first discuss work on stylish image captioning, and then on explanations for image captioning.

#### 2.1 Stylish Image Caption Model

There has been a great deal of work on generating *single style* captioning models (Gan et al., 2017; Chen et al., 2018; Shuster et al., 2019). These models are designed to generate captions that exhibit a single style, such as Romantic or Humorous. As these models are limited to a single captioning style, they lack flexibility.

Later researchers explored developing models that addressed this limitation by enabling them to generate text in multiple possible styles (Guo et al., 2019; Zhao et al., 2020). Shuster et al. released the PERSONALITY-CAPTIONS dataset containing 215 personalities in 2019 for building engaging caption generations models. In their work, Shuster et al. built an image caption retrieval model and also explored the multi-style generative caption models along with various image encoding strategies using several state-of-the-art image captioning models (Xu et al., 2015; Anderson et al., 2018). We extend the best performing supervised model presented in Shuster et al.'s work, the UPDOWN model, to build a multi-style model which supports interpreting multi-modality image features. Due to the success of transformer structure on image captioning (Li et al., 2020; Zhang et al., 2021), we also build a multi-style multimodality image captioner by fine tuning on the pretrained model (Zhang et al., 2021).

### 2.2 Explanation for Image Caption Model

There has been extensive work done on generating explanations for image captioning models. Many of these methods rely on identifying elements of the input or specific neurons in a neural net that significantly contribute to a generated caption (Sun et al., 2020; Amershi et al., 2015; Kang et al., 2018). In contrast, our model focuses on self-explanation and generating text explanations, which are easily human interpretable. The goal of our work is to enable users with little-to-no experience in computer science or AI to understand the likely source of any errors in generated captions.

## 3 Methods

We apply 2M (multi-style multi-modality) on two popular deep learning structures to build stylish captioners. First, we extend the UPDOWN model to construct what we call a **3M** structure. Second, we build **2MT** by fine tuning a VinVL model and adjusting the input stream to generate stylish captions. We then outline how to make use of the 2M concept to explain the trained models when they generate faulty captions by using source error prediction.

#### 3.1 3M: Multi-style Multi-modality under Multi-UPDOWN Model

The first contribution of this paper is an multifusion architecture that utilizes multi-modality fusion for performing multi-style image captioning. This architecture specifically utilizes the soft fusion of two parallel encoder-decoder blocks, with each block containing an UPDOWN-like attention module. Our overall architecture for one step generation can be seen in Figure 1, where our multi-UPDOWN fusion blocks synthesize the information from multi-modality image features, multistyle components (previous word, personality) and previous hidden states to predict current word and hidden states at each time step.

We utilize two features from pre-trained networks: ResNeXt (Xie et al., 2017) visual features and text features describing the image itself (Johnson et al., 2016). These features allow the learner to better ground the image features into natural language.

### 3.1.1 Multi-style Component

As shown in Figure 1, the desired style of the output caption is given as an input to our system using a one-hot vector. We then use an embedding matrix  $W_{p\_embed}$  and a linear layer to encode each style into a fixed-size vector, style vector p. For each word in our target stylized caption, we use another embedding matrix  $W_{embed}$  to embed each word. We use  $W_{embed}$  to embed the dense captions. This enables us to better connect image fea-

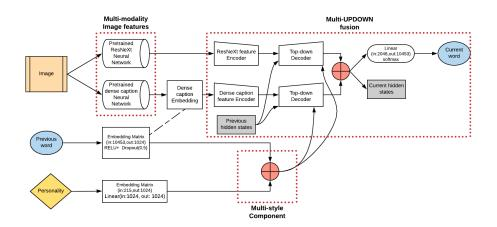


Figure 1: Architecture for Multi-style image caption generation using Multi-modality features under Multi-UPDOWN model

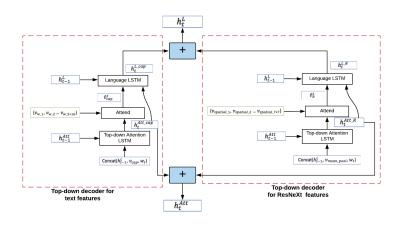


Figure 2: Two Decoders Fusion Details

tures to natural language. To better enable our network to generate words according to the given style, we concatenate each embedded word vector with the p to create a stylized word vector,  $w_t$ .

#### 3.1.2 Multi-modality Image Features

Our architecture relies on two sets of bottomup features extracted using pre-trained networks: ResNeXt features and dense caption features. Specifically, we extract mean-pooled image features and spatial features from the ResNeXt network (Shuster et al., 2019) and 5 dense captions from each image with a dense caption network (Johnson et al., 2016). Each word in the dense captions is embedded using  $W_{embed}$ . By collecting both visual and text features, we provide our architecture with a more complete understanding of the full context of the image.

#### 3.1.3 Multi-UPDOWN fusion Model

Our fusion model is composed of two individual encoders, the ResNext feature encoder and the dense caption encoder. Our model also uses a fused Top-down fashion decoder, which used to decode captions from encoded image features.

**ResNeXt Feature Encoder and Dense Cap**tion Encoder We encode the ResNeXt meanpooled image features and spatial features using a linear layer, dropout layer and activation layer and get mean-pooled feature vector  $v_{mean\_pool}$ and spatial feature vector  $v_{spatial\_1}$ ,  $v_{spatial\_2}$ , ...,  $v_{spatial\_7*7}$ . These are used as input features for the decoding process showed in the right branch of Figure 2. Then, we encode each embedded caption vector  $Cap_i, i \in \{1, 2, 3, 4, 5\}$  using the Dense Caption Encoder, which is an LSTM network (Hochreiter and Schmidhuber, 1997) shown below where  $w_{t,i}^{dp}$  denotes a word vector in  $Cap_i$  at time t.

$$\boldsymbol{h}_{t,i}^{dp}, \boldsymbol{c}_{t,i}^{dp} = LSTM(\boldsymbol{w}_{t,i}^{dp}, (\boldsymbol{h}_{t-1,i}^{dp}, \boldsymbol{c}_{t-1,i}^{dp}))$$
(1)

We concatenate all 5 hidden states  $h_i^{dp}$  into one vector  $v_{cap}$ , which we call the *caption vector*. To apply attention on specific words during the decoding procedure, we keep all word states  $c_{t,i}^{dp}$  from the LSTM encoding process denoted as  $v_{w_1}, v_{w_2}...v_{w_L}$  where 5 captions contain total L words.

**Top-down Decoder Fusion** We apply the Topdown decoder model on encoded visual features and text features. At each time step, the Top-down decoder for text features generates a caption attention vector  $\mathbf{h}_t^{Att\_cap}$  by taking in the previous attention vector hidden states  $\mathbf{h}_{t-1}^{Att}$  as well as the concatenation of previous language model hidden states  $\mathbf{h}_{t-1}^L$ , the caption vector  $\mathbf{v}_{cap}$  and the previous stylized word vector  $\mathbf{w}_t$  as input.

$$\boldsymbol{h}_{t}^{Att\_cap} = TopDownAttLSTM([\boldsymbol{h}_{t-1}^{L}, \boldsymbol{v}_{cap}, \boldsymbol{w}_{t}], \boldsymbol{h}_{t-1}^{Att})$$
(2)

To calculate the *attended caption feature vector* We use a process inspired by (Anderson et al., 2018). We use vectors  $\boldsymbol{v}_{w_1}, \boldsymbol{v}_{w_2}...\boldsymbol{v}_{w_L}$  and the caption attention vector  $\boldsymbol{h}_t^{Att\_cap}$  in the below equations:

$$a_{i,t} = \boldsymbol{w}_a^T tanh(W_{va} \boldsymbol{v}_{w_i} + W_{ha} \boldsymbol{h}_t^{Att\_cap}) \quad (3)$$

$$\boldsymbol{\alpha}_t = softmax(\boldsymbol{a}_t) \tag{4}$$

$$\widehat{\boldsymbol{v}}_{cap}^{t} = \sum_{i=1}^{K} \boldsymbol{\alpha}_{i}^{t} \boldsymbol{v}_{w_{i}}$$
(5)

where  $W_{va} \in \mathbb{R}^{H \times V}$ ,  $W_{ha} \in \mathbb{R}^{H \times M}$  and  $\boldsymbol{w}_{a} \in \mathbb{R}^{H}$  are learned parameters. This attention vector  $\hat{\boldsymbol{v}}_{cap}^{t}$  is used as the input to the language LSTM layer where the initial state is the previous hidden state from the language model,  $\boldsymbol{h}_{t-1}^{L}$ . This language LSTM then outputs the current language model hidden states  $\boldsymbol{h}_{t}^{L-cap}$  for our text features as below:

$$\boldsymbol{h}_{t}^{L\_cap} = LanguageLSTM([\boldsymbol{\widehat{v}}_{cap}^{t}, \boldsymbol{h}_{t}^{Att\_cap}], \boldsymbol{h}_{t-1}^{L}) \quad (6)$$

We calculate the ResNeXt attention vector  $\boldsymbol{h}_t^{Att\_R}$ , and current language model hidden states from ResNeXt features  $\boldsymbol{h}_t^{L\_R}$ , using a similar process with a separate network (shown in Figure 2 right branch). We generate the final language hidden states of the current step  $\boldsymbol{h}_t^L$  by fusing  $\boldsymbol{h}_t^{L\_cap}$ ,  $\boldsymbol{h}_t^{L\_R}$  as below:

$$\boldsymbol{h}_{t}^{L} = \boldsymbol{h}_{t}^{L-cap} + \boldsymbol{h}_{t}^{L-R}$$
(7)

We generate the final attention hidden states of the current step  $h_t^{Att}$  by fusing  $h_t^{Att\_cap}$ ,  $h_t^{Att\_R}$  as below:

$$\boldsymbol{h}_{t}^{Att} = \boldsymbol{h}_{t}^{Att\_cap} + \boldsymbol{h}_{t}^{Att\_R}$$
(8)

We get the final language output as below:

$$\boldsymbol{h}_{t}^{output} = Dropout(\boldsymbol{h}_{t}^{L_{-}cap}) + Dropout(\boldsymbol{h}_{t}^{L_{-}R}) \quad (9)$$

Then we apply a linear layer to project the final language output  $h_t^{output}$  to the vocabulary space and use a log softmax layer to convert it to a log probability distribution.

### 3.2 2MT: Multi-style Multi-modality under Transformer Structure

Recently, natural language transformers have emerged as an effective model for language generation. These massive networks are able to learn vast amounts of commonsense knowledge. Researchers typically harness this knowledge by *fine tuning* these networks on more specialized data, hoping to combine general commonsense knowledge with more specialized domain knowledge. Given this trend, we investigate if our 2M insights can be extended to transformer models for similar reasons.

To investigate this, We built a multi-stylish image captioner, which we refer to as 2MT, out of the VinVL transformer model (Li et al., 2020). Our extended transformer architecture can be seen in Figure 3. In VinVL, the input training data are pairs of (w, q, v) where w is the ground truth word tokens, q is the set of detected object names (in text) and v is the set of region features. The model aims to learn the relationship between captions and image region features by using the detected object names. As established earlier, however, factual image captioners that focus on region-based visual features may not be sufficient for performing stylish image captions. Thus, we need to extend this transformer model to take personality into consideration when generating text. Specifically, we exchange the anchor points q in VinVL with the concatenation of a dense caption and personality indicator, [densecap : personality], which are both in a text form. This is shown in the blue region of Figure 3. In this way, the model learns relationships between text and visual features that are conditioned on personality. To further align our input, we also substitute v with ResNext features (shown in the green region of Figure 3). This ensures that the input information for both 3M and 2MT will be the same.

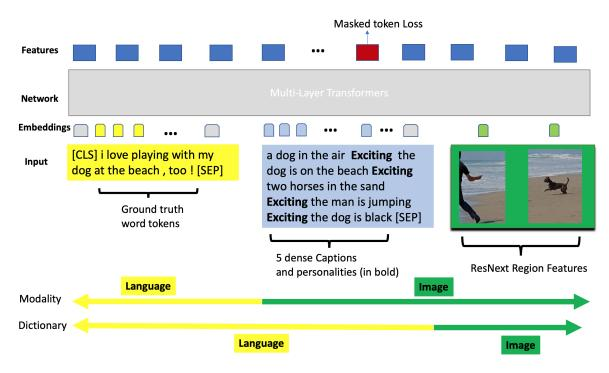


Figure 3: The Framework of 2MT, showing the style modality with the fine-tuned on VinVL model. This figure is based on the figure from (Li et al., 2020) extended to include our style components.

We finetune on VinVL using masked token loss to learn the connection between image captions and image features, dense captions and personalities. In this way, the language modality in Figure 3, which includes dense captions, personality and the ground truth, share a common embedding space so that the model can learn which words are visually related and match the current style. In addition, ResNext and dense caption features come from the same image source, so their cooccurrence will help the model extract ResNext features associated with specific dense captions selected by style.

# 3.3 How does 2M Help Explain Multi-fusion Model?

We have previously described two stylish captioners built using 2M. One of the reasons to use this technique is the expectation that it could provide diverse information that could enable error inference should the captioner produce erroneous text. Specifically, we use the multi-references provided by 2M, (dense caption, current generation, other generations)+ground truth, to infer erroneous input features. The ground truth is used to judge which part of the generated text is wrong. We will illustrate how to use 2M for explaining multi-fusion models through three steps: 1) How do we generate multi-references with 2M? 2) How can we align these multi-references? 3) How do we interpret the results of multi-reference alignment.

# 3.3.1 How do we Generate Multi-References with 2M?

For one image, with our multi-style trained model, we can generate text in many different styles by changing the input p. Each of these generated captions, along with dense captions and ground truth captions all describe the same images, but in different ways. By varying the input style, we can generate 4 sources of references (in text) for us to understand the relationship of the current generation with the inputs: 1) output caption from the current style p (a sentence), 2) other captions generated using other styles (multiple sentences), 3) dense captions (5 sentences), and 4) the ground truth caption (5 sentences).

### 3.3.2 How to Align the Multi-reference?

We use multi-view decision trees for aligning and comparing multi-references. The purpose of these trees is to mimic a heuristic that a humans could use to diagnose errors. The trees are shown in Figure 4. First view results A-F were obtained by comparing a generated caption from the current style with the dense captions and the ground truth. Correspondingly, we get second view results 1-6 by comparing generated text from other styles with the dense captions and the ground truth. The reasons we set the splitting point is as follows:

**Node1** With this splitting point, we would like to see whether dense captions contribute to the generation or not.

**Node2** We would like to know whether the words from given visual information contributes to the performance or not.

**Node3** We would like to explore whether ResNext features or style have positive contribution to the performance or not.

**Node4** We would like to check whether the dense caption creates contributes noise to text generation.

**Node5** We would like to explore whether style or ResNext features positively contribute to the text generation if we already know some words from dense captions hinders performance.

# 3.3.3 How do we Digest the Result from Multi-Reference Alignment?

Three inputs (styles, Dense Captions, ResNext features) are the possible sources of errors when we perform error estimates. We combine results (A-F and 1-6) from the multi-view decision trees and create a check-table 1 as estimation. Generally, we apply the following rules to estimate the error features in the table:

**Style is the error** When generated captions from other styles have better overlapping results with the ground truth or dense captions when compared to the captions generated using the current style (e.g., cells C-1, D-1, E-1, F-1 in Table 1); when visual features contribute to generated text (words from visual features are found in the generated text and in the ground truth), but performance of current generation is low, like cells A-1, A-2, A-3, A-4 in Table 1;

**Dense captions are the error** When dense captions overlap with the current generation but those overlapping words are either not in ground truth, like cells C-4, D-2, D-4 in Table 1 or there are fewer words in the ground truth than those that aren't in the ground truth, like cells B-2, B-4, C-2 in Table 1;

**ResNext is the error** When the generated text has nonstop overlapping words with the ground truth but these words are not in any of the dense captions, such like cells C-3, C-5, D-3, D-5 in Table 1. Using the two-view decision tree will help

us to eliminate some bias where the overlapping words could come from current style, such as in cells E-1, F-1 where generations with other styles have good words overlapping with ground truth and dense captions, but generation with the current style does not. In this case, we will ascribe style is the error rather than ResNext or dense captions;

Other is the error We always give a second prediction as "other" when we found there is no other feature factor should be suspected as error source. Since we know it is possible other factors like model bias or dataset bias cause the error rather than features. But in this paper, we mainly focus on feature error predictions.

## 4 Experiment Setting

We performed experiments to verify the stylish captioning capabilities of our model as well as its usefulness in explaining model errors.

### 4.1 Multi-Style Captioning Model

To demonstrate the effectiveness of our model on stylish image captioning, we use the PERSONALITY-CAPTIONS dataset, which contains 215 distinct personalities. We train them on 3M and 2MT, respectively.

We compare our results with the state-of-theart work on the same datasets based on their automatic evaluation metrics. Ablation studies are also done on the 3M model to justify the contributions of each component of our method. To prove our model is expandable to linguistic stylized captions, we also train 3M on FlickrStyle10K dataset (Gan et al., 2017) which contains humorous and romantic personalities. We discuss the sample generations for two datasets in our qualitative studies.

### 4.1.1 Dataset Details

The ground truth captions in PERSONALITY-CAPTIONS (Shuster et al., 2019; Thomee et al., 2016) are created to be engaging and have a human-like style. Each data entry in this dataset is represented as a triple containing an image, personality trait, and caption. In total, 241,858 captions are included in this dataset. In this work, we do not use the full PERSONALITY-CAPTIONS dataset due to accessibility of some examples. In total, our reduced dataset contains 186698 examples in the training set, 4993 examples in the validation set, and 9981 examples in the test set.

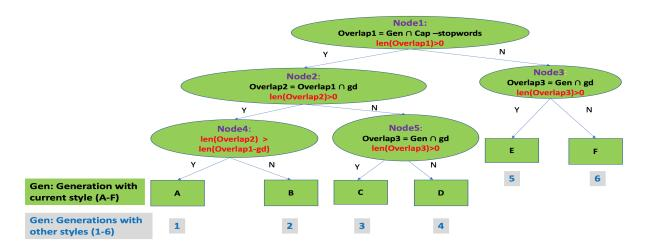


Figure 4: Multi-View decision trees for estimating the potential feature errors. Gen:current generation or other generations words set; Cap: dense captions words set; stopwords:stop words from nltk library; gd: ground truth words set;  $\cap$ : intersections of two words sets.

OutputIndex	1	2	3	4	5	6
А	Style, Other	Style, Other	Style, Other	ResNext, Other	Style, Other	ResNext, Other
В	Style, Caption	Caption, Other	Style, Caption	Caption, Other	Style, Caption	ResNext, Caption
С	Style, Caption	Caption, Other	ResNext, Other	Caption, Other	Caption, Style	ResNext, Caption
D	Style, Caption	Caption, Other	Caption, Style	Caption, Other	Caption, Style	ResNext, Caption
Е	Style, Other	Caption, Other	Style, ResNext	Caption, Other	Style, other	ResNext, Other
F	Style, Other	Style, Caption	Style, Caption	Style, Caption	Style, ResNext	Style, ResNext

Table 1: Rule-based estimation based on multi-view decision tree outputs

The total vocabulary size of PERSONALITY-CAPTIONS after replacing infrequent tokens with 'UNK' is 10453. We perform replacement only when experimenting on 3M model. Since the tokenizer in Bert (Devlin et al., 2018) could directly mark infrequent tokens to unknown, so in the experiment of 2MT model, we directly use the original caption without any preprocessing. The FlickrStyle10K dataset captions focus on linguistic style. Totally, 7000 images are publicly available. We trained 3M on FlickrStyle10K with the same splitting as (Guo et al., 2019; Zhao et al., 2020).

#### 4.1.2 Training and Inference

In the training of the 3M model, we use entropy as a loss function and the Adam optimizer with an initial learning rate of 5e-4. The learning rate decays every 5 epochs. In total, we train 30 epochs with a batch size of 128 and evaluate the model every 3000 iterations. We train 30 epochs on 2MT model too. AdamW optimizer and linear scheduler are used and the initial learning rate is 3e-5. We train for 100 epochs with batch size 128 when using the FlickrStyle10K dataset.

During inference, we generate captions using

beam search with beam size 5. During this process, we impose a penalty to discourage the network of 3M from repeating words, from ending on words such as an, the, at, etc and from generating special tokens, like 'UNK'.

#### 4.1.3 Evaluation Methodology

We perform both a quantitative and qualitative evaluation. Our quantitative analysis is meant to show that our models can effectively generate stylish captions by outperforming state-of-the-art baselines on automated NLP metrics. In addition, we also run an ablation study on 3M model to validate the need for each part.

**Baselines and Evaluation Metrics** We first evaluate the performance of the two models introduced here, the 3M model and the 2MT model. We compare them against the model introduced previously by Shuster *et al.* (Shuster et al., 2019). Since we use a subset of the original PERSONALITY-CAPTIONS dataset, we retrain the method outlined by Shuster *et al.* using similar settings. We compare the performance of models using BLEU (Papineni et al., 2002), ROUGE-L (Lin, 2004), CIDEr (Vedantam et al., 2015), and SPICE (Anderson et al., 2016). The comparison results are listed in Table 2.

Ablation Study Additionally, to evaluate the benefits of each component of our model, we perform an ablation study using the PERSONALITY-CAPTIONS dataset. We compare the full 3M models against the following variations: no personality features, no text features, and no ResNeXt features. BLEU, ROUGE-L, CIDEr, and SPICE are reported in Table 3 for evaluating the relevance between image and generations. we also report the number of unique words used across all generated captions per model in Table 3 to show the expressiveness of each generative model.

Qualitatively, we seek to illustrate that our model is capable of generating captions that match the given style as well as the image context. We first list the given image and five given dense captions, sample generations from 3M model along with personality in the parenthesis, in Figure 5 as R1-R3. We discuss the whether caption generations matching the context in three aspects: 1. whether the multi-style component working for connecting caption generations with given personality; 2. whether valid text features could help for generations to match the image; 3. whether ResNext feature could help make reasonable generations when the given text features fails to connect with the image.

## 4.2 Examine the Explanation Capacity with Multi-reference from 2M

We examine the explanation capacity of 2M on the test data of PERSONALITY-CAPTIONS. Specifically, we use multi-references to find the dominant erroneous features among multi-modality features so that we can use the found features to explain the errors. We first define the examples which we think might have errors. To do that, we see if the BLEU1 score of a test example is lower than the median BLEU1 score for the test data. These comprise the set of low performing examples, and we will attempt to identify the source of the errors present in these examples.

When we generate multi-references, which involves regenerating captions under different styles, we choose the *best* styles when making these replacements. Here, *best* styles refer to those that are unlikely to have style errors. To determine this, we choose styles whose BLEU1 score is higher than the median BLEU1 score for the dataset. We utilize the top 5 best styles for both the 3M and 2MT model for this evaluation. When generating multi-references, we replace the current style with these 5 styles and use our models to generate new stylish captions. Using the original stylish caption generation, the 5 new stylish captions, the ground truth, and the dense captions used by each model, we estimate the likely source of the error using the multi-view decision tree described previously.

We calculate the accuracy of the error estimate by comparing the predicted error result with the error feature ground truth. We list the calculation result for 3M model and 2MT model in the table 4. The ground truth error estimation is generated using error causal inference (Li and Harrison, 2021). We infer the feature error for each error example. The number of errors in the ground truth and the number of all the low performance examples are also reported in the table 4.

We also list the imperfect sample generations from 3M underlined in Figure 5 as W1-W2. With these imperfect generations and multiple generations under different styles, we will illustrate how we can use multi-reference for estimating input feature errors.

### 5 Results and Discussion

In this section, we will outline the results of our experiments and illustrate the caption model performance with respect to effectiveness and explainable capacity in quantitative and qualitative ways.

### 5.1 Caption Model's Performance

Comparison with baselines and 2MT As seen in Table 2, our 3M under Multi-UPDOWN model outperforms single UPDOWN model under the same training method across all the NLP metrics we used for evaluation.We also achieve better results on ROUGE-L, CIDEr compared with Shuster's model trained under reinforcement learning. With different structure and same input information, 3M outperforms 2MT. Notably, 2MT didn't really gain benefits with multi-modality features compare to the single UPDOWN model, actually it has the similar performance as the single UP-DOWN model. This might because we finetune on VinVL where the pre-training model is not pretraining with personality. This provides evidence that 3M model is effective at multi-style caption generation.

Method	Training Method	DenseCap	ResNeXt	B1	<b>B4</b>	ROUGE-L	CIDEr	SPICE
UPDOWN (Shuster et al., 2019)	Supervised+REINFORCE	No	Yes	44.0	8.0	27.4	16.5	5.2
UPDOWN (Shuster et al., 2019)	Supervised	No	Yes	40.5	6.9	26.2	16.2	4.0
2MT	Supervised	Yes	Yes	41.6	6.3	26.8	15.2	4.8
3M	Supervised	Yes	Yes	43.0	8.0	27.6	18.6	4.8

Table 2: Performance of Generative Models on PERSONALITY-CAPTIONS Dataset. Note: Results of (Shuster et al., 2019) under supervised learning are from re-training due to performance on supervised method not reported in (Shuster et al., 2019) and some data of original dataset not available. We also listed original result of (Shuster et al., 2019) which is under supervised and reinforcement learning for reference. B1-B4 denotes BLEU1-BLEU4.

Ablation Study From Table 3, we can see if our model is trained without the multi-style component, the performance of all the nlp metrics drops, proving how critical this component is. Examining the results obtained from a model using only text features against a model that only had access to ResNeXt features shows that using only text features limits the overall expressiveness of generated captions as shown by the low number of unique words generated.

Our full model has achieved the highest ROUGE-L, CIDEr and SPICE score and improves expressiveness compared with model with only text features and improves the relevancy compared to a model with only Resnext features.

**Qualitative Analysis** For our qualitative analysis, we will discuss the quality of the trained 3M models across two datasets assessing whether our model is capable of generating captions that match the given style and image context, and assessing whether our model can assist in finding reasons for imperfect captions.

From all generations in Figure 5, we can see our 3M model is able to generate captions matching the given personality, which provides support that our multi-style component is able to help direct the generations in the desired personality tone. From R2-R3 we can see that when there is a valid text feature available, the 3M model could make use of them. The generation in R1 is expressed in a more conservative and global way since text features cannot provide correct information, which necessitates the use of ResNext features.

### 5.2 2M's Explanation Capacity

Here, we report the results of our quantitative and qualitative analysis on the capability of our models to aid in predicting errors.

**Quantitative Analysis** From Table 4, we can see, assisted by 2M, the chance of human being able

to estimate the dominant sourcing errors is more than 50% on 3M model and 2MT model. 2M is especially good at assisting human finding errors on the 2MT model. This is likely because many of the erroneous examples generated by the 2MT model are single-feature errors. This is a stark contrast to the erroneous captions generated by 3M, which are mostly caused by fusion feature errors. This tells us that the 2MT model has the capability of identifying the most important modality when generating captions, whereas the 3M model tends to fuse all modalities together when generating a caption. This makes it easier for humans to identify single feature errors from the 2MT model rather than the 3M model.

Qualitative Analysis The example W1 in Figure 5 shows that extra references contain the right visual words "rock" while a caption generated using the style "Anxious" is not even a complete sentence and we cannot see a complete view. With multireferences, we know the visual feature is correct while it is not interpreted correctly when combined with the style "Anxious". This will not be clear if we only look at the generation with "Anxious" and do single-reference inference, as we might ascribe the error to visual features. In W2, a human could easily recognize the bad phrase in the dense caption which also occurs in the generated caption with "Humorous". If we change the style to "Romantic", the visual attention will correct the visual word to "bike" but add "motorcycle". This extra information showing visual information is not interpreted right under different styles, which confirm our thoughts that the visual information, especially dense captions, could be the error source for current generation.

## 6 Conclusion

In this paper we build two caption model: 3M and 2MT model supporting self-explaining, which are

Caption Model	Personality	DenseCap	ResNeXt	<b>B1</b>	<b>B4</b>	<b>ROUGE-L</b>	CIDEr	SPICE	Unique words(#)
Multi-UPDOWN	No	Yes	Yes	34.0	3.5	22.3	11.1	3.6	257
UPDOWN	Yes	No	Yes	42.4	7.5	26.7	17.9	4.4	1558
UPDOWN	Yes	Yes	No	43.2	8.1	27.6	18.0	4.6	1048
Multi-UPDOWN	Yes	Yes	Yes	43.0	8.0	27.6	18.6	4.8	1378

Table 3: Results of Ablation Studies on PERSONALITY-CAPTIONS Dataset

Model	Accuracy	<b>Poor Performance Examples(#)</b>	Single feature errors(#)
3M	64.25%	4982	1989
2MT	84.26%	4988	4164

Table 4: Results of error estimation with multi-view tree; Single feature errors(#) is the total error number
of style, dense caption and ResNext features.

Index	R1	R2	R3	W1	W2
Dataset	PERSONALITY-CAPTIONS	PERSONALITY-CAPTIONS	FlickrStyle10K	PERSONALITY-CAPTIONS	FlickrStyle10K
Image		L M			
Five	1. a small brown dog	1. a dog in the air	1. dog playing with frisbee	<ol> <li>large gray rock wall</li> </ol>	1. a man riding a bicycle
Dense	2. blue and white shorts	2. the dog is on the beach	2. a dog with a red collar	2. large rock in the background	2. a clear blue sky
Captions	<ol> <li>a blue and white surfboard</li> <li>man is wearing a wetsuit</li> </ol>	<ol> <li>two horses in the sand</li> <li>the man is jumping</li> </ol>	<ol> <li>a dog wearing a collar</li> <li>a dog with a green collar</li> </ol>	<ol> <li>large rock in the background</li> <li>rocks on the ground</li> </ol>	3. a bike on a bike 4. a red and white hat
-	<ol> <li>man is wearing a weisuit</li> <li>man holding a surfboard</li> </ol>	5. the dog is black	5. a red collar on a dog	5. large rock in the background	5. the bike is blue
Generated Captions/ Ground Truth	what a great way to spend the day together. Sophisticated) below is ground truth 1. the water looks clean enough for me. 2. i think they are doing a great job with their back strokes. 3. their strokes look quite professional. 4. the swimmers will join us at the after party at the mansion. 5. their forms look excellent.	what a cute dog 11 want to play with him. If Exciting 1 -below is ground truth -below is ground truth 1. Hove playing with my dog at the beach, too! 2 2. someone is enjoying the beach . 3. Hope he catches the ball 4. nothing makes me happier than seeing a dog show pure happiness . 5. omg i hope that dog runs my way	<u>boo dops are running through a</u> <u>prassy field to search far</u> <u>bones (Iffumorous)</u> <u>two dogs in love are running</u> <u>through a prassy field . (Romantic)</u> <u>below is ground truth</u> two dogs running , one brown and one grey , one straight and one gay . (Humorous) a little black dog chasing a little brown one to show his love . (Romantic)	i.don' i know what i'm looking at. but i'm Lanziousi Oher style generations i wonder how many rocks have been there. (Mystical) i would love to climb this rock! ( (Whimsical (Phythl, Fanciful)) i feel bad for the people who have to live in this area. (Empathetic) i can't wait to climb this rock! ( (Energetic) below is ground truth 1. this boulder is going to break apart and destroy everything it comes in contact with. 2. this rock is giving me anxiety 3. those cracks make me scared 4. that rock looks like it's going to tumble any minute now. 5. the earth could crack apart like this at any minute and we are not prepared.	a man in a helmet rides a bike on a bike to win the(Humorous) a man.on a motorcycle rides a bike to impress his lower(Romantic) below is ground truth a man runs with his bike , must not understand the meaning of cycling . (Humorous) a man sits on a bike in the air to show off to his lover watching (Romantic)

Figure 5: R1-R3: Generated Captions samples using 3M trained on PERSONALITY-CAPTIONS and FlickrStyle10K (underscored). W1-W2: Imperfect Captions generations samples using 3M trained on PERSONALITY-CAPTIONS and FlickrStyle10K (underscored) along with generations from the same image and other personalities, personality are listed in parenthesis, ground truth has the same personality as the underscored generations

multi-style image captioner and could integrate multi-modal features and generate multiple stylish captions given one image. We demonstrate the effectiveness of our 3M model by comparing against state-of-the-art work and 2MT model using automatic evaluation methods. Ablation studies have also be done to evaluate the contributions of each component of our 3M model. Since 3M and 2MT could provide multi-reference for an image, we also certify the multi-reference is helpful to explain the multi-modality fusion model on finding the dominant error features.

### References

- Saleema Amershi, Max Chickering, Steven M Drucker, Bongshin Lee, Patrice Simard, and Jina Suh. 2015. Modeltracker: Redesigning performance analysis tools for machine learning. In *Proceedings of the 33rd Annual ACM Conference on Human Factors in Computing Systems*, pages 337–346.
- Peter Anderson, Basura Fernando, Mark Johnson, and Stephen Gould. 2016. Spice: Semantic propositional image caption evaluation. In *European Conference on Computer Vision*, pages 382–398. Springer.

- Peter Anderson, Xiaodong He, Chris Buehler, Damien Teney, Mark Johnson, Stephen Gould, and Lei Zhang. 2018. Bottom-up and topdown attention for image captioning and visual question answering. In *Proceedings of the IEEE conference on computer vision and pattern recognition*, pages 6077–6086.
- Tianlang Chen, Zhongping Zhang, Quanzeng You, Chen Fang, Zhaowen Wang, Hailin Jin, and Jiebo Luo. 2018. "factual"or"emotional": Stylized image captioning with adaptive learning and attention. In *Proceedings of the European Conference on Computer Vision (ECCV)*, pages 519–535.
- Jacob Devlin, Ming-Wei Chang, Kenton Lee, and Kristina Toutanova. 2018. Bert: Pretraining of deep bidirectional transformers for language understanding. *arXiv preprint arXiv:1810.04805*.
- Chuang Gan, Zhe Gan, Xiaodong He, Jianfeng Gao, and Li Deng. 2017. Stylenet: Generating attractive visual captions with styles. In *Proceedings of the IEEE Conference on Computer Vision and Pattern Recognition*, pages 3137–3146.
- Longteng Guo, Jing Liu, Peng Yao, Jiangwei Li, and Hanqing Lu. 2019. Mscap: Multi-style image captioning with unpaired stylized text. In *Proceedings of the IEEE Conference on Computer Vision and Pattern Recognition*, pages 4204–4213.
- Sepp Hochreiter and Jürgen Schmidhuber. 1997. Long short-term memory. *Neural computation*, 9(8):1735–1780.
- Justin Johnson, Andrej Karpathy, and Li Fei-Fei. 2016. Densecap: Fully convolutional localization networks for dense captioning. In *Proceedings of the IEEE Conference on Computer Vision and Pattern Recognition.*
- Daniel Kang, Deepti Raghavan, Peter Bailis, and Matei Zaharia. 2018. Model assertions for debugging machine learning. In *NeurIPS MLSys Workshop*.
- Chengxi Li and Brent Harrison. 2021. Error causal inference for multi-fusion models. In

Proceedings of the Second Workshop on Advances in Language and Vision Research, pages 11–15.

- Xiujun Li, Xi Yin, Chunyuan Li, Pengchuan Zhang, Xiaowei Hu, Lei Zhang, Lijuan Wang, Houdong Hu, Li Dong, Furu Wei, et al. 2020. Oscar: Object-semantics aligned pre-training for vision-language tasks. In *European Conference on Computer Vision*, pages 121–137. Springer.
- Chin-Yew Lin. 2004. ROUGE: A package for automatic evaluation of summaries. In *Text Summarization Branches Out*, pages 74–81, Barcelona, Spain. Association for Computational Linguistics.
- Kishore Papineni, Salim Roukos, Todd Ward, and Wei-Jing Zhu. 2002. Bleu: a method for automatic evaluation of machine translation. In *Proceedings of the 40th annual meeting on association for computational linguistics*, pages 311–318. Association for Computational Linguistics.
- Kurt Shuster, Samuel Humeau, Hexiang Hu, Antoine Bordes, and Jason Weston. 2019. Engaging image captioning via personality. In *Proceedings of the IEEE/CVF Conference on Computer Vision and Pattern Recognition*, pages 12516–12526.
- Jiamei Sun, Sebastian Lapuschkin, Wojciech Samek, and Alexander Binder. 2020. Understanding image captioning models beyond visualizing attention. *arXiv preprint arXiv:2001.01037*.
- Bart Thomee, David A Shamma, Gerald Friedland, Benjamin Elizalde, Karl Ni, Douglas Poland, Damian Borth, and Li-Jia Li. 2016. Yfcc100m: The new data in multimedia research. *Communications of the ACM*, 59(2):64– 73.
- Ramakrishna Vedantam, C Lawrence Zitnick, and Devi Parikh. 2015. Cider: Consensus-based image description evaluation. In *Proceedings* of the IEEE conference on computer vision and pattern recognition, pages 4566–4575.
- Saining Xie, Ross Girshick, Piotr Dollár, Zhuowen Tu, and Kaiming He. 2017. Aggregated residual transformations for deep

neural networks. In *Proceedings of the IEEE* conference on computer vision and pattern recognition, pages 1492–1500.

- Kelvin Xu, Jimmy Ba, Ryan Kiros, Kyunghyun Cho, Aaron Courville, Ruslan Salakhudinov, Rich Zemel, and Yoshua Bengio. 2015. Show, attend and tell: Neural image caption generation with visual attention. In *International conference on machine learning*, pages 2048–2057.
- Pengchuan Zhang, Xiujun Li, Xiaowei Hu, Jianwei Yang, Lei Zhang, Lijuan Wang, Yejin Choi, and Jianfeng Gao. 2021. Vinvl: Revisiting visual representations in vision-language models. In *Proceedings of the IEEE/CVF Conference* on Computer Vision and Pattern Recognition, pages 5579–5588.
- Wentian Zhao, Xinxiao Wu, and Xiaoxun Zhang. 2020. Memcap: Memorizing style knowledge for image captioning. In *AAAI*, pages 12984–12992.