Scaling Blockchains: Can Elected Committees Help?

Alon Benhaim, Brett Hemenway Falk, Gerry Tsoukalas*

October 7, 2021

Abstract

In the high-stakes race to develop more scalable blockchains, some platforms (Cosmos, EOS, TRON, etc.) have adopted committee-based consensus protocols, whereby the blockchain's record-keeping rights are entrusted to a committee of elected block producers. In theory, the smaller the committee, the faster the blockchain can reach consensus and the more it can scale. What's less clear, is whether this mechanism ensures that honest committees can be consistently elected, given voters typically have limited information. Using EOS' Delegated Proof of Stake (DPoS) protocol as a backdrop, we show that identifying the optimal voting strategy is complex and practically out of reach. We empirically characterize some simpler (suboptimal) voting strategies that token holders resort to in practice and show that these nonetheless converge to optimality, exponentially quickly. This yields efficiency gains over other PoS protocols that rely on randomized block producer selection. Our results suggest that (elected) committee-based consensus, as implemented in DPoS, can be robust and efficient, despite its complexity.

Keywords: Approval Voting, Blockchain Consensus Protocols, Blockchain Economics, Token Voting, Committee-Based Consensus, Delegated Proof of Stake, DPoS, Stake-Weighted Voting.

1 Introduction

Permissionless blockchains face a challenging problem: How can anonymous/untrusted decentralized agents all agree on a sequence of events, e.g., transactions, or more general state updates? The Bitcoin Whitepaper (Nakamoto 2008) introduced a new Consensus Protocol that allows participants to reach agreement, even in the absence of *stable identities*, paving the way to a new form of decentralized money (and a lot more). The core idea behind Nakamoto's consensus is that participants can continuously establish trust by expending verifiable computational effort (e.g. wasting electricity), that is, by showing "Proof of Work" (PoW).

^{*}Benhaim: UPenn, Dept. of Mathematics, alonb@sas.upenn.edu; Falk: UPenn, Computer and Information Science Dept., fbrett@cis.upenn.edu; Tsoukalas: Boston University, Questrom School of Business & The Luohan Academy; gerryt@bu.edu

Since Bitcoin's inception, there's been a high-stakes race to replace the PoW protocol that underlies not just its own blockchain, but hundreds of others like it. Although PoW-based consensus has proven to be relatively safe for more than a decade now, it is wasteful and has been unable to generate the throughput necessary to handle the global demand for transaction processing. Finding a better alternative may determine not only the winners and losers of the ongoing cryptocurrency arms race, but also the long-term disruptive potential that blockchain technology, as a whole, will have on the global economy.

Dozens if not hundreds of competing consensus protocols have been proposed and implemented. At the moment, the most promising and widely used alternatives rely on the concept of Proof of Stake (PoS), where agents stake their existing wealth for a chance to be selected as the next "block leader", via stake-weighted lottery. Winning the draw gives them to right to record transactions on the next blockchain block and reap any rewards that come with it.

While PoS systems are more scalable than PoW (e.g., see John et al. (2020)), one drawback of selecting block producers via lottery is that malicious producers can try to fork the chain, and will (occasionally) be selected. Thus these types of consensus protocols require an additional method to identify the "canonical" branch when a fork occurs.¹

One alternative method, that can avoid forks,² is a form of "committee-based consensus," where the rights to produce and certify blocks are delegated to a small committee. Several prominent blockchains including Cosmos, Algorand, EOS³ and TRON use this approach, though they differ in *how* they select the committee members: Algorand committees are selected randomly, Cosmos committees are selected by a single-vote election, and committees in EOS and TRON are based on Delegated Proof of Stake (DPoS), which uses a form of "approval voting". Approval voting encompasses single-choice voting (as in Cosmos), and there is no *election strategy* in random selection (as in Algorand), thus approval voting will be our focus for much of the paper.

It's worth noting that DPoS Blockchains have had their fair share of criticism, both in terms of their technical design (The Interchain Foundation 2017, Xu et al. 2018) and some of their business behavior (Copeland 2020, Rubin 2021, Hui 2020), but these criticisms do *not* undermine the core

¹PoW systems naturally disincentivize forking since producing a block is costly, and when forking occurs, most systems use a "longest chain rule," where the chain with the most hash power is the "correct" branch. Since block production in PoS systems is essentially free, several PoS systems (e.g. Ethereum 2.0, Cosmos) employ "slashing" where producers are economically penalized for creating two blocks. See Saleh (2021) for an economic analysis.

²Most PoW blockchains (e.g. Bitcoin and Ethereum) achieve "eventual finality," by contrast systems like Cosmos, Algorand, EOS and TRON achieve "instant finality".

³EOS raised a record-breaking \$4 billion in its Initial Coin Offering, in 2017.

ideas of committee-based consensus, as evidenced by the fact that more prominent blockchains (like Cosmos) rely on it as well.

At its core, (elected) committee-based consensus is rather simple: users continuously vote to elect their preferred block producers to the committee. Keeping the committee size small improves efficiency: increasing throughput, decreasing latency and allowing for member specialization. Unfortunately, a small number of malicious committee members can also undermine the security of the entire blockchain, thus there is a fundamental tension between performance and robustness – a small committee is extremely efficient but may compromise security.

Several interrelated questions follow: First, how should agents vote for their preferred candidates given they only have partial information? Second: How small can the committee be without undermining security? Third: How does committee-based consensus with approval voting compare to other PoS protocols?

Summary of Model

To answer these questions, we develop a simple voting model using EOS' Delegated Proof of Stake (DPoS) protocol as a backdrop. Block producers have two types, either "honest" or "dishonest," and the vote is successful if a 2/3rds majority of the elected committee is honest.

Token holders have limited information: they receive private signals on the block producer types and vote strategically to try and maximize the probability of electing an honest committee. The election process is based on a variation of approval voting, whereby voters approve of a collection of candidates, and the candidates with the most approvals are elected to the committee (Brams and Fishburn 2007). As we will discuss later, this is fundamentally different from traditional voting schemes, where voting for more than one candidate means splitting your vote.

Assuming the block producer committee uses a traditional consensus protocol to certify blocks, such as Practical Byzantine Fault Tolerance (Castro and Liskov 1999), this imposes a strict threshold effect on the committee: if fewer than 1/3rd of the committee members are dishonest, they cannot disrupt the consensus protocol, but once more than 1/3rd of the committee members are dishonest, they can completely subvert the committee (which can result in halting transactions, or executing double-spend attacks).

We seek to characterize agent optimal voting strategies and the pure-strategy Bayesian Nash equilibria obtainable under these conditions. Further, guided by some stylized facts emerging from our basic empirical observations, we also consider a restriction of the voting strategy space to two simple and intuitive classes: "threshold voting," where voters vote for all candidates whose

(conditional) probability of being honest is above a certain threshold (Definition 5), and "cardinal voting," where voters vote for their top k candidates (Definition 6).

Summary of Results

Even with this relatively simply model, computing the probability of electing an honest committee turns out to be extremely challenging. In Theorem 1, we derive this probability in the most general terms, allowing for specialization to various voting strategy classes. We then proceed to examine the equilibrium for the two intuitive voting strategy classes we consider.

We first analyze a special case where there is only a single voter, and show that it is (mathematically) equivalent to a setting in which all voters can credibly (and costlessly) pool their information. Pooling of information is often regarded as a pure hypothetical exercise, but it is worth studying in our setting because voter incentives are aligned, and there is no obvious downside to sharing one's information with others. Under these conditions, we show that the cardinal voting strategy is in fact the optimal strategy (Proposition 3). But this result breaks down when there is more than one voter, if signals cannot be shared (Proposition 6).

Proposition 1 gives a closed-form solution for the probability of electing an honest committee when voters follow the threshold strategy. But threshold voting can be suboptimal even when there is just a single voter (Proposition 4).

Despite the general suboptimality of these simple strategies (other than in the special pooling case), we show that the system is asymptotically stable. More specifically, regardless of the strategy considered, and under very weak assumptions, the probability of electing an honest committee tends to one, exponentially fast, as the number of voters increases (Theorem 3). Thus, although the optimal voting strategy may be too complex to be realistically achievable in practice, simple, intuitive voting strategies, that token holders tend to use in practice, exhibit very strong robustness.

Finally, we compare the approval-voting mechanism for committee selection to another popular mechanism used by many PoS blockchains: the random assignments protocol. We find that approval voting typically requires much smaller committee sizes (1 to 2 orders of magnitude) to attain the same levels of failure tolerance.

Overall, our results suggest that for most practical purposes, committee-based consensus, of the type implemented in DPoS blockchains, is theoretically efficient and robust to the complexity it introduces on the agent strategy space (some limitations are discussed in Section 7).

Below, in Section 2, we discuss some of the basics of blockchain consensus protocols and the approval voting mechanism that we model. Readers already familiar with these concepts can skip

the section, or its relevant parts, without loss.

2 Blockchain Consensus Protocols & Committee Elections

The core problem facing all cryptocurrencies (and decentralized databases of all kinds), is how to provide a single, universally accepted ordering of transactions (or state updates). Most modern cryptocurrencies are based on the notion of a hash chain, where blocks of data are chained together using cryptographic hash functions. Hash chains are an append-only data structure, meaning that new blocks (containing transactions) can be appended to the end of the chain, while internal blocks of the chain cannot be modified or re-ordered (without modifying all subsequent blocks). Since anyone can easily append new blocks to the end of a hash chain, decentralized systems need a method for deciding how and when new blocks can be added to the chain.

Most cryptocurrencies use a form of leader election, where a leader is elected at regular intervals. This leader, or "block producer," is given the right to produce a single block. There is an inherent value in becoming a block producer, as block producers have the power to insert, re-order and censor transactions (Daian et al. 2020).⁴ In addition, most cryptocurrencies provide direct incentives for block production in the form of transaction fees and block rewards. Transaction fees are paid by the users to incentivize the block producer to include specific transactions in a block. Block rewards are new coins that are minted and paid directly to block producers. For example, in Bitcoin, block rewards are currently set to 6.25 BTC. In many cryptocurrencies, block rewards are the only mechanism by which new coins are generated. For reference, in July 2021, Ethereum miners received about 18% of their direct compensation from transaction fees and 82% from block rewards (The Block 2021).

Block producers also have the ability to harm the platform itself. Block producers can censor transactions within the block they produce. Lazy or inept block producers can reduce the total transaction throughput of the system by failing to include enough transactions in a block or failing to produce a block altogether. Malicious block producers can "fork" the chain by appending two blocks at the same block height. This type of behavior can lead to "double-spending attacks" and can destabilize the entire blockchain.

Block producers' power to harm the ecosystem, means that the selection mechanism must ensure that only "honest" producers are elected. When block producer candidates have stable identities,

⁴The value that can be extracted by inserting, re-ordering and censoring transactions is termed "Maximum Extractable Value" (MEV), and is worth hundreds of millions of dollars on blockchains like Ethereum (Flashbots 2021).

classical consensus protocols (e.g. Lamport et al. (1982), Castro and Liskov (1999)) provide efficient and robust mechanisms for leader election. In a permissionless setting, however, where the set of block producer candidates is anonymous and dynamic, classical consensus protocols fail, and other leader-election methods must be devised.

Proof of Work (PoW)

As mentioned earlier, the Bitcoin whitepaper Nakamoto (2008) introduced a novel leader-election protocol whereby block-producing candidates ("miners") expend effort in the form of computing cryptographic hashes on random values, and their chance of becoming block leader is proportional to the amount of effort they exert. This Proof of Work consensus, is used by many of the leading cryptocurrencies (by market cap), including Bitcoin, Ethereum, Dogecoin and Litecoin.

Although PoW-based consensus has proven stable and secure, it has several drawbacks, most notably its societal cost, and its low transaction throughput. Currently, block producer candidates on Bitcoin expend about as much electricity as the country of Finland in an effort to be chosen as block producers (Cambridge University 2021).

Proof-of-Work based consensus, also has limitations on how frequently block producers can be chosen, and this directly affects the blockchain's transaction throughput. Currently, the leading PoW-based blockchains, Bitcoin and Ethereum, can handle less than tens of transactions per second. By contrast Visa handles thousands of transactions per second (Binance Academy 2021).

Proof of Stake (PoS)

The aforementioned drawbacks of PoW have pushed the blockchain community to explore alternatives, and in this quest, Proof of Stake (PoS) has aruably emerged as the current frontrunner. The Ethereum blockchain, for instance, which supports the world's second largest cryptocurrency ETH, originally launched with a PoW protocol but has been gradually trying to transition to a form of PoS for several years (InsideTheSimulation 2021).

In PoS, block producers are elected in proportion to their token balance ("stake") on the blockchain, rather than their computational effort. Similar to PoW systems, where candidates signal their support of the platform by expending computing resources, in PoS systems, candidates signal their support of the system by acquiring and holding native tokens on the blockchain.

There are many variants of the PoS protocol, but a common feature of almost all PoS systems is that block producers are elected with probability proportional to their "staked" tokens (as in Ethereum 2.0) or their passive token balances (as in Algorand).

Committee-based Consensus & Delegated Proof of Stake

Although under PoS, block producers can earn significant returns, being an efficient block producer usually requires powerful computing equipment, a dedicated internet connection, and a robust software configuration. In some blockchains, a nontrivial minimum amount of tokens is also required to be eligible to participate. Many regular token holders are thus ineligible (or simply unwilling) to take on this type of role. To address this problem, most PoS systems support some type of delegation mechanism, whereby token holders can delegate their stake to professional block producers (usually in exchange for some sort of profit sharing).

Committee-based consensus takes this separation between token holders and block producers to the extreme. In most traditional PoW systems, block producers are selected in a lottery-like procedure according to their (proportional) hash power. Several PoS systems (e.g. Tezos, Algorand, Cardano) adapted this idea to elect leaders randomly with probability equal to their proportional token stake.⁵ As an alternative to this lottery-based leader election, several blockchains allow users to cast (stake-weighted) votes for block producers and the ones with the highest number of votes become producers for some fixed duration of time.

This type of voting is most often associated with Delegated Proof of Stake systems. In these systems, a small committee (k = 21 in EOS or 27 in TRON) of block producers is elected by a stake-weighted vote, and is responsible for producing and validating blocks.⁶ Other PoS systems, like most platforms in the Cosmos ecosystem, also employ committee-based consensus.

In committee-based consensus, the elected committee typically runs a traditional consensus algorithm — Practical Byzantine Fault Tolerance (Castro and Liskov 1999) or Tendermint (Buchman 2016) — to certify the next block.

Some Advantages of Committee-based Consensus

Committee-based consensus has several perceived advantages over other commonly used consensus protocols. First, the committee can check each other's actions, and prevent malicious behavior. For example, using a traditional consensus protocol, 1/3 of the committee can behave maliciously without adversely affecting the system.

Second, the voting process takes a nonzero amount of time, so electing a batch of producers at

⁵In fact, the core technical contribution in systems like Algorand and Cardano is a decentralized, verifiable lottery mechanism.

⁶Although almost all PoS systems support some form of delegation, the term "Delegated Proof of Stake" is usually reserved for the specific type of committee-based consensus protocols used by systems like EOS and TRON.

once increases efficiency.

Third, it allows the chain to achieve instant finality – when the committee certifies a block, that block is immediately finalized. This is in contrast to PoW blockchains that only achieve eventual finality. Bitcoin wallets, for instance, typically wait until a transaction is buried 6 blocks deep in the chain before considering it "finalized" (Bitcoin Wiki 2021).

Fourth, it can eliminate the need for "slashing" penalties. In many traditional PoS systems (e.g. Ethereum 2.0), block producer candidates need to stake their tokens by locking them in a smart contract, and this stake is held as a bond against misbehavior. If a block producer engages in (provable) misbehavior, their stake can be confiscated ("slashed"). In committee-based consensus, if a small minority of the committee misbehaves, they cannot adversely affect the system, and voters (having noticed this misbehavior) will not elect them again. For this reason, DPoS systems (like EOS and TRON) do not have slashing penalties. On the other hand, Cosmos, which uses committee-based consensus does include slashing penalties.

Finally, having a distinct separation between stakeholders and block producers allows specialization, and thus block producers in systems using committee-based consensus, may have better hardware and software infrastructure which would lead to lower latency and faster block times.

Of course, these advantages hinge on the system's ability to consistently elect an honest majority of committee members. This then raises the need to dive into the committee election mechanism.

Approval Voting

Committee-based consensus protocols can vary on several dimensions, but we focus on *how* the committee is selected. The selection process is independent of many other features of the blockchain, e.g. the actual consensus protocol employed by the elected committee, or how data is stored and processed on the blockchain. In this work, we focus on *approval voting*, which is the selection mechanism employed by most DPoS systems (including EOS and TRON).

In approval voting, voters "approve" of a collection of candidates, and the candidates with the most approvals are elected to the committee (Brams and Fishburn 2007). This is fundamentally different from traditional voting schemes, where voting for two candidates means splitting your vote. In approval voting, if a voter votes for two (or more) candidates, each receives the same "approval" as if the voter only voted for one candidate.

For example, the Cosmos blockchain uses a traditional (single-vote) mechanism to elect a committee of 125 block producers (Cosmos 2021). By contrast, EOS uses approval voting to elect a committee of 21 block producers. Although Cosmos and EOS vary on several other dimensions

(The Interchain Foundation 2017), the committee selection mechanism is essentially independent of all these other variables. Since Cosmos could be modified to use approval voting, and EOS could be modified to use a single-vote mechanism, designing the most efficient committee-based consensus protocols requires analyzing the characteristics of these mechanisms in the blockchain setting.

3 Literature Review

Committee-based consensus is widely used in the blockchain space (Kogias et al. 2016, Meng et al. 2018a, Gleehokie et al. 2018, TRON 2018, Cosmos 2021), but the academic literature is arguably still lagging behind. Of the few studies we could find, Meng et al. (2018b), Yang et al. (2019), Hu et al. (2021) examine related topics, but they focus mostly on hypothetical tweaks that could be added to improve existing systems. In contrast, we seek to formally analyze and understand whether the existing systems themselves are robust and efficient, given voters have limited information.

Approval voting was introduced into the blockchain space in Delegated Proof of Stake (DPoS), and the first literature on DPoS started with practitioners, where it was often asserted that DPoS consensus is a more efficient and democratic version of the standard PoS mechanism (Binance 2020, Cryptopedia 2021). The approval voting mechanism underlying DPoS is described in the original whitepaper, Bitshares (2021), but there is little attempt to assess potential agent voting behavior and what could go wrong with it.

Approval voting has been widely studied in the context of political elections (Brams and Fishburn 2007), and we highlight here some facts about the known dynamics of approval voting in general. In a k-winner election system, it is desirable to have the property that if a candidate is ranked first by at least n/k of the voters, then that candidate should be elected to the committee. Unfortunately, this property does *not* hold under approval voting (Elkind et al. 2017).

Similarly, an approval voting scheme can end up electing candidates that would lose a majority of pairwise contests against the other candidates, i.e., an approval voting scheme may elect a "Condorcet loser" (Niemi 1984).

One of the most interesting features of approval voting schemes is that voters typically have multiple honest strategies (Niemi 1984). For example, consider an up-to-2, 2-winner system with two voters (n=2), and four candidates (m=4), $\mathcal{C} = \{c_1, c_2, c_3, c_4\}$. If the two voters' preference orders are $(c_2; c_3; c_4; c_1)$ for voter 1 and $(c_1; c_3; c_4; c_2)$ for voter 2 then the candidate c_3 will be in the elected committee for any $t \geq 2$, so both c_1 and c_2 cannot be in the elected committee. Should voter 1 vote for c_2 only, or c_2 and c_3 ? These are both honest strategies, and thus even honest players

must think strategically. This feature makes the analysis of approval voting systems complex.

DPoS consensus, being based on approval voting, inherits these aforementioned properties, but it differs from traditional approval voting in several ways that we describe in the model section. The most significant departure is perhaps that extant studies (outside of the blockchain literature) assume voters have competing interests, and usually have perfect information about the candidates themselves. By contrast, in the DPoS setting, most voters' interests are aligned. All voters wish to elect an honest committee, but they have limited information about the candidates. This completely changes the nature of the analysis.

Though we are not aware of any studies considering strategic agent voting behavior in committee-based protocols, numerous studies have looked at strategic agent behavior in other Blockchain protocols. Saleh (2021), Roşu and Saleh (2021), Fanti et al. (2019) are some of the first studies looking at the economics of PoS systems. Leonardos et al. (2020) study weighted voting in validator committees in PoS protocols. There is also a relatively large computer science literature blending strategic considerations and technical design elements of PoS, such as Gaži et al. (2019), Chen and Micali (2016), Bentov et al. (2016), Kiayias et al. (2017).

Beyond PoS, Alsabah and Capponi (2020), Biais et al. (2019), Cong et al. (2021), Garratt and van Oordt (2020) focus on the economics of PoW, and the underlying mining mechanism. Several other studies focus more specifically on Bitcoin, such as Nakamoto (2008), Easley et al. (2019), Huberman et al. (2021), Pagnotta (2021), Prat and Walter (2021).

Finally, on a broader note, our work is related to the literature studying security guarantees for different types of blockchain protocols, e.g., Lewis-Pye and Roughgarden (2020, 2021), though we are not aware of any prior work focused specifically on committee-based consensus. More generally, our work also has implications for the literature studying the economics of token systems, see e.g., Cong et al. (2021), Tsoukalas and Falk (2020), Gan et al. (2021a,b).

To the best of our knowledge, ours is the first paper to analyze the efficiency of committee elections in committee-based consensus protocols, with private information and strategic agents.

4 Preliminaries and Empirical Observations

4.1 Definitions

Approval voting is a system where each voter may select ("approve") any number of candidates, and the winners are the candidates approved by the largest number of voters (see Kilgour (2010) for a survey on approval voting). Formally:

Definition 1 (k-winner Approval Voting). A set of voters \mathcal{V} votes on a set of candidates, \mathcal{C} . Let $n \stackrel{\text{def}}{=} |\mathcal{V}|$, and $m \stackrel{\text{def}}{=} |\mathcal{C}|$. Voter v chooses a subset of candidates $\mathcal{C}_v \subseteq \mathcal{C}$ they wish to vote for. For each candidate $c \in \mathcal{C}$, the score of candidate c, that is, the number of votes the candidate receives, is defined to be

$$score(c) \stackrel{\text{def}}{=} |\{v \mid c \in \mathcal{C}_v\}|. \tag{1}$$

The elected committee is determined to be the k candidates with the highest scores.

In DPoS protocols, stake-holders vote for a set of "block-producers" modifying the *k-winner* Approval Voting system to include a cap on the number of candidates. Formally:

Definition 2 (up-to-t-vote, k-winner Approval Voting). With notation as in definition 1, we limit the maximum number of candidates t each voter can vote for, so that voter t chooses a subset of candidates $C_v \subseteq C$ restricted to $|C_v| \le t \le m$. As before, the elected committee is determined to be the t candidates with the highest scores.

We will assume throughout that there are at least k candidates, $m \ge k$. In general, there may be less than k candidates in the elected committee if less than k candidates received any votes. Alternatively, there may be more than k candidates if there are ties. We specify how we handle these cases in Definition 3.

4.2 Empirical Observations: Approval Voting on EOS

Block Producers on EOS are elected by token holders according to a up-to-30-vote, 21-winner approval voting system (see Definition 2, with t = 30 and k = 21). The 21 winning candidates form the block producer committee. Elections are held continuously, and each committee of block producers remains in control of the chain for 126 seconds (EOS 2018).

EOS voters are not directly rewarded for staking (although this has been proposed as in NY (2019)), instead voters are assumed to benefit indirectly from the stability and performance of the platform. In EOS and other DPoS systems, votes are weighted by stake, and voters are allowed to "proxy" their votes, i.e., delegate their voting power to a different voter.

To understand real-world voting strategies, we gathered voting data from EOS. As the EOS blockchain is extremely large (over 8TB) and the majority of transactions are unrelated to voting, we gathered daily voting snapshots from EOS Authority (a block producer) and we used these to analyze voter behavior during the period 2021-08-20 - 2021-08-30. Each snapshot contained the current votes of the nearly 1 million accounts that have ever voted.

Figure 1 shows the number of votes cast by individual voters (left panel), and stake-weighted votes (right panel), on a typical day. Although EOS votes are stake-weighted, and the unweighted votes do not directly affect the elected committee, we include them in our data be cause they illustrate the strategy pursued by the majority of voters.

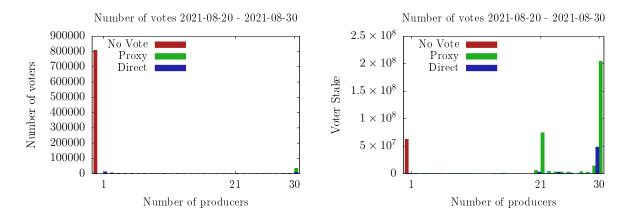


Figure 1: The number of producers that each token holder voted for, during the period 2021-08-20 - 2021-08-30. Left panel: unweighted voting. Right panel: stake-weighted voting. Key Takeaway: most voters follow a "cardinal voting" strategy.

As can be seen from Figure 1, when votes are weighted by stake, most stake is proxied, and most voters vote for either 21 or 30 producers.

Figure 2 shows a different view of the same data: the left panel shows the breakdown (in %) of unweighted voting and the right panel shows the breakdown (in %) for stake-weighted voting.

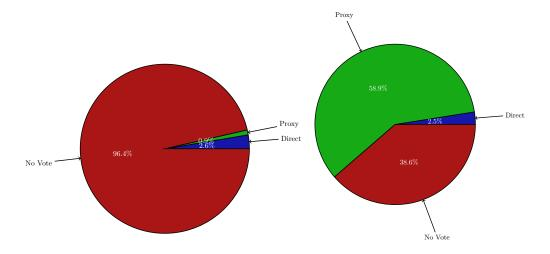


Figure 2: The percentage breakdown of votes during the period 2021-08-20 - 2021-08-30. The left-hand plot shows unweighted voting. The right-hand plot shows stake-weighted votes.

Note, both figures represent a week's worth of voting data on EOS, but these patterns are consistent and exhibit relatively little variability, over different/longer time windows.

The key observation is that most voters follow a "cardinal voting strategy" where they vote for a fixed number of block producers. A formal definition is given in Definition 6.

We rely on these basic empirical observations to inform our model in Section 5. In Section 6, we explore how optimal these types of voting strategies can be.

5 Model

5.1 Voting with Limited Information

We lay out a simple model, where the blockchain's token holders vote according to an up-to-t, k-winner approval voting system, to elect a committee of block producers. There is a pool of m producers to choose from, c_1, \ldots, c_m , and n strategic voters on the platform, v_1, \ldots, v_n . Every producer has an unknown type, either "honest", H, or "malicious", M. The goal of each voter is to maximize the probability that a supermajority (e.g. a 2/3 majority) of the elected committee is honest. We discuss some possible alternative objectives in Appendix D.

Definition 3 (Honest Committee). Suppose the k producers with highest number of votes are elected to be on the block-producer committee, \mathbb{T} . If there are less than k candidates with non-zero score, then the committee is filled adversarially (i.e., in a worst-case fashion), and if there are ties between the candidates such that there are more than k producers with highest score, then they are broken adversarially (between the ones with least score). Since most Byzantine Agreement protocols require at least $\lceil \frac{2k}{3} \rceil$ honest members, we say the committee \mathbb{T} is honest, $\mathbb{T} = H$, if at least $\lceil \frac{2k}{3} \rceil$ of the elected block producers are honest.

Suppose the *a priori* probability that producer j is honest is $\Pr[c_j = H] = p_j$. Also, suppose voter v_i receives a private noisy signal vector, $\mathbf{s}_i^* = (s_{ij}^*)_{j=1}^m$ about producer's c_j honesty,

$$s_{ij}^* = \begin{cases} p_h + \epsilon_{ij} & \text{if Producer } j \text{ is honest} \\ p_m + \epsilon_{ij} & \text{if Producer } j \text{ is malicious,} \end{cases}$$
 (2)

where ϵ_{ij} is a normally distributed noise term with $\mathbb{E}[\epsilon_{ij}] = 0$ and $\operatorname{Var}[\epsilon_{ij}] = \sigma_{ij}^2$, i.e., $\epsilon_{ij} \sim \mathcal{N}(0, \sigma_{ij}^2), \forall j \in \{1, \ldots, m\}$. It follows that signals are normally distributed with $s_{ij}^* \sim \mathcal{N}(p_h, \sigma_{ij}^2)$ if producer j is honest, and $s_{ij}^* \sim \mathcal{N}(p_m, \sigma_{ij}^2)$ if producer j is malicious.

When voter i receives a signal, s_{ij}^* , regarding producer j, the voter can compute the posterior probability that producer j is honest conditioned on s_{ij}^* . We call this conditional probability s_{ij} :

$$s_{ij} \stackrel{\text{def}}{=} \Pr \left[\text{ producer } j \text{ is honest } \left| s_{ij}^* \right| \right].$$
 (3)

The map $s_{ij} \leftrightarrow s_{ij}^*$ is a bijective function, and we calculate it explicitly in Lemma 2 in Appendix A.1. The result is given below in (4).

$$s_{ij} = \frac{1}{1 + \frac{1 - p_j}{p_j} e^{\frac{(s_{ij}^* - p_h)^2 - (s_{ij}^* - p_m)^2}{2\sigma_{ij}^2}}}.$$
(4)

Our core model assumes all voters are strategic (fully rational), and we seek to characterize the pure-strategy Bayesian Nash equilibria of the game.⁷ More specifically, each voter v_i maximizes the success probability — the probability that the elected committee \mathbb{T} is honest, conditioned on the private signal vector they receive, \mathbf{s}_i , given the platform voting system in Definition 2.

$$\max_{C_{n} \subset C} \Pr\left[\mathbb{T} = H \mid \{\mathbf{s}_i\}_{i=1}^n\right]. \tag{5}$$

We assume that $(p_j)_{1 \leq j \leq m}$, $(\sigma_{ij})_{1 \leq i \leq n, 1 \leq j \leq m}$, p_h, p_m , are publicly visible, but voters cannot observe others' private signals.

Definition 4 (Voting Strategy). A voting strategy is an algorithm A (in the class \mathbb{S}) used by all voters, that takes as input the parameters the voter has access to $\mathbf{s}_i = (s_{ij})_{j=1}^m, (p_j)_{j=1}^m, (\sigma_{ij})_{j=1}^m, p_h, p_m$ and outputs a subset of candidates the voter wishes to vote for $C_v \subseteq C$. We denote the committee elected by exerting algorithm A as \mathbb{T}_A .

After observing their private signal, voters simultaneously submit their "votes" $C_{v_i} = C_{v_i}(\mathbf{s}_i)$; we consider any voting strategy in the class of voting strategies, represented by the letter \mathbb{S} . With Definition 4, we can interchangeably talk about the voters maximizing the success probability by exerting a voting algorithm $A \in \mathbb{S}$ and rewrite Equation 5 as:

$$\max_{A \in \mathbb{S}} \Pr\left[\mathbb{T}_A = H\right]. \tag{6}$$

We say that a strategy is optimal if it maximizes the success probability - the probability of electing an honest committee, Equation 5 or 6. Table 1 summarizes the notation.

⁷Note, we also assume all voters in our model have equal weight. Although essentially all real-world platforms rely on stake-weighted voting where voters can have different stakes, our model still applies since we can view each voter as encompassing the voting power of a single unit stake.

m	Number of (candidate) block producers
n	Number of voters
p_j	A priori probability block producer candidate j is honest
p_m	The base signal for a malicious candidate producer
p_h	The base signal for an honest candidate producer
σ_{ij}	Standard deviation of the noise, ϵ_{ij} for voter i , and producer j
k	Elected Committee size
s_{ij}^*	Voter i 's raw signal about producer j
s_{ij}	Producer j's posterior probability of being honest, conditioned on s_{ij}^* .

Table 1: Notation

While voters' optimization problem is well-defined, computing the objective function $\Pr [\mathbb{T}_A = H]$ is challenging. As a first step, we need to define the types of voting strategies that are accessible to agents. This is the goal of the next section.

5.2 Class of Voting Strategies

In principle, any function $f:[0,1]^m \to \{0,1\}^m$ is a possible voting strategy. It seems clear, however, that any reasonable strategy should be coordinate-wise non-decreasing, i.e., if $s'_j > s_j$ and $f(s_1,\ldots,s_m) = (y_1,\ldots,y_m) \subset \{0,1\}^m$, and if $f(s_1,\ldots,s_{j-1},s'_j,s_{j+1},\ldots,s_m) = (y'_1,\ldots,y'_m)$ then $y'_j \geq y_j$. In other words, if one candidate's signal increases (while the other signals remain the same) this *cannot* cause the voter to switch their vote away from the candidate. If we also assume that, aside from the signals, the candidates are otherwise indistinguishable to each voter, then a class of reasonable voting strategies would be to sort the candidates by their signal and vote for the top t candidates. With this intuition we will now consider the reasonable strategies described above as the class \mathbb{S} .

Within this broad class, we also single out two particularly simple and intuitive strategies related to our empirical observations, that users could follow: *threshold voting* (Definition 5) and *cardinal voting* (Definition 6).

Definition 5 (Threshold Voting). Voter v_i is said to follow the threshold voting strategy if (prior to seeing the realization his or her signals), voter v_i chooses a threshold $z_i \in [0,1]$ and voter v_i votes for all producers c_j , with probability of being honest higher than the threshold $s_{ij} = \Pr\left[c_j = H \mid s_{ij}^*\right] > z_i$.

If we define $p_{ij} \stackrel{\text{def}}{=} \Pr[s_{ij} > z_i]$, then p_{ij} is the probability that voter i votes for producer j

(assuming voter i is following the threshold voting strategy). Summing over all n voters, the number of votes received by producer j is distributed as the sum of n Bernoulli random variables with parameters p_{1j}, \ldots, p_{nj} . If $p_{1j} = \cdots = p_{nj}$, then the number of votes received by producer j is a binomial random variable. When the p_{ij} are distinct, then the number of votes received by producer j is a Poisson Binomial Random Variable. See Appendix B for a review of known facts about the Poisson Binomial Distribution.

This characterization of the distribution of votes when voters follow the *threshold voting strategy* will be important as we study the dynamics of this strategy in Section 6.

Definition 6 (Cardinal Voting). Voter v_i is said to follow the cardinal voting strategy if (prior to seeing the realization his or her signals), voter v_i creates a strategy $z_i \in \{1, ..., t\}$, then voter v_i orders producers according to their probability of being honest $s_{ij} = \Pr \left[c_j = H \mid s_{ij}^* \right]$ and votes for the top z_i producers in the list.

When voters follow the *cardinal voting strategy*, the number of votes received by each producer is still distributed as a Poisson Binomial random variable, but now the parameters p_{ij} (the probability that voter i votes for candidate j) are much more difficult to compute.

Connecting this back to the empirical voting strategies discussed in Section 4.2, Figure 1 shows that EOS voters tend to follow the cardinal voting strategy with z = 1, 21 or 30.

6 Analysis

We begin our analysis by characterizing the probability of electing an honest committee in the most general terms possible (Section 6.1) and unveiling some associated complexities (Section 6.2). We then examine outcomes in a special single-voter/signal pooling case which helps build intuition (Section 6.3), before looking at the general multi-voter case (Section 6.4). The results obtained raise additional questions about asymptotic optimality (Section 6.5). We then compare DPoS to other PoS-based mechanisms (Section 6.6).

6.1 The Probability of Electing an Honest Committee

The first step in the analysis is to determine the objective function of the optimization, which is the probability that an elected committee is honest.

Theorem 1 (Success Probability). Suppose there are m producers, and each producer is honest independently with probability p. The probability that there are at least $\lceil 2/3 \cdot k \rceil$ honest producers

in a committee of size k, is given by:

$$\Pr\left[\mathbb{T} = H\right] = \sum_{a=m-\lceil 1/3 \cdot k \rceil + 1}^{m} \binom{m}{a} p^{a} (1-p)^{m-a} + \sum_{a=\lceil 2/3 \cdot k \rceil}^{m-\lceil 1/3 \cdot k \rceil} \binom{m}{a} p^{a} (1-p)^{m-a} \sum_{x=0}^{n} \left[\sum_{j=0}^{\lceil 2/3 \cdot k \rceil - 1} \binom{a}{j} \left(\left(1 - F^{h}(x) \right)^{j} \left(F^{h}(x) \right)^{a-j} - \left(1 - F^{h}(x) + f^{h}(x) \right)^{j} \left(F^{h}(x) - f^{h}(x) \right)^{a-j} \right) \right]$$

$$\left(\sum_{j=0}^{\lceil 1/3 \cdot k \rceil - 1} \binom{b}{j} \left(1 - F^{m}(x) + f^{m}(x) \right)^{j} \left(F^{m}(x) - f^{m}(x) \right)^{b-j} \right) \right], \tag{7}$$

where f^h, F^h are the PDF and CDF of the number of votes received by an honest producer, and f^m, F^m are the PDF and CDF of the number of votes received by a dishonest producer.

All proofs are in the Appendix. Theorem 1 is very general, in the sense that it gives the expression for the probability of electing an honest committee under any type of voting strategy – provided that the distribution of votes (f^h, f^m) can be computed.

Note, in Theorem 1 and for the rest of this section, we assume that producers are indistinguishable except for their type, meaning, the variance of the noise $\sigma_{ij} = \sigma_i$, for $1 \leq j \leq m$ in Equation 2. This implies there is a single pdf, $f^h(x)$ that denotes the probability an honest producer receives x votes. This simplification is done purely for expositional purposes; to obtain the result for the more general case, one would need to replace Theorem 9 (used in the proof of Theorem 1) by the more general Bapat-Beg Theorem (Bapat and Beg 1989). The resulting expression remains closed-form, but is too cumbersome for display.

Theorem 2 gives the general form of the distribution of votes (f^h, f^m) received by honest and dishonest producers given the probability that voter i casts a vote for producer j.

Theorem 2 (Distribution of Votes). For a producer, j, let p_i^h (resp. p_i^m) denote the probability that voter i casts a vote for producer j conditioned on producer j being honest (resp. dishonest). Then the probability distribution of the number of votes received for honest and dishonest producers is given by

$$f^{h}(x) = \sum_{A \in F_{x}} \prod_{i_{1} \in A} p_{i_{1}}^{h} \prod_{i_{2} \in A^{c}} 1 - p_{i_{2}}^{h}$$

$$\tag{8}$$

$$f^{m}(x) = \sum_{A \in F_{x}} \prod_{i_{1} \in A} p_{i_{1}}^{m} \prod_{i_{2} \in A^{c}} 1 - p_{i_{2}}^{m}, \tag{9}$$

where F_x is the set of all subsets of x integers that can be selected from $\{1, 2, 3, ..., n\}$.

Combining Theorems 1 and 2 gives a closed-form expression for the success probability whenever p_i^h and p_i^m can be calculated. In Propositions 1 and 2, we show how to calculate those probabilities for the two simple strategies we singled out.

Proposition 1 (Threshold voting). For a producer j, let p_i^h (resp. p_i^m) denote the probability that voter i casts a vote for producer j conditioned on producer j being honest (resp. dishonest).

When voters follow the threshold strategy (Definition 5) with threshold, z_i ,

$$p_i^h = 1 - \Phi\left(\frac{h^{-1}(z_i) - p_h}{\sigma_i}\right), \quad p_i^m = 1 - \Phi\left(\frac{h^{-1}(z_i) - p_m}{\sigma_i}\right),$$
 (10)

where Φ is the density function of the standard normal distribution, and

$$h^{-1}(q) \stackrel{\text{def}}{=} \frac{p_h^2 - p_m^2 - 2\sigma^2 \log\left(\frac{p(1-q)}{(1-p)q}\right)}{2(p_h - p_m)} \tag{11}$$

is derived in Lemma 2.

Proposition 2 (Cardinal voting). With notation as in Proposition 1, when voters follow the cardinal strategy (Definition 6) with cardinal, z_i , then

$$p_i^h = \sum_{a=0}^m p^a (1-p)^{m-a} \int_{-\infty}^\infty F_{Y_i(x)} f_{s_i|H}(x) \, dx, \tag{12}$$

$$p_i^m = \sum_{a=0}^m p^a (1-p)^{m-a} \int_{-\infty}^{\infty} F_{Y_i(x)} f_{s_i|M}(x) \, dx, \tag{13}$$

where

$$F_{Y_{i}}(x) = \sum_{l=z_{i}}^{m} \frac{(a!(m-a)!)^{2}}{z_{i}!(m-z_{i})!}$$

$$\sum_{\substack{0 \leq \lambda_{1} \leq z_{i} \\ 0 < \lambda_{2} < m-z_{i}}} \left[{z_{i} \choose \lambda_{1}} (F_{s_{i}|H})^{\lambda_{1}} (F_{s_{i}|M})^{z_{i}-\lambda_{1}} {m-z_{i} \choose \lambda_{2}} (1-F_{s_{i}|H})^{\lambda_{2}} (1-F_{s_{i}|M})^{m-z_{i}-\lambda_{2}} \right]$$
(14)

and $f_{s_i|H}, F_{s_i|H}, f_{s_i|M}, F_{s_i|M}$ are derived in Lemma 2.

6.2 Complexity of the Optimal Voting Strategy

Combining Theorems 1 and 2 with Propositions 1 or 2, results in highly complex objective functions, and this makes the voters' general optimization problem in (6) challenging. To understand the origin of this complexity, we visualize below the objective function, that is, the probability of electing an honest committee, focusing on the case where voters follow a simple threshold voting strategy (the more tractable of the two voting strategy classes).

As a first step, we plug Proposition 1, into Theorems 1 and 2, which gives the *exact* probability of success as a function of the threshold chosen. Figure 3 shows the success probability under threshold voting, for *small* numbers of voters (n = 1 to n = 4). Although, in practice, systems have many more voters, these graphs highlight the complex dynamics of approval voting.

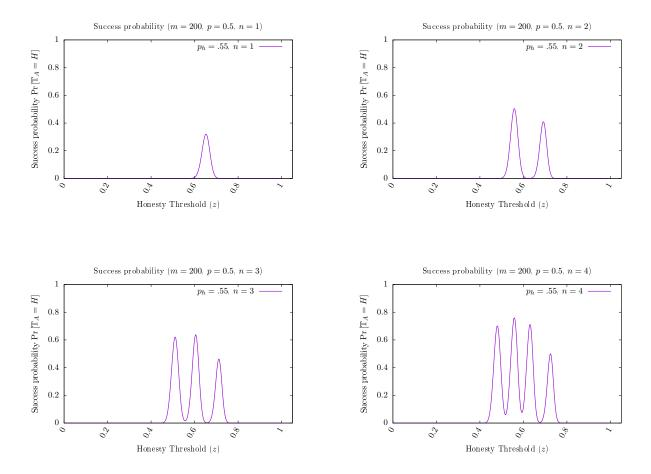


Figure 3: Success probability as a function of threshold chosen, assuming small number of voters $(n \in \{1, 2, 3, 4\})$. Key Takeway: The number of local optima increases with n.

The optimal thresholds tend to hover around 0.5 - 0.7, meaning that with these parameters, voters should vote for any candidate, j, whose posterior probability, s_{ij} , is above this threshold and not vote for any candidate below this threshold. The thinness of the peaks, however, indicates that even small deviations from the optimal strategy can drastically reduce the success probability. In addition, the number of local optima increases with n. These properties can make the optimization problem intractable at relatively low or medium values of n (with the exception of n = 1, for which the objective is unimodal).

Next, we examine the situation for a large number of voters n = 100, in Figure 4.

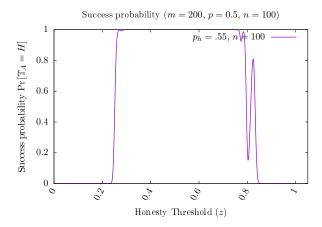


Figure 4: Success probability as a function of threshold chosen, assuming large number of voters (n = 100). Key Takeway: For large n, the probability of success goes to 100% across a wide range of thresholds, and thus a wide range of voting strategies yields nearly optimal results.

Figure 4 shows that for large n, the previous issues fade: the local optima tend to merge, and almost any reasonable threshold has an almost 100% probability of success.

Combining insights from Figures 3 and 4, we conclude that the voters' problem behaves drastically differently depending on low vs. high-number of voters, and hints that asymptotic analysis may offer more tractable results.

Next, we analytically characterize (to the extent possible) the optimality of voting strategies, separating the n = 1 case from the general n > 1 case.

6.3 Special Cases: Single-Voter & Signal Pooling

In this section we consider the special case of a single voter (n = 1). Beyond letting us build intuition, we show that the general n > 1 case, collapses to n = 1 when voters are allowed to credibly (and costlessly) share their signals. This is more than a mere hypothetical exercise. Signal pooling has no obvious downside in our setting given voter incentives are aligned, and thus could be plausible in practice.

Single Voter

Before presenting the result, we introduce one intermediate technical lemma that will be useful throughout the analysis.

Lemma 1. Suppose X is a Poisson Binomial random variable with k trials and let X_P with $P = \{p_{j_1}, \ldots, p_{j_k}\}$ denote the Poisson Binomial with parameters $(p_{j_1}, \ldots, p_{j_k})$. Let $m \geq k$, and x

be positive integers, $\{p_1, \ldots, p_m\} \subseteq [0, 1]^m$ such that $p_1 \ge \cdots \ge p_m$ then $\underset{P \subseteq \{p_1, \ldots, p_m\}}{\operatorname{argmax}} \Pr[X_P > x] = \{p_1, \ldots, p_k\}.$

To understand the implication of Lemma 1, consider a k-winner approval voting system in which candidates have posterior probabilities of being honest s_1, \ldots, s_m . Suppose the subset of candidates elected to the committee is $\mathbb{T} = \{c_{j_1}, \ldots, c_{j_k}\}$ so that their posterior probabilities are $\{s_{j_1}, \ldots, s_{j_k}\}$. If we think about the realization of honesty of each candidate as a trial l with probability s_{j_l} then the number of honest candidates on the committee X is a Poisson Binomial with parameters $(s_{j_1}, \ldots, s_{j_k})$. The success probability, e.g. the probability of an honest committee is the probability that the number of honest candidates on the committee is at least 2/3k. Lemma 1 implies that the success probability is maximized when each of the posterior probabilities of the different candidates is as high as it can be.

Proposition 3 (Optimality of Cardinal voting when n = 1). Consider a k-winner approval voting system with n = 1 voter and $m \ge k$ candidates, then the globally optimal strategy is the cardinal strategy with z = k.

Proposition 3 follows from the fact that if there is only a single voter, that voter possesses all relevant information about each producer's type, and the voter can unilaterally decide the committee. Thus the optimal strategy is to form the committee from the candidates that have the highest (posterior) probability of being honest. In other words, the voter should vote for the top k candidates (when sorted accorded to their posterior probability of being honest), and this strategy is optimal across all possible strategies, not just cardinal or threshold voting.

Proposition 4 (Suboptimality of Threshold voting when n = 1). Consider a k-winner approval voting system with n = 1 voter and $m \ge k$ candidates, then any threshold strategy is **not** optimal.

More specifically, when we say a strategy $A \in \mathbb{S}$ is not optimal we mean that there is a non-zero probability event (realization of signals) in which the non-optimal strategy achieves a success probability that is strictly smaller than would be achieved using a different strategy $B \in \mathbb{S}$.

$$\Pr\left[\mathbb{T}_{A} = H \mid (\mathbf{s}_{i})_{i=1}^{n}\right] < \Pr\left[\mathbb{T}_{B} = H \mid (\mathbf{s}_{i})_{i=1}^{n}\right], \text{ for } \Pr\left[(\mathbf{s}_{i})_{i=1}^{n}\right] > 0.$$
 (15)

In particular, in the proof of Proposition 4 we show Equation (15) is true for n = 1 and A =Threshold, B =Cardinal. In other words, we show that for n = 1 the threshold strategy gives a strictly lower success probability than the cardinal strategy.

Signal Sharing/Pooling

If voters could credibly (and costlessly) share their private signals, then it is straightforward to show that they effectively act as a single voter.

As in the private signal setting, each voter can calculate the probability that a given producer is honest, conditioned on the received signals. But now, we assume voters can condition on *all* the signals. We calculate the resulting posterior probability in Lemma 3 in Appendix A.1.

Proposition 5 shows that when voters share their signal, the optimal strategy (out of all possible strategies) is to follow the cardinal voting strategy with threshold z = k.

Proposition 5 (Optimality of Cardinal Voting with Shared Signals). Consider a k-winner approval voting system with n > 0 voters, $m \ge k$ candidates and such that voters' private signals are credibly shared. Then the globally optimal strategy is the cardinal strategy with z = k where each voter v_i is ranking based on the shared s_j instead of their private s_{ij} .

A natural question that follows is, whether cardinal voting persists to be the optimal strategy in the general multi-voter case. We examine this in the next section.

6.4 General Case: Multiple Voters

Given we show in the previous Section 6.3 that the threshold strategy is already suboptimal for n = 1, while the cardinal strategy is in fact optimal for n = 1, we focus our attention here on the latter.

In the multi-voter setting (n > 1), the optimal cardinal strategy becomes extremely complex and even computing the exact success probability for a fixed strategy is difficult. Despite this, we can formally show that the cardinal strategy that was always optimal with n = 1 may become suboptimal with n > 1.

Proposition 6 (Suboptimality of Cardinal voting when n > 1). Consider a k-winner Approval Voting system with n > 1 voter and $m \ge k$ candidates, then the cardinal strategy can be suboptimal.

Intuitively, this result occurs because a vote for a candidate can actually bump other candidates out of the committee. To dig deeper, consider a situation with two voters (voter 0 and voter 1), where voter 0 has better information than voter 1, (i.e., $\sigma_{0j} \ll \sigma_{1j}$ for all $j \in [m]$). Even if σ_{1j} is large, voter 1's signals convey information (a single voter who had access to the signals (s_{01}, \ldots, s_{0m}) and (s_{11}, \ldots, s_{1m}) would do better than one with access to (s_{01}, \ldots, s_{0m}) alone). The problem is that voter 1 can only convey information about their signal through discrete votes, and

a vote for candidate j may be too strong an endorsement for that candidate given that the signal s_{1j} is only weakly informative.

As an extreme case, consider a situation where voter 0 is perfectly informed (i.e., voter 0 can differentiate between honest and dishonest producers with probability 1), and voter 1 is perfectly uninformed (i.e., from voter 1's perspective, each candidate is honest independently with probability p, in other words $s_{1j} = p$ for all $j \in [m]$). In this case, it should be clear that voter 1 should not cast any votes, while voter 0 should cast k votes.

The suboptimality of the cardinal voting strategy persists even if both voters have the same information (i.e., $\epsilon_{0j} = \epsilon_{1j}$ for $j \in [m]$). This is because the realized signals can convey different amounts of information. For example, suppose voter 0's sorted signals are $s_{0j_1^0} \geq s_{0j_2^0} \geq \cdots \geq s_{0j_m^0}$ and voter 1's sorted signals are $s_{1j_1^1} \geq \cdots \geq s_{1j_m^1}$. Suppose as well that $s_{0j_k^0} \gg s_{0j_{k+1}^0}$, but $s_{1j_{k-1}^1} \approx s_{1j_{k+1}^1}$. In this case, voter 0 has high confidence that the committee should consist of the candidates $\{j_1^0, \ldots, j_k^0\}$, but voter 1 is essentially indifferent between candidates $j_{k-1}^1, j_k^1, j_{k+1}^1$. The cardinality strategy with threshold k would force voter 1 to vote for j_{k-1}^1 and j_k^1 , but not j_{k+1}^1 , and this vote (based on little information) could displace committee members who would have been elected by voter 0 (whose signals were very informative).

6.5 Asymptotic Optimality

So far, we have established via Proposition 4, that the threshold strategy is suboptimal, and via Proposition 6, that the cardinality strategy may be suboptimal. However, our basic numerical study in Section 6.2 suggests that as the number of voters increases, this optimality gap becomes less important.

Theorem 3 (Exponential Convergence). Let \mathcal{M} denote the set of dishonest producers, and suppose there exists a set of honest producers, \mathcal{H} , with $|\mathcal{H}| \geq 2/3k$, and a $\delta > 0$ such that $\min_{i \in [n], j \in \mathcal{H}} p_{ij} \geq \max_{i \in [n], j \in \mathcal{M}} p_{ij} + \delta$, where p_{ij} denotes the probability that voter i votes for producer j. Then

$$\Pr\left[\mathbb{T} = H\right] \ge 1 - 2m^2 e^{-\delta^2 n/2}.$$
 (16)

Theorem 3 shows that as the number of voters, n, tends to infinity, almost any reasonable strategy has a very high chance of electing an honest committee. In particular, as long as signals are not completely uninformative, that is, as long as there exists a $\delta > 0$ gap $p_{ij} > p_{ij'} + \delta$ when j is honest and j' is dishonest, the probability of an honest committee tends to one exponentially in the number of voters n (assuming there are enough honest producers to fill the committee). The lower bound on the success probability decreases quadratically in the number of block producer

candidates m, because if there are too many block producers relative to the number of voters, no single block producer can amass enough votes to make it onto the committee with high probability. As long as there are not too many candidates, however, the exponential dependence on the number of voters dominates the quadratic dependence on the number of producer candidates. Importantly, this result holds across all voting strategy classes, and this leads to the following two corollaries.

Corollary 1. If $p_h > p_m$, and $mp \gg k$, then the probability of an honest committee when all voters follow the Threshold strategy converges to 1 as $m, n \to \infty$ (assuming $n \gg m$).

Corollary 2. If $p_h > p_m$, and $mp \gg k$, then the probability of an honest committee when all voters follow the Cardinality strategy converges to 1 as $m, n \to \infty$ (assuming $n \gg m$).

Figure 5 illustrates the exponential convergence result, assuming each voter follows a generally suboptimal Threshold Voting strategy (Definition 5) with z = p. The figure shows that as long as the signals are not completely uninformative ($p_h \neq 0.5$), the probability of success rapidly converges to 100%.

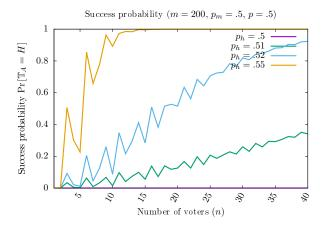


Figure 5: Rate of Convergence to Optimality under the suboptimal threshold voting strategy. Key Takeaway: The success probability quickly goes to one, as n increases.

Note, convergence to optimality also holds (more trivially) for other asymptotics of interest, such as if the signal informativeness $\frac{p_h-p_m}{\sigma}\to\infty$ or if the prior $p\to 1$. See Appendix E for an illustration.

6.6 Efficiency Gains over Alternative Proof of Stake Protocols

Since most Proof of Stake systems support delegation, the main difference between Proof of Stake and *Delegated* Proof of Stake comes down to how the block producers are elected – either by lottery or by vote.

In DPoS, as discussed, each block is certified by a committee using a traditional consensus mechanism (like PBFT), and this allows the blockchain to have immediate finality. This feature is not restricted to DPoS, and PoS systems also use committees to run classical consensus mechanisms. For example, Algorand uses (randomly selected) committees to certify each block.

Intuitively speaking, allowing users to vote, should increase the probability of electing an honest committee, and thus reduce the size of the committee needed to ensure that it reaches the critical (2/3rd) threshold of honest members. For example, Algorand suggests a target committee size of about 1500, instead of 21 for EOS (Chen and Micali 2016)[Section 5.1].

In Figure 6, we plot the minimum committee size necessary to achieve a desired failure probability, when the committee is chosen randomly (as in Algorand) or according to an approval vote (as in DPoS). Even when the voters have only minimal information ($p_m = .5, p_h = .55$ and $\sigma = .1$), allowing users to vote for candidates drastically reduces the size of the committee necessary to achieve a specific failure bound. Since the committee executes a Byzantine Agreement protocol with communication cost that is quadratic in the committee size, k, minimizing the committee size is critical for performance.

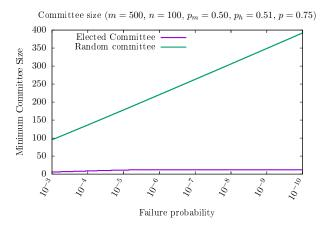


Figure 6: The minimum committee size required (y axis) to achieve a failure probability of 10^{-x} , $x \in [3, 10]$, when the committee is chosen at random (as in Algorand) vs. when the committee is elected by voters (as in DPoS). **Key takeaway:** DPoS consensus requires much smaller committee sizes for the same level of security.

Note, Figure 6 was generated assuming the voters follow the threshold voting strategy with z = p. Since we know this strategy is suboptimal, the figure can be viewed as a conservative estimate. In other words, plotting a similar figure for the optimal election strategy would further reinforce our key insight.

7 Discussion

Our results suggest that while voters in committee-based consensus seem to be following intuitive, yet suboptimal strategies, these systems are nonetheless asymptotically robust and efficient from an election perspective. Beyond optimizing to reduce failure rates, however, our model does not deal with other features that voters may care about (a discussion can be found in Appendix D). These are outside the scope of this work, but could be of interest for future work.

For instance, one drawback of electing committees (as in Cosmos, EOS and TRON) as opposed to selecting random committees (as in Algorand) is that elections seems to lead to stagnation, especially early on in the blockchain life-cycle. EOS represents a rather extreme example: The first 89 million EOS blocks were mined by only 63 distinct producers Zheng et al. (2020b). By comparison, the first 655,000 Bitcoin blocks were mined by more than 275,000 distinct addresses, and the first 8 million Ethereum blocks were mined by over 5000 distinct addresses Zheng et al. (2020a).

A small, static set of block producers reduces decentralization – a core tenet of almost all cryptocurrencies. The idea that there should be a diversity of block producers is core to the open, democratic ideals that spawned much of the blockchain ecosystem, and the idea that there should be turnover in the set of block producers has been formalized in the notion of *chain quality* which is a measure of fairness. Chain quality is a measure of whether (in sufficiently long time windows) the fraction of blocks contributed by each participant is proportional to their hash power or stake Garay et al. (2015).

Chain quality is a different metric by which we could measure different election mechanisms, and this could be an interesting direction for future research.

References

- Agarwal M, Aggarwal V (2018) Regret bounds for stochastic combinatorial multi-armed bandits with linear space complexity. arXiv preprint arXiv:1811.11925.
- Alsabah H, Capponi A (2020) Pitfalls of bitcoin's proof-of-work: R&d arms race and mining centralization. $Available\ at\ SSRN\ 3273982$.
- Bapat R, Beg M (1989) Order statistics for nonidentically distributed variables and permanents. $Sankhy\bar{a}$:

 The Indian Journal of Statistics, Series A 79–93.
- Bentov I, Pass R, Shi E (2016) Snow white: Provably secure proofs of stake. *IACR Cryptol. ePrint Arch.* 2016(919).

- Biais B, Bisiere C, Bouvard M, Casamatta C (2019) The blockchain folk theorem. *The Review of Financial Studies* 32(5):1662–1715.
- Binance (2020) Delegated proof of stake explained. URL https://academy.binance.com/en/articles/delegated-proof-of-stake-explained.
- Binance Academy (2021) https://academy.binance.com/en/glossary/transactions-per-second-tps.
- Bitcoin Wiki (2021) https://en.bitcoin.it/wiki/Confirmation.
- Bitshares (2021) Delegated proof of stake (dpos). URL https://how.bitshares.works/en/master/technology/dpos.html.
- Brams S, Fishburn PC (2007) *Approval Voting* (Springer), URL http://dx.doi.org/10.1007/978-0-387-49896-6.
- Buchman E (2016) Tendermint: Byzantine fault tolerance in the age of blockchains.
- Cambridge University (2021) Cambridge bitcoin electricty consumption index. URL https://cbeci.org/.
- Castro M, Liskov B (1999) Practical byzantine fault tolerance. Proceedings of the Third Symposium on Operating Systems Design and Implementation, 173–186 (USENIX Association).
- Cesa-Bianchi N, Lugosi G (2012) Combinatorial bandits. *Journal of Computer and System Sciences* 78(5):1404–1422.
- Chen J, Micali S (2016) Algorand. ArXiv: abs/1607.01341.
- Chen W, Hu W, Li F, Li J, Liu Y, Lu P (2016) Combinatorial multi-armed bandit with general reward functions. *Proceedings of the 30th International Conference on Neural Information Processing Systems*, 1659–1667.
- Chen W, Wang Y, Yuan Y (2013) Combinatorial multi-armed bandit: General framework and applications.

 International Conference on Machine Learning, 151–159 (PMLR).
- Combes R, Talebi MS, Proutiere A, Lelarge M (2015) Combinatorial bandits revisited. $arXiv\ preprint$ arXiv:1502.03475.
- Cong LW, He Z, Li J (2021) Decentralized mining in centralized pools. *The Review of Financial Studies* 34(3):1191–1235.
- Copeland T (2020) Steem vs tron: The rebellion against a cryptocurrency empire. Decrypt.
- Cosmos (2021) Validator FAQ. https://hub.cosmos.network/main/validators/validator-faq.html.
- Cryptopedia (2021) What are proof of stake (PoS) and delegated proof of stake (DPoS)?

 URL https://www.gemini.com/cryptopedia/proof-of-stake-delegated-pos-dpos#
 section-delegated-proof-of-stake.
- Daian P, Goldfeder S, Kell T, Li Y, Zhao X, Bentov I, Breidenbach L, Juels A (2020) Flash boys 2.0: Frontrunning in decentralized exchanges, miner extractable value, and consensus instability. 2020 IEEE Symposium on Security and Privacy (SP), 910–927 (IEEE).

- Dubhashi DP, Panconesi A (2009) Concentration of measure for the analysis of randomized algorithms (Cambridge University Press).
- Easley D, O'Hara M, Basu S (2019) From mining to markets: The evolution of bitcoin transaction fees. Journal of Financial Economics 134(1):91–109.
- Elkind E, Faliszewski P, Skowron P, Slinko A (2017) Properties of multiwinner voting rules. *Social Choice* and Welfare 48(3):599–632.
- EOS A (2018) EOS voting guide. https://medium.com/@auroraeos/eos-voting-guide-3bf4e0be251b.
- Fanti G, Kogan L, Viswanath P (2019) Economics of proof-of-stake payment systems. Technical report, Working paper.
- Fernández M, Williams S (2010) Closed-form expression for the poisson-binomial probability density function. *IEEE Transactions on Aerospace and Electronic Systems* 46(2):803–817.
- Flashbots (2021) https://explore.flashbots.net/.
- Gan J, Tsoukalas G, Netessine S (2021a) Initial coin offerings, speculation, and asset tokenization. *Management Science* 67(2):914–931.
- Gan R, Tsoukalas G, Netessine S (2021b) To infinity and beyond: Financing platforms with uncapped crypto tokens. Available at SSRN 3776411.
- Garay J, Kiayias A, Leonardos N (2015) The Bitcoin backbone protocol: Analysis and applications. *EURO-CRYPT*, 281–310 (Springer).
- Garratt R, van Oordt MR (2020) Why fixed costs matter for proof-of-work based cryptocurrencies. Available at $SSRN\ 35724400$.
- Gaži P, Kiayias A, Zindros D (2019) Proof-of-stake sidechains. 2019 IEEE Symposium on Security and Privacy (SP), 139–156 (IEEE).
- Gleehokie, 1337micro, Chanryma, testzcrypto, hkshwa, bytemaster, nathanhourt (2018) EOS.IO technical white paper v2. URL https://github.com/EOSIO/Documentation/blob/master/TechnicalWhitePaper.md.
- Glueck DH, Karimpour-Fard A, Mandel J, Hunter L, Muller KE (2008) Fast computation by block permanents of cumulative distribution functions of order statistics from several populations. *Communications in Statistics Theory and Methods* 37(18):2815–2824.
- Hu Q, Yan B, Han Y, Yu J (2021) An improved delegated proof of stake consensus algorithm. *Procedia Computer Science* 187:341–346.
- Huberman G, Leshno JD, Moallemi C (2021) Monopoly without a monopolist: An economic analysis of the bitcoin payment system. *The Review of Economic Studies* ISSN 0034-6527, URL http://dx.doi.org/10.1093/restud/rdab014, rdab014.
- Hui A (2020) Arbitration challenged in hostile work environment lawsuit. https://www.coindesk.com/markets/2020/07/09/tron-arbitration-challenged-in-hostile-work-environment-lawsuit/.

- InsideTheSimulation (2021) https://ethmerge.com/.
- John K, Rivera TJ, Saleh F (2020) Economic implications of scaling blockchains: Why the consensus protocol matters. $Available\ at\ SSRN$.
- Kiayias A, Russell A, David B, Oliynykov R (2017) Ouroboros: A provably secure proof-of-stake blockchain protocol. *Annual International Cryptology Conference*, 357–388 (Springer).
- Kilgour D (2010) Approval balloting for multi-winner elections. *Handbook on Approval Voting* (Springer, Berlin, Heidelberg).
- Kogias EK, Jovanovic P, Gailly N, Khoffi I, Gasser L, Ford B (2016) Enhancing Bitcoin security and performance with strong consistency via collective signing. 25th USENIX security symposium USENIX security 16), 279–296.
- Lamport L, Shostak R, Pease M (1982) The Byzantine generals problem. ACM Transactions on Programming Languages and Systems 4(3):382–401.
- Leonardos S, Reijsbergen D, Piliouras G (2020) Weighted voting on the blockchain: Improving consensus in proof of stake protocols. *International Journal of Network Management* 30(5):e2093.
- Lewis-Pye A, Roughgarden T (2020) A general framework for the security analysis of blockchain protocols. $arXiv\ preprint\ arXiv:2009.09480$.
- Lewis-Pye A, Roughgarden T (2021) How does blockchain security dictate blockchain implementation? arXiv preprint arXiv:2109.04848.
- Meng Y, Cao Z, Qu D (2018a) A committee-based byzantine consensus protocol for blockchain. 2018 IEEE 9th International Conference on Software Engineering and Service Science (ICSESS), 1–6 (IEEE).
- Meng Y, Cao Z, Qu D (2018b) A committee-based byzantine consensus protocol for blockchain. 2018 IEEE 9th International Conference on Software Engineering and Service Science (ICSESS), 1–6 (IEEE).
- Nakamoto S (2008) Bitcoin: A peer-to-peer electronic cash system. Decentralized Business Review 21260.
- Niemi RG (1984) The problem of strategic behavior under approval voting. The American Political Science Review 78(4):952–958, ISSN 00030554, 15375943, URL http://www.jstor.org/stable/1955800.
- NY E (2019) The missing piece to the EOS incentive model: Part 1. https://medium.com/eos-new-york/the-missing-piece-to-the-eos-incentive-model-bd39977d243f.
- Pagnotta ES (2021) Decentralizing money: Bitcoin prices and blockchain security. *The Review of Financial Studies* ISSN 0893-9454, URL http://dx.doi.org/10.1093/rfs/hhaa149, hhaa149.
- Pham TD, Tran LT (1982) On functions of order statistics in the non IID case. Sankhyā: The Indian Journal of Statistics, Series A 251–261.
- Prat J, Walter B (2021) An equilibrium model of the market for bitcoin mining. *Journal of Political Economy* 129(8):000–000.
- Rejwan I, Mansour Y (2020) Top-k combinatorial bandits with full-bandit feedback. Algorithmic Learning Theory, 752–776 (PMLR).

- Roşu I, Saleh F (2021) Evolution of shares in a proof-of-stake cryptocurrency. *Management Science* 67(2):661–672.
- Rubin J (2021) Block.one pays \$27.5m to settle class-action lawsuit. Coindesk.
- Saleh F (2021) Blockchain without waste: Proof-of-stake. The Review of financial studies 34(3):1156–1190.
- The Block (2021) https://www.theblockcrypto.com/data/on-chain-metrics/ethereum.
- TRON (2018) TRON whitepaper version 2.0. https://tron.network/static/doc/white_paper_v_2_0.pdf.
- Tsoukalas G, Falk BH (2020) Token-weighted crowdsourcing. Management Science 66(9):3843–3859.
- Xu B, Luthra D, Cole Z, Blakely N (2018) EOS: An architectural, performance, and economic analysis. *Retrieved June* 11:2019.
- Yang F, Zhou W, Wu Q, Long R, Xiong NN, Zhou M (2019) Delegated proof of stake with downgrade: A secure and efficient blockchain consensus algorithm with downgrade mechanism. *IEEE Access* 7:118541–118555.
- Zheng P, Zheng Z, Wu J, Dai HN (2020a) Xblock-ETH: Extracting and exploring blockchain data from Ethereum. *IEEE Open Journal of the Computer Society* 1:95–106.
- Zheng W, Zheng Z, Dai HN, Chen X, Zheng P (2020b) Xblock-EOS: Extracting and exploring blockchain data from EOSIO. arXiv preprint arXiv:2003.11967.

Appendix

A Proofs

A.1 Posterior probabilities

Lemma 2. Let c be a producer with a priori probability to be honest p, suppose a voter receives a signal

$$s^* = \begin{cases} p_h + \epsilon & \text{if Producer } j \text{ is honest} \\ p_m + \epsilon & \text{if Producer } j \text{ is malicious} \end{cases}$$

with $\epsilon \sim \mathcal{N}(0, \sigma^2)$, then

(i)
$$\Pr[c = H \mid s^*] = \frac{1}{1 + \frac{1-p}{n}e^{\frac{(s^*-p_h)^2 - (s^*-p_m)^2}{2\sigma^2}}}$$

(ii)
$$f_{s|H}(x) = \frac{\sigma}{\sqrt{2\pi}x(1-x)(p_h - p_m)} \cdot e^{-\left(\frac{(p_h - p_m)^2 + 2\sigma^2 \log\left(\frac{p(1-x)}{(1-p)x}\right)}{2\sqrt{2}\sigma(p_h - p_m)}\right)^2}$$

One useful implication of Lemma 2 is that we can interchangeably talk about the voters considering the probabilities of producers to be honest conditioned on their signals instead of the original signals. Meaning, the model facilitates comparisons with Bayesian posteriors. In particular conditioned on s_{ij}^* , Lemma 2 shows that the probability that producer c_j is honest is

$$s_{ij} \stackrel{\text{def}}{=} \Pr[c_j = H | s_{ij}^*] = \frac{1}{1 + \frac{1 - p_j}{p_j} e^{\frac{(s_{ij}^* - p_h)^2 - (s_{ij}^* - p_m)^2}{2\sigma_{ij}^2}}}.$$
(17)

Proof of Lemma 2. Part (i): Let $f_{\epsilon}(x)$ denote the PDF of ϵ . Bayes' Theorem says

$$\Pr[c = H \mid s^*] = \frac{\Pr[c = H] \Pr[s^* \mid c = H]}{\Pr[s^*]}$$
(18)

$$= \frac{\Pr[c = H] \Pr[s^* \mid c = H]}{(\Pr[c = H] \Pr[s^* \mid c = H] + \Pr[c = M] \Pr[s^* \mid c = M])}$$
(19)

$$= \frac{1}{1 + \frac{\Pr[c=M]}{\Pr[c=H]} \frac{\Pr[s^* \mid c=M]}{\Pr[s^* \mid c=H]}}$$
(20)

$$= \frac{1}{1 + \frac{1-p}{p} \frac{f_{\epsilon}(s^* - p_m)}{f_{\epsilon}(s^* - p_b)}} \tag{21}$$

(22)

Now,

$$f_{\epsilon}(x) = \frac{1}{\sigma\sqrt{2\pi}}e^{-\frac{x^2}{2\sigma^2}}.$$
 (23)

Thus

$$\Pr\left[c = H \mid s^*\right] = \frac{1}{1 + \frac{1-p}{p}e^{\frac{(s^* - p_h)^2 - (s^* - p_m)^2}{2\sigma^2}}}$$
(24)

Part (ii): Let

$$h(s^*) \stackrel{\text{def}}{=} \frac{1}{1 + \frac{1-p}{p}e^{\frac{(s^* - p_h)^2 - (s^* - p_m)^2}{2\sigma^2}}}$$
(25)

then $s = h(s^*)$, by Lemma 2.

Since $h(\cdot)$ is strictly increasing, the cumulative density function satisfies

$$F_s(x) = F_{s^*} \left(h^{-1}(x) \right) \tag{26}$$

and the conditional cumulative distribution function satisfies

$$F_{s|H}(x) = F_{s^*|H} \left(h^{-1}(x) \right) \tag{27}$$

Thus it suffices to calculate $h^{-1}(\cdot)$.

$$q = \frac{1}{1 + \frac{1 - p}{p} e^{\frac{(s^* - p_h)^2 - (s^* - p_m)^2}{2\sigma^2}}}$$

$$\updownarrow$$

$$\frac{1}{q} = 1 + \frac{1 - p}{p} e^{\frac{(s^* - p_h)^2 - (s^* - p_m)^2}{2\sigma^2}}$$

$$\updownarrow$$

$$\frac{p}{1 - p} \left(\frac{1}{q} - 1\right) = e^{\frac{(s^* - p_h)^2 - (s^* - p_m)^2}{2\sigma^2}}$$

$$\updownarrow$$

$$\frac{p(1 - q)}{(1 - p)q} = e^{\frac{(s^* - p_h)^2 - (s^* - p_m)^2}{2\sigma^2}}$$

$$\updownarrow$$

$$\log\left(\frac{p(1 - q)}{(1 - p)q}\right) = \frac{(s^* - p_h)^2 - (s^* - p_m)^2}{2\sigma^2}$$

$$\updownarrow$$

$$2\sigma^2 \log\left(\frac{p(1 - q)}{(1 - p)q}\right) = (s^* - p_h)^2 - (s^* - p_m)^2$$

$$\updownarrow$$

$$2\sigma^2 \log\left(\frac{p(1 - q)}{(1 - p)q}\right) = 2(p_m - p_h)s^* + p_h^2 - p_m^2$$

$$\updownarrow$$

$$s^* = \frac{p_h^2 - p_m^2 - 2\sigma^2 \log\left(\frac{p(1 - q)}{(1 - p)q}\right)}{2(p_h - p_m)}$$

Thus

$$h^{-1}(q) = \frac{p_h^2 - p_m^2 - 2\sigma^2 \log\left(\frac{p(1-q)}{(1-p)q}\right)}{2(p_h - p_m)}$$
(28)

Since $F_{s^*|H}(x) = F_{\epsilon}(s^* - p_h)$, and

$$f_{\epsilon}(x) \stackrel{\text{def}}{=} \frac{1}{\sigma\sqrt{2\pi}} e^{-\frac{x^2}{2\sigma^2}},\tag{29}$$

We have

$$f_{s|H}(x) = \frac{df}{dx} F_{s^*|H}(h^{-1}(x) - p_h)$$

$$= f_{s^*|H}(h^{-1}(x) - p_h) \cdot \frac{df}{dx} h^{-1}(x)$$
(30)

Now

$$f_{s^*|H}(h^{-1}(x)) = f_{\epsilon} \left(h^{-1}(x) - p_h \right)$$

$$= \frac{1}{\sigma \sqrt{2\pi}} e^{-\frac{\left(h^{-1}(x) - p_h \right)^2}{2\sigma^2}}$$

$$= \frac{1}{\sigma \sqrt{2\pi}} e^{-\frac{\left(\frac{-(p_h - p_m)^2 - 2\sigma^2 \log\left(\frac{p(1-x)}{(1-p)x}\right)}{2(p_h - p_m)}\right)^2}{2\sigma^2}}$$

$$= \frac{1}{\sigma \sqrt{2\pi}} e^{-\frac{\left(\frac{(p_h - p_m)^2 + 2\sigma^2 \log\left(\frac{p(1-x)}{(1-p)x}\right)}{2\sqrt{2}\sigma(p_h - p_m)} \right)^2}{2\sqrt{2}\sigma(p_h - p_m)}}$$
(31)

and

$$\frac{d}{dx}h^{-1}(x) = \frac{d}{dx} \frac{p_h^2 - p_m^2 - 2\sigma^2 \log\left(\frac{p(1-x)}{(1-p)x}\right)}{2(p_h - p_m)}
= -\frac{\sigma^2}{p_h - p_m} \frac{d}{dx} \log\left(\frac{p(1-x)}{(1-p)x}\right)
= \frac{\sigma^2}{p_h - p_m} \frac{1}{x(1-x)}$$
(32)

Thus by Equations 30, 31 and 32

$$f_{s|H}(x) = \frac{1}{\sigma\sqrt{2\pi}} e^{-\left(\frac{(p_h - p_m)^2 + 2\sigma^2 \log\left(\frac{p(1-x)}{(1-p)x}\right)}{2\sqrt{2}\sigma(p_h - p_m)}\right)^2} \cdot \frac{-\sigma^2}{x(x-1)(p_h - p_m)}$$

$$= \frac{\sigma}{\sqrt{2\pi}x(1-x)(p_h - p_m)} \cdot e^{-\left(\frac{(p_h - p_m)^2 + 2\sigma^2 \log\left(\frac{p(1-x)}{(1-p)x}\right)}{2\sqrt{2}\sigma(p_h - p_m)}\right)^2}$$
(33)

Similarly

$$f_{s|M}(x) = \frac{\sigma}{\sqrt{2\pi}x(1-x)(p_h - p_m)} \cdot e^{-\left(\frac{(p_h - p_m)^2 - 2\sigma^2 \log\left(\frac{p(1-x)}{(1-p)x}\right)}{2\sqrt{2}\sigma(p_h - p_m)}\right)^2}$$
(34)

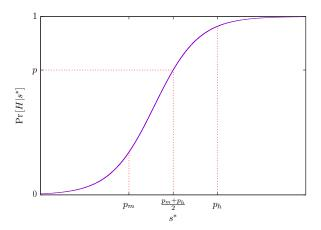


Figure 7: The probability a producer is honest, conditioned on a single voter's received signal, s^*

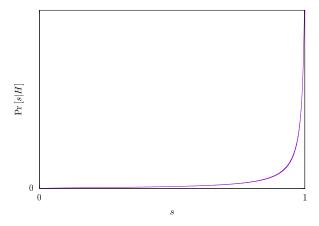


Figure 8: The distribution of the posterior probability, s, conditioned for an honest producer.

Lemma 3. Let c_j be a producer with a priori probability to be honest p_j , suppose voter v_i receives a signal (s_{ij}^*) about producers c_j honesty as in equation (2).

$$s_{ij}^* = \begin{cases} p_h + \epsilon_{ij} & \text{if Producer } j \text{ is honest} \\ p_m + \epsilon_{ij} & \text{if Producer } j \text{ is malicious} \end{cases}$$

with $\epsilon_{ij} \sim \mathcal{N}(0, \sigma_{ij}^2)$, then

$$\Pr\left[c_{j} = H \mid s_{1j}^{*}, \dots, s_{nj}^{*}\right] = \frac{1}{1 + \frac{1 - p_{j}}{p_{j}} e^{\frac{\sum_{i=1}^{n} \left[\left(s_{ij}^{*} - p_{h}\right)^{2} - \left(s_{ij}^{*} - p_{m}\right)^{2}\right]}{2\sigma_{ij}^{2}}}.$$

Proof of Lemma 3.

$$\Pr\left[c_{j} = H \mid s_{1j}^{*}, \dots, s_{nj}^{*}\right] = \frac{\Pr\left[c_{j} = H\right] \Pr\left[s_{1j}^{*}, \dots, s_{nj}^{*} \mid c_{j} = H\right]}{\Pr\left[s_{1j}^{*}, \dots, s_{nj}^{*} \mid c_{j} = H\right]}$$

$$= \frac{\Pr\left[c_{j} = H\right] \Pr\left[s_{1j}^{*}, \dots, s_{nj}^{*} \mid c_{j} = H\right]}{\left(\Pr\left[c_{j} = H\right] \Pr\left[s_{1j}^{*}, \dots, s_{nj}^{*} \mid c_{j} = H\right] + \Pr\left[c_{j} = M\right] \Pr\left[s_{1j}^{*}, \dots, s_{nj}^{*} \mid c_{j} = M\right]\right)}$$

$$= \frac{1}{1 + \frac{\Pr\left[c_{j} = M\right]}{\Pr\left[c_{j} = H\right]} \frac{\Pr\left[\left\{s_{1j}^{*}, \dots, s_{nj}^{*} \mid c_{j} = M\right\}}{\Pr\left[\left\{s_{1j}^{*}, \dots, s_{nj}^{*} \mid c_{j} = H\right\}}}$$

$$= \frac{1}{1 + \frac{\Pr\left[c_{j} = M\right]}{\Pr\left[c_{j} = H\right]} \frac{\prod_{i=1}^{n} \Pr\left[s_{ij}^{*} \mid c_{j} = M\right]}{\prod_{i=1}^{n} \Pr\left[s_{ij}^{*} \mid c_{j} = H\right]}}$$

$$= \frac{1}{1 + \frac{\Pr\left[c_{j} = M\right]}{\Pr\left[c_{j} = H\right]} \frac{\prod_{i=1}^{n} \Pr\left[s_{ij}^{*} \mid c_{j} = H\right]}{\prod_{i=1}^{n} \Pr\left[s_{ij}^{*} \mid c_{i} = H\right]}}$$

$$= \frac{1}{1 + \frac{\Pr\left[c_{j} = M\right]}{\Pr\left[c_{j} = H\right]} \frac{\prod_{i=1}^{n} \Pr\left[s_{ij}^{*} \mid c_{j} = H\right]}{\Pr\left[s_{ij}^{*} \mid c_{j} = H\right]}}$$

$$= \frac{1}{1 + \frac{\Pr\left[c_{j} = M\right]}{\Pr\left[c_{j} = H\right]} \frac{\prod_{i=1}^{n} \Pr\left[s_{ij}^{*} \mid c_{j} = H\right]}{\Pr\left[s_{ij}^{*} \mid c_{j} = H\right]}}$$

$$= \frac{1}{1 + \frac{\Pr\left[c_{j} = M\right]}{\Pr\left[c_{j} = H\right]} \frac{\prod_{i=1}^{n} \Pr\left[s_{ij}^{*} \mid c_{j} = H\right]}{\Pr\left[s_{ij}^{*} \mid c_{j} = H\right]}}$$

$$= \frac{1}{1 + \frac{\Pr\left[c_{ij} = M\right]}{\Pr\left[c_{ij} = H\right]} \frac{\Pr\left[s_{ij}^{*} \mid c_{ij} = H\right]}{\Pr\left[s_{ij}^{*} \mid c_{ij} = H\right]}}$$

$$= \frac{1}{1 + \frac{\Pr\left[c_{ij} = M\right]}{\Pr\left[s_{ij}^{*} \mid c_{ij} = H\right]}}$$

$$= \frac{1}{1 + \frac{\Pr\left[c_{ij} = M\right]}{\Pr\left[s_{ij}^{*} \mid c_{ij} = H\right]}} \frac{1}{1 + \frac{\Pr\left[s_{ij}^{*} \mid c_{ij} = H\right]}{\Pr\left[s_{ij}^{*} \mid c_{ij} = H\right]}}$$

$$= \frac{1}{1 + \frac{1 - p_j}{p_j} \frac{\prod_{i=1}^n f_{\epsilon_{ij}}(s_{ij}^* - p_m)}{\prod_{i=1}^n f_{\epsilon_{ij}}(s_{ij}^* - p_h)}}$$
(39)

(40)

Now,

$$f_{\epsilon_{ij}}(x) = \frac{1}{\sigma_{ij}\sqrt{2\pi}}e^{-\frac{x^2}{2\sigma_{ij}^2}}.$$
(41)

Thus

$$\Pr\left[c_{j} = H \mid s_{1j}^{*}, \dots, s_{nj}^{*}\right] = \frac{1}{1 + \frac{1 - p_{j}}{p_{i}} e^{\frac{\sum_{i=1}^{n} (s_{ij}^{*} - p_{m}) - (s_{ij}^{*} - p_{h})}{2\sigma_{ij}^{2}}}}.$$
(42)

A.2 Proofs for Section 6

Proof of Theorem 1. We condition on the number of honest and dishonest producers. There are m producers, and each is honest with probability p. Suppose there are a honest producers and $b \stackrel{\text{def}}{=} m - a$ dishonest producers. (Note that $a \sim \text{Bin}(m, p)$).

The committee is *honest* if at least $\lceil 2/3k \rceil$ of the elected block producers are honest.

Claim 1. The committee is honest if and only if the $\lceil 2/3k \rceil$ -st top-ranked honest producer has more votes than the $\lceil 1/3k \rceil$ -th ranked dishonest producer

Let X_1^h, \ldots, X_a^h denote the number of votes received by an honest producer j and $X_{a,1}^h, \ldots, X_{a,a}^h$ their order statistics. Similarly, let X_1^m, \ldots, X_b^m denote the number of votes received by a malicious

producer j and $X_{b,1}^m, \ldots, X_{b,b}^m$ their order statistics. With this notation Claim 1 becomes:

$$X^{h}{}_{a,a-\lceil 2/3k\rceil+1} > X^{m}{}_{b,b-\lceil 1/3k\rceil+1} \tag{43}$$

We define $X\stackrel{\mathrm{def}}{=} X^h{}_{a,a-\lceil 2/3k\rceil+1}$ and $Y\stackrel{\mathrm{def}}{=} X^m{}_{b,b-\lceil 1/3k\rceil+1}.$

If $a < \lceil 2/3k \rceil$ then the success probability is zero. Also if $a > m - \lceil 1/3k \rceil$ then $b < \lceil 1/3k \rceil$ so the success probability is 1 hence:

$$\Pr\left[\mathbb{T} = H\right] = \sum_{a=m-\lceil 1/3k \rceil+1}^{m} 1 \cdot \Pr\left[a = a\right] + \sum_{a=\lceil 2/3k \rceil}^{m-\lceil 1/3k \rceil} \Pr\left[X > Y | a = a\right] \Pr\left[a = a\right]$$
(44)

We have:

$$\Pr\left[a=a\right] \sim \operatorname{Bin}\left(m,p\right) = \binom{m}{a} p^{a} (1-p)^{m-a} \tag{45}$$

For any discrete, independent random variables, X and Y

$$\Pr[X > Y] = \sum_{x} \Pr[X = x] \Pr[Y < x] \tag{46}$$

so together with Theorems 8,9 we have:

$$\Pr[X > Y] = \sum_{x=0}^{n} \Pr[X = x] \Pr[Y < x]$$
(47)

$$= \sum_{x=0}^{n} f_X(x)(F_Y(x) - f_Y(x))$$
(48)

$$= \sum_{x=0}^{n} \left[\left(\sum_{j=0}^{\lfloor 2/3k \rfloor - 1} \binom{a}{j} \left(\left(1 - F^h(x) \right)^j \left(F^h(x) \right)^{a-j} - \left(1 - F^h(x) + f^h(x) \right)^j \left(F^h(x) - f^h(x) \right)^{a-j} \right) \right]$$
(49)

 $\left(\sum_{j=0}^{\lceil 1/3k \rceil - 1} {b \choose j} \left(1 - F^m(x) + f^m(x)\right)^j \left(F^M(x) - f^m(x)\right)^{b-j}\right)$ (50)

Plugging the last equation and Equation 45 to Equation 44 gives the result. \Box

Proof of Theorem 2. If the probability that voter i votes for candidate j when candidate j is honest (resp. dishonest) is p_i^h (resp. p_i^m), then the total number of votes for candidate j is distributed as a Poisson Binomial with parameters p_1^h, \ldots, p_n^h (resp. p_1^m, \ldots, p_n^m).

Then applying Equation 84 in Definition 7 gives the result. \Box

Proof of Proposition 1. The number of votes received by an honest producer is distributed according to a Poisson random variable with parameters p_1^h, \ldots, p_n^h , where

$$p_i^h = 1 - F_{s|H}(z_i) (51)$$

$$=1-\Phi\left(\frac{h^{-1}(z_i)-p_h}{\sigma_i}\right) \tag{52}$$

where Φ is the CDF of the standard normal distribution and $h^{-1}(\cdot)$ is defined in Equation 28. Similarly, the number of of votes received by a dishonest producer is distributed according to a Poisson random variable with p_1^m, \ldots, p_n^m , where

$$p_i^m = 1 - F_{s|M}(z_i) (53)$$

$$=1-\Phi\left(\frac{h^{-1}(z_i)-p_m}{\sigma_i}\right) \tag{54}$$

Proof of Proposition 2. When voters follow the cardinal strategy, for voter i to vote for candidate j, its signal needs to be among the top z_i signals, meaning:

$$p_i = \Pr[s_{ij} \text{ is in the top } z_i \text{ signals}]$$
 (55)

Let $S_{m,1}^i, \ldots, S_{m,m}^i$ denote that order statistics of s_{i1}, \ldots, s_{im} . Then for candidate j to be chosen by voter i it needs to hold that $s_{ij} \geq S_{m,z_i}^i$ so:

$$p_i = \Pr\left[s_{ij} \ge S_{m,z_i}^i\right] = \Pr\left[s_i \ge S_{m,z_i}^i\right]$$
(56)

with the last equality since we assumed $\sigma_{ij} = \sigma_i$. Let $X_i = s_i$ and $Y_i = S_{m,z_i}^i$ then equation 56 becomes:

$$p_{i} = \Pr[X_{i} \ge Y_{i}] = \int_{-\infty}^{\infty} \Pr[Y_{i} \le x] \Pr[X_{i} = x] dx = \int_{-\infty}^{\infty} F_{Y_{i}}(x) f_{X_{i}}(x) dx$$
 (57)

As in the Proof of Theorem 1, we condition on the number of honest producers: a. $a \sim \text{Bin}(m,p)$ where p is the probability of a producer to be honest. The real valued random variables $(s_{ij})_{1 \leq j \leq m}$ are drawn from two populations. Lemma 2 provides the PDF and CDF of honest producers $f_{s_i|H}, F_{s_i|H}$ and malicious producers $f_{s_i|M}, F_{s_i|M}$. W.L.O.G, suppose that $F_{s_{ij}} = F_{s_i|H}$ for all $1 \leq j \leq a$ and $F_{s_{ij}} = F_{s_i|M}$ for all $a+1 \leq j \leq m$. By Theorem 11 we have that

$$F_{Y_{i}}(x) = \sum_{l=z_{i}}^{m} \frac{(a!(m-a)!)^{2}}{z_{i}!(m-z_{i})!}$$

$$\sum_{\substack{0 \leq \lambda_{1} \leq z_{i} \\ 0 \leq \lambda_{2} \leq m-z_{i} \\ \lambda_{1}+\lambda_{2}=a}} \left[\binom{z_{i}}{\lambda_{1}} \left(F_{s_{i}|H}\right)^{\lambda_{1}} \left(F_{s_{i}|M}\right)^{z_{i}-\lambda_{1}} \binom{m-z_{i}}{\lambda_{2}} \left(1-F_{s_{i}|H}\right)^{\lambda_{2}} \left(1-F_{s_{i}|M}\right)^{m-z_{i}-\lambda_{2}} \right]$$
(58)

So finally Equation 57 becomes:

$$p_i = \sum_{a=0}^{m} p^a (1-p)^{m-a} \int_{-\infty}^{\infty} F_{Y_i(x)} f_{s_i}(x) dx,$$
 (59)

where F_{Y_i} is given by Equation 58. If the candidate is honest then p_i^h is given by Equation 59 with $f_{s_i} = f_{s_i|H}$ derived in Lemma 2. Similarly, if the candidate is malicious then p_i^m is given by Equation 59 with $f_{s_i} = f_{s_i|M}$.

Proof of Lemma 1. Follows immediately from Lemma 4,5 and stochastic order definition 9. \square **Proof of Proposition 3.** Suppose that voter v_1 receives conditioned signals s_j on candidate c_j and they are sorted so that $s_1 \geq \cdots \geq s_m$. Let $C_{v_1} = \{c_{j_1}, \ldots, c_{j_z}\}$ be voter v_1 strategy then the candidates on the chosen committee are $\mathbb{T} = \{c_{j_1}, \ldots, c_{j_z}, c_{j_{z+1}}, \ldots, c_{j_k}\}$ where $c_{j_{z+1}}, \ldots, c_{j_k}$ are filled adversarially. Let X be the random variable that is the number of honest producers on the chosen committee. Then X is a Poisson Binomial with probabilities $(s_{j_1}, \ldots, s_{j_z}, s_{j_{z+1}}, \ldots, s_{j_k})$ and so $\Pr[\mathbb{T} = H] = \Pr[X > 2/3k]$. Define X_P with $P = \{s_{j_1}, \ldots, s_{j_l}\} \subseteq \{s_1, \ldots, s_m\}$ to be the Poisson Binomial with parameters $(s_{j_1}, \ldots, s_{j_l})$ then by Lemma 1 we have (with x = 2/3k) that

$$\underset{P\subseteq\{s_1,\dots,s_m\}}{\operatorname{argmax}} \Pr[X_P > 2/3k] = \{s_1,\dots,s_k\}$$
(60)

So by definition the optimal strategy for v_1 is achieved by setting z = k and $C_{v_1} = \{c_1, \ldots, c_k\}$. That is, choosing the top z = k candidates which is the Cardinal strategy with z = k.

Proof of Proposition 4. It suffices to consider the single voter case. Let $z \in (0,1)$ and suppose voter v_1 receives ordered, conditioned signals s_j , follows the threshold strategy and votes for all candidates $s_j > z$. Let $m_z \in [0, ..., m]$ denote the number of candidates that receive a vote.

If $m_z \neq k$ then this strategy is not optimal by equation 60. To show that the Threshold strategy is not optimal, it remains to show that $\Pr[m_z \neq k] > 0$.

Since m_z is distributed as a Poisson Binomial with parameters p_1, \ldots, p_m with $p_j \stackrel{\text{def}}{=} \Pr[s_j > z]$ and $p_j > 0, \forall j \in [1, \ldots, m]$, we have that $\Pr[m_z = i] > 0$ for all $i \in [0, \ldots, m]$, which means that $\Pr[m_z = k] < 1$.

Proof of Proposition 5. Suppose that the resulting posterior probabilities of honesty for the candidates using Lemma 3 are s_j and they are sorted so that $s_1 \geq \cdots \geq s_m$. Let the elected candidates on the committee be $\mathbb{T} = \{c_{j_1}, \ldots, c_{j_k}\}$. Let X be the random variable that is the number of honest producers on the chosen committee. Then X is a Poisson Binomial with probabilities $(s_{j_1}, \ldots, s_{j_k})$ and so $\Pr[\mathbb{T} = H | \mathbf{s}_i] = \Pr[X > 2/3k]$. Define X_P with $P = \{s_{j_1}, \ldots, s_{j_l}\} \subseteq \{s_1, \ldots, s_m\}$ to be the Poisson Binomial with parameters $(s_{j_1}, \ldots, s_{j_l})$ then by Lemma 1 we have (with x = 2/3k) that

$$\underset{P\subseteq\{s_1,\dots,s_m\}}{\operatorname{argmax}} \Pr[X_P > 2/3k] = \{s_1,\dots,s_k\}$$
(61)

If we set z = k and $C_{v_i} = \{c_1, \ldots, c_k\}$. That is, choosing the top z = k candidates based on the posteriors s_i we achieve the maximum on the RHS of equation (61).

Proof of Proposition 6. Proposition 3 shows that for $z \neq k$ the Cardinal strategy may be suboptimal.

Consider a setting with two voters, where $p_m = p_h$. When $p_m = p_h$, all the signals are uninformative, i.e., $s_{ij} = p$ for all $i \in [n], j \in [m]$.

Now, suppose both voters follow the cardinal strategy with thresholds z_0, z_1 . In this case, voter i will vote (randomly) for z_i candidates.

Since there are only two voters, every candidate receives 0, 1 or 2 votes. Let X_0, X_1, X_2 denote the subsets producers that receive 0, 1 and 2 votes respectively. Let \mathcal{H} and \mathcal{M} denote the set of honest and dishonest producers.

Thus $X_0 \overset{.}{\bigcup} X_1 \overset{.}{\bigcup} X_2 = [m] = \mathcal{H} \overset{.}{\bigcup} \mathcal{M}$, where $\overset{.}{\bigcup}$ denotes the disjoint union of sets.

First, note that since there are two voters,

$$|X_1| + 2|X_2| = z_0 + z_1 \tag{62}$$

Since $|X_2| \leq \min(z_0, z_1)$, we have $|X_1 \cup X_2| \geq \max(z_0, z_1)$, which means that when $\max(z_0, z_1) \geq k$ (i.e., either voter votes for k candidates) no candidates from X_0 will ever make it to the committee. To show that the threshold $z_i = k$ strategy is suboptimal, it suffices to consider strategies with $\max(z_0, z_1) \geq k$.

Since we assume that ties are broken in a worst-case fashion, the committee will be dishonest if and only if there are x dishonest candidates in X_2 and there are at least t+1-x dishonest candidates in X_1 and $|X_2| \le k - (t+1-x)$. because in this case, the adversary can choose k - (t+1-x) dishonest candidates from X_1 to fill the committee.

In other words, the committee will be dishonest with probability

$$\Pr\left[\mathbb{T} \neq H\right] = \sum_{a=0}^{\min(z_0, z_1)} \Pr[|X_2| = a] \sum_{x=0}^{a} \Pr[|X_2 \cap \mathcal{M}| = x \mid |X_2| = a] \Pr[|X_1 \cap \mathcal{M}| \ge t + 1 - x]$$
(63)

Note that if we did *not* assume $\min(z_0, z_1) \ge k$, some candidates from X_0 could make it onto the committee, and Equation 63 would have extra terms.

Now $|X_2|$ is distributed as a hypergeometric random variable with parameters (z_0, z_1, m) (i.e., z_1 draws from a population of size m with z_0 "distinguished" items), and $|X_1|$ is distributed as a $z_0 + z_1 - 2|X_2|$.

Thus we have

$$\Pr\left[|X_2| = a\right] = \frac{\binom{z_0}{a} \binom{m - z_0}{z_1 - a}}{\binom{m}{z_1}} \tag{64}$$

Since each producer is dishonest independently with probability p, the number of dishonest producers in X_2 is binomial random variable with parameters a, p.

$$\Pr[|X_2 \cap \mathcal{M}| = x \mid |X_2| = a] = \Pr[Bin(a, p) = x]$$
 (65)

(66)

and

$$\Pr[|X_1 \cap \mathcal{M}| = x \mid |X_2| = a] = \Pr[|X_1 \cap \mathcal{M}| = x \mid |X_1| = z_0 + z_1 - 2a]$$
(67)

$$= \Pr\left[\text{Bin}(z_0 + z_1 - 2a, p) = x\right] \tag{68}$$

(69)

Equation 63 becomes

$$\Pr\left[\mathbb{T} \neq H\right] = \sum_{a=0}^{\min(z_{0}, z_{1})} \Pr\left[|X_{2}| = a\right] \cdot \sum_{x=0}^{a} \Pr\left[\text{Bin}(a, p) = x\right] \cdot \Pr\left[\text{Bin}(z_{0} + z_{1} - 2a, p) \geq t + 1 - x\right]$$

$$= \sum_{a=0}^{\min(z_{0}, z_{1})} \Pr\left[|X_{2}| = a\right] \cdot \Pr\left[\text{Bin}(z_{0} + z_{1} - a, p) \geq t + 1\right]$$

$$\geq \sum_{a=0}^{\min(z_{0}, z_{1})} \Pr\left[|X_{2}| = a\right] \cdot \Pr\left[\text{Bin}(\max(z_{0}, z_{1}), p) \geq t + 1\right]$$

$$= \Pr\left[\text{Bin}(\max(z_{0}, z_{1}), p) \geq t + 1\right]$$

$$(71)$$

When $z_0 = z_1 = k$ (both voters vote for k producers) Equation 70 becomes

$$\sum_{a=0}^{k} \Pr[|X_2| = a] \cdot \sum_{x=0}^{a} \Pr[\text{Bin}(a, p) = x] \cdot \Pr[\text{Bin}(2(k-a), p) \ge t + 1 - x]$$
 (72)

$$= \sum_{a=0}^{k} \Pr[|X_2| = a] \cdot \Pr[Bin(2k - a, p) \ge t + 1]$$
(73)

$$> \sum_{a=0}^{k} \Pr[|X_2| = a] \cdot \Pr[\text{Bin}(k, p) \ge t + 1]$$
 (74)

$$=\Pr\left[\operatorname{Bin}(k,p) \ge t+1\right] \tag{75}$$

When $z_0 = k$, and $z_1 = 0$ (voter 1 abstains) Equation 70 becomes

$$\Pr\left[\text{Bin}(k,p) \ge t+1\right] = \sum_{b=t+1}^{k} {k \choose b} (1-p)^b p^{k-b} \tag{76}$$

Here, we see that Equation 72 is strictly greater than Equation 76, so voter 1 is strictly better off setting $z_1 = 0$ (voting for no producers) than voting for k producers.

Proof of Theorem 3. First, note that since $|\mathcal{H}| \geq 2/3k$, then if all members of \mathcal{H} receive more votes than all dishonest producers, then the committee will be honest. Thus it suffices to show that all members of \mathcal{H} will receive more votes than all members of \mathcal{M} with high probability.

Let X_j denote the number of votes received by producer j. Then X_j is a Poisson Binomial with parameters p_{1j}, \ldots, p_{nj} .

Fix $j_h \in \mathcal{H}$, and $j_m \in \mathcal{M}$. Then, by assumption

$$\sum_{i=1}^{n} p_{ij_h} \ge n\delta + \sum_{i=1}^{n} p_{ij_m} \tag{77}$$

The Chernoff bound for Poisson Binomials (Theorem 6) shows that for all t > 0

$$\Pr\left[X_{j_h} < \sum_{i=1}^{n} p_{ij_h} - t\right] \le e^{-\frac{2t^2}{n}} \tag{78}$$

and similarly

$$\Pr\left[X_{j_m} > \sum_{i=1}^{n} p_{ij_m} + t\right] \le e^{-\frac{2t^2}{n}} \tag{79}$$

If $X_{j_h} \leq X_{j_m}$, then either

$$X_{j_h} < \sum_{i=1}^{n} p_{ij_h} - \frac{n\delta}{2} \tag{80}$$

or

$$X_{j_m} > \sum_{i=1}^{n} p_{ij_m} + \frac{n\delta}{2}.$$
 (81)

By a union bound, the probability that either of these events happens is bounded by

$$2e^{-\delta^2 n/2}. (82)$$

Taking a union bound over all pairs $j_h \in \mathcal{H}$, and $j_m \in \mathcal{M}$, we have the probability that all $j_h \in \mathcal{H}$ receive more votes than all $j_m \in \mathcal{M}$, is at least

$$1 - 2m^2 e^{-\delta^2 n/2}. (83)$$

B Poisson Binomial Distributions

B.1 Definitions

Definition 7 (Poisson Binomial Distribution). If $\{X_i\}$ are independent Bernoulli random variables, and $\Pr[X_i = 1] = p_i$, then the distribution of $X \stackrel{\text{def}}{=} \sum_i X_i$ is called the Poisson Binomial Distribution with parameters (p_1, \ldots, p_n) .

A simple counting argument shows that if X has a Poisson Binomial distribution with parameters p_1, \ldots, p_n , then for any $\ell \in 0, \ldots, n$

$$\Pr[X = \ell] = \sum_{A \in F_{\ell}} \prod_{i \in A} p_i \prod_{j \in A^c} 1 - p_j$$
(84)

where F_{ℓ} is the set of all subsets of ℓ integers that can be selected from $\{1, \ldots, n\}$.

Lemma 4 (Symmetry of Poisson Binomial Distributions). Suppose $\sigma : [n] \to [n]$ is a permutation, and let X be a Poisson Binomial random variable with parameters p_1, \ldots, p_n , and X' be a Poisson Binomial random variable with parameters $\sigma(p_1), \ldots, \sigma(p_n)$, then for all $\ell \in {0, \ldots, n}$,

$$\Pr\left[X = \ell\right] = \Pr[X' = \ell]$$

Lemma 5 (Monotonicity). Suppose X is a Poisson Binomial random variable with parameters p_1, \ldots, p_n , and X' is a Poisson Binomial random variable with parameters p'_1, \ldots, p'_n , satisfying $p_i \leq p'_i$ for $i = 1, \ldots, n$, then

$$X <_{\operatorname{st}} X'$$
.

Proof. The proof follows immediately from Lemma 6 since a Bernoulli random variable with parameter p'_i stochastically dominates a Bernoulli random variable with parameter $p_i \leq p'_i$.

B.2 Alternative characterizations of Poisson Binomial Distribution

Theorem 4 (Alternative characterization of a PDF of a Poisson Binomial Fernández and Williams (2010)). If X has a Poisson Binomial Distribution with parameters (p_1, \ldots, p_n) , then

$$\Pr\left[X=t\right] = \frac{1}{n+1} \sum_{j=0}^{n} \left(e^{-2\pi i \frac{jt}{n+1}} \prod_{k=1}^{n} \left(p_k e^{2\pi i \frac{j}{n+1}} + (1-p_k) \right) \right)$$
(85)

We use $f_{p_1,...,p_n}^{(PB)}(x)$ to denote the PDF of a Poisson Binomial random variable with parameters $p_1,...,p_n$.

Theorem 5 (CDF of a Poisson Binomial Fernández and Williams (2010)). If X has a Poisson Binomial Distribution with parameters (p_1, \ldots, p_n) , then

$$\Pr\left[X \ge t\right] = 1 - \frac{1}{n+1} \sum_{j=0}^{n} \left(\left(\sum_{k=0}^{t-1} e^{-2\pi i \frac{jk}{n+1}} \right) \prod_{\ell=1}^{n} p_{\ell} e^{2\pi i \frac{j}{N+1}} + (1 - p_{\ell}) \right)$$
(86)

We use $F_{p_1,...,p_n}^{(PB)}(x)$ to denote the CDF of a Poisson Binomial random variable with parameters $p_1,...,p_n$.

B.3 Concentration bounds

Theorem 6 (Chernoff-Hoeffding (Dubhashi and Panconesi 2009, Theorem 1.1)). Let $X = \sum_{i=1}^{n} X_i$ is a Poisson Binomial with parameters $\{p_i\}$, and define $\bar{p} \stackrel{\text{def}}{=} \frac{1}{n} \sum_{i=1}^{n} p_i$, then

$$\Pr[X > n\bar{p} + t] \le e^{-2t^2/n}$$
 (87)

$$\Pr[X < n\bar{p} - t] \le e^{-2t^2/n}$$
 (88)

Linear combinations of order statistics of Poisson Binomial RVs also satisfy a central limit theorem Pham and Tran (1982).

C Order Statistics

Definition 8 (Order statistics). Let X_1, \ldots, X_n be random variables. Define $X_{n,1}, \ldots, X_{n,n}$ to be the order statistics of X_1, \ldots, X_n , to X_1, \ldots, X_n in sorted order.

Remark 1. The random variables $X_{n,1}, \ldots, X_{n,n}$ are dependent even if the underlying $\{X_i\}$ are independent, and they satisfy

$$X_{n,1} \le \dots \le X_{n,n}. \tag{89}$$

Theorem 7. If $\{X_i\}$ are continuous IID random variables, with absolutely continuous PDF f(x) and CDF, F(x), then the CDF of the kth order statistic from a sample of size n is

$$\Pr\left[X_{n,k} \le x\right] = F_{(k,n)}(x) = \sum_{j=k}^{n} \binom{n}{j} \left(F(x)\right)^{j} (1 - F(x))^{n-j} \tag{90}$$

Theorem 8. If $\{X_i\}$ are discrete IID random variables, with PDF f(x) and CDF, F(x), then the PDF of the kth order statistic from a sample of size n is

$$\Pr\left[X_{n,k} = x\right] = f_{(k,n)}(x) = \sum_{j=0}^{n-k} \binom{n}{j} \left((1 - F(x))^j \left(F(x) \right)^{n-j} - (1 - F(x) + f(x))^j \left(F(x) - f(x) \right)^{n-j} \right). \tag{91}$$

Theorem 9. If $\{X_i\}$ are discrete IID random variables, with PDF f(x) and CDF, F(x), then the CDF of the kth order statistic from a sample of size n is

$$\Pr\left[X_{n,k} \le x\right] = F_{(k,n)}(x) = \sum_{j=0}^{n-k} \binom{n}{j} \left(1 - F(x)\right)^j (F(x))^{n-j} \tag{92}$$

Theorem 10 (Bapat-Beg Theorem (Glueck et al. 2008, Theorem 3.1)). Let X_i , $i=1,\ldots,m$ independent, real-valued random variables with cdf $F_i(x)$ respectively. Y_i the order statistics defined by sorting the values of X_i . Let $n, 1 \leq n_1 < n_2 < \cdots < n_k \leq m$ and $y_1 \leq y_2 \leq \cdots \leq y_k$ the values of the arguments of the joint cdf of $\{Y_{n_1}, Y_{n_2}, \ldots, Y_{n_k}\}$. Define the index vector $\mathbf{i} = (i_0, i_1, \ldots, i_{k+1})$ and the summation index set $\mathcal{I} = \{\mathbf{i} : 0 = i_0 \leq i_1 \leq \cdots \leq i_k \leq i_{k+1} = m, \text{ and } i_j \geq n_j \text{ for all } 1 \leq j \leq k\}$. The joint cdf of the order statistics satisfies:

$$F_{Y_{n_1},\dots,Y_{n_k}}(y_1,\dots,y_k) = \sum_{\mathbf{i}\in\mathcal{I}} \frac{P_{i_1,\dots,i_k}(y_1,\dots,y_k)}{(i_1-i_0)!(i_2-i_1)!\cdots(i_{k+1}-i_k)!},$$
(93)

where $P_{i_1,...,i_k}(y_1,...,y_k)$ are permanents of block matrices

$$P_{i_1,\dots,i_k}(y_1,\dots,y_k) = \operatorname{per}\left[[F_i(y_j) - F_i(y_{j-1})]_{(i_j-i_{j-1})\times 1} \right]_{j=1,i=1}^{j=k,i=m},$$
(94)

with the subscripts indicating the dimensions of blocks created by the repetition of the term in the brackets, and $F_i(y_0) = 0$, $F_i(y_{k+1}) = 1$.

Theorem 11 ((Glueck et al. 2008, Theorem 3.2)). With notation as in Theorem 10, suppose that $F_i(x) = F(x)$ for all $1 \le i \le n$, and $F_i(x) = G(x)$ for all $n + 1 \le i \le m$. Then:

$$F_{Y_{n_1},\dots,Y_{n_k}}(y_1,\dots,y_k) = \sum_{\mathbf{i}\in\mathcal{I}} \sum_{\lambda} \prod_{j=1}^{k+1} \frac{n!(m-n)!}{\lambda_j!(i_j-i_{j-1}-\lambda_j)!} \left[F(y_j) - F(y_{j-1})\right]^{\lambda_j} \left[G(y_j) - G(y_{j-1})\right]^{i_j-i_{j-1}-\lambda_j},$$
(95)

where $\lambda = (\lambda_1, \lambda_2, \dots, \lambda_{k+1})$ ranges over all integer vectors such that

$$\lambda_1 + \lambda_2 + \dots + \lambda_{k+1} = n, \ 0 \le \lambda_i \le i_j - i_{j-1},$$
 (96)

and $F(y_0) = G(y_0) = 0$, $F(y_{k+1}) = G(y_{k+1}) = 1$.

Definition 9 (Orderings). Let X and Y be random variables with PDFs f_X , f_Y and CDFs F_X , F_Y .

• Stochastic Order:

$$X \leq_{\text{st}} Y \Leftrightarrow F_Y(x) \leq F_X(x) \text{ for all } x$$
, (97)

• Hazard-rate Order:

$$X \leq_{\operatorname{hr}} Y \Leftrightarrow (1 - F_Y(x))/(1 - F_X(x)) \text{ is increasing in } x$$
, (98)

• Likelihood-ratio Order:

$$X \leq_{\operatorname{lr}} Y \Leftrightarrow f_Y(x)/f_X(x) \text{ is increasing in } x$$
, (99)

Lemma 6 (Summations). If $X_1 \ge_{\text{st}} Y_1$, and $X_2 \ge_{\text{st}} Y_2$, then

$$X_1 + X_2 \ge_{\text{st}} Y_1 + Y_2$$

Proof.

$$\Pr[X_1 + X_2 \ge t] = \sum_{x_1=0}^n \sum_{x_2=t-x_1}^n \Pr[X_1 = x_1] \Pr[X_2 = x_2]$$

$$= \sum_{x_1=0}^n \left(\sum_{x_2=t-x_1}^n \Pr[X_2 = x_2]\right) \Pr[X_1 = x_1]$$

$$= \sum_{x_1=0}^n \Pr[X_2 \ge t - x_1] \Pr[X_1 = x_1]$$

$$\ge \sum_{x_1=0}^n \Pr[Y_2 \ge t - x_1] \Pr[X_1 = x_1]$$

$$= \sum_{x_1=0}^n \left(\sum_{x_2=t-x_1}^n \Pr[Y_2 = x_2]\right) \Pr[X_1 = x_1]$$

$$= \sum_{x_2=0}^n \left(\sum_{x_1=t-x_2}^n \Pr[X_1 = x_1]\right) \Pr[Y_2 = x_2]$$

$$= \sum_{x_2=0}^n \Pr[X_1 \ge t - x_2] \Pr[Y_2 = x_2]$$

$$\ge \sum_{x_2=0}^n \Pr[Y_1 \ge t - x_2] \Pr[Y_2 = x_2]$$

$$= \sum_{x_2=0}^n \left(\sum_{x_1=t-x_2}^n \Pr[Y_1 = x_1]\right) \Pr[Y_2 = x_2]$$

$$= \Pr[Y_1 + Y_2 \ge t]$$

Corollary 3. If X is a Poisson Binomial with parameters $p_1, \ldots, p_t, p_{t+1}$, and Y is a Poisson Binomial with parameters p_1, \ldots, p_t , then

$$X \ge_{\rm st} Y \tag{100}$$

46

D Alternative Objective Function: Quality Model

Our main model considers discrete types of producers ("honest" and "dishonest"). In addition to selecting honest producers, voters may be interested in electing block producers who will offer the highest *performance* (e.g. transaction throughput). In this section, we outline an alternative model where producers vary continuously based on their "quality" (e.g. a metric of their computing performance, uptime and network latency). As before, voters receive a noisy signal about each producer's quality, and the voters use approval voting to elect a committee.

Definition 10 (Continuous quality model). Producer j has an (unknown) quality, $q_j \sim \mathcal{Q}$ for some (known) quality distribution \mathcal{Q} . As before, suppose voter i receives a quality estimate $\hat{q}_{ij} = q_j + \epsilon_{ij}$, where $\epsilon_{ij} \sim N(0, \sigma_i)$.

As above, voter i will rank the block producers in order of the signals $\{q_{ij}\}_j$, and may employ a *Threshold* or *Cardinality* voting strategy to determine how many block producers they choose to elect.

When focusing on honesty, we considered a one-shot game, since a single dishonest committee can potentially wreak havoc on the system, whereas a single low performing committee may only have a small effect on the overall popularity and utility of the system as a whole.

Thus in the quality model, it would make more sense to consider a *multi-round* game where voters earn *rewards* and receive *feedback* at each round. When a set of block producers is elected, the voters can observe their throughput and latency, and thus get feedback about the quality of the committee. We can consider different levels of granularity regarding the feedback received by the voters:

- Individual feedback: The quality of each of the c block producers that were elected to the committee
- Average feedback: The average quality of the c block producers that were elected to the committee

We can also consider different types of voter rewards, which model the benefit they receive from higher throughput and and lower latency among the block-producer committee.

• Average rewards: The average quality of the c block producers that were elected to the committee

• Weakest-link rewards: The *minimum* quality of the c block producers that were elected to the committee

Once we specify the exact type of feedback and rewards, we can ask how should voters behave in order to maximize their rewards. If a single voter could unilaterally specify the entire committee, the problem would fall in the class of *combinatorial* multi-armed bandit problems (CMAB) (Cesa-Bianchi and Lugosi 2012).

Combinatorial bandit problems have been reasonably well studied Cesa-Bianchi and Lugosi (2012), Chen et al. (2013), Combes et al. (2015), Chen et al. (2016), Agarwal and Aggarwal (2018), Rejwan and Mansour (2020) under two different feedback models (i) semi-bandit feedback, where the voters learn the quality of each individual producer in the committee and (ii) (full) bandit feedback, where the voters learn the average quality of the committee. There would be two main differences between our own model and traditional combinatorial multi-armed bandit problems:

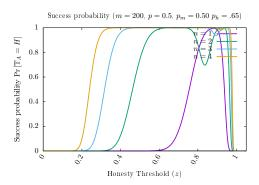
First, most CMAB papers assume there is a single player who unilaterally selects which bandits to play (i.e., which candidates to elect). In our setting, we have multiple voters, who vote independently, and the committee is chosen based on the outcome of this vote.

Second, most CMAB papers assume the player starts with no information about the underlying bandits (i.e., the voters receive no signals). If voters start with no information about the committee (and all committee feedback is public), then for practical purposes, there is essentially only one voter, and the problem completely becomes a CMAB problem.

Given the difficulty of finding the optimal voting strategy in the static model, it will like be intractable to find the voting strategy that optimally combines with the CMAB exploration-exploitation strategy. But this could nonetheless be an interesting direction for future work.

E Other Asymptotic Results

Figure 9 shows that when the signal informativeness is high, that is, $p_h \gg p_m$, the success probability rapidly approaches 1 (even for a small number of voters), but if the threshold is too high $(z \approx 1)$, then the success probability drops to zero as all candidates receive 0 votes.



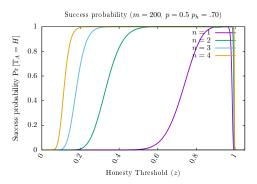


Figure 9: Success probability as a function of voting threshold when signal informativeness is high.

Figure 10 shows that when the signal informativeness is high, as the a~priori probability that a producer is honest increases, then almost any threshold yields a nearly 100% chance of electing an honest committee.

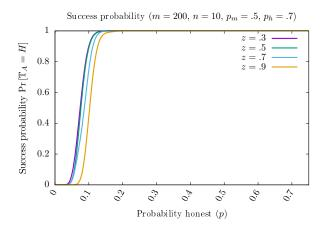


Figure 10: Success probability as a function of the prior.