On out-of-distribution detection with Bayesian neural networks

Francesco D'Angelo * Christian Henning *1

Abstract

The question whether inputs are valid for the problem a neural network is trying to solve has sparked interest in out-of-distribution (OOD) detection. It is widely assumed that Bayesian neural networks (BNNs) are well suited for this task, as the endowed epistemic uncertainty should lead to disagreement in predictions on outliers. In this paper, we question this assumption and show that proper Bayesian inference with function space priors induced by neural networks does not necessarily lead to good OOD detection. To circumvent the use of approximate inference, we start by studying the infinite-width case, where Bayesian inference can be exact due to the correspondence with Gaussian processes. Strikingly, the kernels derived from common architectural choices lead to function space priors which induce predictive uncertainties that do not reflect the underlying input data distribution and are therefore unsuited for OOD detection. Importantly, we find the OOD behavior in this limiting case to be consistent with the corresponding finite-width case. To overcome this limitation, useful function space properties can also be encoded in the prior in weight space, however, this can currently only be applied to a specified subset of the domain and thus does not inherently extend to OOD data. Finally, we argue that a trade-off between generalization and OOD capabilities might render the application of BNNs for OOD detection undesirable in practice. Overall, our study discloses fundamental problems when naively using BNNs for OOD detection and opens interesting avenues for future research.1

Preprint. Under review.

1. Introduction

One of the challenges that the modern machine learning community is striving to tackle is the detection of unseen inputs for which predictions should not be trusted. This problem is also known as out-of-distribution (OOD) detection. The challenging nature of this task is partly rooted in the fact that there is no universal mathematical definition that characterizes an unseen input x^* as OOD as discussed in Sec. 2. Without such a definition, there is no foundation for deriving detection guarantees under verifiable assumptions. In this work, we consider OOD points as points that are unlikely under the distribution of the data p(x) and points that are outside the support of p(x). Importantly, we do not claim to provide a meaningful definition of OOD, but rather argue that the justification of an OOD method can only be assessed theoretically once such a definition is provided. While under our definition it appears natural to tackle the OOD detection problem from a generative perspective by explicitly modelling p(x), this paper is solely concerned with the question of how justified it is to deploy the predictive uncertainty of a Bayesian neural network (BNN) for OOD detection. As recent developments forecast an increasing integration of deep learning methods into industrial applications, it becomes essential to provide the theoretical groundings that justify the use of uncertainty for OOD detection, a task that is crucial for safety-critical applications of AI and reliable prediction-making.

When BNNs are used in supervised learning, the dataset is composed of inputs $x \in \mathcal{X}$ and targets $y \in \mathcal{Y}$ which are assumed to be generated according to some unknown process: $\mathcal{D} \overset{i.i.d.}{\sim} p(\boldsymbol{x})p(\boldsymbol{y} \mid \boldsymbol{x})$. The goal of learning is to infer from \mathcal{D} alone the distribution $p(y \mid x)$ in order to make predictions on unseen inputs x^* . In the case of deep learning, this problem is approached by choosing a neural network $f(\cdot; w)$ parametrized by w, and predictions are made via the conditional $p(y \mid f(x; w))$ (also called the *likelihood* of w for given x, y). Assuming that the induced class of hypotheses contains some \hat{w} such that $p(y \mid f(x; \hat{w})) = p(y \mid x)$ almost everywhere on the support of p(x), Bayesian statistics can be used to infer plausible models $p(\boldsymbol{w} \mid \mathcal{D})$ under the observed data given some prior knowledge p(w) (see MacKay (2003)). This parametric description together with the network implicitly

^{*}Equal contribution ¹Institute of Theoretical Computer Science, ETH Zürich, Zürich, Switzerland. Correspondence to: Francesco D'Angelo <dngfra@gmail.com>, Christian Henning <henningc@ethz.ch>.

¹The source code to reproduce all experiments is available at: https://github.com/chrhenning/uncertainty_based_ood.

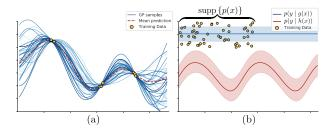


Figure 1. (a) GP regression with an RBF kernel illustrates uncertainty-based OOD detection. The prior variance over function values is only squeezed around training points, which leaves epistemic uncertainty high in OOD regions. (b) Conceptual illustration on why epistemic uncertainty is not necessarily linked to OOD detection (see main text for more details). Note, that the ground-truth $p(y \mid x)$ is only defined within the support of p(x).

induces a prior over functions p(f) (Williams, 1997; Fortuin, 2021). Believing in the validity of a subjective choice of prior (O'Hagan, 2004), Bayesian inference comes with a multitude of benefits as it is less susceptible to overfitting, allows to incorporate new evidence without requiring access to past data (Farguhar & Gal, 2018) and provides interpretable uncertainties. The uncertainty captured by a BNN can be coarsely categorized into aleatoric and epistemic uncertainty. Aleatoric uncertainty is irreducible and intrinsic to the data $p(y \mid x)$. For instance, a blurry image might not contain enough information to identify unique object classes. On the other hand, a BNN also models epistemic uncertainty by maintaining a distribution over parameters $p(\boldsymbol{w} \mid \mathcal{D})$. This distribution reflects the uncertainty about which hypothesis explains the data and can be reduced by observing more data. Arguably, aleatoric uncertainty is of little interest for detecting OOD inputs. However, the recent advent of overparametrized models which further extend the hypothesis class, deceptively motivated the idea that the epistemic uncertainty under a Bayesian framework might be intrinsically suitable to detect unfamiliar inputs, and therewith implying, that BNNs can be used for OOD detection. This conjecture is intuitively true if the following assumption holds: the hypotheses captured by $p(w \mid D)$ must agree on their predictions for in-distribution samples but disagree for OOD samples (Fig. 1a). Certain Bayesian methods satisfy this assumption, e.g. a Gaussian process regression with an RBF kernel (cf. Sec. 4). However, the uncertainty induced by Bayesian inference does not in general give rise to OOD capabilities. This can easily be verified by considering the following thought experiment (Fig. 1b): Assume a model class with only two hypotheses g(x) and h(x) such that $g(x) \neq h(x) \forall x$ and data being generated according to

 $p(y \mid g(x))$ on a bounded domain. Once data is observed, we can commit to the ground-truth hypothesis g(x) and thus lose epistemic uncertainty in- and out-of-distribution alike. Finite-width neural networks, by contrast, form a powerful class of models, and are often put into context with universal function approximators (Hornik, 1991). But is this fact in combination with Bayesian statistics enough to attribute them with good OOD capabilities? The literature often seems to imply that a BNN is intrinsically good at OOD detection. For instance, the use of OOD benchmarks when introducing new methods for approximate inference creates the false impression that the true posterior is a good OOD detector (Louizos & Welling, 2017; Pawlowski et al., 2017; Krueger et al., 2017; Henning et al., 2018; Maddox et al., 2019; Ciosek et al., 2020; D'Angelo & Fortuin, 2021). Our work is meant to start a discussion among researchers about the properties of OOD uncertainty of the exact Bayesian posterior of neural networks. To initiate this, we contribute as follows:

- We emphasize the importance of the prior in function space for OOD detection, which is induced by the choice of architecture (Sec. 4) and weight space prior (Sec. 5).
- We empirically show that exact inference in infinite-width networks under common architectural choices does not necessarily lead to desirable OOD behavior, and that these observations are consistent with results obtained via approximate inference in their finite-width counterparts.
- We furthermore study the OOD behavior in infinite-width networks by analysing the properties of the induced kernels. Moreover, we discuss desirable kernel features for OOD detection and show that also neural networks can approximately carry these features.
- We emphasize that the choice of weight-space prior has a strong effect on OOD performance, and that encoding desirable function space properties within unknown OOD domains into such prior is challenging.
- We argue that there is a trade-off between good generalization and having high uncertainty on OOD data. Indeed, improving generalization by incorporating prior knowledge (which is usually encoded in an input-domain agnostic manner) can negatively impact OOD uncertainties.

2. On the difficulty of defining out-of-distribution inputs

While the intuitive notion of OOD sample points (or outliers) is commonly agreed upon, for instance as "an observation (or subset of observations) which appears to be inconsistent with the remainder of that set of data" (Barnett & Lewis, 1984), a mathematical formalization of the essence of an outlier is difficult (cf. SM A) and requires

²Note, that the Bayesian treatment of network parameters does not account for all types of epistemic uncertainty such as the uncertainty stemming from model misspecification (Hüllermeier & Waegeman, 2021; Cervera et al., 2021). We, however, assume the model to be correctly specified.

subjective characterizations (Zimek & Filzmoser, 2018). Often, methods for outlier detection are designed based on an intuitive notion (see Pimentel et al. (2014) for a review), and therewith only implicitly induce a method-specific definition of OOD points. This also accounts for uncertainty-based OOD detection with neural networks, where a statistic of the predictive distribution that quantifies uncertainty (e.g., the entropy) is used to decide whether an input is considered OOD (Hendrycks & Gimpel, 2017). Commonly, the parameters w of a neural network are trained using an objective derived from $\mathbb{E}_{p(\boldsymbol{x})} \left[\text{KL} \left(p(\boldsymbol{y} \mid \boldsymbol{x}) || p(\boldsymbol{y} \mid f(\boldsymbol{x}; \boldsymbol{w})) \right) \right]$ (i.e., loss functions based on the negative log-likelihood such as the cross-entropy or mean-squared error loss). Therefore, these networks only have calibrated uncertainties indistribution with OOD uncertainties not being controlled for unless explicit training on OOD data is performed (eg., Hendrycks et al., 2019). The question this study is concerned with is therefore: does the explicit treatment of parameter uncertainty via the posterior parameter distribution $p(\boldsymbol{w} \mid \mathcal{D})$ elicit provably high uncertainty OOD?

Note, that we do not consider the problem of outlier detection within the training set (Zimek & Filzmoser, 2018), but rather ask whether a deployed model is able to detect inputs that satisfy our definition of OOD.

3. Background

In this section, we briefly introduce the main concepts on which we base our argumentation in the coming sections. We start by introducing BNNs, which rely on approximate inference. We then discuss that in the non-parametric limit and under a certain choice of prior, a BNN converges to a Gaussian process, an alternative Bayesian inference framework where exact inference is possible. The connection between BNNs and Gaussian processes will later allow us to make interesting conjectures about OOD behavior.

3.1. Bayesian neural networks

In supervised deep learning, we typically construct a likelihood function from the conditional density $p(\boldsymbol{y} \mid f(\boldsymbol{x}; \mathbf{w}))$, parameterized by a neural network $f(\boldsymbol{x}; \boldsymbol{w})$, and the training data $\mathcal{D} = \{(\boldsymbol{x}_i, \boldsymbol{y}_i)\}_{i=1}^n$. In BNNs, this is used to form the posterior distribution of all likely network parameterizations: $p(\boldsymbol{w} \mid \mathcal{D}) \propto \prod_{i=1}^n p(\boldsymbol{y}_i \mid f(\boldsymbol{x}_i; \boldsymbol{w})) \ p(\boldsymbol{w})$, where $p(\boldsymbol{w})$ is the prior distribution over weights. Crucially, when making a prediction with the Bayesian approach on a test point \boldsymbol{x}^* , we do not only use a single parameter configuration $\hat{\boldsymbol{w}}$ but we marginalize over the whole posterior, thus taking all possible explanations of the data into account: $p(\boldsymbol{y}^* \mid \boldsymbol{x}^*, \mathcal{D}) = \int p(\boldsymbol{y}^* \mid f(\boldsymbol{x}^*; \boldsymbol{w})) \ p(\boldsymbol{w} \mid \mathcal{D}) \ \mathrm{d}\boldsymbol{w}$.

3.2. Gaussian process

Gaussian processes are established Bayesian machine learning models that, despite their strong scalability limitations, can offer a powerful inference framework. Formally (Rasmussen, 2004):

Definition 3.1. A Gaussian process (GP) is a collection of random variables, any finite number of which have a joint Gaussian distribution.

Compared to parametric models, GPs have the advantage of performing inference directly in function space. A GP is defined by its mean $m(\boldsymbol{x}) = \mathbb{E}\left[f(\boldsymbol{x})\right]$ and covariance $C\left(f(\boldsymbol{x}), f(\boldsymbol{x}')\right) = \mathbb{E}\left[\left(f(\boldsymbol{x}) - m(\boldsymbol{x})\right)\left(f(\boldsymbol{x}') - m(\boldsymbol{x}')\right)\right]$. The latter can be specified using a kernel function $k:\mathbb{R}^d \times \mathbb{R}^d \to \mathbb{R}$ and implies a prior distribution over functions, which due to the marginalization properties of multivariate Gaussians can be consistently evaluated at any set of given input locations, e.g.:

$$p(\mathbf{f} \mid X) = \mathcal{N}(\mathbf{0}, K(X, X)), \qquad (1)$$

where $K(X,X)_{ij} = k(\boldsymbol{x}_i, \boldsymbol{x}_j)$ is the kernel Gram matrix on the training inputs X, $\boldsymbol{f}_i \equiv f(\boldsymbol{x}_i)$ and $m(\boldsymbol{x})$ has been chosen to be 0. When observing the training data, the prior is reshaped to place more mass in the regions of functions that are more likely to have generated them, and this knowledge is then used to make predictions on unseen inputs X_* . In probabilistic terms, this operation corresponds to conditioning the joint Gaussian prior: $p(\boldsymbol{f}_* \mid X_*, X, \boldsymbol{f})$. To model the data more realistically, we assume to not have direct access to the function values but to noisy observations: $\boldsymbol{y} = \boldsymbol{f} + \epsilon$ with $\epsilon \sim \mathcal{N}(0, \sigma^2 \mathbb{I}_d)$. This assumption is formally equivalent to a Gaussian likelihood $p(\boldsymbol{y} \mid \boldsymbol{f}) = \mathcal{N}(\boldsymbol{y} \mid \boldsymbol{f}, \sigma^2 \mathbb{I}_d)$. The conditional distribution on the noisy observation can then be written as (Rasmussen, 2004):

$$p(\mathbf{f}_* \mid X_*, X, \mathbf{y}) = \int d\mathbf{f} p(\mathbf{f}_* \mid X_*, X, \mathbf{f}) p(\mathbf{f} \mid X, \mathbf{y})$$

$$= \mathcal{N} \left(\bar{\mathbf{f}}_*, C(\mathbf{f}_*) \right)$$

$$\bar{\mathbf{f}}_* = K(X_*, X) [K(X, X) + \sigma^2 \mathbb{I}]^{-1} \mathbf{y}$$

$$C(\mathbf{f}_*) = K(X_*, X_*) - K(X_*, X) [K(X, X) + \sigma^2 \mathbb{I}]^{-1} K(X, X_*)$$

$$+ \sigma^2 \mathbb{I}]^{-1} K(X, X_*)$$
(2)

where $p(f\mid X,y)=\frac{p(y|f)p(f|X)}{p(\mathcal{D})}$ with $p(\mathcal{D})$ being the marginal likelihood.

RBF kernel. A commonly used kernel function for GPs is the squared exponential (RBF):

$$k(x, x') = \exp\left(-\frac{1}{2l^2}||x - x'||_2^2\right)$$
, (3)

³Note, that the Gaussian likelihood assumption is commonly applied to neural network regression through the use of a mean-squared error loss.

with the length scale l being a hyperparameter. It is important to notice that the covariance between outputs is written exclusively as a function of the distance between inputs. As a consequence, points that are close in the Euclidean space have unitary covariance that decreases exponentially with the distance. As we will see in Sec. 4, this feature has important implications for OOD detection.

The relation of infinite-width BNNs and GPs. The connection between neural networks and GPs has recently gained significant attention. Neal (1996) showed that a 1-hidden layer BNN converges to a GP in the infinite-width limit under a suitable choice of prior. More recently, the work by Lee et al. (2018) and de G. Matthews et al. (2018) extended this result to deeper networks, called neural network Gaussian processes (NNGP). Crucially, the kernel function of the related GP strictly depends on the used activation function. To better understand this connection we consider a fully connected network with L layers $l = 0, \dots, L$ with width H_l . For each input we use $\mathbf{x}^l(\boldsymbol{x})$ to represent the post-activation with $\mathbf{x}^0 = \mathbf{x}$ and \mathbf{f}^l the pre-activation so that $f_i^l(\mathbf{x}) = b_i^{l-1} + \sum_{j=1}^{H_{l-1}} w_{ij}^{l-1} x_j^{l-1}$ with $x_j^l = h(f_j^l)$ and $h(\cdot)$ a point-wise activation function. Furthermore, the weights w_{ij}^l and biases b_j^l are distributed according to zero-mean distributions with variances σ_w^2/H_l and σ_b^2 , respectively. Given the independence of the weights and biases it follows that the post-activations are independent as well. Hence, the central limit theorem can be applied, and for $H_{l-1} \to \infty$ we obtain a GP with $f^l(x) \sim \mathcal{N}(0, C^l)$. The covariance C^l and therefore the prior over functions is specified by the kernel induced by the network architecture (Lee et al., 2018):

$$C^{l}(\boldsymbol{x}, \boldsymbol{x}') = \underbrace{\mathbb{E}\left[f_{i}^{l}(\boldsymbol{x})f_{i}^{l}(\boldsymbol{x}')\right]}_{k} - \underbrace{\mathbb{E}\left[f_{i}^{l}(\boldsymbol{x})\right]\mathbb{E}\left[f_{i}^{l}(\boldsymbol{x})\right]}_{= G_{b}^{2} + \sigma_{w}^{2}} \mathbb{E}\left(f_{i}^{l-1}(\boldsymbol{x}), f_{i}^{l-1}(\boldsymbol{x}')\right) \sim \mathcal{GP}(0, K^{l-1})} \left[h\left(f_{i}^{l-1}(\boldsymbol{x})\right), h\left(f_{i}^{l-1}(\boldsymbol{x}')\right)\right],$$

$$(4)$$

with K^l being the 2×2 covariance matrix formed by $k^l(\cdot, \cdot)$ using \boldsymbol{x} and \boldsymbol{x}' . For the input layer, the kernel is given by $k^0(\boldsymbol{x}, \boldsymbol{x}') = \sigma_b^2 + \sigma_w^2\left(\frac{\boldsymbol{x}^T\boldsymbol{x}'}{d}\right)$. For the remaining layers, the kernel expression is determined by the non-linearity $h(\cdot)$. Some activation functions like sigmoid or hyperbolic tangent do not admit a known analytical form and therefore require a Monte Carlo estimate of Eq. 4 (cf. Fig. S3). For others, Eq. 4 can be computed in closed form (e.g., Williams, 1997; Cho & Saul, 2009; Tsuchida et al., 2018; Pang et al., 2019; Pearce et al., 2020). We list some kernel functions that are important for this study below, such as the one for ReLU networks (Cho & Saul, 2009):

$$k_{\text{ReLU}}^{l}(\boldsymbol{x}, \boldsymbol{x}') = \sigma_b^2 + \frac{\sigma_w^2}{2\pi} \sqrt{k^{l-1}(\boldsymbol{x}, \boldsymbol{x})k^{l-1}(\boldsymbol{x}', \boldsymbol{x}')}$$

$$\left(\sin \theta_{\boldsymbol{x}, \boldsymbol{x}'}^{l-1} + (\pi - \theta_{\boldsymbol{x}, \boldsymbol{x}'}^{l-1})\cos \theta_{\boldsymbol{x}, \boldsymbol{x}'}^{l-1}\right) \qquad (5)$$

$$\theta_{\boldsymbol{x}, \boldsymbol{x}'}^{l} = \cos^{-1} \left(\frac{k^{l}(\boldsymbol{x}, \boldsymbol{x}')}{\sqrt{k^{l}(\boldsymbol{x}, \boldsymbol{x})k^{l}(\boldsymbol{x}', \boldsymbol{x}')}}\right)$$

Interestingly, for some non-linearities a kernel that carries similar properties as the RBF in Eq. 3 can be induced by neural networks. This is the case for the cosine activation function which has the following closed form solution in the single hidden layer case (Pearce et al., 2020):

$$k_{\cos}^{1}(\boldsymbol{x}, \boldsymbol{x}') = \sigma_{b}^{2} + \frac{\sigma_{w}^{2}}{2} \left(\exp\left(-\frac{\sigma_{w}^{2} \|\boldsymbol{x} - \boldsymbol{x}'\|_{2}^{2}}{2d}\right) + \exp\left(-\frac{\sigma_{w}^{2} \|\boldsymbol{x} + \boldsymbol{x}'\|_{2}^{2}}{2d} - 2\sigma_{b}^{2}\right) \right)$$
(6)

Similarly, also the exponential activation function as deployed in RBF networks (Broomhead & Lowe, 1988) leads to similar properties. This particular class of neural networks defines computational units as linear combinations of radial basis functions $f(\boldsymbol{x}) = \sum_{j=1}^H w_j \exp\left(-\frac{1}{2\sigma_g^2}\|\boldsymbol{x}-\boldsymbol{\mu}_j\|^2\right) + b$. These networks, in the infinite-width case and when assuming a Gaussian prior over the centers $\boldsymbol{\mu}_j \sim \mathcal{N}(0, \sigma_\mu^2 \mathbb{I})$ and $w_j \sim \mathcal{N}(0, \sigma_w^2)$, also converges to a Gaussian process with an analytical kernel function:

$$k_{\text{rbfnet}}^{1}(\boldsymbol{x}, \boldsymbol{x}') = \sigma_{b}^{2} + \sigma_{w}^{2} \left(\frac{\sigma_{e}}{\sigma_{\mu}}\right)^{d} \exp\left(-\frac{\|\boldsymbol{x}\|^{2}}{2\sigma_{m}^{2}}\right) \exp\left(-\frac{\|\boldsymbol{x}-\boldsymbol{x}'\|^{2}}{2\sigma_{s}^{2}}\right) \exp\left(-\frac{\|\boldsymbol{x}'\|^{2}}{2\sigma_{m}^{2}}\right)$$
(7)

where $1/\sigma_e^2=2/\sigma_g^2+1/\sigma_\mu^2$, $\sigma_s^2=2\sigma_g^2+\sigma_g^4/\sigma_\mu^2$ and $\sigma_m^2=2\sigma_\mu^2+\sigma_g^2$. The equivalence with the RBF kernel is explicit in the limit $\sigma_\mu^2\to\infty$ (Williams, 1997).

4. The architecture strongly influences OOD uncertainties

In the previous section, we recalled the connection between BNNs and GPs, namely that Bayesian inference in an infinite-width neural network can be studied in the GP framework (assuming a proper choice of weight-space prior). This connection allows studying how the kernels induced by architectural choices shape the prior in function space, and how these choices ultimately determine OOD behavior. In this section, we analyze this OOD behavior for traditional as well as NNGP-induced kernels. To minimize the impact of approximations on our results, we exclusively focus on

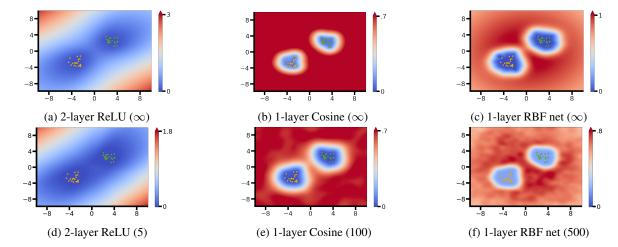


Figure 2. Standard deviation $\sigma(f_*)$ of the predictive posterior of BNNs. We perform Bayesian inference on a mixture of two Gaussians dataset considering different priors in function space induced by different architectural choices. The problem is treated as regression to allow exact inference when using with GPs (a, b, c). Predictive uncertainties for finite-width networks are obtained using HMC (d, e, f).

conjugate settings, i.e., regression with a homoscedastic Gaussian noise model (see SM E.1 for classification results). Furthermore, this choice of Gaussian likelihood induces a direct correspondence between function values and outcomes up to noise corruptions (see Cervera et al. (2021) for regression models that do not fulfill this desiderata). Hence, prior knowledge about outcomes can be encoded in function space through the choice of a meaningful function space prior.

Uncertainty quantification for OOD detection. Uncertainty can be quantified in multiple ways, but is often measured as the entropy of the predictive posterior. The predictive posterior, however, captures both aleatoric and epistemic uncertainty, which does not allow a distinction between OOD and ambiguous inputs (Mukhoti et al., 2021). While our choice of likelihood does not permit the modelling of input-dependent uncertainty (homoscedasticity), a softmax classifier can capture heteroscedastic aleatoric uncertainty arbitrarily well by outputting an input-dependent categorical distribution. 4 For this reason, uncertainty should be quantified in a way that allows OOD detection to be based on epistemic uncertainty only (but see SM B). The function space view of GPs naturally provides such measure of epistemic uncertainty by considering the standard deviation of the posterior over function values $\sigma(f_*) \equiv \sqrt{\operatorname{diag}(C(f_*))}$ (illustrated in Fig. 1a). Such measure can be naturally translated to BNNs by looking at the disagreement between network outputs when sampling from $p(w \mid \mathcal{D})$. Note that, for instance, in classification tasks all models drawn from $p(\boldsymbol{w} \mid \mathcal{D})$ might lead to a high-entropy softmax without disagreement, and therefore only an uncertainty measure

based on model disagreement prevents one from misjudging ambiguous points as OOD. As OOD detection is the focus of this paper, we always quantify uncertainty in terms of model disagreement $\sigma(f_*)$.

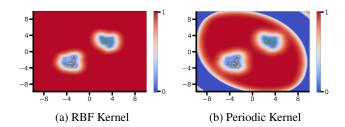


Figure 3. Standard deviation $\sigma(f_*)$ of the predictive posterior using GPs with common kernel functions. GP regression is performed on the same dataset as in Fig. 2.

Bayesian statistics and OOD detection have no intrinsic connection. As conceptually illustrated in Fig. 1b and demonstrated using exact Bayesian inference in Fig. 3b, predictive uncertainties are not necessarily reflective of p(x) (and thus not suited for OOD detection), irrespective of how well the underlying task is solved.

GP regression with an RBF kernel. We next examine the predictive posterior of a GP with squared exponential (RBF) kernel (Eq. 3). Fig. 3a shows epistemic uncertainty as the standard deviation of $p(\mathbf{f}_* \mid X_*, X, \mathbf{y})$. We can notice that $\sigma(\mathbf{f}_*)$ nicely captures the data manifold and is thus well suited for OOD detection. This behavior can be understood by considering Eq. 2 while noting that $k(\mathbf{x}, \mathbf{x}') = \text{const}$ if $\mathbf{x} = \mathbf{x}'$, and that the variance of posterior function values can be written as $\sigma^2(\mathbf{f}_*) = k(\mathbf{x}_*, \mathbf{x}_*) - \sum_{i=1}^n \beta_i(\mathbf{x}_*) k(\mathbf{x}_*, \mathbf{x}_i)$ (cf. SM C), where β_i are dataset- and input-dependent. The second term is reminiscent of using kernel density estimation

⁴There are also expressive likelihood choices to capture heteroscedastic uncertainty for continuous variables (e.g., Zięba et al., 2020).

(KDE) to approximate p(x), applying a Gaussian kernel, while the first term is the (constant) prior variance. Hence, the link between Bayesian inference and OOD detection can be made explicit, as the posterior variance is inversely related to the input distribution. Loosely speaking, in GP regression as in Eq. 2 and kernels where the KDE analogy holds, epistemic uncertainty can roughly be described as const -p(x). In this view, one starts with high (prior) uncertainty everywhere, which is only reduced where data is observed. By contrast, learning a normalized generative model (e.g., using normalizing flows (Papamakarios et al., 2019)) often requires to start from a random probability distribution.

The OOD behavior induced by NNGP kernels. Fig. 2a illustrates $\sigma(f_*)$ for an infinite-width 2-layer ReLU network (see Fig. S2 for other common architectural choices). It is already visually apparent, that in this case the kernel is less suited for OOD detection compared to an RBF kernel. Moreover, we cannot justify why OOD detection based on $\sigma(f_*)$ would be principled for this kernel as the KDE analogy does not hold. This is due to two reasons: (1) the prior uncertainty $k(x_*, x_*)$ is not constant (Fig. S1), and (2) we empirically do not observe that k(x, x') can be related to a distance measure (Fig. S4). We therefore argue that more theoretical work is necessary if one aims to justify uncertainty-based OOD detection with common architectural choices from the perspective of NNGP kernels.

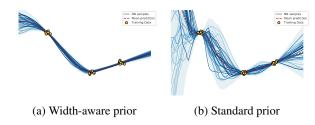


Figure 4. The importance of the choice of weight prior p(w). Here, we perform 1d regression using HMC with either (a) a width-aware prior $\mathcal{N}(0, \frac{\sigma_w^2}{m_l})$ or (b) a standard prior $\mathcal{N}(0, \sigma_w^2)$.

However, the NNGP perspective also allows us to choose an architecture such that the BNN's uncertainty resembles the, for these problems, desirable OOD behavior of the GP with RBF kernel described above. In particular, the cosine (Eq. 6) and RBF (Eq. 7) network induce kernels that are related to the RBF kernel. The last term in Eq. 6 quickly converges to zero for moderate norms of \boldsymbol{x} or \boldsymbol{x}' (or high σ_b^2), which explains why the uncertainty behavior of Fig. 2b is qualitatively identical to Fig. 3a. In case of the RBF network, the RBF kernel is recovered if $\|\boldsymbol{x}\|$ and $\|\boldsymbol{x}'\|$ are small compared to σ_m^2 , explaining why the uncertainty faints towards

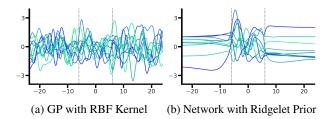


Figure 5. OOD challenges when encoding function space properties into weight space prior. (a) Samples from a GP prior $p(f \mid X)$. (b) Samples from a 1-layer Tanh network (width: 3000) using the Ridgelet prior (Matsubara et al., 2021) corresponding to the GP in (a). Dotted lines denote the domain \mathcal{X}_R within which the Ridgelet prior was matched to the target GP.

the boundaries of Fig. 2c. These examples show that in the non-parametric limit and for (low-dimensional) regression tasks, BNNs can be constructed such that uncertainty-based OOD detection can be justified through mathematical argumentation. We next study whether the observations made in the infinite-width limit are relevant for studying finite-width neural networks.

Infinite-width uncertainty is consistent with the finitewidth uncertainty. For finite-width BNNs exact Bayesian inference is intractable. To mitigate the effects of approximate inference we resort to Hamiltonian Monte Carlo (HMC, Duane et al., 1987; Neal et al., 2011). Fig. 2d to 2f show an estimate of $\sigma(f_*)$ for finite-width networks corresponding to the non-parametric limits studied above (illustrations with another dataset can be found in Fig. S5). Already for moderate layer widths, the modelled uncertainty resembles the one of the corresponding NNGP. Given this close correspondence, we conjecture that the tools available for the infinite-width case are useful for designing architectural guidelines that enhance OOD detection. We illustrated this on low-dimensional problems by studying desirable function space properties induced by the RBF kernel, which can be translated to BNN architectures.

5. The choice of weight space prior matters for OOD detection

For a neural network, the prior in function space is induced by the architecture and the prior in weight space (Wilson & Izmailov, 2020). In the previous section, we restricted ourselves to a particular class of weight space priors which allowed us to study the architectural choices in the infinite-width limit. While, in practice, a wide variety of weight space prior choices might lead to good generalization (with respect to test data from $p(\boldsymbol{x})p(\boldsymbol{y}\mid\boldsymbol{x})$, e.g., cf. Izmailov et al. (2021b)), the uncertainty behavior that is induced OOD might vary drastically. This is illustrated in Fig. 4, where for the same network two different choices of $p(\boldsymbol{w})$ lead to vastly different predictive uncertainties despite the fact that both choices fit the data well. In Sec. 4, we use the infinite-

⁵Note, the KDE approximation of p(x) is likely to deteriorate massively if the dimensionality of x increases (cf. SM E.2).

width limit to obtain a function space view that allows to make interesting conjectures about predictive uncertainties on OOD data. Recently, multiple studies suggested ways to either explicitly encode function space properties into the weight space prior p(w) or to use a function space prior when performing approximate inference in neural networks (Flam-Shepherd et al., 2017; Sun et al., 2019; Tran et al., 2020; Matsubara et al., 2021). However, all these methods depend on the specification of a set $\mathcal{X}_R \subseteq \mathcal{X}$ on which desired function space properties will be enforced (Fig. 5). For instance, the Ridgelet prior proposed by Matsubara et al. (2021) provides an asymptotically correct weight space prior construction that induces a given GP prior. Thus, on \mathcal{X}_R this method allows to meaningfully encode prior knowledge to guide Bayesian inference. But, an a priori specification of a set \mathcal{X}_R (which can be sufficiently covered by a finite set of sample points from \mathcal{X}_R to numerically ensure the desired prior specification on \mathcal{X}_R) is practically challenging, and conceptually related to the idea of training on OOD data to calibrate respective uncertainties (cf. Sec. 2). Note, we do not aim to phrase this OOD effect as a drawback of these methods, as we do not consider Bayesian inference to be intrinsically related to OOD detection. It is, however, important to keep in mind that function space properties deemed beneficial for OOD detection are not straightforward to induce when working in weight space.

6. Visualizing uncertainties of image data

In this section, we consider SplitMNIST tasks (Zenke et al., 2017), which are binary decision tasks where the well-known MNIST dataset is split into five tasks containing two digits each: 0/1, 2/3, 4/5, 6/7, 8/9. To perform exact inference via Gaussian Processes, we consider each binary decision task as a regression problem with labels -1/1. For computational reasons, the training set of each task is re-

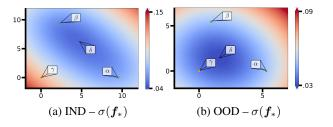


Figure 6. 2D visualizations of a SplitMNIST posterior's standard deviation for an infinite-wide 1-hidden-layer ReLU BNN. The plotted 2D linear subspaces are determined by 3 images (colored dots, denoted α , β and γ). The yellow dot (γ) represents the in-distribution (IND) test sample with the highest uncertainty in (a) and the OOD (FashionMNIST) test image with lowest uncertainty in (b). The two green dots (α and β) are the IND training samples closest to image γ . Image δ is the point with lowest uncertainty on the 2D subspace. See Fig. S8 for visualizations of α , β , γ and δ .

duced to 1000 samples, but test sets remain at their original size. In Fig. 6 we visualize the uncertainty on a 2D subspace for an infinite-wide 1-hidden-layer ReLU BNN. Interestingly, the points of lowest uncertainty are not necessarily in-distribution images (see Fig. S8). Moreover, the in-distribution test point in Fig. 6a exhibits much higher uncertainty than the OOD point shown in Fig. 6b. Supplementary results can be found in SM E.2.

7. A trade-off between generalization and OOD detection

An important desideratum that modelers attempt to achieve when applying Bayesian statistics is good generalization through the incorporation of relevant prior knowledge. Is this desideratum generally in conflict with having high uncertainty on OOD data? In this section, we provide arguments indicating that the answer to this question can be yes. Consider data with known periodic structure inside the support of p(x) (Fig. 7). We can either choose to ignore our prior knowledge by selecting a GP prior with RBF kernel (Fig. 7a), or we explicitly incorporate domain knowledge using a function space prior that allocates its mass on periodic functions e.g. the exp-sine-squared (ESS) kernel.⁶ In the former case, we know that OOD uncertainties will be useful for OOD detection (Sec. 4). In the latter case, however, we see that uncertainties do not reflect p(x). By contrast, the roles are reversed when it comes to assessing generalization.

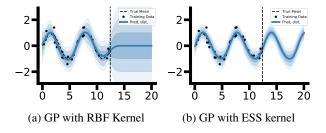


Figure 7. Generalization and OOD detection. Mean and the first three standard deviations of the predictive posterior for different function space priors.

Here, the choice of a periodic kernel has clear benefits, as we can see visually and by comparing, for instance, PAC-Bayes generalization bounds (reviewed in SM D) which can be tightened by minimizing $N\beta R_{\mathcal{D}}\left(p(\boldsymbol{f}\mid\mathcal{D})\right)+$ KL $(p(\boldsymbol{f}\mid\mathcal{D})||p(\boldsymbol{f}))$, where β is a hyperparameter and $R_{\mathcal{D}}\left(p(\boldsymbol{f}\mid\mathcal{D})\right)$ denotes the empirical risk. As reported in Table 1, the bound's value for the ESS kernel is lower than the RBF. Interestingly, the bound is minimized if both terms are minimized, and the second term explicitly asks the posterior to remain close to the prior. Therefore, the second term benefits from restricting the prior function space through the

⁶Note, that such incorporation of prior knowledge is often done in a way that is agnostic to the unknown support of p(x).

Table 1. Empirical risk $R_{\mathcal{D}}(q)$, empirical version of the Bayes risk $R_{B,\mathcal{D}}(q)$, KL divergence, PAC bound ($\delta = 0.05$, $\beta = 2$), log marginal likelihood and mean-squared error (MSE) on a withheld test set for the examples shown in Fig. 7 (cf. SM D).

$R_{\mathcal{D}}(q)$	$R_{B,\mathcal{D}}(q)$	$\mathrm{KL}(q,p)$	PAC	$\log p(\mathcal{D})$	TEST MSE
 $0.111^{\pm .007} \\ 0.094^{\pm .006}$	0.0.0	$8.849^{\pm.119} $ $6.143^{\pm.096}$	$0.496^{\pm.010} \\ 0.419^{\pm.008}$	$-27.595^{\pm .549}$ $-23.532^{\pm .406}$	$0.029^{\pm.016} \\ 0.014^{\pm.008}$

incorporation of prior knowledge, counteracting the need of a rich function space for inducing high OOD uncertainties (Fig. 1). Consistent with this, we observe in Table 1 that for the ESS kernel the log marginal likelihood $\log p(\mathcal{D})$, which is often considered as a model selection criterion (MacKay, 1992), is higher and the test error (on a withheld test set) is lower.

An orthogonal problem often considered in the literature is generalization under dataset (or covariate) shift (Quiñonero-Candela et al., 2009; Snoek et al., 2019; Izmailov et al., 2021a). In this case, one deliberately seeks to provide meaningful predictions on test data $p_{\text{test}}(\boldsymbol{x})$ that might not overlap in support with the training input distribution $p(\boldsymbol{x})$. Therefore, prior knowledge needs to explicitly encode how to obtain "generalization on OOD data" as the data cannot speak for themselves. Such priors are proposed by Izmailov et al. (2021a), but also Fig. 7b can be viewed as an example of how prior encoding specifies how to generalize to OOD data. In our case, we aim at generalizing on the entire real line, while Izmailov et al. (2021a) aim at generalizing on the subspace spanned by the shift.

8. On the practical validation of OOD properties

Relating the epistemic uncertainty induced by a BNN to p(x) opens up interesting new possibilities. As we show in SM C, epistemic uncertainty of a GP with RBF kernel can be related to a KDE approximation of p(x). Therefore, one may consider epistemic uncertainty as an energy function to create a generative model from which to sample from the input space (Fig. 8). Moreover, this approach may be used to empirically validate the OOD capabilities of a BNN. Indeed, OOD performance is commonly validated by selecting a specific set of known OOD datasets (Izmailov et al., 2021b). However, as the OOD space comprises everything except the in-distribution data, it is infeasible to gain good coverage on high-dimensional data with such testing approach. We therefore suggest a reverse approach that checks the consistency in regions of certainty instead of uncertain ones by sampling via epistemic uncertainty. Indeed, if these samples and thus the generative model based on uncertainty estimates are consistent with the in-distribution data, a strong indication for trustworthiness is provided. Additionally, a discrepancy measure (Liu et al., 2016; Gretton

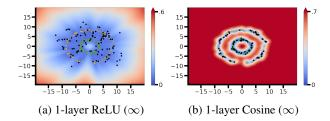


Figure 8. Sampling from regions of low uncertainty. Here, we treat epistemic uncertainty (measured as $\sigma(f_*)$) as an energy function and perform rejection sampling (black dots). If uncertainty faithfully captures p(x), these samples should resemble in-distribution data.

et al., 2012) can be used to compare the generated samples and training data points and quantitatively assess to which extent epistemic uncertainty is related to p(x). Moreover, this approach can open up new research opportunities. For instance, a continual learner may use its uncertainty to generate its own replay data to combat forgetting (cf. SM E.3). However, this approach relies on achieving low uncertainty only in-distribution (Fig. 8b), and as highlighted throughout the paper and illustrated in SM E.2, this is generally not the case for BNNs.

9. Conclusion

Machine learning algorithms that enter real-world applications are not anymore embedded in a controlled environment. Instead, they have to evaluate on which inputs predictions can be made. It is therefore of utmost importance to discuss and understand the foundations for employing uncertaintybased OOD detection. We question the common assumption that uncertainty-based OOD detection with BNNs is intrinsically justified. Our arguments stem from the observation that the properties of uncertainty strongly depend on the function space prior induced by the architecture and the weight prior. This effect demonstrates that Bayesian uncertainties do not naturally endow useful properties for OOD detection and thus illustrates that BNNs should not be blindly applied to OOD detection. These observations are consistent with the fact that empirically BNNs are often only marginally superior in OOD detection compared to models that do not maintain epistemic uncertainty (Snoek et al., 2019; Henning et al., 2021). Overall, this work highlights fundamental limitations of BNNs for OOD detection that are not solely explained by the use of approximate inference.

Acknowledgements

Our gratitude to Benjamin F. Grewe for his support in pursuing this project. We also would like to especially thank Maria R. Cervera for countless fruitful discussions and Benjamin Ehret for his feedback and suggestions when writing the manuscript. Furthermore, we would like to thank Angelika Steger, João Sacramento, Jean-Pascal Pfister and Johannes von Oswald for discussions and feedback. All funding in direct support of this work by ETH Zurich.

References

- Barnett, V. and Lewis, T. Outliers in statistical data. *Wiley Series in Probability and Mathematical Statistics. Applied Probability and Statistics*, 1984.
- Broomhead, D. S. and Lowe, D. Radial basis functions, multi-variable functional interpolation and adaptive networks. Technical report, Royal Signals and Radar Establishment Malvern (United Kingdom), 1988.
- Burt, D. R., Ober, S. W., Garriga-Alonso, A., and van der Wilk, M. Understanding variational inference in function-space. In *Third Symposium on Advances in Approximate Bayesian Inference*, 2021.
- Catoni, O. Pac-bayesian supervised classification: The thermodynamics of statistical learning. *Lecture Notes-Monograph Series*, 56:i–163, 2007. ISSN 07492170.
- Cervera, M. R., Dätwyler, R., D'Angelo, F., Keurti, H., Grewe, B. F., and Henning, C. Uncertainty estimation under model misspecification in neural network regression. In NeurIPS Workshop on Robustness and misspecification in probabilistic modeling, 2021.
- Cho, Y. and Saul, L. Kernel methods for deep learning. In Bengio, Y., Schuurmans, D., Lafferty, J., Williams, C., and Culotta, A. (eds.), *Advances in Neural Information Processing Systems*, volume 22. Curran Associates, Inc., 2009.
- Ciosek, K., Fortuin, V., Tomioka, R., Hofmann, K., and Turner, R. Conservative uncertainty estimation by fitting prior networks. In *International Conference on Learning Representations*, 2020.
- D'Angelo, F. and Fortuin, V. Repulsive deep ensembles are bayesian. In *Thirty-Fifth Conference on Neural Information Processing Systems*, 2021.
- de G. Matthews, A. G., Hron, J., Rowland, M., Turner, R. E., and Ghahramani, Z. Gaussian process behaviour in wide deep neural networks. In *International Conference on Learning Representations*, 2018.

- Duane, S., Kennedy, A. D., Pendleton, B. J., and Roweth, D. Hybrid monte carlo. *Physics letters B*, 195(2):216–222, 1987.
- Farquhar, S. and Gal, Y. A unifying bayesian view of continual learning. *Bayesian Deep Learning Workshop at NeurIPS*, 2018.
- Flam-Shepherd, D., Requeima, J., and Duvenaud, D. Mapping gaussian process priors to bayesian neural networks. In *NIPS Bayesian deep learning workshop*, 2017.
- Fortuin, V. Priors in bayesian deep learning: A review. *arXiv*, 2021.
- Germain, P., Bach, F., Lacoste, A., and Lacoste-Julien, S. Pac-bayesian theory meets bayesian inference. In Lee, D., Sugiyama, M., Luxburg, U., Guyon, I., and Garnett, R. (eds.), *Advances in Neural Information Processing Systems*, volume 29. Curran Associates, Inc., 2016.
- Gretton, A., Borgwardt, K. M., Rasch, M. J., Schölkopf, B., and Smola, A. A kernel two-sample test. *Journal of Machine Learning Research*, 13(25):723–773, 2012.
- Hendrycks, D. and Gimpel, K. A baseline for detecting misclassified and out-of-distribution examples in neural networks. In *International Conference on Learning Rep*resentations, 2017.
- Hendrycks, D., Mazeika, M., and Dietterich, T. Deep anomaly detection with outlier exposure. In *International Conference on Learning Representations*, 2019.
- Henning, C., von Oswald, J., Sacramento, J., Surace, S. C., Pfister, J.-P., and Grewe, B. F. Approximating the predictive distribution via adversarially-trained hypernetworks. In *NeurIPS Bayesian Deep Learning Workshop*, 2018.
- Henning, C., Cervera, M. R., D'Angelo, F., von Oswald, J., Traber, R., Ehret, B., Kobayashi, S., Sacramento, J., and Grewe, B. F. Posterior meta-replay for continual learning. In *Conference on Neural Information Processing Systems*, 2021.
- Hornik, K. Approximation capabilities of multilayer feedforward networks. *Neural Networks*, 4(2):251–257, 1991. ISSN 0893-6080. doi: https://doi.org/10.1016/ 0893-6080(91)90009-T.
- Hüllermeier, E. and Waegeman, W. Aleatoric and epistemic uncertainty in machine learning: An introduction to concepts and methods. *Machine Learning*, 110(3):457–506, 2021.
- Izmailov, P., Nicholson, P., Lotfi, S., and Wilson, A. G. Dangers of bayesian model averaging under covariate shift. *arXiv*, 2021a.

- Izmailov, P., Vikram, S., Hoffman, M. D., and Wilson, A. G. What are bayesian neural network posteriors really like? *arXiv*, 2021b.
- Kirkpatrick, J., Pascanu, R., Rabinowitz, N., Veness, J., Desjardins, G., Rusu, A. A., Milan, K., Quan, J., Ramalho, T., Grabska-Barwinska, A., Hassabis, D., Clopath, C., Kumaran, D., and Hadsell, R. Overcoming catastrophic forgetting in neural networks. *Proceedings of the National Academy of Sciences*, 114(13):3521–3526, March 2017.
- Kristiadi, A., Hein, M., and Hennig, P. Being bayesian, even just a bit, fixes overconfidence in relu networks. In *International Conference on Machine Learning*, pp. 5436–5446. PMLR, 2020.
- Kristiadi, A., Hein, M., and Hennig, P. An infinite-feature extension for bayesian reLU nets that fixes their asymptotic overconfidence. In *Thirty-Fifth Conference on Neural Information Processing Systems*, 2021.
- Krueger, D., Huang, C.-W., Islam, R., Turner, R., Lacoste, A., and Courville, A. Bayesian hypernetworks. *arXiv*, 2017.
- Lee, J., Sohl-dickstein, J., Pennington, J., Novak, R., Schoenholz, S., and Bahri, Y. Deep neural networks as gaussian processes. In *International Conference on Learning Representations*, 2018.
- Lin, L.-J. Self-improving reactive agents based on reinforcement learning, planning and teaching. *Machine learning*, 8(3-4):293–321, 1992.
- Liu, Q., Lee, J., and Jordan, M. A kernelized stein discrepancy for goodness-of-fit tests. In Balcan, M. F. and Weinberger, K. Q. (eds.), *Proceedings of The 33rd International Conference on Machine Learning*, volume 48 of *Proceedings of Machine Learning Research*, pp. 276–284, New York, New York, USA, 20–22 Jun 2016. PMLR.
- Louizos, C. and Welling, M. Multiplicative Normalizing Flows for Variational Bayesian Neural Networks. In Proceedings of the 34th International Conference on Machine Learning - Volume 70, ICML'17, pp. 2218–2227. JMLR.org, 2017.
- MacKay, D. J. C. *Bayesian Interpolation*, pp. 39–66. Springer Netherlands, Dordrecht, 1992. ISBN 978-94-017-2219-3. doi: 10.1007/978-94-017-2219-3_3.
- MacKay, D. J. C. Information Theory, Inference and Learning Algorithms. Cambridge University Press, USA, 2003. ISBN 0521642981.

- Maddox, W. J., Izmailov, P., Garipov, T., Vetrov, D. P., and Wilson, A. G. A simple baseline for bayesian uncertainty in deep learning. In Wallach, H., Larochelle, H., Beygelzimer, A., d'Alché-Buc, F., Fox, E., and Garnett, R. (eds.), *Advances in Neural Information Processing Systems*, volume 32. Curran Associates, Inc., 2019.
- Matsubara, T., Oates, C. J., and Briol, F.-X. The ridgelet prior: A covariance function approach to prior specification for bayesian neural networks. *Journal of Machine Learning Research*, 22:1–57, 2021.
- McAllester, D. A. Some pac-bayesian theorems. *Machine Learning*, 37(3):355–363, 1999. doi: 10.1023/A: 1007618624809.
- Mukhoti, J., Kirsch, A., van Amersfoort, J., Torr, P. H., and Gal, Y. Deterministic neural networks with appropriate inductive biases capture epistemic and aleatoric uncertainty. *arXiv*, 2021.
- Nalisnick, E., Matsukawa, A., Teh, Y. W., Gorur, D., and Lakshminarayanan, B. Do deep generative models know what they don't know? In *International Conference on Learning Representations*, 2019a.
- Nalisnick, E., Matsukawa, A., Teh, Y. W., and Lakshminarayanan, B. Detecting out-of-distribution inputs to deep generative models using typicality. *arXiv*, 2019b.
- Neal, R. M. *Bayesian Learning for Neural Networks*. Springer-Verlag, Berlin, Heidelberg, 1996. ISBN 0387947248.
- Neal, R. M. et al. Mcmc using hamiltonian dynamics. *Handbook of markov chain monte carlo*, 2(11):2, 2011.
- O'Hagan, A. Bayesian statistics: principles and benefits. *Frontis*, pp. 31–45, 2004.
- Pang, G., Yang, L., and Karniadakis, G. E. Neural-netinduced gaussian process regression for function approximation and pde solution. *Journal of Computational Physics*, 384:270–288, 2019.
- Papamakarios, G., Nalisnick, E., Rezende, D. J., Mohamed, S., and Lakshminarayanan, B. Normalizing flows for probabilistic modeling and inference. arXiv, 2019.
- Parisi, G. I., Kemker, R., Part, J. L., Kanan, C., and Wermter, S. Continual lifelong learning with neural networks: A review. *Neural Networks*, 113:54–71, May 2019. ISSN 0893-6080. doi: 10.1016/j.neunet.2019.01.012.
- Pawlowski, N., Brock, A., Lee, M. C., Rajchl, M., and Glocker, B. Implicit weight uncertainty in neural networks. *arXiv*, 2017.

- Pearce, T., Tsuchida, R., Zaki, M., Brintrup, A., and Neely, A. Expressive priors in bayesian neural networks: Kernel combinations and periodic functions. In *Uncertainty in Artificial Intelligence*, pp. 134–144. PMLR, 2020.
- Pimentel, M. A., Clifton, D. A., Clifton, L., and Tarassenko, L. A review of novelty detection. *Signal Processing*, 99: 215–249, 2014.
- Quiñonero-Candela, J., Sugiyama, M., Lawrence, N. D., and Schwaighofer, A. *Dataset shift in machine learning*. Mit Press, 2009.
- Rasmussen, C. E. *Gaussian Processes in Machine Learning*, pp. 63–71. Springer Berlin Heidelberg, Berlin, Heidelberg, 2004. ISBN 978-3-540-28650-9. doi: 10.1007/978-3-540-28650-9_4.
- Reeb, D., Doerr, A., Gerwinn, S., and Rakitsch, B. Learning gaussian processes by minimizing pac-bayesian generalization bounds. In Bengio, S., Wallach, H., Larochelle, H., Grauman, K., Cesa-Bianchi, N., and Garnett, R. (eds.), Advances in Neural Information Processing Systems, volume 31. Curran Associates, Inc., 2018.
- Seeger, M. Pac-bayesian generalisation error bounds for gaussian process classification. *J. Mach. Learn. Res.*, 3: 233–269, March 2003. ISSN 1532-4435. doi: 10.1162/153244303765208386.
- Shin, H., Lee, J. K., Kim, J., and Kim, J. Continual Learning with Deep Generative Replay. In Guyon, I., Luxburg, U. V., Bengio, S., Wallach, H., Fergus, R., Vishwanathan, S., and Garnett, R. (eds.), Advances in Neural Information Processing Systems 30, pp. 2990–2999. Curran Associates, Inc., 2017.
- Snoek, J., Ovadia, Y., Fertig, E., Lakshminarayanan, B., Nowozin, S., Sculley, D., Dillon, J., Ren, J., and Nado, Z. Can you trust your model's uncertainty? evaluating predictive uncertainty under dataset shift. In *Advances* in *Neural Information Processing Systems*, pp. 13969– 13980, 2019.
- Sun, S., Zhang, G., Shi, J., and Grosse, R. Functional variational bayesian neural networks. In *International Conference on Learning Representations*, 2019.
- Tran, B.-H., Rossi, S., Milios, D., and Filippone, M. All you need is a good functional prior for bayesian deep learning. *arXiv*, 2020.
- Tsuchida, R., Roosta, F., and Gallagher, M. Invariance of weight distributions in rectified mlps. In *Interna*tional Conference on Machine Learning, pp. 4995–5004. PMLR, 2018.

- Valiant, L. G. A theory of the learnable. *Communications of the ACM*, 27(11):1134–1142, 1984.
- von Oswald, J., Henning, C., Sacramento, J., and Grewe, B. F. Continual learning with hypernetworks. In *International Conference on Learning Representations*, 2020.
- Williams, C. K. Computing with infinite networks. Advances in neural information processing systems, pp. 295–301, 1997.
- Wilson, A. G. and Izmailov, P. Bayesian deep learning and a probabilistic perspective of generalization. In *Advances in Neural Information Processing Systems*, 2020.
- Zenke, F., Poole, B., and Ganguli, S. Continual Learning Through Synaptic Intelligence. In *Proceedings of the 34th International Conference on Machine Learning Volume 70*, ICML'17, pp. 3987–3995. JMLR.org, 2017.
- Zięba, M., Przewięźlikowski, M., Śmieja, M., Tabor, J., Trzcinski, T., and Spurek, P. Regflow: Probabilistic flowbased regression for future prediction. *arXiv*, 2020.
- Zimek, A. and Filzmoser, P. There and back again: Outlier detection between statistical reasoning and data mining algorithms. Wiley Interdisciplinary Reviews: Data Mining and Knowledge Discovery, 8(6):e1280, 2018.

Supplementary Material: On out-of-distribution detection with Bayesian neural networks

Francesco D'Angelo* and Christian Henning*

A. What is an out-of-distribution input?

Pimentel et al. (2014) reviews methods for outlier detection, putting them coarsely into five categories: (1) probabilistic, (2) distance-based, (3) reconstruction-based, (4) domain-based, and (5) information-theoretic. Our focus lies on a probabilistic characterization of an OOD point, where a statistical criterion allows to decide whether a given input is significantly different from the observed training population. In this section, we discuss pitfalls regarding obvious choices for such a criterion in order to highlight the difficulties that arise when attempting to agree on a single (or application-dependent) mathematical definition of outliers.

There are many possible definitions that could be considered for a point to be OOD as we will outline below. Any of these definitions may change the notion of OOD and will therefore affect how a BNN should be designed such that predictive uncertainty adheres to the underlying OOD definition. Considering a generative process p(x), the first question arising is regarding the regions outside the support of p(x) or even the space outside the manifold where samples x are defined on. For instance, assume the data to be images embedded on a lower-dimensional manifold. Are points outside this manifold clearly OOD, given that minor noise corruptions are likely to leave the manifold? Even disregarding these topological issues solely focusing on the density p(x), makes the distinction between in- and out-of-distribution challenging. For instance, a threshold-criterion on the density might cause samples in a zero probability region to be considered in-distribution (Nalisnick et al., 2019a). To overcome such challenges, one may resort to concepts from information theory, such as the notion of a typical set (MacKay, 2003; Nalisnick et al., 2019b). Unfortunately, an OOD criterion based on this notion would require looking at sets rather than individual points. We hope that this short outline highlights the challenges regarding the definition of OOD, but also clarifies that a proper definition is relevant when assessing OOD capabilities on high-dimensional data, where a visual assessment as in Fig. 2 is not possible.

B. Uncertainty besides epistemic and aleatoric

In machine learning we commonly distinguish between aleatoric and epistemic uncertainty (Hüllermeier & Waegeman, 2021). Aleatoric uncertainty is an irreducible type of uncertainty as it is intrinsic to the data-generating process $p(x)p(y \mid x)$ (see the work by Cervera et al. (2021) for examples on why it is important to properly capture this uncertainty). As such, however, it only exists within the support of p(x) (for instance, the manifold of natural images), where the data-generating process is defined. Our models, on the other hand, are usually defined on a much larger input space (such as \mathbb{R}^d , where d is the dimension of the image). As a consequence, we can, for instance, feed clothing pictures into a digit classifier.

Epistemic uncertainty is reducible uncertainty that arises due to a lack of knowledge. There are two different types of epistemic uncertainty, one arising from a potential model misspecification (see Hüllermeier & Waegeman, 2021), which we ignore in this work. The other type of epistemic uncertainty can be modelled via Bayesian statistics and strongly depends on the chosen prior in function space. As explained in Sec. 4, we measure this type of uncertainty via model disagreement $\sigma^2(f_*)$.

Interestingly, as the input space supported by the model (e.g., \mathbb{R}^d) and the support of the problem (supp $\{p(\boldsymbol{x})\}$) are generally not identical, $\sigma^2(\boldsymbol{f}_*)$ may not vanish outside the support of $p(\boldsymbol{x})$ even in the limit of infinite-data. Thus, this uncertainty is in a sense not reducible for the problem at hand and it is therefore questionable whether we should still call it epistemic. For the sake of simplicity and a lack of a better vocabulary, we will, however, not distinguish this uncertainty from epistemic uncertainty in the remainder of the paper.

C. On the relation between GP regression and kernel density estimation

GP regression with an RBF kernel allows a direct understanding of the OOD capabilities that a Bayesian posterior may possess, as the a priori uniform epistemic uncertainty is reduced in direct correspondence to density of p(x).

Below, we rewrite the variance of an input x_* as defined in Eq. 2:

$$\sigma^{2}(\mathbf{f}_{*}) = k(\mathbf{x}_{*}, \mathbf{x}_{*}) - \sum_{i=1}^{n} \beta_{i}(\mathbf{x}_{*}) k(\mathbf{x}_{*}, \mathbf{x}_{i})$$
(8)

with
$$\beta_i(\boldsymbol{x}_*) = \sum_{j=1}^n \left(K(X, X) + \sigma^2 \mathbb{I} \right)_{ij}^{-1} k(\boldsymbol{x}_*, \boldsymbol{x}_j).$$

Note, that $k(x_*, x_*)$ is a positive constant for an RBF kernel, and that $\beta_i(x_*) \geq 0$. Furthermore, as the RBF kernel $k(x_*, x_j)$ behaves exponentially inverse to the distance between x_* and x_j , $\beta_i(x_*)$ is approximately zero for all x_* that are far from all training points. In addition, a training point x_i can only decrease the prior variance if it is close to x_* . This analogy closely resembles the philosophy of KDE, which becomes an exact generative model in the limit of infinite data and bandwidth $l \to 0$.

D. Quick introduction to PAC-Bayes generalization bounds

Our argumentation in Sec. 7 uses the PAC-Bayes framework. For this reasons, we quickly review the relevant background in this section.

Considering the supervised learning framework introduced in Sec. 1, the PAC theory (Valiant, 1984) establishes a probabilistic bound on the generalization error of a given predictor. The theory is referred to as PAC-Bayes (McAllester, 1999; Catoni, 2007) when a prior distribution p is defined to incorporate prior domain knowledge. Considering a distribution q on the hypothesis $h \in \mathcal{H}$ and the space $\mathcal{B}(\mathcal{Y})$ of all conditional distributions $p(y \mid h(x))$, we can define a loss function $l : \mathcal{B}(\mathcal{Y}) \times \mathcal{Y} \to \mathbb{R}$. This gives rise to the empirical and true risk as $R_{\mathcal{D}}(q) := \frac{1}{N} \sum_{i=1}^{N} \mathbb{E}_{h \sim q}[l(p(y \mid h(x_i)), y_i)]$ and $R(q) := \mathbb{E}_{(x_*,y_*) \sim p(x,y)} \mathbb{E}_{h \sim q}[l(p(y \mid h(x_*)), y_*)]$, respectively, where $p(x,y) = p(x)p(y \mid x)$. Note that when q is the Bayesian posterior as, for instance, in the GP case, predictions are made via the predictive posterior and it is thus more natural to consider the Bayes risk: $R_B(q) := \mathbb{E}_{(x_*,y_*) \sim p(x,y)}[l(\mathbb{E}_{h \sim q}[p(y \mid h(x_*))], y_*)]$. It can be shown that $R_B(q) \le 2R(q)$ for a quasi-convex loss (Seeger, 2003; Reeb et al., 2018) and $R_B(q) \le R(q)$ for a convex loss (using Jensen's inequality). Therefore, a bound over R also implies a bound over R_B . The PAC bound gives a probabilistic upper bound on the true risk R(q) in terms of the empirical risk $R_{\mathcal{D}}(q)$ for a training set \mathcal{D} as formulated in the following theorem:

Theorem D.1 (PAC-Bayes theorem (Catoni, 2007; Germain et al., 2016)). For any distribution p(x, y) over $\mathcal{X} \times \mathcal{Y}$ and bounded loss $l: \mathcal{B}(\mathcal{Y}) \times \mathcal{Y} \to [0, 1]$, for any prior p on the hypothesis space \mathcal{H} and any q that is absolutely continuous with respect to p, for any $\delta \in (0, 1]$ and $\beta > 0$ the following holds with probability at least $1 - \delta$ for a training set $\mathcal{D} \sim p(x, y)$ of cardinality N:

$$\forall q: R(q) \le \frac{1}{1 - e^{-\beta}} \left[1 - \exp\left(-\beta R_{\mathcal{D}}(q) - \frac{1}{N} \left(KL(q||p) + \log\frac{1}{\delta} \right) \right) \right] \quad . \tag{9}$$

For a fixed p, \mathcal{D} , δ , minimizing Eq. 9 is equivalent to minimizing $N\beta R_{\mathcal{D}}(q) + \mathrm{KL}(q||p)$. The requirement of a bounded loss function makes the use of the mean-squared error, and thus the negative log-likelihood, not applicable to this bound. Nevertheless, as long as the loss function measures the quality of predictions, the bound in Eq. 9 can be used to assess the generalization capabilities of a model. For this purpose, in our analysis we use as a surrogate loss the following (Reeb et al., 2018): $l_{\exp}(p(\mathbf{y}\mid h), \mathbf{y}) = 1 - \exp\left[-\frac{(\mathbb{E}_{\mathbf{y}}[p(\mathbf{y}|h)]-\mathbf{y})^2}{\sigma_l^2}\right]$, where we chose the hyperparameter $\sigma_l^2 = 1$. Interestingly, for small deviations we can take the first-order Taylor expansion and recover the MSE $l_{\exp}(\mathbb{E}_{\mathbf{y}}[p(\mathbf{y}\mid h)], \mathbf{y},) \approx (\mathbb{E}_{\mathbf{y}}[p(\mathbf{y}\mid h)] - \mathbf{y})^2/\sigma_l^2$. This loss is quasi-convex and a bound on R(q) below 0.5 thus induces a non-trivial bound on $R_B(q)$. While it is generally non-trivial to compute the KL in function space (Burt et al., 2021), the KL of a GP posterior from its prior has a closed-form solution (Reeb et al., 2018).

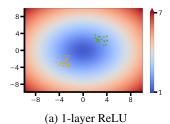
E. Additional experiments and results

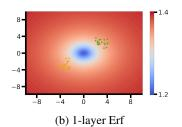
In this section, we report additional experiments and results.

Fig. S1 shows the prior's standard deviation over function values $\sqrt{k(x_*, x_*)}$ for several NNGP kernels. Note, a kernel that a priori treats locations x_* differently might not be desirable for OOD detection as the data's influence on posterior uncertainties might be hard to interpret (cf. Sec. 4).

⁷Note that this distribution does not necessarily need to be the Bayesian posterior.

Fig. S2 shows GP regression results with the GMM dataset (Sec. F) for several NNGP kernels. The plots show that the underlying task can be solved well with all considered architectures (as indicated by the predictive mean \bar{f}_* that captures the ground-truth targets in-distribution), even though the uncertainty behavior OOD is vastly different and not reflective of p(x).





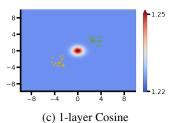


Figure S1. NNGP kernel values $\sqrt{k(x_*, x_*)}$ for various architectural choices. Note, that the NNGP kernel value $k(x_*, x_*)$ represents the prior variance of function values under the induced GP prior at the location x_* (cf. Eq. 1). As emphasized in Sec. 4, $k(x_*, x_*)$ is constant for an RBF kernel, which has important implications for OOD detection, such as that a priori (before seeing any data) all points are treated equally. This is not the case for the ReLU kernel, which has an angular dependence and depends on the input norm (cf. Eq. 5 and its dependence on $k^0(x, x')$). The kernel induced by networks using an error function (Erf) or a cosine as nonlinearity seems to be more desirable in this respect (note the scale of the colorbars).

Fig. S3 (in combination with Fig. S2) highlights that also approximated kernel values can be used to study architectures with no known closed-form solution for Eq. 4, as the posterior seems to be only marginally effected by the MC estimation.

Fig. S4 visualizes that NNGP kernels for common architectural choices do not encode for Euclidean distances. Kernels that monotonically decrease with increasing distance are, however, important to apply the KDE interpretation of SM C.

Finally, in Fig. S5 we investigate a more challenging dataset with two concentric rings. Note, that the center region as well as the region between the two rings can be considered OOD (not included in the support of p(x)). A good uncertainty-based OOD detector should therefore depict high uncertainties in those regions, which is not the case for ReLU networks.

E.1. 2d classification

In this section, we consider the same dataset as in Fig 2 in a classification setting instead of regression. In this setting, exact inference is intractable even when using GPs and approximations are needed. In particular, we study classification with the logistic likelihood function $p(\boldsymbol{y} \mid f(\boldsymbol{x}; \boldsymbol{w})) = s(-\boldsymbol{y}f(\boldsymbol{x}; \boldsymbol{w}))$ where s is the sigmoid function. We use HMC to sample from the posterior distribution in the finite-width limit, using a standard normal prior where the variance is inversely scaled by the hidden-layer's width. The results are reported in Fig S6 for ReLU, cosine and RBF networks.

As clearly depicted in the plots, our findings regarding the importance of the prior in function space can be extended also for the classification case. Indeed, the uncertainty captured by the ReLU architecture appears unsuitable for OOD detection given that the data distribution is not captured and the disagreement is low also in regions of the 2D plane that do not contain any training data points (also see Kristiadi et al., 2020; 2021). This pathology appears in both cases: when the disagreement is considered over the functions $\sigma(f_*)$ or over the sigmoid outputs $\sigma(s(f_*))$. By contrast, also for this new choice of likelihood, the cosine and RBF architecture exhibit uncertainty that conveys similar useful properties for OOD detection as seen in the regression example in Fig. 2. Despite this empirical correspondence, it is important to note that the direct correspondence with the KDE technique that justifies the usefulness of OOD properties of the RBF kernel in the case of GP regression (see Sec. C) does not directly apply for classification. Indeed in the latter, we do not have an analytical form of the posterior as in Eq. 2 due to the non-Gaussianity of the logistic likelihood. Therefore our observations can not be readily generalized outside the settings of our experiments and further theoretical analysis are needed to assess whether there is an analogous justification for settings that have no closed-form solution.

E.2. SplitMNIST regression

In this section, we report additional results and analysis for the SplitMNIST tasks introduced in section 6.

As reported in Table S1, RBF-like kernels, including Cosine-networks with high σ_w^2 (cf. Eq. 6), achieve best generalization as shown by the higher test accuracies. Though, they don't excel at OOD detection compared to other kernel choices. In SM C, we discussed that epistemic uncertainties as induced by the RBF kernel can be viewed as an approximation to p(x) when

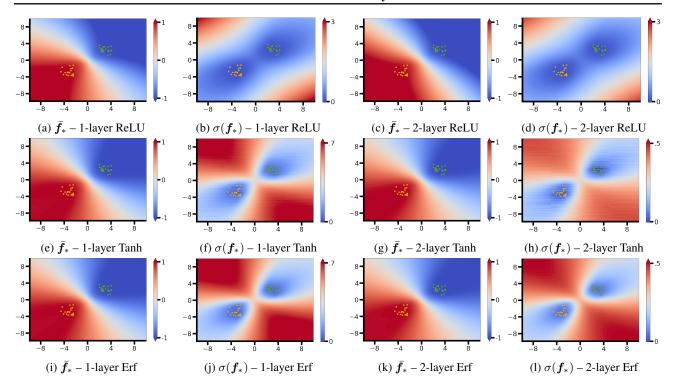


Figure S2. Mean \bar{f}_* and standard deviation $\sigma(f_*)$ of the posterior $p(f_* \mid X_*, X, y)$ for GP regression with NNGP kernels for various architectural choices, such as number of layers or non-linearity. Note, that Tanh and Erf nonlinearities are quite similar in shape, which is reflected in the similar predictive posterior that is induced by these networks. We use the analytically known kernel expression for the Erf kernel (Williams, 1997), and use MC sampling for the Tanh network (cf. Fig. S3).

the dataset size goes to infinity $\mathcal{D} \to \infty$, and the length-scale goes to zero $l \to 0$. As expected, such approximation to p(x) may deteriorate on high-dimensional image data. This is presumably due to two reasons: choosing a low length-scale value l harms generalization as the number of training samples is too low to provide a good coverage of the high-dimensional input space (curse of dimensionality) and higher length-scale values are not appropriate to image data as Euclidean distances do not capture the geometry of the image manifold.

To gain a better intuition on why the RBF kernel does not excel in OOD detection for image data, we visualize the uncertainty behavior in Fig. S7. The figure shows 2D linear subspaces of the 784D image space. These subspaces are determined by three images (see caption for details). As can be seen in Fig. S7b and S7e, a too small length-scale might cause test points to be not included in the low-uncertainty regions. On the other hand, if the length-scale is set too high, OOD points may fall inside low-uncertainty regions. The situations depicted in the figure show that for the given training set there is no trade-off length-scale *l* that prevents such behavior (because some OOD points have less Euclidean distance to training points than some test points). Using an RBF kernel with a metric that encodes similarities in image space rather than using Euclidean distance might overcome these problems.

We also visualize the uncertainty behavior of an infinite-wide ReLU network by using 2D linear subspaces (Fig. S8). Interestingly, and in contrast to RBF-like kernels, uncertainty is not necessarily lowest at training locations. Indeed, if we visualize the points of lowest uncertainty within these 2D subspaces, they barely look like in-distribution images.

To connect to our remarks from Sec. 8, i.e., whether the predictive uncertainty landscape can be interpreted as energy function for sampling in-distribution images, we see from Fig. S7 and Fig. S8 that the respective kernels do not elicit uncertainties suitable for constructing a generative model of p(x). For instance, in the case of an RBF kernel, only samples within a Euclidean ball around training points have low uncertainty, which may contain OOD points based on the size of the ball (Fig. S7e) while failing to capture in-distribution points (Fig. S7b).

Finally, one should note that tables such as Table S1 are usually reported in the literature by comparing different methods for approximate inference while keeping other experimental conditions (such as weight space prior and architecture) identical

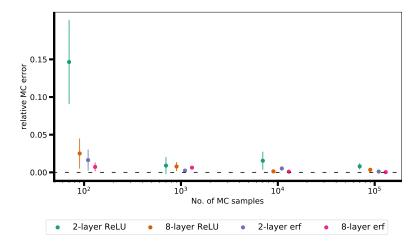


Figure S3. Monte Carlo error when estimating NNGP kernel values. Eq. 4 requires estimation whenever no analytic kernel expression is available (for instance, when using a hyberbolic tangent nonlinearity as in Fig. S2). Here, we visualize the error caused by this approximation for ReLU and error function (erf) networks when computing kernel values $k(\boldsymbol{x}_*, \boldsymbol{x}_*)$. Eq. 4 requires a recursive estimation of expected values, where we estimate each of them using N samples ($N \in [10^2, 10^3, 10^4, 10^5]$). Note, that even small errors can cause eigenvalues of the kernel matrix to become negative. However, with our chosen likelihood variance of $\sigma = 0.02$ we experience no numerical instabilities during inference, and obtain consistent results using either analytic or estimated ($N = 10^5$) kernel matrices.

Table S1. GP regression on SplitMNIST tasks. We perform GP regression on a single SplitMNIST task using the kernels reported in the first column (entries show mean and standard deviation when using different SplitMNIST tasks for training). AUROC values are computed when considering the test data from all remaining SplitMNIST tasks as OOD data, or by taking the test data of FashionMNIST as OOD.

	Acc. Train	Acc. Test	AUROC SplitMNIST	AUROC FashionMNIST
$\mathbf{RBF}(l=1)$	$100.0^{\pm.000}$	$99.35^{\pm.577}$	$.849^{\pm .077}$.893 ^{±.062}
RBF $(l=5)$	$100.0^{\pm.000}$	$99.45^{\pm.552}$	$.892^{\pm .057}$	$.979^{\pm .010}$
RBF $(l = 10)$	$100.0^{\pm.000}$	$99.42^{\pm.505}$	$.884^{\pm .060}$	$.990^{\pm .005}$
ReLU 1-layer	$99.74^{\pm.313}$	$98.86^{\pm1.01}$	$.884^{\pm .060}$	$.995^{\pm .002}$
ERF 1-layer	$99.68^{\pm.356}$	$98.76^{\pm1.11}$	$.884^{\pm.060}$	$.996^{\pm .002}$
Cosine 1-layer ($\sigma_w^2 = 1$)	$99.68^{\pm.356}$	$98.88^{\pm.985}$	$.880^{\pm .062}$	$.993^{\pm .003}$
Cosine 1-layer ($\sigma_w^2 = 10$)	$100.0^{\pm.000}$	$99.48^{\pm.466}$	$.885^{\pm .059}$	$.988^{\pm .005}$
Cosine 1-layer ($\sigma_w^2 = 100$)	$100.0^{\pm.000}$	$98.99^{\pm.894}$	$.895^{\pm .058}$	$.973^{\pm .014}$

between methods (cf. Sec. 1). By contrast, we employ exact inference and instead vary the induced function-space prior. If, in a similar way for finite-width networks, problem settings could be crystallized that indeed lead to superior OOD performance of the Bayesian posterior, then it would make sense to benchmark approximate inference methods on OOD problems. If, however, the performance of the Bayesian posterior on a given OOD problem is unknown, the quality of an approximate inference method cannot be judged based on OOD performance.

E.3. Continual learning via uncertainty-based replay

In Sec. 8 we mention that the desideratum of having low uncertainty only on in-distribution inputs opens the possibility of considering uncertainty as an energy function from which we can sample. Thus, the uncertainty landscape can be used to construct a generative model.

In this section, we use continual learning (Parisi et al., 2019) to demonstrate this conceptual idea. In continual learning, a sequence of tasks $\mathcal{D}^{(1)},\ldots,\mathcal{D}^{(T)}$ is learned sequentially such that each task has to be learned without access to data from past or future tasks. A common approach to continual learning is via replay (Lin, 1992). In this case, the current task t is learned with the available training data $\mathcal{D}^{(t)}$ as well as datasets $\tilde{\mathcal{D}}^{(1)},\ldots,\tilde{\mathcal{D}}^{(t-1)}$ which are supposed to represent the data distributions of the previous tasks. In the simplest case, $\tilde{\mathcal{D}}^{(s)}$ is constructed by storing a subset of $\mathcal{D}^{(s)}$ (Lin, 1992). Other approaches learn a separate generative model that can be used replay (fake) data $\tilde{\mathcal{D}}^{(s)}$ while a new task is learned (e.g., Shin

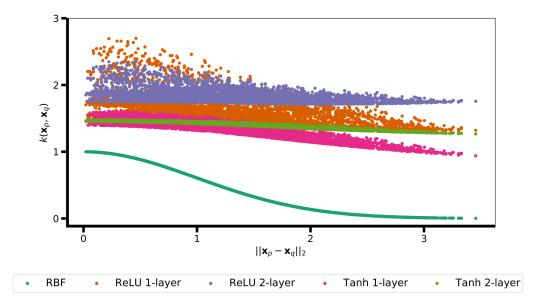


Figure S4. NNGP kernel values do not generally reflect Euclidean distances. This figure shows kernel values $k(x_q, x_p)$ plotted as a function of the Euclidean distance $||x_q - x_p||_2$ (using pairs of training points from the two Gaussian mixtures dataset). As outlined in Sec. 4 and SM C, the interpretation of an RBF kernel as Gaussian kernel that can be used in a KDE of p(x) is important to justify implied OOD, at least for low-dimensional problems. Unfortunately, the kernels induced by common architectures do not seem to be distance-aware and are thus not useful for KDE.

et al., 2017; von Oswald et al., 2020).

We consider this (pseudo-)replay scenario without the need of maintaining a separate generative model. In Fig. S9, we consider a regression problem split into two tasks. Note, that learning a series of 1D regression problems is challenging for most continual learning algorithms, especially those relying on the recursive Bayesian update: $p(\boldsymbol{w} \mid \mathcal{D}^{(1)}, \mathcal{D}^{(2)}) \propto p(\mathcal{D}^{(2)} \mid \boldsymbol{w})p(\boldsymbol{w} \mid \mathcal{D}^{(1)})$ (Henning et al., 2021). By contrast, (pseudo-)replay methods can solve this task with ease as the structure of the data in such low-dimensional problem is easy to capture by a generative model.

In our experiment, two tasks are created by splitting the dataset of a 1D function into two parts as illustrated in Fig. S9a. The left half is considered the first task, and the right half the second task, respectively. The blue posteriors shown in all three subpanels are obtained with a GP using the NNGP kernel of a 1-layer Cosine network, which should exhibit OOD properties similar to an RBF kernel (cf. Sec. 4). In Fig. S9a, the posterior is obtained using the combined datasets from both tasks (no continual learning). In Fig. S9b, the posterior is obtained using only the training data of the first task. After this (first task's) posterior is obtained, we can use it to perform pseudo-replay as outlined below to generate $\tilde{\mathcal{D}}^{(1)}$ which can be mixed with the data of the second task $\mathcal{D}^{(2)}$ to produce the posterior in Fig. S9c. The posterior in Fig. S9c looks qualitatively similar to the one in Fig. S9a even though it has been obtained without direct access to the first task's training data $\mathcal{D}^{(1)}$.

To generate $\tilde{\mathcal{D}}^{(1)}$ while learning the second task, we need access to the posterior of the first task. Note, the model from the previous task is often kept in memory by continual learning algorithms, for instance, to use it for regularization purposes (Kirkpatrick et al., 2017) or to replay data with previously trained generative models (Shin et al., 2017). We generate in-distribution input locations (denoted by orange vertical bars in Fig. S9b) via rejection sampling as in Fig. 8. For that, we define epistemic uncertainty as an energy function $E(\boldsymbol{x}_*) \equiv \sigma(\boldsymbol{f}_*(\boldsymbol{x}_*))$ and construct a Boltzmann distribution $\tilde{p}(\boldsymbol{x}_*) \propto \exp\left(-E(\boldsymbol{x}_*)/T\right)$, where we set the temperature T=1.9 As uncertainty of the posterior of Fig. S9b is only low

 $^{^8}$ As we use a non-parametric model (a GP) which is represented by the training data $\mathcal{D}^{(1)}$, keeping the model in memory requires to store $\mathcal{D}^{(1)}$ too, which is a violation of continual learning desiderata. However, this is just a conceptual example. If the same experiment would be performed via approximate inference in a parametric model (e.g., HMC on a corresponding finite-width network), then the (approximate) posterior of the first task can be stored without storing $\mathcal{D}^{(1)}$. In the case exact inference can be performed, the Bayesian recursive update yields a sufficient continual learning algorithm.

⁹Note, if $E(x_*) \propto -\log p(x_*)$, then this process yields exact samples from the input distribution. For instance, considering the limiting case of SM C where $\sigma(f_*(x_*))^2 \approx 1 - p(x_*)$, a reasonable choice of energy could be $E(x_*) \equiv -\log \left[1 - \sigma(f_*(x_*))^2\right]$.

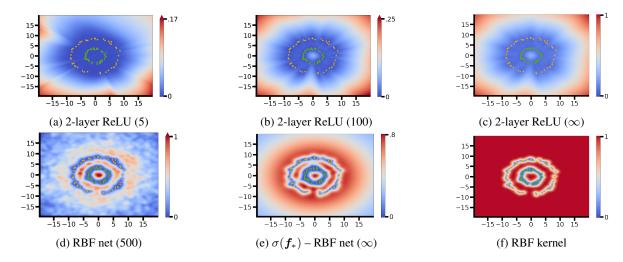


Figure S5. Standard deviation $\sigma(f_*)$ of the predictive posterior. We perform Bayesian inference on a dataset composed by two concentric rings (SM F) comparing posterior uncertainties of GPs with NNGP kernels and an RBF kernel with those obtained by finite-width neural networks. Only the function space prior induced by an RBF kernel or RBF network causes epistemic uncertainties that allow outlier detection in the center or in between the two circles. However, the RBF network's uncertainties decrease with increasing input norm, which can be counteracted by further increasing σ_{μ}^2 (Sec. 3).

for in-distribution inputs, we can assume obtained input locations are similar to those represented in $\mathcal{D}^{(1)}$. To construct a dataset $\tilde{\mathcal{D}}^{(1)}$, we use the posterior of Fig. S9b to sample predictions y_* (orange dots in Fig. S9b and Fig. S9c).

In summary, this section presents an example application that can arise if the desideratum of high uncertainty on all OOD inputs (i.e., robust OOD detection) is fulfilled by a Bayesian model. Whether BNNs can be constructed to fulfill this desideratum on real-world data is, however, unclear at this point.

F. Experimental details

In this section, we report details on our implementation for the experiments conducted in this work. In all two-dimensional experiments: the likelihood is fixed to be Gaussian with variance 0.02. Unless noted otherwise, the prior in weight space is always a width-aware centered Gaussian with $\sigma_w^2=1.0$ and $\sigma_b^2=1.0$ except for the experiments involving RBF networks where we select $\sigma_w^2=200.0$. The RBF kernel bandwidth was fixed to 1.0 in all corresponding experiments.

1D regression. We construct the 1D regression example (e.g., Fig 1a) by defining $p(\boldsymbol{x})$ uniformly within the ranges [1.0, 1.3], [3.5, 3.8] and [5.2, 5.5], and $p(\boldsymbol{y} \mid \boldsymbol{x})$ as $f(x) + \epsilon$ with $f(x) = 2\sin(x) + \sin(\sqrt{2}x) + \sin(\sqrt{3}x)$ and $\epsilon \sim \mathcal{N}(0, 0.2^2)$. The training set has size 20.

Periodic 1D regression (only Fig. 7). We construct this 1D regression example by defining p(x) uniformly within the range [0.0, 12.5], and $p(y \mid x)$ as $f(x) + \epsilon$ with $f(x) = \sin(x)$ and $\epsilon \sim \mathcal{N}(0, 3^2)$. The training set has size 35.

Gaussian Mixture. We created a two-dimensional mixture of two Gaussians with means $\mu_1 = (-2, -2)$, $\mu_2 = (2, 2)$ and covariance $\Sigma = 0.5 \cdot \mathbb{I}$ and sampled 20 training data points.

Two rings. We uniformly sampled 50 training data points from two rings centred in (0,0) with inner and outer radii $R_{i,1} = 3$, $R_{o,1} = 4$, $R_{i,2} = 8$, $R_{o,2} = 9$, respectively.

HMC. We use 5 parallel chains for 5000 steps with each constituting 50 leapfrog steps with stepsize 0.001 for width 5 and 0.0001 for width 100. We considered a burn-in phase of 1000 steps and collected a total of 1000 samples.

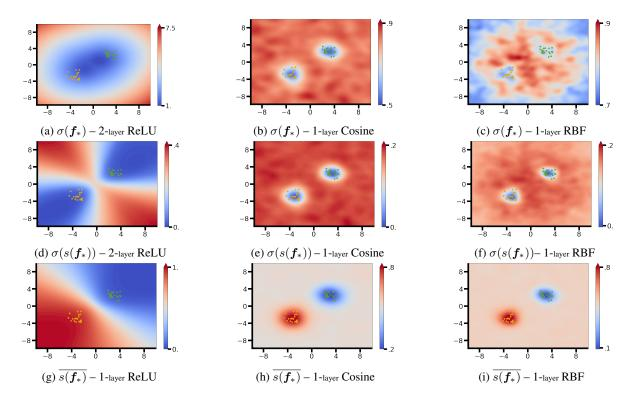


Figure S6. Standard deviation over the logits f_* and mean and standard deviation over the sigmoid outputs $s(f_*)$ for a 2D classification problem. We perform approximate Bayesian inference with HMC for finite-width networks on a mixture of two Gaussians dataset considering different priors in function space induced by different architectural choices. The problem is now treated as classification task using HMC to sample from the posterior. We show the standard deviation $\sigma(f_*)$ of logits f_* in $(\mathbf{a}, \mathbf{b}, \mathbf{c})$, the standard deviation $\sigma(s(f_*))$ of the predicted probability for the input being in the positive class in $(\mathbf{d}, \mathbf{e}, \mathbf{f})$, and the corresponding mean $\overline{s(f_*)}$ $(\mathbf{g}, \mathbf{h}, \mathbf{i})$. The ReLU network has 5 hidden units, the cosine has 100 hidden units, and the RBF network has 500 hidden units.

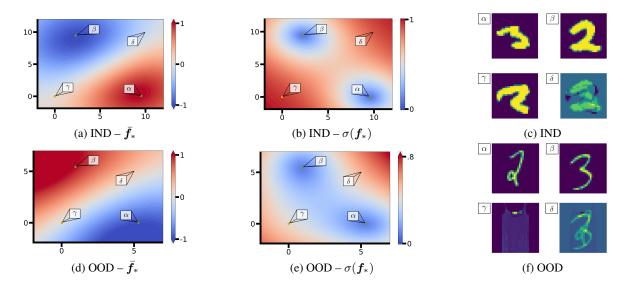


Figure S7. 2D visualizations of the SplitMNIST posterior for a GP with RBF kernel (l=5). The plotted 2D linear subspaces are determined by 3 images (colored dots, denoted α , β and γ). In the upper row, the yellow dot represents the in-distribution (IND) test sample with the highest uncertainty (see image γ in subplot (c)), while the two green dots are the (in-distribution) training samples with smallest Euclidean distance to image γ . In the lower row, the yellow dot represents the OOD test image with lowest uncertainty (see image γ in subplot (f)). Again, the two green dots are the closest IND training samples. Image δ is in both cases a randomly chosen point on the 2D subspace. Subplots (a) and (d) show the posterior mean $\sigma(f_*)$, and subplots (b) and (e) the posterior's standard deviation $\sigma(f_*)$. Subplots (c) and (f) show the images corresponding to the 4 highlighted points on the 2D subspaces.

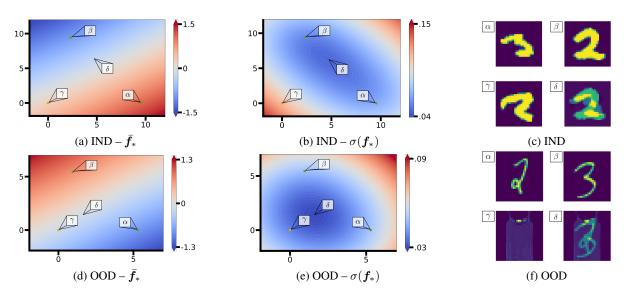


Figure S8. 2D visualizations of the SplitMNIST posterior for an infinite-wide 1-hidden-layer ReLU BNN. The images α , β and γ are chosen analogously to those in Fig. S7, where γ represents an in-distribution (IND) test image in the upper row and an OOD image in the lower row. Image δ has been chosen as the point with lowest predictive uncertainty $\sigma(f_*)$ in the 2D subspace.

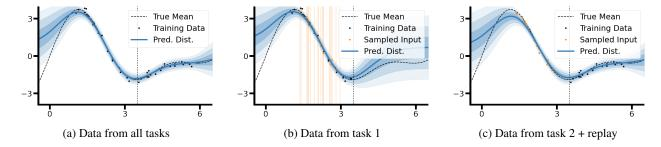


Figure S9. Continual learning with uncertainty-based replay. As mentioned in Sec. 8, if uncertainty should only be low on indistribution data, a generative model can be obtained by sampling from regions of low uncertainty. Here, we use this idea to realize a replay-based continual learning algorithm (Lin, 1992) without the need of storing data or maintaining a separate generative model. In this case, we split a polynomial regression dataset into two tasks (denoted by the black vertical bar). The posteriors in this figure are obtained via GP regression using an NNGP kernel corresponding to a 1-layer Cosine network. (a) All data is seen at once (no continual learning). (b) Only data of task 1 is seen to obtain the posterior. The orange vertical lines denote input locations sampled from low uncertainty regions via rejection sampling. Task 1's posterior is then used to label those input locations (orange dots). (c) The replay samples generated with the model of task 1 (orange dots) are used together with the training data of task 2 to obtain a combined posterior over all tasks.