Pitch Preservation In Singing Voice Synthesis

Shujun Liu, Hai Zhu, Kun Wang, Haujun Wang

arXiv:2110.05033v2 [cs.SD] 12 Oct 2021

Abstract—Suffering from limited singing voice corpus, existing singing voice synthesis (SVS) methods that build encoder-decoder neural networks to directly generate spectrogram could lead to out-of-tune issues during inference phase. To attenuate these issues, this paper presents a novel acoustic model with independent pitch encoder and phoneme encoder, which disentangles the phoneme and pitch information from music score to fully utilize the corpus. Specifically, according to equal temperament theory, the pitch encoder is constrained by a pitch metric loss that maps distances between adjacent input pitches into corresponding frequency multiples between the encoder outputs. For the phoneme encoder, based on the analysis that same phonemes corresponding to varying pitches can produce similar pronunciations, this encoder is followed by an adversarially trained pitch classifier to enforce the identical phonemes with different pitches mapping into the same phoneme feature space. By these means, the sparse phonemes and pitches in original input spaces can be transformed into more compact feature spaces respectively, where same elements cluster closely and cooperate mutually to enhance synthesis quality. Then, the outputs of the two encoders are summed together to pass through the following decoder in the acoustic model. Experimental results indicate that the proposed approaches can characterize intrinsic structure between pitch inputs to obtain better pitch synthesis accuracy and achieve superior singing synthesis performance against the advanced baseline system.

Index Terms—singing voice synthesis, pitch distance, metric learning, adversarial domain adaptation

I. INTRODUCTION

TNLIKE text to speech (TTS) which is a task of converting text and prosody into speech voice, the SVS aims to generate singing voice from music score that contains lyric, pitch and rhythm information. Recently, neural network has been successfully employed in acoustic model and vocoder to improve SVS effects essentially. For acoustic modeling, the methods based on DNN [1] and CNN [2] have achieved higher synthesis quality than traditional HMM [3] based methods. By introducing attention or self-attention mechanism, autoregressive models [4], [5] have gained significant improvement in naturalness aspect. Compared with the autoregressive models, which may cause large time consuming because of temporal dependency when decoding current frame, the literature [6] of non-autoregressive counterpart provides a fast way to generate mel-spectrogram in parallel. Meanwhile, vocoders based on neural network, such as WaveNet [7], WaveRNN [8] and WaveGlow [9], are also applied to converting acoustic feature to singing audio, avoiding artifacts due to signal processing algorithms [7].

Nevertheless, it still remains an important and challenging problem existing in the SVS system that the acoustic model cannot produce the pitch of singing voice precisely, especially when only rare note pitches in training set are available [6]. It is also referred to as out-of-tune issues. In general, existing methods to address this problem can be divided into three categories: data augmentation, pitch normalization and pitch post-processing. For example, the data augmentation based method of [10] applies pitch shifting in semitone to both the note pitch of music score and F0 of corresponding audio for each training sample, resulting in that the pitch shifted pseudo data can sufficiently cover pitch range of original data set, but inevitably consumes training time in multiples. The pitch normalization based method of [11] considers using the deviation between LF0 (log F0) and note pitch as an acoustic feature, which is summed with note pitch to feed WORLD vocoder [12] in inferencing stage. As a result, it produces lower naturalness than neural network based vocoders that take the entire spectrogram as acoustic feature directly, because the conventional vocoder based on source filter model that decomposes singing signal into three acoustic features (e.g., MGC, BAP and LF0) cannot recover the singing signal without distortion. Moreover, the pitch post-processing based method of [13] that modifies the predicted F0 by smoothing according to note pitch may lose vibrato information. All above mentioned methods do not consider the linear relationship between note pitches in input sequence. That means, for spectrogram modeling based on encoder-decoder architecture, the acoustic model cannot characterize true pitch distance in spectrogram, and hence may cause lower pitch accuracy.

To alleviate the out-of-tune issues for SVS system based on spectrogram modeling, we introduce two encoders to separately represent pitch and phoneme features. Specifically, the phoneme encoder with a pitch metric loss, which constrains geometric distances between the phoneme encoder outputs, enforces its outputs to form clear clusters according to pitch inputs categories. On the other hand, we apply adversarial domain adaption for the phoneme encoder to learn a pitchindependent phoneme representation. As domain adaption has attracted many research for generating voice in recent years, various adversarially trained domain classifiers are also designed for different tasks, such as speaker classifier and tone classifier for multi-speaker cross-lingual TTS [14], language classifier for cross-lingual TTS [15], noise classifier for voice cloning from noise sample [16], speaker-singer classifier for cloning speech to singing [17], and singer classifier for multisinger SVS [18]. It is worth mentioning that, to obtain more accurate pitch translation on singing voice conversion task, [19] alternately updates two adversarial pitch regression losses, which are negative to each other. The training strategy forces encoder to generate pitch invariant phoneme representation,

S. Liu and H. Wang are with the College of Geophysics, Chengdu University of Technology, Chengdu 610059, Sichuan, China (e-mail: suldier@outlook.com; wanghuajun@mail.cdut.edu.cn).

H. Zhu and K. Wang are with the Changhong AI Lab (CHAIR), Sichuan Changhong Electronics Holding Group Co., Ltd. Chengdu 610096, Sichuan, China (e-mail: hai1.zhu@changhong.com; kun1.wang@changhong.com).

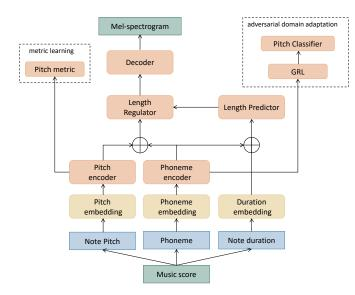


Fig. 1. Overview of the proposed architecture with constrained pitch encoder and phoneme encoder.

and the removed pitch information in the encoder is compensated by feeding explicit pitch to decoder. Different from [19], in this paper, we adopt adversarial pitch classifier instead of the pitch regression for convenient training.

II. PITCH PRESERVATION IN SINGING VOICE SYNTHESIS

In this section, we extend FastSpeech modules [20], [21] to build a non-autoregressive acoustic model for SVS system with two independent encoders as basic architecture drawn in Figure 1, where the proposed methods illustrated in the dotted boxes contain two significant modules: pitch metric and pitch adversarial classifier. The pitch metric loss has integrated the geometric distance between pitches, and the pitch classifier introduces pitch prior into cross entropy weight and GRL (gradient reversal layer) [22] to propagate opposite gradient backward. Mel-spectrogram is selected as the output of the acoustic model. In order to adapt the parallel acoustic architecture, we also adopt non-autoregressive vocoder of Multi-band MelGAN [23] for converting mel-spectrogram to waveform in parallel.

A. Separate Encoders For Pitch And Phoneme Representations

As illustrated in Figure 1, the phoneme embedding, note pitch embedding and note duration embedding are extract from music score. The proposed architecture is different from most of SVS acoustic methods which add or concatenate these embeddings together to feed into a common encoder. Firstly, we adopt two encoders with same structure to separately represent phoneme feature and pitch feature based on two major motivations. One is that the size of pitch vocabulary is comparable to that of phoneme vocabulary because of broad vocal range in singing, so they are also important for representing singing pronunciation. And another is that we expect the acoustic model can disentangle pitch representation and phoneme representation to reduce the sparsity of their united representation space. Then, the sum of the two encoder outputs is passed through the length regulator, which duplicates the phoneme-level feature according to phoneme duration. Note that in training step the phoneme duration is prepared, but in inference step it derives from the length predictor that takes the sum of phoneme encoder output and duration embedding as input. Finally, the extended feature is converted to frame-level mel-spectrogram by decoder. The acoustic model and length predictor are jointly trained with \mathcal{L}_1 loss for mel-spectrogram and \mathcal{L}_2 loss for phoneme duration,

$$\mathcal{L} = \mathcal{L}_1^{mel} + \mathcal{L}_2^{dur}.$$
 (1)

B. Pitch Metric

Due to the phenomenon that synthesized singing is inevitably out of tune when limited corpus is used for training, we consider a solution of introducing the intrinsic relation between input note pitches to acoustic model to alleviate this problem. Suppose that p denotes pitch ID and f is its corresponding fundamental frequency. The difference of two pitches, p_i and p_j , in semitone and corresponding frequency ratio can be written as follows,

$$f_i = f_j 2^{\frac{1}{12}(p_i - p_j)}.$$
 (2)

It should be noted that there exists addition relationship between p fed to the encoder and corresponding multiplication relationship between f produced by the decoder in our acoustic model. We attempt to introduce this relationship into our phoneme encoder by metric learning [24], which focuses on learning a feature space where distances between features can be distinctly characterized. Here it is introduced to learn pitch distance on pitch representation space. To this end, we define the following pitch metric loss for each music score phrase,

$$\mathcal{L}_{pm} = \frac{1}{N} \sum_{i=1}^{N} \frac{1}{2k} \sum_{j=-k}^{k} |E_{pit}(p_i) - r_{ij} E_{pit}(p_j)|, \qquad (3)$$
$$r_{ij} = 2^{\frac{1}{12}(p_i - p_j)},$$

where E_{pit} denotes pitch encoder, N denotes the length of pitch input sequence expanded from score phrase, p_i denotes the *i*-th pitch ID in the pitch sequence, k denotes the count of pitch samples adjacent to the p_i before or after, and r is the frequency ratio corresponding to the difference between adjacent pitch ID and could be precomputed before training stage. The pitch metric loss enforces same pitches to cluster together in pitch feature space, which is helpful to sparse pitches. In addition, the loss is placed between the pitch encoder and the decoder, desiring that the pitch encoder transforms pitch relationship into frequency relationship so that the decoder can easily learn accurate F0. The distribution of positive and negative pitch samples depends on whether they are equal to the anchor pitch. In pop music, the melodies are usually written within 2 octaves and the neighboring notes in one phrase are rarely across one octave, which means that the pitch encoder tends to embed shorter pitch interval in each score phrase when implementing the proposed strategy of choosing contrast samples. Hence, compared with choosing contrast samples from other input sequence in a batch, pitch

encoder carrying out the proposed strategy has the advantage of exploiting pitch context information through self-attention of the pitch encoder.

C. Pitch Classifier

Although the proposed architecture represents phoneme and pitch using two separate encoders to decompose score information, the phoneme encoder still mixes redundant pitch information derived from the mel-spectrogram by gradient reduction back propagation algorithm in training stage. To remove the pitch information from phoneme encoder, we stake gradient reversal layer and pitch classifier after the phoneme encoder sequentially, as demonstrated in Figure 1. The backward gradient derived from the pitch classifier is set to be its opposite number, and the reverse gradient continues to pass back to the phoneme encoder. Hence, the phoneme encoder can map same phonemes corresponding to different pitch into same feature space, which is helpful in improving synthesis quality via sharing phoneme representation especially for sparse couples of phoneme and note pitch.

Moreover, note pitch unbalance is another intractable problem. Because of this, the pitch classifier tends to assign higher probability to classes with larger count of samples, which may leads to inaccurate results. To address this problem, we incorporate pitch prior probability into weighted cross entropy [25] as pitch classifier loss function, defined by

$$\mathcal{L}_{pc} = \frac{1}{N} \sum_{i=1}^{N} \sum_{j=1}^{M} -y_j log(C(E_{pho}(t_i)))\lambda_j, \qquad (4)$$

$$\lambda_j = (\frac{O}{O_j}),\tag{5}$$

where N denotes the length of pitch input sequence, M denotes the number of pitch categories, y_j is the *j*-th pitch ID label, t_i is the *i*-th phoneme ID in phoneme input sequence expanded from the lyric, E_{pho} is phoneme encoder, and C is pitch classifier. Let O be the total pitch number and O_j be the count of pitch p_i in training set. The weight λ_j is calculated by the ratio of O to O_j in advance.

III. EXPERIMENTS

A. Dataset

110 Mandarin pop songs sung by a female singer are recorded in a professional recording environment, covering pitch range from E3 (164.8 Hz) to C6 (1046.5 Hz). The corresponding music scores are manually annotated in MusicXML format. Then, the sampling rate of these audios sampled at 48Hz with 16bits is reduced to 24Hz. The music score and the down-sampled audios are split into score phrases and audio segments of 4515 at the rest locations on music score. Similar to [26], we prepare paired audio and atonal phoneme sequence as alignment corpus, which can massively reduces pronunciation units. After that, the phoneme duration is obtained by implementing the Montreal Forced Aligner [27], a sophisticated audio-text alignment tool developed on HMM algorithm. Finally, we randomly take ten and five percent of the total songs as testing set and validation set, while the rest as training set.

B. Experimental Configuration

To investigate the ability of the proposed acoustic model, ablation study that contains the following five models with different architectures and proposed loss function combinations is conducted in this section.

- Baseline: The Fastspeech for converting music score to mel-spectrogram.
- *Proposal:* The proposed acoustic model with two separate encoders to present pitch and phoneme information respectively.
- *Pro-pm:* The *Proposal* with pitch metric loss following the pitch encoder to preserve the intrinsic geometry between pitches.
- *Pro-pc:* The *Proposal* with pitch classifier following the phoneme encoder to learn pitch-independent phoneme feature.
- Pro-pm-pc: The Proposed system embedding the pitch metric loss and the pitch classifier to improve pitch synthesis accuracy.

In our experiments, only three music properties extracted from music score are used as system inputs, including phoneme, note pitch and note duration. The phoneme consists of a consonant or a vowel decomposed from Pinyin, which is obtained by converting the Mandarin lyric and manually completing polyphone disambiguation. The size of phoneme vocabulary is 60, and the range of pitch ID referencing to MIDI standard format is from 52 to 84 owing to limited amount of singing voice corpus. In addition, note duration is represented in second by calculating from time signature and BPM (Beats Per Minute). Above three information are embedded into 256-dimensional trainable vectors respectively.

The architecture of the *Baseline* follows the setting in [21], but adopt mel-spectrogram as target acoustic feature. The remaining parameter configuration is similar to the Proposal. The phoneme encoder and the pitch encoder employ same architecture configuration separately, which stacks 3 FFT (Feed-Forward Transformer) blocks where each block contains multi-head attention with 2 heads and head size of 16 and a 2layer 1D convolutional network with 3 kernel size. The hidden size of each convolutional layer is 1024 and 512 respectively. The decoder have the same architecture as the encoder, but both of FFT blocks and the number of attention heads in the decoder are set as 4 and the decoder output size is 80 for matching mel-spectrogram dimension. The length predictor is a 2-layer 1D convolutional network with kernel size of 3, and the input or output size of 256 for each layer. Besides, dropout probabilities are 0.1, 0.5 and 0.2 for attention layer, length predictor and rest model respectively.

The pitch classifier shown in Figure 1 is composed of a gradient reversal operator and a multi-classifier. The classifier consists of a 2-layers 1D convolutional network and softmax activation. ReLU activation and layer normalization follow each network layer. The output size of the first layer and second layer are all set to be 128, and the kernel size of 3 is chosen for each layer. The softmax converts the 128-dimensional vector into 84-dimensional probability density.

As analyzed in Section II-B, choosing k number in Eq. (3) corresponding to neighboring pitches directly affects pitch representation. That means, if we select a small value of k, the pitch encoder cannot learn global and complete pitch manifolds, and by contraries, if we set it as a larger value, there will lead to the problems of training consumption and hard convergence. Fortunately, most out-of-tune singings synthesized deviate from a few semitones, and the neighboring note pitches in one phrase are rarely across one octave. In view of above observation, we set k to be 1, selecting two nearest neighbors.

In the training stage, mini batch size of 32 and Adam optimizer with $\beta_1 = 0.9$, $\beta_2 = 0.98$, $\epsilon = 10^{-6}$ are adopted for optimizing all acoustic models. Parameters related to their learning rate are selected as follows: initial learning rate of 10^{-3} , end learning rate of 10^{15} , decay steps of 10^{5} , warmup proportion of 10^{-2} and weight decay of 10^{-3} . In the training of Multi-band MelGAN, hyper-parameters in network and optimizer are configured following [23] except that the learning rate is initially set to be 0, and then reduced by half every 10k iterations.

In order to compare the effects of different systems, a generalized loss is defined as follows,

$$\mathcal{L}_{all} = \mathcal{L}_1^{mel} + \mathcal{L}_2^{len} + \lambda_1 \mathcal{L}_{pm} + \lambda_2 \mathcal{L}_{pc} \tag{6}$$

where λ_1 and λ_2 are adjustable weights for pitch metric loss and pitch classifier loss respectively. The last two items are unnecessary for the *Baseline* and the *Proposal*. The trade off parameters of (λ_1, λ_2) are manually tuned to the best performance on validation set for the *Pro-pm*, the *Pro-pc* and the *Pro-pm-pc* with (1,0), (0,0.5) and (1.1, 0.2) respectively. Specifically, having fixed the λ_1 with 1 firstly, we optimize λ_2 by enumerating array from 0.05 to 2. Alternately, fixing the λ_2 , the optimal λ_1 is found in the same way.

C. Evaluation

1) Objective Evaluation: Three kinds of objective criteria that include F0 root mean square error (RMSE), F0 correlation coefficients and duration accuracy with reference to [17] are conducted to evaluate different models. In order to fairly compare F0 of synthesized singing by each model, we set real duration to all models instead of predicted duration. As presented in Table I, the *Proposal* achieves better scores of F0 and duration than the Baseline. This may be because the independent encoder representing pitch has stronger ability than the shared encoder and the unnecessary pitch information increases the difficulty of predicting duration. The Propm significantly improves pitch accuracy over the Proposal, proving the effectiveness of applying pitch metric. To further explain the reason, we plot the pitch representations of all test utterances output from pitch encoder. As shown in Figure 2, circle dot denotes pitch representation corresponding to a phoneme and various colors represent different pitches in order of color depth. The representations extracted from the Proposal and the Pro-pm are displayed in the top and the bottom of the figure respectively. Apparently, the bottom representations have more compact clusters and fewer outliers

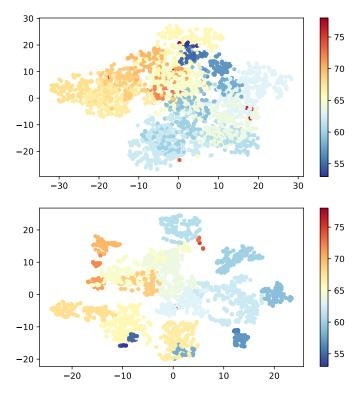


Fig. 2. Visualization of representations outputted from pitch encoders of the **Proposal** (top) and the **Pro-pm** (bottom) respectively using t-SNE.

than the top. Only weak superiority of the *Pro-pc* over the *Proposal* may due to the limited amount of training data and too many pitch categories. The *Pro-pm-pc* obtains the largest scores in all criteria against other models, demonstrating the more effective representation capability of the two proposed encoders.

 TABLE I

 Objective evaluation results of different models where Corr.

 Represents the correlation coefficients and Acc. denotes the Accuracy.

Model	F0 RMSE (Hz)	F0 Corr.	Duration Acc. (%)
Baseline	34.272	0.833	83.14
Proposal	32.342	0.853	84.32
Pro-pm	30.590	0.882	85.47
Pro-pc	31.691	0.871	85.23
Pro-pm-pc	29.604	0.893	85.71

2) Subjective Evaluation: To compare the subjective performances of the generated singing from different model and ground-truth recording, the Mean Opinion Score (MOS) is introduced to the auditory test. Randomly selected 25 music utterances from test set are synthesized by each model. Then,7 music professionals are asked to grade the MOS score from (bad) to 5 (excellent) after listening to each audio. The resulting scores are measured by averaging the MOS of all samples on different comparison models.

The comparison of the MOS differences between five models and the ground-truth recording is demonstrated in Figure 3. The *Baseline* obtains a lowest score, which is far from that of the recording suffering from limited corpus. The *Proposal* achieve higher score than the *Baseline*, once again proving the

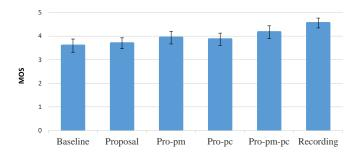


Fig. 3. Mean Opinion Score (MOS) test for all systems with 95% confidence intervals.

rationality of the modified architecture. The *Pro-pm* and the *Pro-pc* achieve similar scores beyond the *Proposal* achieved because of the more significant encoders adopted. The biggest gain is achieved by the *Pro-pm-pc* than the other four systems. In summary, above conclusion are consistent with that of the previous objective evaluation.

IV. CONCLUSIONS

In this paper, a novel singing voice synthesis system preserving pitch accuracy of generated audio is proposed. Two encoders are used to represent phoneme and pitch information respectively. Further, the phoneme encoder followed by an adversarially trained pitch classifier is employed to learn pitchindependent phoneme representation. The pitch encoder is constrained by a pitch metric loss, which explicitly embeds the distance between adjacent pitches to enforce pitch representation lying on correct pitch manifolds. Experimental results demonstrate that the proposed methods obtain higher quality and more accurate pitch of synthesized singing when limited training corpus is available. Moreover, the effectiveness of the pitch metric is verified by the analysis that the pitch representations produced by well-trained pitch encoder form good clusters through dimension reduction and visualization.

REFERENCES

- M. Nishimura, K. Hashimoto, K. Oura, Y. Nankaku, and K. Tokuda, "Singing voice synthesis based on deep neural networks." in *Interspeech*, 2016, pp. 2478–2482.
- [2] K. Nakamura, S. Takaki, K. Hashimoto, K. Oura, and K. Tokuda, "Fast and high-quality singing voice synthesis system based on convolutional neural networks," in *ICASSP 2020 - 2020 IEEE International Conference* on Acoustics, Speech and Signal Processing (ICASSP), 2020.
- [3] K. Saino, H. Zen, Y. Nankaku, A. Lee, and K. Tokuda, "An hmm-based singing voice synthesis system," in *Ninth International Conference on Spoken Language Processing*, 2006.
- [4] J. Lee, H. S. Choi, C. B. Jeon, J. Koo, and K. Lee, "Adversarially trained end-to-end korean singing voice synthesis system," *Interspeech* 2019, 2019.
- [5] M. Blaauw and J. Bonada, "Sequence-to-sequence singing synthesis using the feed-forward transformer," in *ICASSP 2020-2020 IEEE International Conference on Acoustics, Speech and Signal Processing* (*ICASSP*). IEEE, 2020, pp. 7229–7233.
- [6] P. Lu, J. Wu, J. Luan, X. Tan, and L. Zhou, "XiaoiceSing: A High-Quality and Integrated Singing Voice Synthesis System," in *Proc. Interspeech 2020*, 2020, pp. 1306–1310. [Online]. Available: http://dx.doi.org/10.21437/Interspeech.2020-1410
- [7] A. v. d. Oord, S. Dieleman, H. Zen, K. Simonyan, O. Vinyals, A. Graves, N. Kalchbrenner, A. Senior, and K. Kavukcuoglu, "Wavenet: A generative model for raw audio," *arXiv preprint arXiv:1609.03499*, 2016.

- [8] Y. Gu, X. Yin, Y. Rao, Y. Wan, B. Tang, Y. Zhang, J. Chen, Y. Wang, and Z. Ma, "Bytesing: A chinese singing voice synthesis system using duration allocated encoder-decoder acoustic models and wavernn vocoders," in 2021 12th International Symposium on Chinese Spoken Language Processing (ISCSLP), 2021, pp. 1–5.
- [9] R. Valle, J. Li, R. Prenger, and B. Catanzaro, "Mellotron: Multispeaker expressive voice synthesis by conditioning on rhythm, pitch and global style tokens," in *ICASSP 2020-2020 IEEE International Conference on Acoustics, Speech and Signal Processing (ICASSP).* IEEE, 2020, pp. 6189–6193.
- [10] M. Blaauw and J. Bonada, "A neural parametric singing synthesizer modeling timbre and expression from natural songs," *Applied Sciences*, vol. 7, no. 12, p. 1313, 2017.
- [11] K. Saino, M. Tachibana, and H. Kenmochi, "A singing style modeling system for singing voice synthesizers," in *Eleventh Annual Conference* of the International Speech Communication Association, 2010.
- [12] M. Morise, F. Yokomori, and K. Ozawa, "World: a vocoder-based high-quality speech synthesis system for real-time applications," *IEICE TRANSACTIONS on Information and Systems*, vol. 99, no. 7, pp. 1877– 1884, 2016.
- [13] Y.-H. Yi, Y. Ai, Z.-H. Ling, and L.-R. Dai, "Singing Voice Synthesis Using Deep Autoregressive Neural Networks for Acoustic Modeling," in *Proc. Interspeech 2019*, 2019, pp. 2593–2597. [Online]. Available: http://dx.doi.org/10.21437/Interspeech.2019-1563
- [14] R. Liu, X. Wen, C. Lu, and X. Chen, "Tone learning in low-resource bilingual tts," *Proc. Interspeech 2020*, pp. 2952–2956, 2020.
- [15] D. Xin, Y. Saito, S. Takamichi, T. Koriyama, and H. Saruwatari, "Crosslingual text-to-speech synthesis via domain adaptation and perceptual similarity regression in speaker space," *Proc. Interspeech 2020*, pp. 2947–2951, 2020.
- [16] J. Cong, S. Yang, L. Xie, G. Yu, and G. Wan, "Data Efficient Voice Cloning from Noisy Samples with Domain Adversarial Training," in *Proc. Interspeech 2020*, 2020, pp. 811–815. [Online]. Available: http://dx.doi.org/10.21437/Interspeech.2020-2530
- [17] H. Xue, S. Yang, Y. Lei, L. Xie, and X. Li, "Learn2sing: Target speaker singing voice synthesis by learning from a singing teacher," in 2021 IEEE Spoken Language Technology Workshop (SLT), 2021, pp. 522– 529.
- [18] J. Wu and J. Luan, "Adversarially Trained Multi-Singer Sequence-to-Sequence Singing Synthesizer," in *Proc. Interspeech 2020*, 2020, pp. 1296–1300. [Online]. Available: http://dx.doi.org/10.21437/Interspeech. 2020-1109
- [19] C. Deng, C. Yu, H. Lu, C. Weng, and D. Yu, "Pitchnet: Unsupervised singing voice conversion with pitch adversarial network," in *ICASSP* 2020 - 2020 IEEE International Conference on Acoustics, Speech and Signal Processing (ICASSP), 2020, pp. 7749–7753.
- [20] Y. Ren, Y. Ruan, X. Tan, T. Qin, S. Zhao, Z. Zhao, and T.-Y. Liu, "Fastspeech: Fast, robust and controllable text to speech," in *NeurIPS 2019*, November 2019. [Online]. Available: https://www.microsoft.com/en-us/research/publication/ fastspeech-fast-robust-and-controllable-text-to-speech/
- [21] Y. Ren, C. Hu, X. Tan, T. Qin, S. Zhao, Z. Zhao, and T.-Y. Liu, "Fastspeech 2: Fast and high-quality end-to-end text to speech," in *International Conference on Learning Representations*, 2021. [Online]. Available: https://openreview.net/forum?id=piLPYqxtWuA
- [22] Y. Ganin and V. Lempitsky, "Unsupervised domain adaptation by backpropagation," in *International conference on machine learning*. PMLR, 2015, pp. 1180–1189.
- [23] G. Yang, S. Yang, K. Liu, P. Fang, W. Chen, and L. Xie, "Multi-band melgan: Faster waveform generation for high-quality text-to-speech," in 2021 IEEE Spoken Language Technology Workshop (SLT), 2021, pp. 492–498.
- [24] J. L. Suárez, S. García, and F. Herrera, "A tutorial on distance metric learning: Mathematical foundations, algorithms, experimental analysis, prospects and challenges," *Neurocomputing*, 2020.
- [25] Y. S. Aurelio, G. M. de Almeida, C. L. de Castro, and A. P. Braga, "Learning from imbalanced data sets with weighted cross-entropy function," *Neural Processing Letters*, vol. 50, no. 2, pp. 1937–1949, 2019.
- [26] L. Zhang, C. Yu, H. Lu, C. Weng, C. Zhang, Y. Wu, X. Xie, Z. Li, and D. Yu, "DurIAN-SC: Duration Informed Attention Network Based Singing Voice Conversion System," in *Proc. Interspeech* 2020, 2020, pp. 1231–1235. [Online]. Available: http://dx.doi.org/10.21437/ Interspeech.2020-1789
- [27] M. Mcauliffe, M. Socolof, S. Mihuc, M. Wagner, and M. Sonderegger, "Montreal forced aligner: Trainable text-speech alignment using kaldi," in *Interspeech 2017*, 2017.