RESIDUAL RECOVERY ALGORITHM FOR MODULO SAMPLING

Eyar Azar, Satish Mulleti, and Yonina C. Eldar

Faculty of Math and Computer Science, Weizmann Institute of Science, Israel Emails: eyarazar@gmail.com, mulleti.satish@gmail.com, yonina.eldar@weizmann.ac.il

ABSTRACT

Two important attributes of analog to digital converters (ADCs) are its sampling rate and dynamic range. The sampling rate should be greater than or equal to the Nyquist rate for bandlimited signals with bounded energy. It is also desired that the signals' dynamic range should be within that of the ADC's: otherwise, the signal will be clipped. A modulo operator has been recently suggested prior to sampling to restrict the dynamic range. Due to the nonlinearity of the modulo operation, the samples are distorted. Existing recovery algorithms to recover the signal from its modulo samples operate at a high sampling rate and are not robust in the presence of noise. In this paper, we propose a robust algorithm to recover the signal from the modulo samples which operates at lower sampling rate compared to existing techniques. We also show that our method has lower error compared to existing approaches for a given sampling rate, noise level, and dynamic range of the ADC. Our results lead to less constrained hardware design to address dynamic range issues while operating at the lowest rate possible.

Index Terms— Modulo sampling, dynamic range, unlimited sampling.

1. INTRODUCTION

Analog to digital converters (ADCs) play a crucial role in digital signal processing. The cost and power consumption of ADCs increase with higher sampling rate. Hence, it is desirable to sample at the lowest possible rates [1–3]. Apart from sampling rate, another key attribute of an ADC is its dynamic range. Ideally, the dynamic range of an ADC should be larger than that of the input analog signal; otherwise, the signal is clipped which leads to loss of information.

One approach to address dynamic range issues is to use a modulo operation prior to sampling where the input signal is folded back when it crosses the dynamic range of the ADC. Hardware realizations of such high-dynamic range ADCs, also known as *self-reset* ADCs, are discussed in the context of imaging in [4–7]. Along with the samples of the modulo signal, these architectures also store side information such as the amount of folding for each sample, or, the sign of the folding. Measuring the side information leads to complex circuitry at the sampler but enables computationally simple recovery of the signal from the folded samples.

Bhandari et al. considered an alternative approach, called *un-limited sampling*, where no side information is measured and only folded or modulo samples are used for recovery [8,9]. The authors

proposed an algorithm to determine the true or unfolded samples from the modulo ones by applying an extension of Itoh's unwrapping algorithm [10]. Perfect recovery of bandlimited inputs is guaranteed provided that the sampling rate is greater than or equal to $(2\pi e)$ times the Nyquist rate where *e* is the Euler's constant [8, 9]. The recovery algorithm requires very high sampling rate and is sensitive to noise due to the use of higher-order differences.

Romanov and Ordentlich [11] improved upon these results and proposed an algorithm that requires a sampling rate slightly above the Nyquist rate. The authors leverage the fact that there exists a time instant beyond which the signal lies within the dynamic range of the ADC. From these unfolded samples, the folded samples are predicted by using the correlation among the samples of bandlimited inputs. However, simulation results of the algorithm are not presented, especially, in the presence of noise. GAN and Liu [12] considered a multichannel extension of modulo sampling. In the absence of noise, the authors showed that two channels, each of them operating at the Nyquist rate, are sufficient to undo the modulo operation provided that the dynamic ranges of the two ADCs are coprime. Reconstruction is based on the application of the Chinese remainder theorem. In the presence of noise, more than two channels are considered and a lattice-based optimization method is used for recovery. Modulo sampling has been extended to different problems and signal models such as periodic bandlimited signals [13], wavelets [14], mixture of sinusoids [15], finite-rate-of-innovation signals [16], multidimensional signals [17], sparse vector recovery [18, 19], direction of arrival estimation [20], computed tomography [21], and graph signals [22].

In this paper, we consider recovering unfolded samples of a bandlimited input from modulo samples and propose a sampling efficient and robust algorithm. Our method relies on the fact that the residual signal, that is, the difference between the true signal and the output of the nonlinear operator, is time-limited for bandlimited signals. Hence, the discrete-time Fourier transform (DTFT) of the residual signal is a trigonometric polynomial. Furthermore, while the true signal is bandlimited the folded signal has spectral content beyond the bandwidth. Therefore by slightly oversampling, that is, by sampling slightly above the Nyquist rate at the output of the nonlinear operator, we can recover the partial DTFT of the residual signal over a frequency interval from the modulo samples. Using this partial DTFT, we determine the residual sequence by fitting the trigonometric polynomial. We pose the estimation of the residual signal from the partial DTFT as a constrained optimization problem and use a projected gradient decent (PGD) method to solve it. We compare our algorithm with those in [9] and [11] and show that the proposed method can reconstruct the signal at a lower sampling rate for a given noise level and dynamic range of the ADC.

The rest of the paper is organized as follows. In Section 2, we formulate the problem. In Section 3 we present the proposed algorithm. Simulation results are provided in Section 4 followed by

This work has received funding from the Benoziyo Endowment Fund for the Advancement of Science, Estate of Olga Klein — Astrachanthe; European Union's Horizon 2020 research and innovation program under grant No. 646804-ERC-COG-BNYQ; and the Israel Science Foundation under grant no. 0100101.

$$f(t) \longrightarrow M_{\lambda}(\cdot) \xrightarrow{f_{\lambda}(t)} f_{\lambda}(nT_{s})$$

Fig. 1. Modulo sampling: The bandlimited signal f(t) is processed through a modulo operator \mathcal{M}_{λ} and then sampled by an ADC with sampling interval T_s .

conclusions.

We use the following notations throughout the paper. Uniform samples of f(t) are denoted by $f(nT_s)$ where $T_s > 0$ is the sampling interval and $n \in \mathbb{Z}$. The corresponding sampling rate is the $\omega_s = \frac{2\pi}{T_s}$ rads/sec. For a sequence $f(nT_s)$ its corresponding boldfaced symbol **f** denotes its vector form where the *n*-th entry is given by $\mathbf{f}[n] = f(nT_s)$. Operator \mathcal{F} denotes the DTFT:

$$\mathcal{F}\mathbf{f} = F(e^{\mathbf{j}\omega T_s}) = \sum_{n\in\mathbb{Z}} f(nT_s) e^{-\mathbf{j}\omega nT_s} \tag{1}$$

For any interval $\rho \subset (-\omega_s/2, \omega_s/2)$, $\mathcal{F}_{\rho}\mathbf{f}$ denotes a partial DTFT $F(e^{j\omega T_s})$ evaluated over $\omega \in \rho$, and \mathcal{F}_{ρ}^* denotes the adjoint operator of \mathcal{F}_{ρ} . Specifically, we have

$$\mathcal{F}_{\rho}^{*}\mathcal{F}\mathbf{f}[n] = \frac{T_{s}}{2\pi} \int_{\rho} F(e^{j\omega T_{s}}) e^{j\omega n T_{s}} \mathrm{d}\omega, \quad n \in \mathbb{Z}.$$
 (2)

For any $N \in \mathbb{N}$, the set S_N denotes sequences that have support over $\{-N, \dots, N\}$, and P_{S_N} denotes the orthogonal projection onto the set S_N . Specifically, when P_{S_N} operates on a sequence, it sets all the samples beyond $\{-N, \dots, N\}$ to zero. The symbol B_{ω_m} denotes the space of analog signals that are bandlimited to the frequency interval $(-\omega_m, \omega_m)$. The Nyquist sampling rate for signals in B_{ω_m} is given by $2\omega_m$. For any sampling interval T_s , we define the oversampling factor (OF) as $\frac{\omega_s}{2\omega_m}$. For any $a \in \mathbb{R}$ and $\lambda \in \mathbb{R}^+$, the modulo operation $\mathcal{M}_{\lambda}(\cdot)$ is given as

$$\mathcal{M}_{\lambda}(a) = (a + \lambda) \mod 2\lambda - \lambda.$$
 (3)

2. PROBLEM STATEMENT

Consider a BL signal $f(t) \in L^2(\mathbb{R}) \cap B_{\omega_m}$ which is sampled using an ADC with a dynamic range $[-\lambda, \lambda]$. We assume that $||f(t)||_{\infty} > \lambda$ and hence direct sampling results in clipping. To avoid clipping, we first process f(t) through a modulo operator $\mathcal{M}_{\lambda}(\cdot)$ that limits the dynamic range. The output $f_{\lambda}(t) = \mathcal{M}_{\lambda}(f(t))$ is then sampled as shown in Fig. 1. The sampling rate has to be greater than the Nyquist rate for uniquely identifying f(t) from $f_{\lambda}(nT_s)$ [9].

Existing algorithms to reconstruct f(t) from modulo samples $f_{\lambda}(nT_s)$ either operate at very high sampling rates or result in large error in the presence of noisy samples. Our objective is to devise a robust algorithm that reconstructs f(t) from its modulo samples $f_{\lambda}(nT_s)$ with lower reconstruction error in the presence of noise. In addition, the algorithm should operate close to the Nyquist rate of f(t). Note that if one recovers the *unfolded* or *true* samples $f(nT_s)$ from $f_{\lambda}(nT_s)$ then f(t) can be uniquely reconstructed from $f(nT_s)$ provided the sampling rate is greater than or equal to the Nyquist rate.

The modulo samples can be written as a linear combination of

the true samples and a residual signal:

$$f_{\lambda}(nT_s) = f(nT_s) + z(nT_s), \tag{4}$$

where the residual sequence has values that are integer multiples of 2λ . Given $f_{\lambda}(nT_s)$, if one can first estimate $z(nT_s)$, then $f(nT_s)$ can be determined. To this end we use the following two properties of finite energy BL signals.

- Time-domain separation [11]: From the Riemann-Lebesgue Lemma it can be shown that $\lim_{|t|\to\infty} f(t) = 0$. This implies that for any $\lambda > 0$ there exists an integer N_{λ} such that $|f(nT_s)| < \lambda, \forall |n| > N_{\lambda}$. Hence, for $|n| > N_{\lambda}$, we have $f_{\lambda}(nT_s) = f(nT_s)$ and $z(nT_s) = 0$. Thus the modulo samples are equal to the true samples over a set of indices and it can be used to distinguish the residual from the modulo samples in time.
- Fourier-domain separation: Since the signal is sampled above the Nyquist rate to allow perfect recovery, we have that

$$F(e^{j\omega T_s}) = 0, \quad \text{for} \quad \omega_m < |\omega| < \omega_s/2.$$
 (5)

By using the linearity of DTFT, from (4) we have that

$$F_{\lambda}(e^{j\omega T_s}) = Z(e^{j\omega T_s}), \quad \text{for} \quad \omega_m < |\omega| < \omega_s/2.$$
(6)

This implies that one can differentiate the DTFT of the true samples and that of the residual by sampling above the Nyquist rate and looking beyond the bandwidth.

In rest of the discussion, we assume that N_{λ} is known. From the time-domain separation, we infer that the residual signal has finite support on the integer set $\mathcal{N}_{\lambda} = \{-N_{\lambda}, \dots, N_{\lambda}\}$. Combining the time-domain and the frequency-domain separations we arrive at the following relation:

$$F_{\lambda}(e^{j\omega T_s}) = \sum_{n=-N_{\lambda}}^{N_{\lambda}} z(nT_s)e^{-jnT_s\omega},$$
(7)

for $\omega_m < |\omega| < \omega_s/2$. Due to its finite support, the DTFT of $z(nT_s)$ is a trigonometric polynomial and it is given over an interval. From (7) one can determine $z(nT_s)$ by sampling $F_{\lambda}(e^{j\omega T_s})$ at $2N_{\lambda} + 1$ points over the interval $\rho = (-\omega_s/2, -\omega_m) \cup (\omega_m, \omega_s/2)$ and inverting the resulting set of linear equations. Using (4), the true samples may then be recovery. However, in practice this approach is computationally infeasible for large N_{λ} . Even for small N_{λ} this inversion may not be stable in the presence of noise.

In [11], the authors exploit the time-domain separation property together with the fact that the samples $f(nT_s)$ are correlated when sampled above the Nyquist rate. Then the samples beyond the dynamic range of the ADC, $\{f(nT_s)\}_{n=-N_\lambda}^{N_\lambda}$, are estimated from the remaining samples. In the presence of noise, we show that this approach results in a large error for small λ . In [9], the authors recover $f(nT_s)$ by using the fact that for very high oversampling factors, higher-order differences of $f_\lambda(nT_s)$ and $f(nT_s)$ are equal in the absence of noise. This approach requires a large amount of oversampling and is not stable in the presence of noise due to the use of high-order differences.

In our approach, we combine both properties of separation in time and frequency to determine the residual sequence. Specifically, we propose a stable, lowrate, and computationally feasible algorithm to estimate $z(nT_s)$ from $F_{\lambda}(e^{j\omega T_s})$, relying on (7).

3. A ROBUST AND LOWRATE RECOVERY ALGORITHM

To estimate $z(nT_s)$ from $F_{\lambda}(e^{j\omega T_s})$ we consider an optimization framework. By using the operator and vector notations we rewrite (6) as

$$\mathcal{F}_{\rho}\mathbf{f}_{\lambda} = \mathcal{F}_{\rho}\mathbf{z},\tag{8}$$

where $\rho = (-\omega_s/2, -\omega_m) \cup (\omega_m, \omega_s/2)$. Since $z(nT_s)$ is timelimited to \mathcal{N}_{λ} , we have that

$$\mathbf{z} \in \mathcal{S}_{N_{\lambda}}.\tag{9}$$

Given the data-fitting term in (8) and support constraint, recovery of z can be written as the following optimization problem:

$$\min_{\mathbf{z}} \quad \mathbf{C}(\mathbf{z}) = \frac{1}{2} \| \mathcal{F}_{\rho} \mathbf{f}_{\lambda} - \mathcal{F}_{\rho} \mathbf{z} \|^{2} \quad \text{s.t.} \quad \mathbf{z} \in \mathcal{S}_{N_{\lambda}}.$$
(10)

Problem (10) can be solved using a PGD method where at each iteration the solution iterates towards the negative gradient of the cost $C(\mathbf{z})$ and is then projected onto the set $S_{N_{\lambda}}$. In summary, starting from an initial point $\mathbf{z}^{0} \in S_{N_{\lambda}}$, the steps at the *k*-th iteration are

$$\mathbf{y}^{k} = \mathbf{z}^{k-1} - \gamma_{k} \nabla \mathbf{C}(\mathbf{z}^{k-1})$$
$$\mathbf{z}^{k} = P_{\mathcal{S}_{N_{\lambda}}}(\mathbf{y}^{k}), \tag{11}$$

where $\gamma_k > 0$ is a suitable step-size, $\nabla C(\mathbf{z}) = \mathcal{F}_{\rho}^* \mathcal{F}_{\rho}(\mathbf{z} - \mathbf{f}_{\lambda})$ is the gradient of $C(\mathbf{z})$ and $P_{S_{N_{\lambda}}}(\mathbf{y})$ is the orthogonal projection onto $\mathcal{S}_{N_{\lambda}}$. The operator $\mathcal{F}_{\rho}^* \mathcal{F}_{\rho}$ is a highpass operation. The sequence $\mathcal{F}_{\rho}^* \mathcal{F}_{\rho}(\mathbf{z} - \mathbf{f}_{\lambda})$ can be computed by convolving the sequence $(\mathbf{z} - \mathbf{f}_{\lambda})$ with an ideal highpass filter with spectral support over ρ . In addition to the support constraint, we know that every element of \mathbf{z} is in \in $2\lambda\mathbb{Z}$ [8]. To improve the estimation accuracy, we use this property to round the solution of the optimization problem to a nearest integer multiple of 2λ .

While the rounding operation followed by PGD gives a good recovery of z from the modulo samples for small N_{λ} , for large N_{λ} the estimation tends to be more accurate at the edges of the support. Using this observation, we propose a sequential approach to improve the accuracy of estimation of the remaining samples, as detailed next. Starting from a given N_{λ} , let the projection gradient descent algorithm estimate of z be \hat{z} . The estimate has support over \mathcal{N}_{λ} and its values are integer multiples of 2λ . In the absence of noise,

$$\mathbf{z}[n] = \hat{\mathbf{z}}[n], \quad n = \pm N_{\lambda}. \tag{12}$$

To estimate the remaining samples of \mathbf{z} accurately, we define another sequence as

$$\hat{\mathbf{f}}_{\lambda} = \mathbf{f}_{\lambda} - \hat{\mathbf{z}}.\tag{13}$$

Combining (4) and (13) we have

$$\hat{\mathbf{f}}_{\lambda} = \mathbf{f} + (\mathbf{z} - \hat{\mathbf{z}}).$$
 (14)

From (12) and (14) we have that $\hat{\mathbf{f}}[n] = \mathbf{f}[n]$, $|n| > N_{\lambda} - 1$. As a result, the new residual sequence $(\mathbf{z} - \hat{\mathbf{z}})$ has support over $\{-(N_{\lambda}-1), \cdots, (N_{\lambda}-1)\}$, that is, $(\mathbf{z}-\hat{\mathbf{z}}) \in S_{N_{\lambda}-1}$ and $(\mathbf{z}-\hat{\mathbf{z}}) \in 2\lambda \mathbb{Z}$. Hence, $\hat{\mathbf{f}}_{\lambda}$ has a similar decomposition as in (4) except for the fact that its values need not be in the range $[-\lambda, \lambda]$. Despite that, we can redefine the optimization problem as in (10) to estimate $(\mathbf{z} - \hat{\mathbf{z}})$ Algorithm 1 $B^2 R^2$ for recovery of BL signals from modulo samples

1: Input $f_{\lambda}(nT_s)$ or \mathbf{f}_{λ} , λ , ρ and N_{λ} 2: Intialize: $\mathbf{\hat{f}}_{\lambda} = \mathbf{f}_{\lambda}$, $\mathbf{z}^0 \in S_{N_{\lambda}}$

3: while $N_{\lambda} > 0$ do

4: for k = 1, k++, Until stopping criteria do

5: Choose step size
$$\gamma_k$$
 by backtracking line search

6:
$$\mathbf{y}^{k} = \mathbf{z}^{k-1} - \gamma_{k} \mathcal{F}^{*}{}_{\rho} \mathcal{F}_{\rho}(\mathbf{z}^{k-1} - \hat{\mathbf{f}}_{\lambda})$$

7: $\mathbf{z}^{k} = P_{S_{N_{\lambda}}}(\mathbf{y}^{k})$
8: end for
9: $\hat{\mathbf{z}} = \mathbf{z}^{k}$, \triangleright Estimation after applying PGD algorithm
10: $\hat{\mathbf{z}} \leftarrow \left\lceil \frac{|\hat{\mathbf{z}}/\lambda|}{2} \right\rceil$ \triangleright rounding to $2\lambda\mathbb{Z}$,
11: $\hat{\mathbf{f}}_{\lambda} \leftarrow \hat{\mathbf{f}}_{\lambda} - \hat{\mathbf{z}}$

12: $N_{\lambda} \leftarrow N_{\lambda} - 1$ 13: $\mathbf{z}^0 = P_{S_{N_{\lambda}}}(\hat{\mathbf{z}})$

Output: $\mathbf{f} = \mathbf{f}_{\lambda}$

from $\hat{\mathbf{f}}_{\lambda}$ and use the PGD iterations as in (11) to solve it. The residue $(\mathbf{z} - \hat{\mathbf{z}})$ is correctly estimated for $n = \pm (N_{\lambda} - 1)$, from which \mathbf{f} can be determined at those locations. The process is repeated until all the samples are estimated. Since our algorithm uses the information of the residual beyond the bandwidth of the signal we denote it as *beyond bandwidth residual reconstruction* (B^2R^2) algorithm and summarize it in Algorithm 1.

For initialization, one can set \mathbf{z}^0 as $P_{\mathcal{S}_{N_{\lambda}}} \{ \mathcal{F}_{\rho}^* \mathcal{F}_{\rho} \mathbf{f}_{\lambda} \}$. This is inverse-partial DTFT of $\mathcal{F}_{\rho} \mathbf{z}$ and we found that it serves as a good initial point.

4. SIMULATIONS RESULTS

In this section we present numerical results of different methods for recovery of a real bandlimited signal from its modulo samples. We consider noisy samples and assess the performance as a function of OF and λ . Specifically, we compare the B^2R^2 algorithm with the *higher-order differences* approach [8,9] and *Chebyshev polynomial filter* method [11]. We consider an additive noise model

$$f_{\lambda}(nT_s) = f_{\lambda}(nT_s) + v(nT_s) = \mathcal{M}_{\lambda}f(nT_s) + v(nT_s),$$

where $v(nT_s)$ denotes noise. Throughout the experiments we normalize the bandlimited signals to have maximum amplitude of one. In the simulations SNR is computed as

$$SNR = 10 \log \left(\frac{\frac{1}{N} ||f_{\lambda}(nT_s)||^2}{\sigma_v^2} \right).$$

where N is the length of $\tilde{f}_{\lambda}(nT_s)$ and σ_v^2 is the variance of $v(nT_s)$. To compare the reconstruction accuracy of different algorithms we consider the normalized mean-squared error (MSE) as

$$MSE = \frac{||f(nT_s) - \hat{f}(nTs)||^2}{||f(nT_s)||^2},$$
(15)

where $\hat{f}(nT_s)$ denotes the estimate of $f(nT_s)$. For each noise level, we consider 250 independent noise realizations and average the MSE over them. In these experiments, we assume that the noise samples $v(nT_s)$ are independent and identically distributed Gaussian random variables with zero mean. The variance is set to achieve a desired SNR.

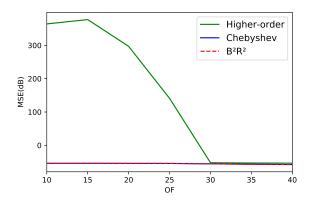


Fig. 2. Comparison of algorithms in terms of MSE in recovering a bandlimited signal from modulo samples with $\lambda = 0.025$, and SNR = 25 dB; The higher-order difference approach has error of -60 dB for OF ≥ 30 whereas the remaining methods are able to achieve -60 dB error for OF = 10.

In the first experiment, we compare the methods for different OFs with $\lambda = 0.025$ and SNR of 25 dB. The MSEs for the three methods are shown in Fig. 2. We observe that the *higher-order difference* approach is able to reconstruct signals up to an error of -60 dB for OF ≥ 30 whereas the rest of the two approaches achieve -60 dB error for OF = 10. In the presence of noise, in order to ensure that the higher-order difference of the samples of the BL signal are bounded by 2λ , a large amount of OF is required for small values λ , whereas both B^2R^2 and Chebyshev approaches are independent of higher-order differences and require lower oversampling.

Given that the *higher-order differences* method requires large OF for small λ or low SNR, next, we compare the proposed $B^2 R^2$ with the Chebyshev method. Fig. 3 shows the MSE as function of SNR of the $B^2 R^2$ and Chebyshev algorithms for $\lambda = 0.05, 0.2$ and OF = 4, 6, 8. We note that as the SNR and OF increase, the MSEs of the algorithms decrease. In addition, we notice that when λ decreases from 0.2 to 0.05, there are more foldings of the samples and it is not easy to reconstruct the signals. The proposed algorithm incurs lower error for a given OF and SNR, especially for a small value of λ . To illustrate this further, in Fig. 4 we show an examples of recovery of both methods for $\lambda = 0.05, 0.2$ for SNR = 15 dB and OF = 6. We note that while both methods are able to recover the signal accurately for $\lambda = 0.2$, the Chebyshev method fails to converge for $\lambda = 0.05$.

5. CONCLUSION

A low dynamic range of an ADC limits its application to bounded signals. A modulo operation is used to address the dynamic range issue, but induces nonlinearity in the samples. Existing algorithms to recover the signal from modulo samples either operate at high sampling rates or fail to converge for low SNR and low dynamic range. We propose an algorithm to address these issue, that is based on the fact that the residual sequence, difference between the true samples and the modulo samples, is time-limited and has spectra beyond that of the true signal. We show that our approach results in the lowest error for a given sampling rate, dynamic range, and SNR compared among existing approaches.

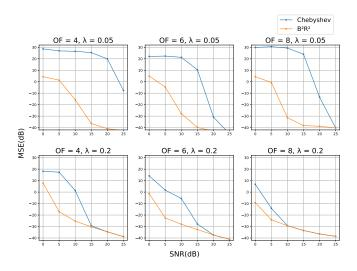


Fig. 3. Comparison of $B^2 R^2$ and Chebyshev algorithms in terms of MSE in recovering a bandlimited signal from modulo samples with OF = 4, 6, 8, and $\lambda = 0.05, 0.2$.

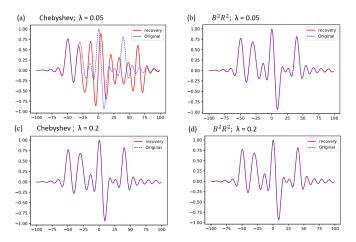


Fig. 4. Comparison of $B^2 R^2$ and Chebyshev algorithms in terms of MSE in recovering a bandlimited signal from modulo samples with OF = 6, $\lambda = 0.05$, 0.2, and SNR = 15 dB.

6. REFERENCES

- Y. C. Eldar, Sampling Theory: Beyond Bandlimited Systems. Cambridge University Press, 2015.
- [2] M. Mishali and Y. C. Eldar, "Sub-Nyquist sampling," *IEEE Signal Process. Mag.*, vol. 28, no. 6, pp. 98–124, 2011.
- [3] Y. C. Eldar and T. Michaeli, "Beyond bandlimited sampling," *IEEE Signal Process. Mag.*, vol. 26, no. 3, pp. 48–68, 2009.
- [4] D. Park, J. Rhee, and Y. Joo, "A wide dynamic-range CMOS image sensor using self-reset technique," *IEEE Electron Device Lett.*, vol. 28, no. 10, pp. 890–892, 2007.
- [5] K. Sasagawa, T. Yamaguchi, M. Haruta, Y. Sunaga, H. Takehara, H. Takehara, T. Noda, T. Tokuda, and J. Ohta, "An implantable CMOS image sensor with self-reset pixels for func-

tional brain imaging," *IEEE Trans. Electron Devices*, vol. 63, no. 1, pp. 215–222, 2016.

- [6] J. Yuan, H. Y. Chan, S. W. Fung, and B. Liu, "An activitytriggered 95.3 db DR -75.6 db THD CMOS imaging sensor with digital calibration," *IEEE J. Solid-State Circuits*, vol. 44, no. 10, pp. 2834–2843, 2009.
- [7] A. Krishna, S. Rudresh, V. Shaw, H. R. Sabbella, C. S. Seelamantula, and C. S. Thakur, "Unlimited dynamic range analogto-digital conversion," *arXiv preprint:1911.09371*, 2019.
- [8] A. Bhandari, F. Krahmer, and R. Raskar, "On unlimited sampling," in *Proc. Intl. Conf. Sampling theory and Appl.* (*SampTA*), July 2017, pp. 31–35.
- [9] A. Bhandari, F. Krahmer, and R. Raskar, "On unlimited sampling and reconstruction," *IEEE Trans. Signal Process.*, vol. 69, pp. 3827–3839, 2020.
- [10] K. Itoh, "Analysis of the phase unwrapping algorithm," *Appl. Opt.*, vol. 21, no. 14, pp. 2470–2470, Jul 1982.
- [11] E. Romanov and O. Ordentlich, "Above the Nyquist rate, modulo folding does not hurt," *IEEE Signal Process. Lett.*, vol. 26, no. 8, pp. 1167–1171, 2019.
- [12] L. GAN and H. Liu, "High dynamic range sensing using multichannel modulo samplers," in *Proc. Sensor Array and Multichannel Signal Process. Workshop (SAM)*, 2020, pp. 1–5.
- [13] A. Bhandari, F. Krahmer, and T. Poskitt, "Unlimited sampling from theory to practice: Fourier-Prony recovery and prototype ADC," arXiv preprint arXiv:2105.05818, 2021.
- [14] S. Rudresh, A. Adiga, B. A. Shenoy, and C. S. Seelamantula, "Wavelet-based reconstruction for unlimited sampling," in *Proc. IEEE Intl. Conf. Acoust., Speech and Signal Process.* (ICASSP), 2018, pp. 4584–4588.
- [15] A. Bhandari, F. Krahmer, and R. Raskar, "Unlimited sampling of sparse sinusoidal mixtures," in *Proc. Int. Symp. Info. Theory* (*ISIT*), 2018, pp. 336–340.
- [16] A. Bhandari, F. Krahmer, and R. Raskar, "Unlimited sampling of sparse signals," in *Proc. Intl. Conf. Acoust., Speech and Signal Process. (ICASSP)*, 2018, pp. 4569–4573.
- [17] V. Bouis, F. Krahmer, and A. Bhandari, "Multidimensional unlimited sampling: A geometrical perspective," in *Proc. European Signal Process. Conf. (EUSIPCO)*, 2021, pp. 2314–2318.
- [18] O. Musa, P. Jung, and N. Goertz, "Generalized approximate message passing for unlimited sampling of sparse signals," in *Proc. IEEE Global Conf. Signal and Info. Process. (Global-SIP)*, 2018, pp. 336–340.
- [19] D. Prasanna, C. Sriram, and C. R. Murthy, "On the identifiability of sparse vectors from modulo compressed sensing measurements," *IEEE Signal Process. Lett.*, vol. 28, pp. 131–134, 2021.
- [20] S. Fernández-Menduiña, F. Krahmer, G. Leus, and A. Bhandari, "DoA estimation via unlimited sensing," in *Proc. European Signal Process. Conf. (EUSIPCO)*, 2021, pp. 1866–1870.
- [21] A. Bhandari, M. Beckmann, and F. Krahmer, "The modulo Radon transform and its inversion," in *Proc. European Signal Process. Conf. (EUSIPCO)*, 2021, pp. 770–774.
- [22] F. Ji, P. Pratibha, and W. P. Tay, "On folded graph signals," in *Proc. Global Conf. Signal Info. Process. (GlobalSIP)*, 2019, pp. 1–5.