Efficient and High-quality Prehensile Rearrangement in Cluttered and Confined Spaces

Rui Wang, Yinglong Miao, Kostas E. Bekris

Abstract-Prehensile object rearrangement in cluttered and confined spaces has broad applications but is also challenging. For instance, rearranging products in a grocery shelf means that the robot cannot directly access all objects and has limited free space. This is harder than tabletop rearrangement where objects are easily accessible with top-down grasps, which simplifies robot-object interactions. This work focuses on problems where such interactions are critical for completing tasks. It proposes a new efficient and complete solver under general constraints for monotone instances, which can be solved by moving each object at most once. The monotone solver reasons about robot-object constraints and uses them to effectively prune the search space. The new monotone solver is integrated with a global planner to solve non-monotone instances with high-quality solutions fast. Furthermore, this work contributes an effective pre-processing tool to significantly speed up online motion planning queries for rearrangement in confined spaces. Experiments further demonstrate that the proposed monotone solver, equipped with the pre-processing tool, results in 57.3% faster computation and 3 times higher success rate than state-of-the-art methods. Similarly, the resulting global planner is computationally more efficient and has a higher success rate, while producing highquality solutions for non-monotone instances (i.e., only 1.3 additional actions are needed on average). Videos of demonstrating solutions on a real robotic system and codes can be found at https://github.com/Rui1223/uniform_object_rearrangement.

I. INTRODUCTION

Rearranging objects in confined spaces are often useful in logistic and domestic domains such as rearranging products in warehouse shelves and retrieving food from a packed refrigerator. At the same time, however, rearrangement in such confined spaces is more challenging than less confined setups, such as rearranging objects on a tabletop, which exhibit fewer constraints and allow for increased efficiency and providing desirable properties. In particular, tabletop settings allow the robot to reach the majority of objects at any point in time by using top-down grasps and then lift them above the other objects. This allows ignoring robot-object as well as object-object collisions during the rearrangement process. As a result, the only hard constraints arise from the potential overlap between the start and goal poses of objects.

Recent work [1] studied the tabletop rearrangement of uniformly-shaped cylinders, where object-object collisions cannot be ignored. It provided an efficient and complete monotone solver DFS_{DP} based on dynamic programming that outperformed backtracking (e.g., mRS [2]). In *monotone* instances, all objects can be moved at most once, while in



Fig. 1. (left) An example rearrangement problem in a confined space. (right) The problem is challenging even with a few objects as the swept volume of the arm's motion can easily lead to collisions.

non-monotone instances, some objects have to be moved first to an intermediate position, i.e., a *buffer*. The insight of DFS_{DP} is that instead of searching the space of all object permutations (O(n!)) to solve monotone instances, it is sufficient to search the space of object arrangements $(O(2^n))$.

The first insight of the current paper is that even in the reduced arrangement space, there is a lot of redundancy and some branches of the search tree will not lead to a solution as they violate constraints enforced in cluttered and confined spaces. If these branches can be detected beforehand, they can be pruned to increase efficiency. Consequently, it is possible to improve upon the efficiency of DFS_{DP} while maintaining its completeness (which relies on the completeness of the underlying motion planner).

In addition, the current work focuses on the harder setups (Fig. 1) where the arm must carefully maneuver to avoid both robot-object and object-object collisions. These constraints significantly increase computational cost due to more expensive collision checking. They also imply that the underlying motion planner can be at best probabilistically complete. This work aims to improve upon the efficiency of the motion planner, which significantly impacts overall performance since it is called multiple times by the rearrangement solvers.

This work also addresses non-monotone instances by integrating the monotone solver with a global planner, which is a probabilistically complete non-monotone solver [1] that explores the placement of objects in buffers. The setup here does not allow for buffers outside of the confined, cluttered workspaces, which is the hard case. In summary, this work focuses on rearranging uniformly-shaped cylindrical objects in confined, cluttered spaces and contributes:

1. A more efficient constraint informed monotone solver, which detects branches of the underlying search tree that can be pruned without loss of completeness, i.e., the method is complete, if the underlying motion planner is complete. The proposed monotone solver is 57.3% faster and provides 3 times higher success rate than two leading alternatives with

The authors are with the Department of Computer Science, Rutgers University, NJ, USA. Email: {rw485, ym420}@rutgers.edu and kb572@cs.rutgers.edu. The work is supported in part by an NSF HDR TRIPODS award 1934924.

similar completeness guarantees: mRS [2] and DFS_{DP} [1].

2. A high-quality non-monotone global planner, which uses the monotone solver as a local planner to effectively solve non-monotone instances. The proposed global planner with the proposed monotone solver integrated has a much higher success rate and efficiency than counterparts while maintaining an equal level of high quality, i.e., the solutions need only 1.3 buffers on average.

3. An effective pre-processing tool, which improves the efficiency of motion planning in cluttered rearrangement. Given a workspace discretization, the approach stores offline on a roadmap the sets of possible object target locations that result in a collision with the arm to avoid expensive online collision checking. The tool speeds up rearrangement solvers (proposed and compared) 49.1% on average.

II. RELATED WORK

Object rearrangement relates to Navigation or Manipulation Among Movable Obstacles (NAMO [3]–[6] and MAMO [2], [7] respectively), which are computationally hard [8]– [12] and more challenging in dynamic and uncertain environment [13]–[16]. It also relates to Task and Motion Planning (TAMP) where a hierarchy is proposed to combine a highlevel task planner and a low-level motion planner [17], [18]. This work generally follows such hierarchy but identifies task-specific constraints to effectively prune the action space so as to achieve improved efficiency and scalability.

Even for tabletop rearrangement, the problem is hard to solve optimally [19]. It is modeled as optimal matching over a directed graph for two arms [20], or Answer Set Programming (ASP) for cluttered surfaces [21], [22]. Minimizing buffer usage solves non-monotone problems more efficiently [23], [24]. Monte Carlo Tree Search (MCTS) [25]–[27] and deep learning [28], [29] have been applied on rearrangement. The above methods may not be always transferable to the harder, confined setup considered here.

A fundamental strategy to solve monotone problems in the general case, including confined setups, is backtracking search [2], which is complete but does not scale well. An alternative involves constructing a dependency graph [30], which describes the constraints between objects. If the graph has no cycles, the problem is monotone and topological sorting provides the solution. In principle, one has to consider all possible arm paths for picking and transferring an object to generate the true dependency graph, which can be computationally intractable. Minimum Constraint Removal (MCR) paths [31] have been used to construct an approximation of the dependency graph with few constraints in practice [32]. Once a monotone solver is available, it can be integrated into a global planner for solving more general, non-monotone problems [32], [33]. This work provides an alternative way to reason about constraints and aims for high quality solutions and improved efficiency, without losing completeness.

A closely related problem is object retrieval. A fast and complete algorithm has been proposed to determine obstacles to be relocated before retrieving a target [34], with an extension that studies where to relocate obstacles [35]. Often the objective is to minimize the number of actions until the target is accessible [36], [37]. Additional challenges include low visibility and observability due to object occlusions [38]–[41]. In the problem considered here, every object has a target location, which is a more constrained objective.

Prehensile actions require good knowledge of objects' 6D pose [42]. Non-prehensile actions have been explored as they can simultaneously move multiple objects [43]–[46], quickly declutter a scene and help minimize uncertainty [47] under a conformant probabilistic planning formulation [48], [49]. Though predicting the effect of pushing actions has been studied [50], [51], they are not as predictable as prehensile ones. In tasks where objects need to be safely placed (e.g., not dropping objects), prehensile actions are preferred.

III. PROBLEM FORMULATION

Consider a cubic workspace $\mathcal{W} \subset \mathbb{R}^3$ with *n* movable uniformly-sized cylinders $\mathcal{O} = \{o_1, \dots, o_n\}$, each of which can acquire a position $p \in \mathbb{R}^2$ by resting stably at the bottom surface of the workspace. An *arrangement* $\alpha \in \mathcal{A}$ is an assignment of \mathcal{O} to a set of object positions $\{p_1, \dots, p_n\}$, where \mathcal{A} is the arrangement space. $\alpha[o_i] = p_i$ indicates that object o_i is at position p_i given the arrangement α .

A robot arm \mathcal{M} is tasked to transfer one object at a time and can access \mathcal{W} from only one side of the cubic space. The arm acquires a *configuration* $q \in Q$ where Q is the C-space of the arm. The swept volume of the robot at q is denoted as V(q). If the arm is grasping an object, the swept volume includes the object's volume given the grasp. $q(\alpha[o_i])$ defines a configuration where the arm can grasp o_i at position $\alpha[o_i]$. A manipulation path $\pi_i: [0,1] \to \mathcal{Q}$ for an object o_i corresponds to a sequence of configurations that move object o_i from one position to another. Such a path is *valid* if no collision arises between $\bigcup_{t=0}^{1} V(\pi_i(t))$ with the boundary of \mathcal{W} (excluding the open side) and the static obstacles. A manipulation path π_i can be decomposed into a *transit path* where the arm is approaching o_i to be picked at $\alpha[o_i]$ and a *transfer path* where the arm is transferring o_i to a new position p'_i . This will result in a new arrangement α' where $\alpha'[o_i] = p'_i$ and $\forall j \in \{1, \cdots, n\}, j \neq i : \alpha'[o_i] = \alpha[o_i].$

Based on these notations, the problem is defined as: given an initial arrangement α_I and a final arrangement α_F of n objects \mathcal{O} , find a sequence of valid manipulation paths $\Pi = (\pi_0, \pi_1, \ldots,)$, which moves all objects from α_I to α_F . A problem is *monotone* if the sequence Π consists of at most one manipulation path for each object. Otherwise, the problem is *non-monotone* and at least one object needs to be moved to a *buffer* before being moved to its goal.

Assumptions: The objects are cylinders of uniform, known size. Since cylinders are symmetric and the height (z value) is known, the planar position $(x, y) \in \mathbb{R}^2$ of an object's center is sufficient to generate grasps for picking and placing the object by using an inverse kinematic (IK) solver. For motion planning and collision checking during the manipulation trajectory, however, the 6D poses of objects are used in order to define their swept volume in the 3D workspace.

IV. METHODOLOGY

The solution sequence Π can be obtained by concatenating multiple manipulation paths, the order of which is selected by a rearrangement task planner. Each manipulation path is the result of calling a motion planner. The task planner itself is hierarchical, where a monotone solver attempts first to connect monotonically α_I and α_F . If it fails, it returns a set of reachable arrangements from α_I as a partial solution to be used by the global planner. Then the global planner explores the selection of objects to be moved to buffers. Therefore, the solution quality is determined by all these three components: the global planner, the local monotone solver and the lowerlevel motion planner. This section covers all three aspects, starting with the monotone solver.

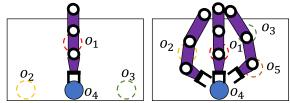


Fig. 2. Two examples of the robot arm moving object o_4 (blue shaded circle). For simplicity of illustration, only the goal positions of other objects are shown (dashed circles). (left) The goal position of o_1 makes it impossible to arrange o_4 after the placement of o_1 . (right) Similarly, the three arm configurations for grasping o_4 intersect with goal positions of $\{o_2\}, \{o_1\}$ and $\{o_3, o_5\}$, respectively.

A. Efficient and Complete Local Monotone Solver: Constraint Informed Rearrangement Search (CIRS)

Two methods which solve monotone problems are backtracking search, referred to here as mRS [2], with time complexity O(n!) and dynamic programming, referred to here as DFS_{DP} [1], with time complexity $O(2^n)$. They are complete if the underlying motion planner is also complete.

Fig. 2(a) shows an example where the goal of o_1 hinders the rearrangement of o_4 . A search process is demonstrated in Fig. 3(a). The red arrows indicate the inability of rearranging o_4 after o_1 , which is instantly detected upon arranging o_4 . However, such inability should be detected in an earlier stage when arranging o_1 to its goal while o_4 is at its current position, as all branches afterwards will result in failure. Therefore, the search should not consider moving o_1 at any arrangement states $\widetilde{\mathcal{A}} = \{\alpha \mid \alpha[o_4] = \alpha_C[o_4]\}$, where α_C represents the current arrangement state. Given this observation, if such invalid action can be detected at $\widetilde{\mathcal{A}}$, the search tree can be significantly pruned, as in Fig. 3(b).

A problem can be more involved as shown in Fig. 2(b) where each configuration for grasping o_4 intersects with the goals of a set of objects. Denote C_4^j as the colliding object set, where the goals of these objects hinder the grasping of o_4 for the *j*-th configuration. In this example, $C_4^1 = \{o_2\}, C_4^2 = \{o_1\}, C_4^3 = \{o_3, o_5\}$. The cross product of the colliding object sets $C_4^1 \times C_4^2 \times C_4^3$ results in two constraint sets $c^1 = \{o_1, o_2, o_3\}$ and $c^2 = \{o_1, o_2, o_5\}$, indicating that if objects in $\{o_1, o_2, o_3\}$ or $\{o_1, o_2, o_5\}$ are all moved to their goals before o_4 , the move of o_4 will fail.

Therefore, each constraint set can elicit a set of arrangements \widetilde{A} where moving certain object becomes invalid. Take

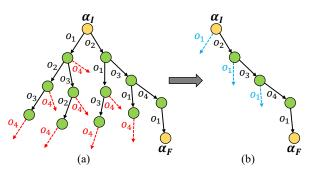


Fig. 3. (a) A search tree that considers the sequence of actions to connect α_I to α_F (yellow circles) for the problem in Fig. 2(a). Each node (green or yellow circles) represents an arrangement α and each edge (arrows) indicates the transition between nodes. Black arrows indicate successful transitions and red ones unsuccessful. The solution is found as: $o_2 \rightarrow o_3 \rightarrow o_4 \rightarrow o_1$. (b) A search tree after enforcing the constraint of not moving o_1 while o_4 is at the start. Cyan arrows indicate the pruned actions.

 $c^1 = \{o_1, o_2, o_3\}$ as an example, from which it is true that moving o_1 is invalid at any arrangement states

$$\mathcal{A} = \{ \alpha \mid \alpha[o_4] = \alpha_C[o_4], \alpha[o_2] = \alpha_F[o_2], \alpha[o_3] = \alpha_F[o_3] \}$$

Similar observations can be made on moving o_2 and o_3 .

It now becomes clear that it is beneficial to build a structure $\mathbb{A}_{invalid} : \mathcal{O} \to \widetilde{\mathcal{A}}$ to store all invalid actions of moving an object $o \in \mathcal{O}$ at an arrangement state $\alpha \in \widetilde{\mathcal{A}}$. $\mathbb{A}_{invalid}$ is then used to prune the search tree by disallowing invalid actions. The two examples are generalized as the Constrained Informed Rearrangement Search (CIRS) approach, which is the monotone solver and shown in Alg. 1 with two steps (1) detection of invalid actions upon arrangements before the search (line 1) and (2) a search process with informed constraints obtained from step 1 (line 2).

Algorithm 1: CIRS($\alpha_C, \alpha_F, \mathcal{O}, K$)	
1 $\mathbb{A}_{invalid} = \text{DETECTINVALIDITY}(\alpha_C, \alpha_F, \mathcal{O}, K)$	
2 return CIDFS _{DP} ($\emptyset, \alpha_C, \alpha_F, A_{invalid}$)	

Step 1 is described in Alg. 2, which constructs $\mathbb{A}_{invalid}$. For each object o_i (line 3), K grasping configurations $[q^1, \dots, q^K]$ are generated for moving o_i from α_C to α_F (line 4). Here q^k is short for $q^k(\alpha_C[o_i])$ or $q^k(\alpha_F[o_i])$ representing the k^{th} arm configuration either to pick o_i at α_C , or to place o_i at α_F . As mentioned in the example (Fig. 2(b)), the cross product of all colliding object sets $\{\mathcal{C}_i^1 \times \cdots \times \mathcal{C}_i^K\}$ gives all constraint sets (line 5), each of which (denoted as c^j) elicits a set of arrangements $\widetilde{\mathcal{A}}$ (line 6) to be added to $\mathbb{A}_{invalid}$ (line 7).

Alg	gorithm 2: DETECTINVALIDITY($\alpha_C, \alpha_F, \mathcal{O}, K$)
1 fo	$\mathbf{r} \ o_i \in \mathcal{O} \ \mathbf{do}$
2	$\mathbb{A}_{invalid}[o_i] = \emptyset$
3 fo	$\mathbf{r} \ o_i \in \mathcal{O} \ \mathbf{do}$
4	$[q^1, \cdots, q^K], [\mathcal{C}_i^1, \cdots, \mathcal{C}_i^K] =$
	GENERATEARMCONFIGURATIONS(α_C, α_F, K)
5	for $c^j \in \{\mathcal{C}_i^1 imes \cdots imes \mathcal{C}_i^K\}$ do
6	$\widetilde{\mathcal{A}} = \operatorname{ElicitArrangements}(c^{j})$
7	$\mathbb{A}_{invalid}. ext{ADD}(\widetilde{\mathcal{A}})$
s re	turn $\mathbb{A}_{invalid}$

Once $\mathbb{A}_{invalid}$ is constructed, step 2 is performed for searching the solution for the monotone problem $\alpha_C \rightarrow \alpha_F$,

which is shown in Alg. 3. CIDFS_{DP} is a search method recursively solving a subproblem: $\alpha_C \rightarrow \alpha_F$, which is built on top of the original DFS_{DP} [1]. It grows a search tree T in the arrangement space \mathcal{A} from α_C to α_F . Every time an object yet to move o is selected at α_C (line 1), Alg. 3 checks if α_C is one of the arrangements that invalidates the action of moving object o (line 2). If it does, Alg. 3 will not consider moving o at α_C and moves on to another object (line 2). Otherwise, moving o is valid. If the resulting α_{new} (line 3-4) after moving o has not been explored before (line 5), a motion planner is called to check the feasibility of moving o from $\alpha_C[o]$ to $\alpha_F[o]$ (line 6). If a feasible π is found (line 7), the search tree will expand to α_{new} (line 8). If the problem is not solved yet (line 9), a recursive process will be triggered to solve a subproblem $\alpha_{new} \rightarrow \alpha_F$ (line 10). If the problem is solved (line 11), the search tree T is returned, from which the path sequence Π can be obtained. Otherwise, a subtree is returned as a partial solution (line 12).

Algorithm 3: CIDFS _{DP} $(T, \alpha_C, \alpha_F, A_{invalid})$			
1 for $o \in \mathcal{O} \backslash \mathcal{O}(\alpha_C)$ do			
2 if $\alpha_C \in \mathbb{A}_{invalid}[o]$ then continue			
3 $\alpha_{new}[\mathcal{O}\setminus\{o\}] = \alpha_C[\mathcal{O}\setminus\{o\}]$			
$4 \alpha_{new}[o] = \alpha_F[o]$			
5 if $\alpha_{new} \notin T$ then			
6 $\pi \leftarrow \text{MOTIONPLANNING}(\alpha_C, \alpha_{new}, o)$			
7 if $\pi \neq \emptyset$ then			
8 $T[\alpha_{new}].parent \leftarrow \alpha_C$			
9 if $\alpha_{new} \neq \alpha_F$ then			
10 $T = \text{CIDFS}_{\text{DP}}(T, \alpha_{new}, \alpha_F, A_{invalid})$			
11 if $\alpha_F \in T$ then return T			
12 return T			

The key feature of the monotone solver is that it checks whether it is valid to move an object o at the current arrangement α_C (line 2). If it is not, Alg. 3 will not generate a new arrangement α_{new} . Therefore, no time will be wasted on growing a useless subtree rooted at such α_{new} , which gives significant speed-ups as shown in section V.

Proposition 1. *CIRS is complete for any monotone rearrangement problem given a generalized constraint checker and a complete motion planner.*

Proof. It suffices to show that if the problem has at least one solution, CIRS will return one. W.l.o.g, denote one of the solutions as $\Pi = (\pi_1, \ldots, \pi_n)$ corresponding to an object arrangement order $[o_1, \ldots, o_n]$. CIRS only prunes arrangement sequences that violate the constraints as shown in the generation of $A_{invalid}$ and in the constraint checker. Meanwhile, CIRS exhaustively searches for all possible objects at each step that have not been arranged yet. Given the completeness of the motion planner, the search tree includes the solution sequence $[o_1, \ldots, o_n]$ and feasible motion plans can be found to execute it.

B. Addressing Non-Monotone Challenges: (PERTS)

When a problem cannot be solved monotonically, the local monotone solver can return a partial solution, i.e., a subtree of arrangements attached to α_I . The proposed approach follows a systematic way of building a global tree out of these partial trees. It selects an existing arrangement that

is reachable from the root node α_I and performs an action where an object moves to a buffer. Such an action is referred to here as a *perturbation* and is a feature of the global planner. Alg. 4 describes how perturbations are used in the global task planner PERTS (short for perturbation) to extend beyond monotonically reachable arrangements, which are generated by CIRS.

Algorithm 4: $PERTS(CIRS)(\alpha_I, \alpha_F, \mathcal{O})$				
$T = \emptyset, \Pi = \emptyset$				
2 $T_{sub} = \text{CIRS}(\alpha_I, \alpha_F, \mathcal{O}, K)$				
3 $T = T + T_{sub}$				
4 while $\alpha_F \notin T$ and TIMEPERMITTED do				
5 $\alpha_C = \text{SelectNode}(T)$				
$\boldsymbol{\alpha}_{pert} = \text{PerturbNode}(\alpha_C)$				
7 if $\alpha_{pert} = \emptyset$ then continue				
8 $T_{sub} = \text{CIRS}(\alpha_{pert}, \alpha_F, \mathcal{O}, K)$				
9 $T = T + T_{sub}$				
10 if $\alpha_F \in T$ then				
11 $\Pi = \text{TRACEBACKPATH}(T, \alpha_F, \alpha_I)$				
12 return Π				

Given the task of rearranging objects \mathcal{O} from α_I to α_F , the local solver first tries to solve the problem with a monotonic connection (lines 1-3). If the problem is solved in a given time, the solution path sequence Π can be obtained by tracing back the path along the search tree T (line 10-11). Otherwise (line 4), a node α_C from the subtree reachable from the root α_I is randomly selected to perform a random perturbation (randomly select an object to be placed in a buffer randomly selected) (line 5-6). If such perturbation is not successful (line 7), line 5 and 6 will be repeated given time permitted. Otherwise, such perturbation results in perturbation node α_{pert} . The monotone solver then is called to solve the task of monotonically rearranging from α_{pert} to α_F (line 8-9). This process continues until either a solution is eventually found (line 10-11) or time exceeds a specified threshold (line 4). Fig. 4 illustrates the process. This search can also be executed in a bidirectional manner but here for simplicity, the unidirectional version is described and used.

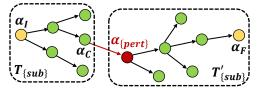


Fig. 4. The global search tree from PERTS. The monotone solver is used to connect α_I to α_F (yellow circles). If this fails, it can still provide a subtree T_{sub} out of α_I . Then, a node α_C on T_{sub} is selected to perform a perturbation (red arrow), i.e., an object is moved to a buffer. This leads to a node α_{pert} (red circle). Then, the monotone solver is called to connect α_{pert} to α_F . If the resulting subtree T'_{sub} connects with α_F , the non-monotone problem is solved with a single buffer.

The *perturbation level* of an arrangement α is defined as the total number of perturbations (i.e., buffers) it takes to reach α from α_I . Alg. 4 increments the perturbation level one at a time and grows a subtree T_{sub} rooted at α_{pert} , which consists of nodes with the same perturbation level as that of α_{pert} . In this way, PERTS promotes high-quality solutions in terms of low number of buffers used to fulfill the task.

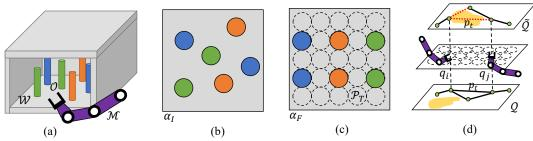


Fig. 5. (a) An example of a robot arm \mathcal{M} rearranging objects \mathcal{O} in the workspace \mathcal{W} . (b) The current positions of all 6 objects in the workspace. (c) The workspace is discretized offline given a dense set of candidate positions for the objects. In this task, goal positions are selected so as to rearranging objects to be aligned in two rows. (d) Offline collision checking is performed on each transition from one arm configuration to another based on all pre-defined object positions (middle layer). For instance, if the transition from q_i to q_j collides with an object position p_t , the edge connecting q_i and q_j will be labeled with p_t (top and bottom layer). Here the roadmap consists of two modes where the validity of each edge can vary (1) \mathcal{Q} : transiting to an object (bottom layer) (2) \mathcal{Q} : transferring an object (top layer). For instance, transition from q_i to q_j is valid (black solid line) in \mathcal{Q} (bottom layer) while it is not invalid (red dotted line) in $\tilde{\mathcal{Q}}$ (top layer) as the grasped object results in a collision (yellow regions)

C. Speeding Up Motion Planning: Labeled Roadmap

Efficiently computing whether transitions between arrangement nodes are feasible plays a critical role in solving the task efficiently. This relates to the computational efficiency of the underlying motion planner. A sampling-based planner similar to PRM^* is used to first generate a roadmap upon which any standard search algorithms, such as A^* , can be used to search. Due to sampling-based nature of the approach, the quality of the solution sometimes may suffer. Furthermore, the cost of online query resolution can be high due to the amount of collision checking required in confined and cluttered spaces.

The problem requires the swept volume of the arm's motion to be minimized inside the confined workspace to minimize the chances of colliding with the objects. This work generates a roadmap with a significant ratio of the arm configurations (50% in experiments) capable of grasping objects at different reachable positions inside the workspace. The remaining set of configurations are randomly sampled to provide coverage of the C-space. With this pre-processing, the pick and place configurations are more likely to connect to each other. They can also produce shorter solutions paths, which minimize the chances of intersecting objects.

This work also incorporates offline collision information on each roadmap edge, which corresponds to the transition between two sampled arm configurations. The purpose is to save computation from collision checking online. To achieve that, the workspace is discretized into a set of possible object positions \mathcal{P}_T . Then the objects' goal positions can be selected from the pre-processed set \mathcal{P}_T (Fig. 5(c)) but the start positions do not have to be aligned with the preprocessing (Fig. 5(b)). For instance, consider a practical scenario where a grocery store customer casually leaves an item they no longer want to purchase in a shelf and the task is to put the item back to a pre-assigned grid location.

Given the pre-processing, the most expensive part of the collision checking can be performed offline on each edge in the roadmap (Fig. 5(d)) to detect if robot-object or object-object collisions arise assuming an object is at position $p_t \in \mathcal{P}_T$. If a collision occurs, the edge will be labeled with that corresponding position p_t . During online planning, if the planning query takes place at an arrangement α where

position p_t is occupied, that edge will not be considered by the A* search algorithm when it is called at α . This process also differentiates two manipulation modes, one for the arm transiting to an object, and one for transferring to an object. This pre-processing results in significant speed-ups, as will be shown in section V.

The labeled roadmap does not incorporate collision information for the initial positions of the objects, which are assigned online upon the generation of an instance. In order to utilize the labeled roadmap, each initial object position is approximated by the nearest pre-defined position, which is then used for online planning query. This results in an approximation that depends on the density of the discretization and affects completeness. In that regard, the pre-processing introduces a level of resolution completeness.

V. EXPERIMENTS

This section evaluates the effectiveness and the impact of the proposed work: (1) pre-processed labeled roadmap; (2) efficient local monotone solver CIRS; and (3) global task planner PERTS.

Impact of Pre-processing: The proposed pre-processing is first evaluated in terms of the speed-up it provides to the low-level motion planner. Here the experiments are performed with and without the labeled roadmap (random sampling + unlabeled edges) on the monotone problems using the proposed CIRS and the comparison methods mRS and DFS_{DP} given a limit of 3 minutes to find a solution. The number of samples in the roadmap is 2000. 7-10 objects are selected to test the effectiveness of the proposed labeled roadmap in speeding up and increasing feasibility under the given time threshold. 30 experiments are performed on each number of objects. Table I demonstrates the performance difference of all methods (proposed and comparison methods) when they are implemented with (w/) and without (w/o) the labeled roadmap. The proposed labeled roadmap provides 65.9%, 52.8% and 28.5% speed-ups for CIRS, DFS_{DP} and mRS, respectively. Furthermore, introducing the labeled roadmap improves the feasibility of solving harder problems for less efficient methods, as the success rate increases from 57% to 91% for DFS_{DP} and from 21% to 43% for mRS on 10-object cases. Based on this computational improvement and to elicit the best performance for all the methods in the following

# Objects	CIRS		DFS _{DP}		mRS	
" oojeeto	w/o	w/	w/o	w/	w/o	w/
7	23.2 (100%)	8.9 (100%)	40.5 (100%)	19.5 (100%)	68.2 (83%)	45.8 (92%)
8				37.5 (100%)		
9				53.9 (91%)		
10	58.4 (100%)	19.1 (100%)	156.1 (57%)	80.9 (91%)	173.0 (21%)	132.9 (43%)
			TABLE	T		

# Objects	CIRS	DFS _{DP}	mRS
9	1.0 (100%)	1.3 (75%)	/ (0%)
10	$1.2 \ (85.7\%)$		
11	1.6 (94.1%)	1.5(11.8%)	/ (0%)
12	1.5 (88.2%)	/ (0%)	/ (0%)

TABLE II

COMPARISON WITH AND WITHOUT THE LABELED ROADMAP: SECONDS/ (SUCCESS RATE)

NUMBER OF BUFFERS NEEDED FOR NON-MONOTONE INSTANCES (SUCCESS RATE)

experiments on monotone and non-monotone problems, all methods are compared with the labeled roadmap integrated.

Impact of Monotone Solver: The efficiency of the monotone solver CIRS is evaluated on monotone problems with 6-12 objects given a time limitation of 3 minutes. Here "6 objects" corresponds to rearranging objects to be aligned in one row at the front of the workspace and 12 objects to occupy two rows. The metric for comparing monotone solutions involves success rate and computation time. 60 experiments are performed for each number of objects. Fig. 6 demonstrates that the proposed CIRS outperforms the complete alternatives mRS and DFS_{DP} with 57.3% faster computation time (right column) on average. In harder cases (10 and 12 objects), the success rate (left column) of the comparison points mRS and DFS_{DP} significantly drops while CIRS remains high (100% for 10 objects and 88.7% for 12 objects). It aligns with the observation that the proposed CIRS uses constraint reasoning to detect invalid actions ahead of time and performs online validity checking when deciding to move an object or not. Therefore, it saves significant time by not growing a tree, which will not lead to a solution. In contrast, mRS and DFS_{DP} do not perform any constraint reasoning and will explore many redundant branches of the search tree.

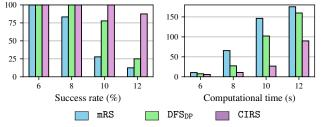


Fig. 6. Experimental results on monotone problems with 6-12 objects evaluating (1) success rate on finding a solution (left column) and (2) computation time (right column).

Performance in non-monotone problems: The global task planner PERTS is evaluated on harder non-monotone instances with 9-12 objects given a time limitation of 6 minutes. CIRS, DFS_{DP} and mRS are integrated as the local solvers in the PERTS structure for comparison. The metric for comparing non-monotone solutions involves success rate, computation time and the total number of actions to fulfill the tasks. 60 experiments are performed for each number of objects. Fig. 7 indicates how the efficiency of the local solver determines the success rate (left column) of solving non-monotone problems with the global task planner. PERTS(mRS) fails to solve non-monotone problems with at least 9 objects and the success rate of PERTS(DFS_{DP}) drops to

14% in 10-object cases and 0% in 12-object cases. Since the proposed CIRS is capable of growing trees much faster than comparison methods, PERTS(CIRS)'s success rate remains high (91.7%) and is on average 52.7% faster than other methods in computational time (right column).

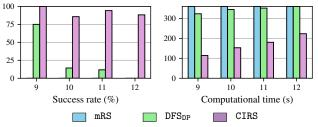


Fig. 7. Experimental results on non-monotone problems with 9-12 objects evaluating (1) success rate on finding a solution (left column) and (2) computation time (right column).

Table II provides the number of buffers needed to fulfill a non-monotone task together with the success rate of its variations of the PERTS planner. PERTS(CIRS) needs on average only 1.3 buffers to solve the harder non-monotone problems. Given the PERTS global planner, even PERTS(DFS_{DP}) returns high-quality solutions with an average of 1.26 buffers needed when the approach can find a solution.

VI. CONCLUSION AND FUTURE WORK

This work improves the efficiency of monotone primitives for prehensile rearrangement in cluttered and confined spaces while maintaining properties. This is achieved by identifying the problem's combinatorial constraints to properly prune the search space. The primitive is integrated with a global planner to address non-monotone instances efficiently and with high-quality solutions. A useful pre-processing tool has been proposed for minimizing the cost of online collision checking in this domain via a labeled roadmap. The experiments demonstrate that the proposed integration achieves higher success rate, shorter computation time and uses fewer buffers to solve general prehensile rearrangement tasks.

An important extension involves considering the effects of perception. Occlusions may arise often in highly-constrained workspaces, which result in partial observability and uncertainty. These aspects can affect the decision-making process for rearranging objects, i.e., priority may be given to rearrange objects which can increase visibility of other objects, or for which the robot is more certain about their location. Non-prehensile actions can also be integrated with the proposed framework to provide even more effective algorithms that appropriately select between prehensile and non-prehensile actions.

REFERENCES

- R. Wang, K. Gao, D. Nakhimovich, J. Yu, and K. E. Bekris, "Uniform object rearrangement: From complete monotone primitives to efficient non-monotone informed search," in *IEEE International Conference on Robotics and Automation*, 2021.
- [2] M. Stilman, J.-U. Schamburek, J. Kuffner, and T. Asfour, "Manipulation planning among movable obstacles," in *Proceedings 2007 IEEE international conference on robotics and automation*. IEEE, 2007, pp. 3327–3332.
- [3] P. C. Chen and Y. K. Hwang, "Practical path planning among movable obstacles," Sandia National Labs., Albuquerque, NM (USA), Tech. Rep., 1990.
- [4] M. Stilman and J. J. Kuffner, "Navigation among movable obstacles: Real-time reasoning in complex environments," *International Journal* of Humanoid Robotics, vol. 2, no. 04, pp. 479–503, 2005.
- [5] J. Van Den Berg, M. Stilman, J. Kuffner, M. Lin, and D. Manocha, "Path planning among movable obstacles: a probabilistically complete approach," in *Algorithmic Foundation of Robotics VIII*. Springer, 2009, pp. 599–614.
- [6] D. Nieuwenhuisen, A. F. van der Stappen, and M. H. Overmars, "An effective framework for path planning amidst movable obstacles," in *Algorithmic Foundation of Robotics VII*. Springer, 2008, pp. 87–102.
- J. Ota, "Rearrangement planning of multiple movable objects by using real-time search methodology," in *Proceedings 2002 IEEE International Conference on Robotics and Automation (Cat. No. 02CH37292)*, vol. 1. IEEE, 2002, pp. 947–953.
- [8] J. E. Hopcroft, J. T. Schwartz, and M. Sharir, "On the complexity of motion planning for multiple independent objects; pspace-hardness of the" warehouseman's problem"," *The International Journal of Robotics Research*, vol. 3, no. 4, pp. 76–88, 1984.
- [9] G. Wilfong, "Motion planning in the presence of movable obstacles," Annals of Mathematics and Artificial Intelligence, vol. 3, no. 1, pp. 131–150, 1991.
- [10] S. Bereg and A. Dumitrescu, "The lifting model for reconfiguration," *Discrete & Computational Geometry*, vol. 35, no. 4, pp. 653–669, 2006.
- [11] M. Stilman and J. Kuffner, "Planning among movable obstacles with artificial constraints," *The International Journal of Robotics Research*, vol. 27, no. 11-12, pp. 1295–1307, 2008.
- [12] D. Halperin, M. v. Kreveld, G. Miglioli-Levy, and M. Sharir, "Spaceaware reconfiguration," in *International Workshop on the Algorithmic Foundations of Robotics*. Springer, 2020, pp. 37–53.
- [13] Y. Kakiuchi, R. Ueda, K. Kobayashi, K. Okada, and M. Inaba, "Working with movable obstacles using on-line environment perception reconstruction using active sensing and color range sensor," in 2010 IEEE/RSJ International Conference on Intelligent Robots and Systems. IEEE, 2010, pp. 1696–1701.
- [14] H.-n. Wu, M. Levihn, and M. Stilman, "Navigation among movable obstacles in unknown environments," in 2010 IEEE/RSJ International Conference on Intelligent Robots and Systems. IEEE, 2010, pp. 1433– 1438.
- [15] M. Levihn, M. Stilman, and H. Christensen, "Locally optimal navigation among movable obstacles in unknown environments," in 2014 *IEEE-RAS International Conference on Humanoid Robots*. IEEE, 2014, pp. 86–91.
- [16] S. D. Han, S. W. Feng, and J. Yu, "Toward fast and optimal robotic pick-and-place on a moving conveyor," *IEEE Robotics and Automation Letters*, vol. 5, no. 2, pp. 446–453, 2019.
- [17] L. Kaelbling and T. Lozano-Perez, "Hierarchical task and motion planning inthe now," in *Proceedings of the IEEE International Conference* on Robotics and Automation, ICRA, 2010.
- [18] C. R. Garrett, T. Lozano-Pérez, and L. P. Kaelbling, "PDDLStream: Integrating symbolic planners and blackbox samplers via optimistic adaptive planning," in *Proceedings of the International Conference on Automated Planning and Scheduling*, vol. 30, 2020, pp. 440–448.
- [19] S. D. Han, N. M. Stiffler, A. Krontiris, K. E. Bekris, and J. Yu, "Complexity results and fast methods for optimal tabletop rearrangement with overhand grasps," *The International Journal of Robotics Research*, vol. 37, no. 13-14, pp. 1775–1795, 2018.
- [20] R. Shome, K. Solovey, J. Yu, K. Bekris, and D. Halperin, "Fast, highquality two-arm rearrangement in synchronous, monotone tabletop setups," *IEEE Transactions on Automation Science and Engineering*, 2021.

- [21] G. Havur, G. Ozbilgin, E. Erdem, and V. Patoglu, "Geometric rearrangement of multiple movable objects on cluttered surfaces: A hybrid reasoning approach," in 2014 IEEE International Conference on Robotics and Automation (ICRA). IEEE, 2014, pp. 445–452.
- [22] A. R. Dabbour, "Placement generation and hybrid planning for robotic rearrangement on cluttered surfaces," Ph.D. dissertation, 2019.
- [23] K. Gao, S. W. Feng, and J. Yu, "On minimizing the number of running buffers for tabletop rearrangement," *arXiv preprint arXiv:2105.06357*, 2021.
- [24] K. Gao, D. Lau, B. Huang, K. E. Bekris, and J. Yu, "Fast highquality tabletop rearrangement in bounded workspace," *arXiv preprint arXiv:2110.12325*, 2021.
- [25] H. Song, J. A. Haustein, W. Yuan, K. Hang, M. Y. Wang, D. Kragic, and J. A. Stork, "Multi-object rearrangement with monte carlo tree search: A case study on planar nonprehensile sorting," in 2020 IEEE/RSJ International Conference on Intelligent Robots and Systems (IROS). IEEE, 2020, pp. 9433–9440.
- [26] Y. Labbé, S. Zagoruyko, I. Kalevatykh, I. Laptev, J. Carpentier, M. Aubry, and J. Sivic, "Monte-carlo tree search for efficient visually guided rearrangement planning," *IEEE Robotics and Automation Letters*, vol. 5, no. 2, pp. 3715–3722, 2020.
- [27] B. Huang, S. D. Han, J. Yu, and A. Boularias, "Visual foresight tree for object retrieval from clutter with nonprehensile rearrangement," *arXiv preprint arXiv:2105.02857*, 2021.
- [28] W. Yuan, J. A. Stork, D. Kragic, M. Y. Wang, and K. Hang, "Rearrangement with nonprehensile manipulation using deep reinforcement learning," in 2018 IEEE International Conference on Robotics and Automation (ICRA). IEEE, 2018, pp. 270–277.
- [29] A. Zeng, P. Florence, J. Tompson, S. Welker, J. Chien, M. Attarian, T. Armstrong, I. Krasin, D. Duong, V. Sindhwani, *et al.*, "Transporter networks: Rearranging the visual world for robotic manipulation," *arXiv preprint arXiv:2010.14406*, 2020.
- [30] J. van Den Berg, J. Snoeyink, M. C. Lin, and D. Manocha, "Centralized path planning for multiple robots: Optimal decoupling into sequential plans." in *Robotics: Science and systems*, vol. 2, no. 2.5, 2009, pp. 2–3.
- [31] K. Hauser, "The minimum constraint removal problem with three robotics applications," *The International Journal of Robotics Research*, vol. 33, no. 1, pp. 5–17, 2014.
- [32] A. Krontiris and K. E. Bekris, "Efficiently solving general rearrangement tasks: A fast extension primitive for an incremental samplingbased planner," in 2016 IEEE International Conference on Robotics and Automation (ICRA). IEEE, 2016, pp. 3924–3931.
- [33] —, "Dealing with difficult instances of object rearrangement." in *Robotics: Science and Systems*, 2015.
- [34] J. Lee, Y. Cho, C. Nam, J. Park, and C. Kim, "Efficient obstacle rearrangement for object manipulation tasks in cluttered environments," in 2019 International Conference on Robotics and Automation (ICRA). IEEE, 2019, pp. 183–189.
- [35] S. H. Cheong, B. Y. Cho, J. Lee, C. Kim, and C. Nam, "Where to relocate?: Object rearrangement inside cluttered and confined environments for robotic manipulation," in 2020 IEEE International Conference on Robotics and Automation (ICRA). IEEE, 2020, pp. 7791–7797.
- [36] M. Danielczuk, A. Kurenkov, A. Balakrishna, M. Matl, D. Wang, R. Martín-Martín, A. Garg, S. Savarese, and K. Goldberg, "Mechanical search: Multi-step retrieval of a target object occluded by clutter," in 2019 International Conference on Robotics and Automation (ICRA). IEEE, 2019, pp. 1614–1621.
- [37] C. Nam, S. H. Cheong, J. Lee, D. H. Kim, and C. Kim, "Fast and resilient manipulation planning for object retrieval in cluttered and confined environments," *IEEE Transactions on Robotics*, 2021.
- [38] M. R. Dogar, M. C. Koval, A. Tallavajhula, and S. S. Srinivasa, "Object search by manipulation," *Autonomous Robots*, vol. 36, no. 1, pp. 153– 167, 2014.
- [39] Y. Xiao, S. Katt, A. ten Pas, S. Chen, and C. Amato, "Online planning for target object search in clutter under partial observability," in 2019 International Conference on Robotics and Automation (ICRA). IEEE, 2019, pp. 8241–8247.
- [40] R. Wang, C. Mitash, S. Lu, D. Boehm, and K. E. Bekris, "Safe and effective picking paths in clutter given discrete distributions of object poses," in 2020 IEEE/RSJ International Conference on Intelligent Robots and Systems (IROS). IEEE, 2020, pp. 5715–5721.
- [41] W. Bejjani, W. C. Agboh, M. R. Dogar, and M. Leonetti,

"Occlusion-aware search for object retrieval in clutter," *arXiv preprint arXiv:2011.03334*, 2020.

- [42] B. Wen, C. Mitash, S. Soorian, A. Kimmel, A. Sintov, and K. E. Bekris, "Robust, occlusion-aware pose estimation for objects grasped by adaptive hands," in 2020 IEEE International Conference on Robotics and Automation (ICRA). IEEE, 2020, pp. 6210–6217.
- [43] O. Ben-Shahar and E. Rivlin, "Practical pushing planning for rearrangement tasks," *IEEE Transactions on Robotics and Automation*, vol. 14, no. 4, pp. 549–565, 1998.
- [44] E. Huang, Z. Jia, and M. T. Mason, "Large-scale multi-object rearrangement," in 2019 International Conference on Robotics and Automation (ICRA). IEEE, 2019, pp. 211–218.
- [45] Z. Pan and K. Hauser, "Decision making in joint push-grasp action space for large-scale object sorting," arXiv preprint arXiv:2010.10064, 2020.
- [46] E. R. Vieira, D. Nakhimovich, K. Gao, R. Wang, J. Yu, and K. E. Bekris, "Persistent homology for effective non-prehensile manipulation," arXiv preprint arXiv:2202.02937, 2022.
- [47] M. R. Dogar and S. S. Srinivasa, "A planning framework for nonprehensile manipulation under clutter and uncertainty," *Autonomous Robots*, vol. 33, no. 3, pp. 217–236, 2012.
- [48] M. C. Koval, J. E. King, N. S. Pollard, and S. S. Srinivasa, "Robust trajectory selection for rearrangement planning as a multi-armed bandit problem," in 2015 IEEE/RSJ International Conference on Intelligent Robots and Systems (IROS). IEEE, 2015, pp. 2678–2685.
- [49] A. S. Anders, L. P. Kaelbling, and T. Lozano-Perez, "Reliably arranging objects in uncertain domains," in 2018 IEEE International Conference on Robotics and Automation (ICRA). IEEE, 2018, pp. 1603–1610.
- [50] K. M. Lynch, "Estimating the friction parameters of pushed objects," in Proceedings of 1993 IEEE/RSJ International Conference on Intelligent Robots and Systems (IROS'93), vol. 1. IEEE, 1993, pp. 186–193.
- [51] B. Huang, S. D. Han, A. Boularias, and J. Yu, "Dipn: Deep interaction prediction network with application to clutter removal," in *IEEE International Conference on Robotics and Automation*, 2021.