# ProTo: Program-Guided Transformer for Program-Guided Tasks

#### Zelin Zhao\*

The Chinese University of Hong Kong zelin@link.cuhk.edu.hk

#### **Binghong Chen**

Georgia Institute of Technology binghong@gatech.edu

#### **Karan Samel**

Georgia Institute of Technology ksamel@gatech.edu

#### Le Song

Biomap and MBZUAI dasongle@gmail.com

#### **Abstract**

Programs, consisting of semantic and structural information, play an important role in the communication between humans and agents. Towards learning general program executors to unify perception, reasoning, and decision making, we formulate program-guided tasks which require learning to execute a given program on the observed task specification. Furthermore, we propose **Pro**gram-Guided Transformer (ProTo), which integrates both semantic and structural guidance of a program by leveraging cross-attention and masked self-attention to pass messages between the specification and routines in the program. ProTo executes a program in a learned latent space and enjoys stronger representation ability than previous neural-symbolic approaches. We demonstrate that ProTo significantly outperforms the previous state-of-the-art methods on GQA visual reasoning and 2D Minecraft policy learning datasets. Additionally, ProTo demonstrates better generalization to unseen, complex, and human-written programs.

#### 1 Introduction

Programs are the natural interface for the communication between machines and humans [11]. In comparison to instructing machines via demonstrations [40, 51, 70, 6] or via natural language [14, 32, 3], guiding agents by programs has multiple benefits. First, programs are explicit and much cleaner than other instructions such as languages [78]. Second, programs are structured with loops and branches [1] so they can express complex reasoning processes [93]. Finally, programs are compositional, promoting the generalization and scalability of neural models [15, 63, 20]. However, while program synthesis and program induction have been deeply explored [12, 17, 18, 22, 38, 48], very few works focuses on learning to follow program guidance [78, 69]. Furthermore, previous work designs ad-hoc program executors for different functions in different tasks [78, 29, 23], which hinders the generalization and scalability of developed models.

To pursue general program executors to unify perception, reasoning, and decision making, we formulate *program-guided tasks*, which require the agent to follow the given program to perform tasks conditioned on task specifications. The programs may come from a program synthesis model [93] or be written by human [78]. Two exemplar tasks are shown in Figure 1. Program-guided tasks are challenging because the agent needs to jointly follow the complex structure of the program [1], perceive the specification, and ground the program semantics on the specification [39].

<sup>\*</sup>Work was done when Zelin was a visiting student at Gatech.

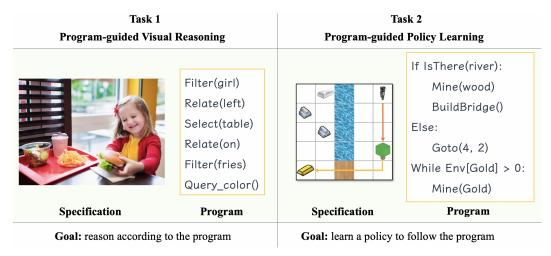


Figure 1: Illustration of two exemplar program-guided tasks. The first task is program-guided visual reasoning [46], where the model needs to learn to execute a visual program on the specification (image) to get a predicted answer. The second task is program-guided policy learning [78], where the agent learns a policy to perform tasks based on the observed specification following the program guidance.

Inspired by the recent significant advance of transformers in diverse domains [24, 25, 58], we present the Program-guided Transformer (ProTo) for general program-guided tasks. ProTo combines the strong representation ability of transformers with symbolic program control flow. We propose to separately leverage the program semantics and the explicit structure of the given program via efficient attention mechanisms. ProTo enjoys strong representation ability by executing the program in a learned latent space. In addition, ProTo can either learn from reward signals [63, 78] or from dense execution supervision [15].

We evaluate ProTo on two tasks, program-guided visual reasoning and program-guided policy learning (corresponding to Figure 1 left and Figure 1 right). The former task requires the model to learn to reason over a given image following program guidance. We experiment on the GQA dataset [46] where the programs are translated from natural language questions via a trained program synthesis model. The evaluation on the public test server shows that we outperform the previous state-of-the-art program-based method by 4.31% in terms of accuracy. Our generalization experiments show that ProTo is capable of following human program guidance. The latter task asks the agent to learn a multi-task policy to interact with the environment according to the program. We experiment on a 2D Minecraft environment [78] where the programs are randomly sampled from the domain-specific language (DSL). We find that ProTo has a stronger ability to scale to long and complex programs than previous methods. ProTo significantly outperforms the vanilla transformer [83] which does not explicitly leverage the structural guidance of the program. We will release the code and pre-trained models after publishing.

In summary, our contributions are threefold. First, we formulate and highlight program-guided tasks, which are generalized from program-guided visual reasoning [93, 63] and program-guided policy learning [78]. Second, we propose the program-guided transformer for program-guided tasks. Third, we conduct extensive experiments on two domains and show promising results towards solving program-guided tasks.

#### 2 Related Work

**Program Induction, Synthesis and Interpretation** Program induction methods learn an underlying input-output mapping from given examples [53, 22, 49], and no programs are explicitly predicted. Differently, program synthesis targets at predicting symbolic programs from task specifications [23, 12, 18, 17, 31, 27, 89, 82, 16, 77, 57]. However, these approaches do not learn to execute programs. In the domain of digit and string operation (adding, copying, sorting, etc.), Neural Program Interpreter (NPI) [69, 90, 72] learn to compose lower-level programs to express higher-level programs

[36] while Neural Turing Machines [37, 54] use attentional processes with external memory to infer simple algorithms. Recently, [78] proposes to guide the agent in 2D Minecraft via programs. [64] detects repeated entries in the image and uses programs to guide image manipulation. They neither attempt to formulate general program-guided tasks nor propose a unified model for different tasks.

**Visual Reasoning** Visual reasoning requires joint modeling of natural language and vision. A typical visual reasoning task is the visual question answering (VQA) [5]. Attention mechanisms have been widely used in the state-of-the-art VQA models [59, 2, 71, 96, 45]. Neural module networks and the neural-symbolic approaches [93, 63] propose to infer programs from natural languages and execute programs on visual contents to get the answer. A large-scale dataset GQA [46], which addresses the low diversity problem in the synthetic CLEVR dataset [47], is proposed to evaluate the state-of-the-art visual reasoning models. Neural state machine [44] is proposed by leveraging modular reasoning over a probabilistic graph, which does not leverage the symbolic program. Our model is similar to the concurrent work, meta module network [15] in that we use shared parameters for different function executors. Nevertheless, we propose a novel attention-based architecture and extend our model to the policy learning domain.

**Transformer** Transformer was firstly proposed in machine translation [83]. After that, transformers demonstrate their power on many different domains, such as cross-modal reasoning [80], large-scale unsupervised pretraining [24, 76, 92], and multi-task representation learning [68, 65]. Recently, transformers appear to be competitive models in many fundamental vision tasks, such as image classification [25], object detection [13] and segmentation [58]. While we share the same belief that transformers are strong, unified, elegant models for various deep learning tasks, we propose novel transformer architecture for program-guided tasks. We discuss a few similar unpublished works in Appendix A.

**Policy Learning With Programs** Previous policy learning literature explored the benefits of programs in different aspects. First, some pre-defined routines containing human prior knowledge could help reinforcement learning, and planning [30, 66, 4, 95]. Second, programs enable interpretable and verifiable reinforcement learning [85, 8]. Our approach follows a recent line of work that learns to interpret program guidance [78, 4]. However, we adopt a novel, simple and uniform architecture that demonstrates superior performance, thus conceptually related to multitask reinforcement learning [81, 88] and hierarchical reinforcement learning [7].

# 3 Program-guided Tasks

Unlike natural language that is flexible, complex, and noisy, programs are structured, clean and formal [78]. Therefore, programs can serve as a powerful intermediate representation for human-computer interactions [11]. Different from previous work that *learns to synthesis* programs from data [93, 82, 27], we study *learning to execute* given programs [78] based on three motivations. First, instructing machines via explicit programs instead of noisy natural languages enjoys better efficiency, and accuracy [78]. Second, learned program executors have stronger representation ability than hard-coded ones [93, 15]. Third, we attempt to develop a unified model to integrate perception, reasoning, and decision by learning to execute, which heads towards a core direction in the neural-symbolic AI [35, 34].

A program-guided task is specified by a tuple  $(S, \Gamma, \mathcal{O}, \mathcal{G})$  where S is the space of specifications,  $\Gamma$  denotes the program space formed by a domain-specific language (DSL) for a task,  $\mathcal{O}$  is the space for execution results, and  $\mathcal{G}$  is the goal function for the task. For each instance of the program-guided task, a program  $P \in \Gamma$  is given. An executor  $\mathcal{E}_{\Phi}$  is required by the task to execute the program on the observed specification. Note that different from hard-coded non-parametric executors used in some previous work [93, 23], the executor  $\mathcal{E}_{\Phi}$  is parametrized by  $\Phi$ . For convenience, we define a routine to be the minimum execution unit of a program (e.g. Filter(girl) in Figure 1 is a routine). We denote  $P_k$  to be the k-th routine in P and |P| to be the number of routines in P. According to the DSL, the program should begin at the *entrance routine* and finish at one of the *exiting routines* (e.g. Filter(girl) in Figure 1 is an entrance routine and Query\_color() is an exiting routine). At each execution step  $\tau$ , the executor executes the current routine  $P_p \in P$  on the specification  $S^{(\tau)} \in S$  and produces an output  $S^{(\tau)} \in S$ . The execution of  $S^{(\tau)} \in S$  finishes if one of the exiting routines finishes execution. The goal of a program-guided task is to produce desired execution results to achieve the goal S.

# Algorithm 1: ProTo Execution Result: Execution results $\{o^{(\tau)}\}_{\tau=1}^T$ 1 Initialize $\tau=0$ and the pointer p; 2 Build $\mathbf{P}^s$ according to Eq. 1; 3 while not reach an exiting routine do 4 Observe $s^{(\tau)}$ and set $\tau=\tau+1$ ; 5 Build $\mathbf{P}^{t(\tau)}$ according to Eq. 2; 6 $o^{(\tau)} = \text{ProToInfer}(s^{(\tau)}, \mathbf{P}^s, \mathbf{P}^{t(\tau)}, p)$ ;

8 | if  $P_p$  finishes execution then 9 | UpdatePointer $(p, o^{(\tau)}, P_p)$ ;

Output  $o^{(\tau)}$ ;

10 end

```
Algorithm 2: UpdatePointer(p, o^{(\tau)}, P_p)
```

```
if P<sub>p</sub> is an If-routine then
Point p to the first routine in the T/F branch if o<sup>(τ)</sup> is T/F;
3 else if P<sub>p</sub> is a While-routine then
Point p to the first routine inside/outside the loop if o<sup>(τ)</sup> is T/F;
else if P<sub>p</sub> ends a loop then
Point p to the loop condition routine.
else
Point p to the subsequent routine;
end
```

# 4 Program-guided Transformer

A good model for a program-guided task should fulfill the following merits. First of all, it should leverage both the semantics and structures provided by the program (refer to Figure 2). Second, it would better be a multi-task architecture with shared parameters for different routines to ensure efficiency and generalization [15, 86, 68]. Third, it would be better if the model does not leverage external memory for the efficiency of batched training [63]. To these ends, we present the Program-guided Transformer (ProTo). ProTo treats *routines as objects* and leverages attention mechanisms to model interactions among routines and specifications. The execution process of ProTo is presented in Algorithm 1. In each execution timestep, ProTo leverages the semantic guidance  $\mathbf{P}^s$  and the current structure guidance  $\mathbf{P}^{t(\tau)}$  (Line 2&5 in Algorithm 1, detailed in Sec 4.1) and infers for one step (Line 6 in Algorithm 1, detailed in Sec 4.2). When a routine finishes execution, a pointer  $p \in \{1,2,...,|P|\}$  indicating the current routine  $P_p$  ( $P_p$  is the pth routine in P) would be updated (Line 8&9 in Algorithm 1, detailed in Algorithm 2 and Sec 4.3). The results of ProTo are denoted as  $\{o^{(\tau)}\}_{\tau=1}^T$  where T is the total number of execution timesteps. ProTo supports several training schemes, which are listed in Sec 4.4.

#### 4.1 Disentangled Program Representation

As shown in the left of Figure 2, we leverage both the semantics and structure of the program in ProTo. The semantic part of the program  $\mathbf{P}^s \in \mathbb{R}^{|P| \times d}$  is an embedding matrix for all routines where  $\mathbb{R}$  is the real coordinate space and d is a hyperparameter specifying the feature dimension. Note  $\mathbf{P}^s$  remains the same for all execution timesteps. Denote  $\{\mathbf{w}_i^k\}_{i=0}^L$  to be the words in  $P_k$  where L is the maximum number of words in one routine (padding words are added if  $P_k$  does not have L words), we construct the k-th row of  $\mathbf{P}^s$  corresponding to  $P_k$  via a concatenation of all token embeddings:

$$\mathbf{P}_k^s = \prod_i \text{WordEmbed}(\mathbf{w}_i^k) \tag{1}$$

where  $||\cdot|$  represents the concatenation function and WordEmbed maps a token to an embedding with dimension  $d_m$  where we set  $d=L\times d_m$ .

The structure part of the program  $\mathbf{P}^{t(\tau)} \in \mathbb{R}^{|P| \times |P|}$  is a transition mask calculated at each execution timestep  $\tau$  to pass messages from the previous execution timestep to the current execution timestep. Although most types of the routines only need to get information from the previously executed routines, some logical routines such as  $\mathtt{Compare\_Color}()$  rely on more than one routines' results. We denote  $\mathtt{Parents}(P_p)$  to be the set of routines whose results would be taken as input by the current routine  $P_p$ . We can easily derive  $\mathtt{Parents}(P_p)$  from the program P, which is detailed in the Appendix C.1. The transition mask  $\mathbf{P}^{t(\tau)}$  is defined by the following equation:

$$\mathbf{P}^{t(\tau)}[i][j] = \begin{cases} 0 & \text{if } (P_j \in \text{Parents}(P_p) \text{ and } P_i = P_p) \text{ or } (i = j), \\ -\infty & \text{else}, \end{cases}$$
 (2)

where we set diagonal elements of  $\mathbf{P}^{t(\tau)}$  to zeros to preserve each routine's self information to the next timestep. Positional encoding is added following the standard transformer [83].

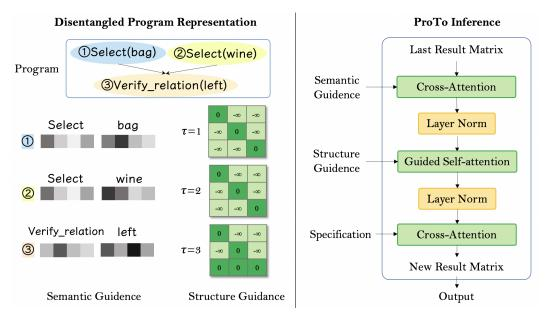


Figure 2: Main components of Program-guided Transformer (ProTo). Left: we propose a disentangled program representation to leverage both semantics and structures of the program. The shown program selects the bag and the wine from the image and verifies whether the bag is on the left to the wine. Right: given structure and semantic guidance offered by a program, ProTo updates the result matrix leveraging the program guidance and the specification.

#### 4.2 ProTo Inference

Given the disentangled program guidance  $\mathbf{P}^s$ ,  $\mathbf{P}^{t(\tau)}$  and the current observed specification  $s^{(\tau)} \in \mathbb{R}^{N_S \times d}$  where  $N_s$  is the number of objects in the specification, ProTo infers the execution result  $o^{(\tau)}$  via stacked attention blocks as shown on the right of Figure 2, which is presented in detail in this subsection. Note we assume the specification is represented in an object-centric manner, which might be obtained via a pre-trained object detector [2] or an image patch encoder [25].

ProTo maintains a result embedding matrix  $\mathbf{Z} \in \mathbb{R}^{|P| \times d}$  which stores latent execution results for all routines. The result embedding matrix is initialized as a zero matrix and is updated at each timestep. We show the architecture of transformer executors in the right of Figure 2. During ProTo inference, we first conduct cross-attention to inject semantic information of routines to the hidden results via

$$\mathbf{H_1} = \operatorname{CrossAtt}_1(\mathbf{Z}, \mathbf{P}^s) = \operatorname{softmax}(\frac{\mathbf{Z}\mathbf{P}^{s\top}}{\sqrt{d}})\mathbf{P}^s$$
 (3)

where  $\mathbf{H_1} \in \mathbb{R}^{|P| \times d}$  is the first intermediate latent results.

We propose to adopt masked self-attention [83] to propagate the information of the previous results to the current routine. The masked self-attention leverages the transition mask to restrict the product of queries and keys before softmax (queries, keys and values are the same in the self-attention). Formally, we acquire the second intermediate results  $\mathbf{H_2} \in \mathbb{R}^{|P| \times d}$  by

$$\mathbf{H_2} = \text{MaskedSelfAtt}(\mathbf{H_1}, \mathbf{P}^{t(\tau)}) = \text{softmax}(\frac{\mathbf{H_1}\mathbf{H_1}^{\top}}{\sqrt{d}} + \mathbf{P}^{t(\tau)})\mathbf{H_1}. \tag{4}$$

After that, we apply cross-attention again to update results based on the specification  $s^{(\tau)}$ :

$$\mathbf{Z} = \text{CrossAtt}_{2}(\mathbf{H}_{2}, s^{(\tau)}) = \text{softmax}(\frac{\mathbf{H}_{2}s^{(\tau)\top}}{\sqrt{d}})s^{(\tau)}. \tag{5}$$

The above equations for self-attention and cross-attention show only one head of self-attention and cross-attention for simplicity. However, in experiments, we use multi-head attention with eight heads [83]. The resulting embedding corresponding to the pointed routine  $\mathbf{Z}_p$  would be decoded via an MLP to produce an explicit output  $o^{(\tau)} = \text{MLP}(\mathbf{Z}_p)$ .

#### 4.3 Pointer Update

After each execution timestep, we would update the pointer p if  $P_p$  finishes execution. Note that some routines cannot be finished in one execution timestep (e.g., the routine Mine (gold) requires the agent to navigate to the gold and then take Mine action). We know the execution of  $P_p$  is finished if the execution result  $o^{(\tau)}$  meets the ending condition of  $P_p$  (e.g. when  $o^{(\tau)}$  is the Mine action and the agent successfully mines a gold, we judge that Mine (gold) is finished). A full list of ending conditions for all routines is in the Appendix B.

The pointer p is updated according to the control flow [1, 18, 78] of the program. The pointer's movement is determined by the execution result  $o^{(\tau)}$ , the type of  $P_p$ , and the location of  $P_p$ . We outline the detailed procedure of pointer update in Algorithm 2.

**Parallel Execution** Transformer has one powerful ability that it can conduct sequential prediction in parallel [83]. In our case, we can execute routines that do not have result dependency in parallel. We only need to modify the masked self-attention in Eq. 4 to support passing multiple routines' messages in parallel. Furthermore, multiple pointers would be adopted and updated in parallel, while multiple results would be output in parallel in one execution timestep. We detail the paralleled version of Algorithm 1 and Algorithm 2 in the Appendix C.2.

#### 4.4 ProTo Training Targets

After deriving the execution results of all routines denoted via  $\{o^{(\tau)}\}_{\tau=1}^T$ , ProTo can be trained via the following three types of training targets. (1) Dense Supervision  $\mathcal{L}_D$ . When the ground truth of all execution results of all routines  $\{\tilde{o}^{(\tau)}\}_{\tau=1}^T$  is known, we can use a dense loss  $\mathcal{L}_D$ , which is the  $L_2$  distance between  $\{o^{(\tau)}\}_{\tau=1}^T$  and  $\{\tilde{o}^{(\tau)}\}_{\tau=1}^T$ . (2) Partial Supervision  $\mathcal{L}_P$ . Knowing the final execution result of the whole program  $\tilde{o}^{(T)}$ , ProTo can be learned through partial supervision  $\mathcal{L}_P$  which measures the  $L_2$  distance between  $o_T$  and  $\tilde{o}^{(T)}$ . (3) RL Target  $\mathcal{L}_R$ . When a program is successfully executed, the environment gives the agent a sparse reward of +1. Otherwise, the agent gets a zero reward. In this case, ProTo can be optimized via a reinforcement learning loss  $\mathcal{L}_R$  [50, 78]. In experiments, we follow the same type of supervision as the corresponding baselines, which varies from task to task.

#### 5 Experiments

#### 5.1 Program-guided Visual Reasoning

**Task Description** Program-guided visual reasoning requires the agent to follow program guidance to reason about an image. It is formed by a tuple  $(S^v, \Gamma^v, \mathcal{O}^v, \mathcal{G}^v)$  where v denotes the visual reasoning task. One specification  $s \in S^v$  is the object-centric representation of an image formed via a pre-trained object detector [2], which is not updated from time to time. In other words,  $s^{(\tau)} = s^{(\tau+1)}$  holds for each timestep  $\tau$ . The design of the program space  $\Gamma^v$  follows the previous work [46]. The output set  $\mathcal{O}^v$  is the possible results for all routines for all the programs (all types of results are encoded to fixed-length vectors as explained in Appendix D.1). We define an *answer* to a program P to be the final execution result of the program P, and the goal of program-guided visual reasoning  $\mathcal{G}^v$  is to predict the correct answer to the program. As for the training target, we adopt the dense supervision  $\mathcal{L}_D$  as described in Sec 4.4 to train ProTo following previous approaches [15, 41, 55].

**Dataset Setup** We conduct experiments of program-guided visual reasoning based on the public GQA dataset [46] consisting of 22 million questions over 140 thousand images. It is divided into training, validation, and testing splits. The ground true answers, programs, and scene graphs are provided in the training and validation split but not in the test split. We use the provided balanced training split to control data bias. On the training split, we train a transformer-based seq2seq model [83] to parse a question into a program. For validation and testing, we use this trained seq2seq model to acquire a program from a question <sup>2</sup>. Besides answer accuracy, the GQA dataset [46] offers three more metrics evaluating the consistency, validity, and plausibility of learned models.

<sup>&</sup>lt;sup>2</sup>In the GQA dataset [46], we found that a simple seq2seq model can achieve 98.1% validation accuracy to convert a natural language question into a program. The concurrent work [15] also found a similar fact.

Table 1: Comparison of ProTo with previous models on the test2019 split of the GQA dataset. In the collum of training Signal, we use QA, SG, Prog to denote question-answer pairs, scene graphs, and programs. As for the metrics, Cons., Plaus., Valid., Distr., Acc. represent consistency, plausibility, validity, distribution, and accuracy correspondingly.

Model	Signal	Binary	Open	Cons.	Plaus.	Valid.	Distr.	Acc.
Human [46]	-	91.20	87.40	98.40	97.20	98.90	-	89.30
BottomUp [2]	QA	66.64	34.83	78.71	84.57	96.18	5.98	49.74
MAC [45]	QA	71.23	38.91	81.59	84.48	96.16	5.34	54.06
LXMERT [80]	QA	77.16	45.47	89.59	84.53	96.35	5.69	60.33
NSM [44]	SG	78.94	49.25	93.25	84.28	96.41	3.71	63.17
PVR [55]	Prog	78.02	43.75	91.43	84.77	96.50	6.00	59.81
SNMN [41]	Prog	73.40	40.82	85.11	84.79	96.37	5.14	56.09
MMN [15]	Prog	78.90	44.89	92.49	84.55	96.19	5.54	60.83
ProTo	Prog	79.12	51.45	93.45	86.12	96.52	3.66	65.14

the validation split of the GQA dataset.

Model	Acc.
ProTo Full Model	64.47
No Structure Guidance	55.16
No Semantic Guidance	33.82
GAT Encoding	58.58
Partial Supervision	60.28
NS-VQA [91]	29.57
IPA-GNN [10]	29.57
MMN [15]	60.40

Table 2: Accuracy of the ablation study on Table 3: Results of the generalization experiments on the validation split of GOA dataset.

Generalization	Model	Acc.
Human Program Guidance	MMN [15] ProTo	59.47 <b>70.33</b>
Unseen Programs	MMN [15] ProTo	61.88 <b>65.34</b>
Restricted Data Regime	MMN [15] ProTo	52.39 <b>58.31</b>

**Experiment Details** We take N=50 object features (provided by the GOA dataset) with d=2048dimension. The optimizer is BERT Adam optimizer [24] with a base learning rate  $1 \times 10^{-4}$ , which is decayed by a factor of 0.5 every epoch. To alleviate over-fitting, we adopt an L2 weight decay of 0.01. The model is trained for 20 epochs on the training split, and the best model evaluated on the validation split is submitted to the public evaluation server to get testing results. The testing results of baselines are taken from the corresponding published literature [80, 44, 15] or the leaderboard. Following [15, 44], we do not list unpublished methods or methods leveraging external datasets.

**Testing Results** We present the results on the testing split of GQA comparing to previous baselines in Table 1. ProTo surpasses all previous baselines by a considerable margin, successfully demonstrating the effectiveness of leverage program guidance in reasoning. The superior performance of ours over the concurrent work meta module network (MMN) [15] reveals ProTo's strong modeling ability. More visualizations are in Appendix D.1.

Ablation Study We ablate our full model to the following variants to study the importance of different components. Despite the described changes, other parts remain the same with the full model. (1) No Structure Guidance. Only the semantic guidance is used, and  $\mathbf{P}^{t(\tau)}$  is set to the all-zeros matrix in Eq 4. (2) No Semantic Guidance. The semantic guidance  $\mathbf{P}^s$  is set to the all-zeros matrix to disable semantics guidance. (3) GAT Encoding. We use graph attention networks [84] to encode the program and fuse the program feature with result embedding matrix and specification feature via two consecutive cross attention modules (refer to Appendix D.1 for details). (4) Partial Supervision. We only supervise the predicted answer to the program but do not give dense intermediate supervision (refer to Sec 4.4).

Table 2 shows the results, and the validation accuracy of two program-based baselines is listed for reference. The results demonstrate that both structure guidance and semantic guidance contribute significantly to the overall performance. ProTo is also better than the GNN baseline because of the strong cross-modal representation learning ability of the transformer [42]. And the extremely

low validation accuracy of NS-VOA [93], which is reported by its authors in [91], reveals that the hard-coded program executors are not as powerful as the learned transformer executors.

**Generalization Experiments** We conduct systematical experiments to evaluate whether humans can guide the reasoning process via programs. More details are in the Appendix D.1. (1) Human Program Guidance. We test whether humans can guide the reasoning process via programs on a collected GQA-Human-Program dataset. We ask volunteers to write 500 programs and corresponding answers on 500 random pictures taken from the GQA validation split. No natural language questions are collected. All the models are trained on the training split of GQA and tested on the GQA-Human-Program dataset. (2) Unseen Programs. Following [15], we remove from the training split all the programs containing the function verify\_shape, and we evaluate the models on the instances containing verify\_shape on the validation split. (3) Restricted Data Regime. We restrict the models only to use 10% uniformly sampled training data to test the data efficiency of models.

Results are presented on Table 3. We found that ProTo can successfully generalize its learned program execution ability to human written programs, surpassing the previous state-of-the-art neural module network approach by over 10 points. ProTo can also generalize to unseen programs, again verifying the compositional generalization ability of our neural-symbolic transformer model [24, 20]. Besides, ProTo is more data-efficient than MMN [15]. We also found that ProTo is much more effective than the recent learning-to-execute approach IPA-GNN [10].

#### 5.2 Program-guided Policy Learning

Task Description Program-guided policy learning requires the agent to learn a policy perform tasks following a given program [78]. We denote this task as a tuple  $(S^p, \Gamma^p, \mathcal{O}^p, \mathcal{G}^p)$ where p stands for the policy learning task. Since we are experimenting on a grid-world environment, the specification  $s \in \mathcal{S}^p$  is the feature embeddings of  $N_g$  objects placed in  $N_g$ grids. Unlike the visual reasoning task, the specification is updated by the environment at each timestep  $\tau$  after the agent takes an action. The design of the program space  $\Gamma^p$  follows [78]. The output space  $\mathcal{O}^p$  consisting of several types: (1) Boolean results (True or False); (2) Motor Actions (e.g. Up); (3) Interactive Actions (e.g. Mine and Build). Note the agent can only interact with the grid it stands on. In this task, the agent should learn from a reward signal  $\mathcal{L}_{R}$ (described in Sec 4.4) while we also experiment applying the dense supervision. The goal  $\mathcal{G}^p$  is to maximize the task completion rates [78].

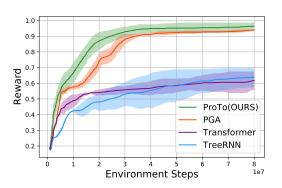


Figure 3: Training curves on the 2D Minecraft environments in comparison to several baselines. Both mean and standard errors over ten random agents are shown in the figure.

**Experiment Details** Following [74, 78], we conduct experiments on a 2D Minecraft Environment<sup>3</sup>. Programs are sampled from the DSL and divided into training and testing splits (4000 for training and 500 for testing). For each instance, the agent must follow a given program to navigate the grid world, mine resources, sell mined resources from its inventory, or place marks. The baselines include Program-guided Agent (PGA) [78], the naïve Transformer [83], and TreeRNN [79]. PGA separately learns perception and policy modules. Transformer and TreeRNN encode the input program in a token by token manner and output an action distribution. We ensure that the number of parameters for different methods is comparable. We use the same manner of encoding the objects in the grid into features as [78], which are projected to d-dimension features via an MLP. The policy is optimized via the actor-critic (A2C) algorithm [50], and we use the same policy learning hyperparameters with PGA [78], which are detailed in the Appendix D.2 for reference. When using dense supervision, the ground-true execution traces come from a hard-coded planner. More details are in the Appendix D.2.

Training Curves, Testing Results and Visualization We first show the training curves under the RL target in Figure 3. We observe that ProTo surpasses Program-guided Agent (PGA) [78],

<sup>&</sup>lt;sup>3</sup>The implementation of the environment, the dataset, and the baselines are provided by the authors of [78].

Table 4: Task completion rates on 2D MineCraft under different test settings. We repeat each experiments on 10 different random seeds and we show both averaged rates and their standard deviations. Baseline numbers are slightly different from [78] due to random noises.

Supervision	RI	RL Target			
Model	Transformer [83]	PGA [78]	ProTo	PGA[78]	ProTo
Standard Testing	50.1±3.2	94.2±0.8	97.3±2.1	96.9±0.9	99.1±0.5
Longer Programs	$41.2 \pm 3.5$	$86.1 \pm 0.9$	$91.2 \pm 3.3$	$92.1\pm0.7$	$94.4 {\pm} 0.8$
Complex Programs	$40.8{\pm}1.8$	$89.7 \pm 0.3$	$95.0 \pm 2.5$	91.2±0.5	$96.3 \pm 1.0$

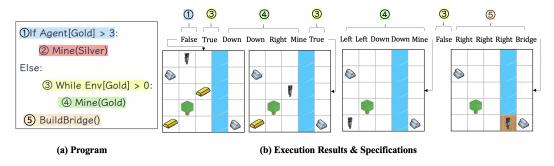


Figure 4: An example of result on the 2D Minecraft environment. The given program is shown in (a). Each timestep's execution results and specifications are shown in (b) top and (b) bottom, respectively. Due to space limitations, we only show some specifications along the timeline, and the arrows in (b) denote the places of the specifications in the timeline.

which demonstrates the power of leveraging disentangled program guidance in transformers. The fact that ProTo outperforms the vanilla end-to-end transformer by a large margin demonstrates the effectiveness of explicitly leveraging program structure guidance.

We test the trained agent in different settings. Despite the Standard Testing split offered by [78], we sample two more splits from the DSL while ensuring the testing cases are not seen in the training split: Longer Programs and Complex Programs. All programs in Longer Programs contain more than eighty tokens, while all programs in Complex Programs include more than four If or While tokens. Furthermore, we add execution losses on the training split and test the baseline method PGA and our method. The results on the test splits are shown in Table 4. We find that ProTo performs better than PGA [78] on all testing settings. ProTo scales better than PGA to longer and complex programs, demonstrating the strong ability of ProTo to leverage the program structure. We also observe that ProTo has superior performance when dense execution supervision is provided. A demonstration of the test split is provided in Figure 4, where we observe ProTo successfully learns to execute the program and develops a good policy to follow the program guidance.

#### 6 Conclusion and Future Work

In this paper, we formulated program-guided tasks, which asked the agent to learn to interpret and execute the given program on observed specifications. We presented the Program-guided Transformer (ProTo), which addressed program-guided tasks by executing the program in a hidden space. ProTo provides new state-of-the-art performance versus previous dataset-specific methods in program-guided visual reasoning and program-guided policy learning.

Our work suggests multiple research directions. First, it's intriguing to explore more advanced and challenging program-guided tasks, such as program-guided embodied reasoning [21] and program-guided robotic applications [67]. Second, we are learning separate parameters for different tasks, while building general and powerful program executors across tasks with shared parameters is very promising [43, 88, 86]. Additionally, improving transformer executors with more hierarchy [58] and better efficiency [94] is a meaningful future direction.

# 7 Acknowledgement

We thank Shao-Hua Sun for sharing his codes to us. This work is supported in part by the DARPA LwLL Program (contract FA8750-19-2-0201).

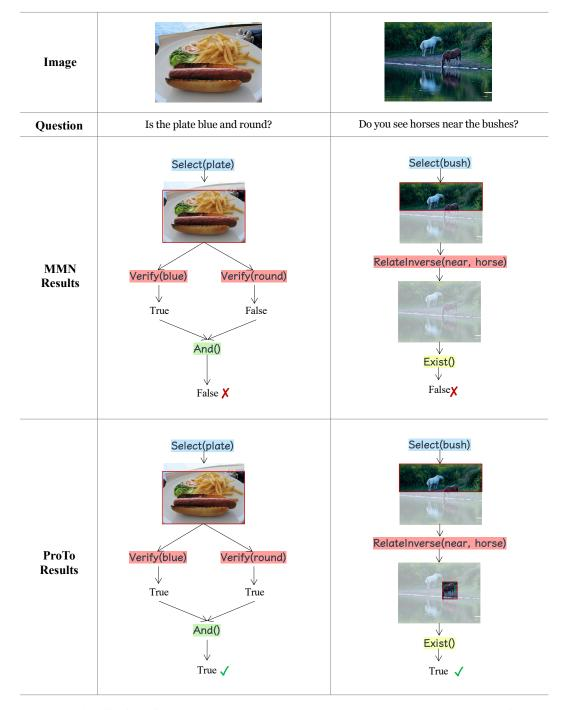


Figure 1: Visualization of validation results on the GQA dataset (Part 1). We use the green tick and the red cross to denote right and wrong reasoning result respectively. The MMN approach fails both examples while ProTo successfully addresses them.

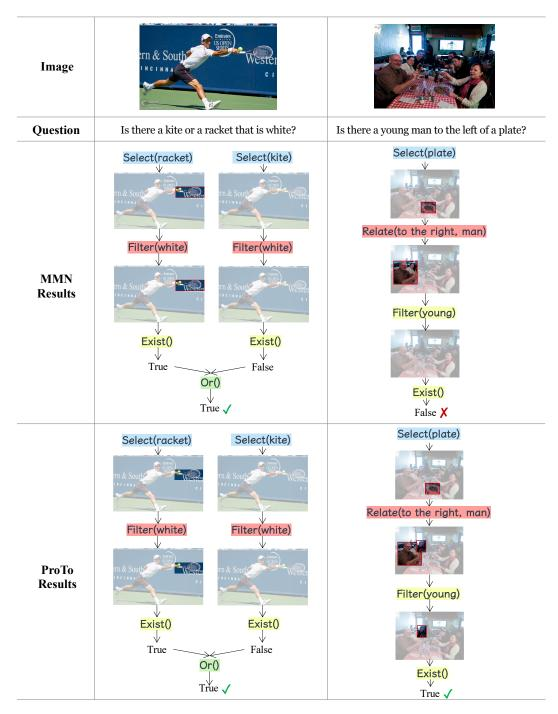


Figure 2: Visualization of validation results on the GQA dataset (Part 2). We use the green tick and the red cross to denote right and wrong reasoning results, respectively. Both models predict the correct answer in the first example, and the reasoning traces are the same. For the second example, our model gets the correct answer, but the MMN baseline fails.

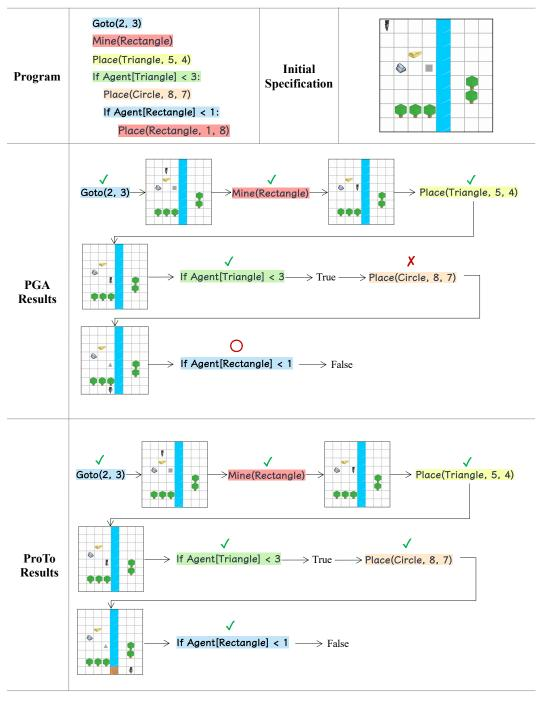


Figure 3: Visualization of test results on the Minecraft environment in comparison to program-guided agent [78] (Part 1). Due to space limitations, we omit the middle steps for executing routines and directly show the execution results of routines. We use the green tick and the red cross to denote right and wrong reasoning results, respectively. Additionally, we use a red circle to indicate that the agent has failed some routine (therefore, the program execution is failed). We observe that the ProTo agent can build a bridge to cross a river to place a circle on the other side of the river, but PGA fails to do so.

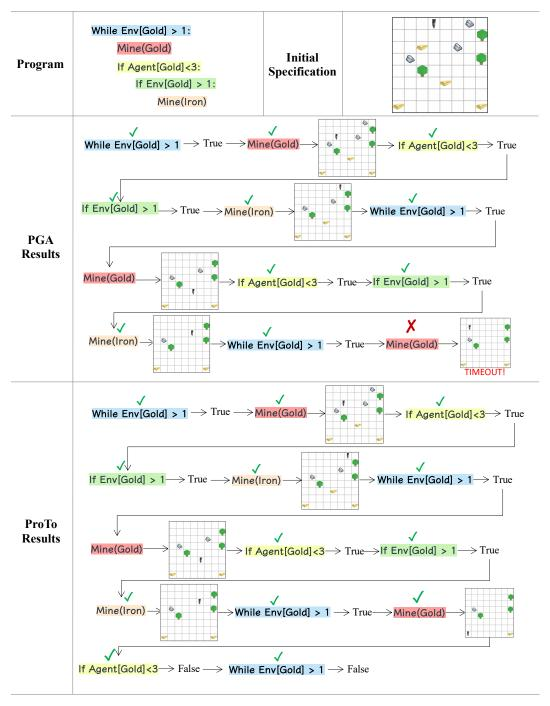


Figure 4: Visualization of test results on the Minecraft environment in comparison to program-guided agent [78] (Part 2). Due to space limitations, we omit the middle steps for executing routines and directly show the execution results of routines. We use the green tick and the red cross to denote right and wrong reasoning results, respectively. We observe that the ProTo agent can mine the gold in the corner, but PGA fails to do so within the time constraint.

#### A Extended Related Work

**Transformers with Masked Attention** We notice a few transformer-based architectures adopt masked attention to achieve different goals. First, the masked self-attention [83] is adopted to restrict the model from seeing subsequent positions of tokens for machine translation. Second, mask attention networks [28] uses mask matrices to enforce the localness modeling ability of transformers. Third, in the vision domain, attention masks are used to highlight specific classes of visual content (e.g., foreground objects) [75, 87]. One concurrent unpublished work [33] uses masked attention to model data flow relationship for source code summarization.

**Neural Symbolic Learning** The goal of neural symbolic learning is to pursue a coherent, unified view of symbolic logic-based computation and neural computation [9, 34, 35]. Previous neural symbolic systems involve visual reasoning [93, 63], logic induction [62], and reading comprehension [19]. We propose to leverage transformer architecture to integrate perception, reasoning, and decision. We believe transformer architecture would advance neural-symbolic systems because of its ability of compositional representation learning.

#### **B** Program Details

In this section, we provide more details of the programs on two experimented tasks.

#### **B.1** Program-guided Visual Reasoning

All types of routines on the GQA dataset [46] are provided in Table 8. No loop or branching routines exist in the GQA datasets. In the GQA dataset, the entrance routine is the first routine in the program, and the exiting routine is the last routine of the program, which would produce the final answer to the program. Some types of routines may use more than one inputs.

There are three types of program inputs and outputs (execution results). The first type is Objects, which is a probabilistic distribution over detected objects [63]. The second type is Boolean that is either True or False. Finally, the Answer type is a distribution over all answer candidates. We acquire the ground true execution results by executing ground true programs on the ground true scene graphs. Since the dimensions of results for different types of routines are different, we use MLPs with different output dimensions to decode the result embeddings of different routines. Note that ProTo executes the program in a latent space, so no explicit inputs are directly sent to ProTo. Only latent embeddings are sent into ProTo. The latent result embeddings are grounded to the explicit results via execution losses.

All the routines on the GQA datasets are single-step routines, which are finished via only a single forward step. In other words, we always update the pointer at each execution step.

#### **B.2** Program-guided Policy Learning

We list different types of routines on the 2D Minecraft datasets in Table 5. In this dataset, the entrance routine is the first routine in the program, and the exiting routines are routines that might be executed at the end of the program execution <sup>4</sup>.

All routines in 2D Minecraft datasets take the specification as input and output either actions or Boolean results. The actions can either be motor actions or interactive actions as described in Sec 5.2 of the main text. Like the GQA experiments, we also use MLPs with different output dimensions to decode the results embeddings.

The list of ending conditions is also provided in Table 5. Note that the PGA baseline [78] uses the same set of end conditions.

We visualize the distribution of program lengths on both GQA and Minecraft in Figure D6.

<sup>&</sup>lt;sup>4</sup>In branching cases, the last routines of both branches are possibly executed, so they are all exiting routines.

# C Algorithm Details

#### C.1 Derive Parents of Routines

For the GQA dataset, the parents of routines are provided in the ground truths. For example, in the Figure 2 of main text, the parents of the third routine (Verify\_relation(left)) are the first routine (Select(bag)) and the second routine (Select(wine)).

For the Minecraft dataset, the parent of one routine is the previously executed routine. Each routine only depends on the previous routine, and no routines rely on more than one routine.

#### **C.2** Parallel Execution

Since ProTo is a transformer-like [83] architecture, it has a promising ability to execute many routines in parallel when they have no result dependency. A typical example is shown in Figure C5. The parallel version of algorithms is shown in Algorithm 3 and Algorithm 4. We adopt a vector of pointers **p** to point to different routines executed in parallel.

The semantic guidance remains the same as Eq. 1. We revise the structure guidance P to support executing many routines in one time as the following equation:

$$\mathbf{P}^{t(\tau)}[i][j] = \begin{cases} 0 & \text{if } (\exists p \in \mathbf{p}, \text{ s.t. } P_j \in \operatorname{Parents}(P_p) \text{ and } P_i = P_p) \text{ or } (i = j), \\ -\infty & \text{else.} \end{cases}$$
 (6)

Parallel execution is only enabled in the GQA experiments. On the Minecraft datasets, there is only one agent who needs to perform all the required tasks. So the routines in the Minecraft experiments can not be executed in parallel. We expect this parallel execution feature can be tested on a multi-agent environment [56] in the future.

Note that in the main text, we explain our approach sequentially for ease of understanding.

```
Algorithm 3: ProTo Execution in Parallel
                                                             Algorithm 4: ParaUpdatePointer(\mathbf{p}, o^{(\tau)})
   Result: Execution results \{o^{(\tau)}\}_{\tau=1}^T
                                                          1 if parallel routines finishes execution then
1 Initialize \tau = 0 and a pointer;
                                                                 Merge pointers p.
2 Build \mathbf{P}^s according to Eq. 1;
                                                            for one pointer p in p do
3 while not reach an exiting routine do
                                                                 if P_p does not finish execution then
       Observe s^{(\tau)} and set \tau = \tau + 1:
4
                                                                      return
                                                          5
                                                                 if P_p is an If-routine then
       if there are routines that can be
                                                          6
5
         executed in parallel then
                                                                      Point p to the first routine in the T/F
                                                          7
                                                                       branch if the result of P_p is T/F;
            Spawn a vector of pointers p to
             point to those routines;
                                                                 else if P_p is a While-routine then
                                                          8
                                                                      Point p to the first routine
       Build \mathbf{P}^{t(\tau)} according to Eq. 6;
7
                                                                       inside/outside the loop if the result
                                                                       of P_n is T/F;
        ProToInfer(s^{(\tau)}, \mathbf{P}^s, \mathbf{P}^{t(\tau)}, \mathbf{p});
                                                                 else if P_p ends a loop then
                                                          10
       Output o^{(\tau)};
                                                                      Point p to the loop condition routine.
                                                          11
       ParaUpdatePointer(\mathbf{p}, o^{(\tau)});
10
                                                          12
11 end
                                                                      Point p to the subsequent routine;
                                                          13
                                                          14
                                                                 end
                                                          15 end
```

# D Experimental Details and Further Results

In this section, we provide more details and further results on two experimented tasks.

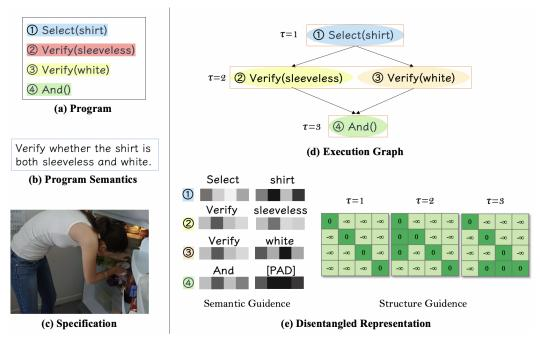


Figure C5: An example of ProTo parallel execution. We show the program and its semantics in (a) and (b). The specification is shown in (c). We show the execution flow in (d) where we can see we execute two routines at  $\tau=2$ . In (e), we show the semantic guidance and the structure guidance of ProTo execution process.

#### D.1 Program-guided Visual Reasoning

#### **D.1.1** Program Synthesis Model

We adopt a simple transformer-based seq2seq model [83] to translate a natural language question into a program. Both the encoder and the decoder of the seq2seq model are composed of six identical self-attention layers with hidden feature dimensions  $d_h = 512$ . The head number is eight.

The input question is encoded in a token-by-token manner via a learnable dictionary  $\phi_q$ . We turn the ground true program into a sequence by traversing the program tree via pre-order traverse. Segment tokens [SEG] are added between two routines. The predicted sequential program can be recovered via a reverse way. We used beam search with a beam size of 4 and length penalty  $\alpha=0.6$  [83]. The validation accuracy of this model is 98.1%.

#### **D.1.2** Program Representation

In the semantic part of the program, we set  $d_m = 256$ , L = 8 and d = 2048. In the implementation of the structure part, we use  $-1 \times 10^9$  as the negative infinity, which is the same as the standard implementation of masked attention in transformers [83].

#### **D.1.3** Visualizations

We provide more visualization of ProTo on the validation datasets in comparison to the concurrent work meta module networks (MMN) [15]. The implementation and hyperparameters of meta module networks follow their official code. Specifically, for the Objects types of results, we visualize the predicted object with a probability p>0.5. For the results with type Boolean or Answer, we present the choice with maximum probability. The visualizations are shown in Figure 1 and Figure 2.

#### D.1.4 Details of the GAT Encoding

During the ablation study, we compare our model to graph attention networks (GAT) [84]. The node features are semantic embeddings of routines, and the edges represent message passing relationships.

Specifically, the node features are constructed via a concatenation of word embeddings, which is the same as Eq. 1. The embedding dimension is the same as ProTo. One edge exists between a routine and its parents as in Eq. 2. Note that since the GQA programs do not have conditional routines such as While and If, the edges are determined before execution. The routine embeddings are fed to two cross-attention modules to fuse information of result embeddings and specifications following Eq 3 and Eq 5. We also use an MLP to decode the latent results to get explicit routine results.

The GAT model consists of three layers, where each layer has eight attention heads with 256 features, following by an ELU nonlinearity.

#### **D.1.5** Details of Generalization Experiments

Purpose of Collecting Additional Human-written Programs We have the following reasons for collecting the human-written programs. First, we are curious whether humans can communicate with machines via programs, which has not been done by previous work before. Second, the GQA questions and programs are synthetic, and many of the programs are awkward (e.g., with many unnecessary modifiers such as "the baked good that is on the top of the plate that is on the left of the tray"). Third, the GQA test split programs are not publicly available, and the translated programs from the questions may be inaccurate. Since the validation split has been used for parameter tuning, we wish to benchmark program-guided visual reasoning on the collected independent data points. Forth, this small-scale dataset lays the ground for the construction of our novel dataset for program-guided tasks.

**GQA-Humam-Program Dataset Collection Process** For the Human Program Guidance experiments, we create the GQA-Humam-Program dataset to diagnose whether humans can guide the reasoning process via programs. We employ five volunteers to write 500 programs and answers on the GQA validation dataset. The estimated hourly wage is ten dollars, and the total amount spent on volunteers is two thousand dollars. A parser checks the written programs to ensure that they follow the domain specification language of GQA. We encourage the volunteers to write longer and more complex programs. Two volunteers cross-check the correctness of programs and answers. For fairness of comparison, we retrain the meta neural module networks [15] on the training split of GQA while preventing it from seeing the natural language questions. The screenshot of the data collection tool is provided in Figure D7.

**Rationale Behind Unseen Programs Experiments** In the experiments of Unseen Programs, the models are required to learn combinatorial word-level semantics to execute unseen programs. The training set contains verify\_size and filter\_shape, the models may generalize compositionally to the unseen program verify\_shape.

**Restricted Data Regime Experiments** We repeat for three random seeds and found the standard deviation of the results is smaller than 2%.

#### **D.1.6** Computational Resources

We train our model and the baselines on a 48 core Ubuntu 16.04 Linux server with eight Nvidia Titan-X GPU. The CPU is Intel Silver 4116 CPU @ 2.10GHz. The total training time is around 48 hours.

### **D.1.7** License and Permissions

The GQA dataset is built upon Visual Genome [52], which is under Creative Commons Attribution 4.0 International License. The GQA dataset is publicly available so that we can use it for research purposes. The GQA dataset is used in many published literature [46, 44], and we do not found offensive content in this dataset.

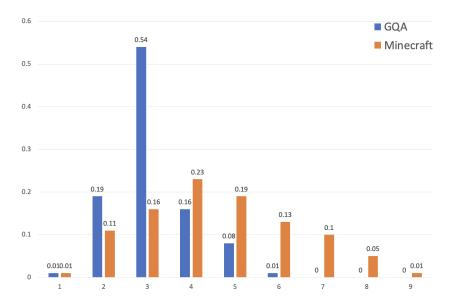


Figure D6: The program length distribution on the GQA and the Minecraft dataset.

#### D.2 Program-guided Policy Learning

#### **D.2.1** Environment Details

The major environmental resources that the agent can interact with are gold, wood, or iron. The environment may contain a river, and the agent cannot go across unless a bridge is built. The size of the grid world ranges from five to eight. There could be two to four merchants in the environment. The environment is randomly initialized, and the agent is also randomly initialized while ensuring the program can be finished. If the agent fails to finish the program within 300 timesteps, the execution would be terminated (timeout).

#### D.2.2 A2C and Hyper-parameters

We use the same implementation of the A2C algorithm as [78] (provided by its authors). The A2C algorithm uses a learning rate of  $1\times 10^{-3}$ , 64 environments running in parallel with 64 number of workers. The number of roll-out steps for each update is five. The agent is trained for  $10^7$  timesteps. The balance of the entropy regularization term is  $\beta=0.1$ .

#### **D.2.3** More Visualizations

We provide more visualizations of the results on the test splits in Figure 3 and Figure 4.

# **D.2.4** Architecture Details and Computational Costs

We list the computational costs and details of ProTo and the baselines in Table 6.

The server that we used is the same as the GQA experiments, but we only use a single GPU in the Minecraft experiments following [78]. The total training time is around 80 hours.

# D.2.5 Details about the Planner Used in Dense Supervision

We create a planner to generate ground true execution traces to train the ProTo baselines with full supervision. The planner uses a hard-coded interpreter to parse the programs. For all the actions that need navigation, the planner uses an A\* search algorithm [26] to find the shortest path. For the Bridge, Mine and Sell action, we would find the nearest river, the nearest item or the nearest merchant. For the If and While routines, the planner uses the symbolic information in the environment (e.g. env[gold]=3) to decide whether the conditions are satisfied.

		GQA-Hum	iam-i rogram	Construction		
(1) The prog (2) The answ	e a program abou gram should follo wer should be in gram should be o	ow GQA domai GQA answer v	n-specific langu ocabulary.	age.	answer to the progi	ram. Note:
1						
				-		
C		9	1			
- 0.5				11.61		
				S. 18		
				11		
			454			
Provide a p	program about the	he above image	a. *			
Provide a p	program about the		a. *	Me.	Arguments	
Provide a p			a. *		Arguments	
Provide a p			a. *		Arguments	
Provide a p			». *		Arguments	
Provide a p					Arguments	
		э Туре			Arguments	
	Routine	э Туре			Arguments	
2.Give the	Routine	e Type			Arguments	
2.Give the	Routine	e Type			Arguments	

Figure D7: Screenshot of the UI for the construction of the GQA-Humam-Program dataset. The submitted programs are checked by the parser and the collected answers are cross-checked by two more annotators.

#### **D.2.6** License and Permissions

The Minecraft dataset is under Creative Commons Attribution 4.0 International License. We acquire this dataset and its license from the authors of [78]. Since it's a synthetic dataset, we don't think it has offensive content.

# E Additional Discussions about the Neural-Symbolic Baselines

The comparison between different neural symbolic approaches is a significant aspect of our work. On the first domain of visual reasoning, our paper shows that a mixed parametric neural-symbolic model would outperform pure symbolic non-parametric executors (Table 2). On the second domain of

Table 5: All types of routines in the domain-specific language of the 2D MineCraft dataset [78]. We use Spec. to denote specification. Some routines require many arguments, which are numbered by integers with brackets (e.g., (1), (2), etc.).

Туре	Arguments	Input	Output	Semantics and Ending Conditions
Mine	Triangle, circle, rectangle, gold, wood, or iron	Spec.	Action	Go to the item and pick it up. Ended when the action "Mine" is predicted and the agent successfully mined a gold.
BuildBridge	-	Spec.	Action	Go to the river and build a bridge. Ended when the action "Bridge" is predicted and the agent successfully builds a bridge.
Goto	Coordinates	Spec.	Action	Go to the coordinates. Ended when the agent reaches the target.
Place	(1) Triangle, circle or rectangle (2) Coordinates	Spec.	Action	Place the object on the specified coordinates. Ended when the action "Place" is predicted.
Sell	Triangle, circle, rectangle, gold, wood, or iron	Spec.	Action	Go to the merchant and sell mined items. Ended when the action "Sell" is predicted.
If/If-Else	<ul> <li>(1) Agent, env, or is_there</li> <li>(2) Gold, wood, iron,</li> <li>bridge, river, merchant,</li> <li>wall, or flat</li> <li>(3) Operators</li> <li>(&gt;,≥,=,&lt;,≤)</li> <li>(4) Number</li> </ul>	Spec.	Boolean	Perform branching based on the condition in the if- clause. Ended in a single execution step.
While	<ul> <li>(1) Agent, env, or is_there</li> <li>(2) Gold, wood, iron,</li> <li>bridge, river, merchant,</li> <li>wall, or flat</li> <li>(3) Operators</li> <li>(&gt;, ≥, =, &lt;, ≤)</li> <li>(4) Number</li> </ul>	Spec.	Boolean	Perform looping based on the condition in the while- clause. Ended in a single execution step.

Minecraft, we have compared neural baselines (Table 4). We also have a pure symbolic (non-learning) method: the planner. The advantages of the learned executor beyond the symbolic planner are as follows.

First, the hard-coded planner requires a lot of ad-hoc engineering work to handle complex cases. But our method can learn from a sparse reward signal. For example, our method can learn to build a bridge to cross the river to fetch gold on the other side of the river without explicit supervision (just given a reward signal). However, a planner needs to handle this case with special treatment.

Second, we experiment on Minecraft to validate the ability of ProTo to generalize across unseen routines. Specifically, we remove a routine from the training split (e.g., Mine(Gold)) and test on programs that contain the removed routine. This experiment validates the compositional generalization ability (e.g., generalize to Mine(Gold) after seeing Is\_there(gold) and Mine(Silver)). Only a

Table 6: Architecture details of ProTo and the baselines on the 2D MineCraft dataset.

Model	Parameters	Architecture Details
ProTo	1.30M	Eight attention heads with an intermediate size of 64; shared computation between routines; the state map is encoded via a two-layer MLP with hidden size 256 and output size $d=2048$ ; the inventory is encoded via another two-layer MLP with hidden size 128 and output size $d=2048$ ; the inventory feature is added to the state map to produce the final specification feature; the output MLP is also a two-layer MLP with hidden size 256.
PGA	1.21M	The state map is encoded via a batch of CNNs with channel sizes of 32, 64, 96, and 128. Each convolutional layer has kernel size three and stride 2, which is followed by ReLU nonlinearity. The inventory is encoded via a two-layer MLP with a channel size of 256. The goal is encoded via a two-layer MLP with a channel size of 64. The features are fused via a modulation mechanism proposed by PGA [78].
Vanilla Transformer	2.63M	Two attentional layers stacked, with eight attention heads, a hidden size of 128, and an intermediate size of 256.
Tree-RNN	0.51M	Program embeddings are of dimension 128. Attention LSTM size of 128. Tree-RNN uses a composition module to aggregate all the children representation of a node, which is of size [128 × 128], and output projection weights of size [128 × 128], with a bias of size 128. The program embeddings are average pooled across one routine so that each routine will be mapped to a fixed dimension. The composition layer is applied when combining pooled embedding from all the children of a node.

reward signal is used for training. Other experimental details are the same as described in Sec 5.2. The planner is set to choose a random legal action when meeting an unseen routine). The results on the validation dataset are presented in Tab 7.

Third, the planner cannot scale up to a large number of states. A planner cannot work well on a large-scale scenario such as the game GO [73].

Forth, the planner can never work on raw image observations. Note our transformer-based architecture can work on raw image input after dividing the observation into patches [25] or detecting objects in the raw image. But the symbolic planner has no way to work on raw image inputs.

#### **F** Limitations

Despite our contributions to task formulation and ProTo models, our work has several limitations. First, since the program-based approaches need to leverage the program guidance and dense supervision, it cannot easily leverage large-scale datasets for self-supervised pretraining [60]. We would work on building large-scale datasets with program annotations to alleviate this limitation. Second,

Table 7: Comparison between the generalization ability of the planner and ProTo on the Minecraft dataset.

Removed Routine	Planner Acc	ProTo Acc
Mine(Gold)	11.4	59.3
<pre>Is_there(River)</pre>	43.8	65.6
Agent[Silver]	46.2	77.1

we hypothesize that one can still improve proTo's architecture design since the community has not exploited the power of transformers. We would incorporate recent advances in transformers [58, 94] to improve ProTo. Furthermore, we could conduct more ablation studies to reveal the importance of different components in ProTo.

# **G** Broader Impact

Our findings provide a simple yet effective approach to address program-guided tasks. Potentially, people may leverage ProTo models to instruct robots via programs [67]. However, the learned executors may be attacked by adversarial training [61]. And instructing machines via programs might require humans to have more advanced knowledge (e.g., knowing the basic concepts of programs and how to follow program syntax). Therefore, those of a low educational level may not be able to leverage the benefits of our approach, which might aggravate social inequalities.

Table 8: All types of routines in the domain-specific language of the GQA dataset [46].

Type	Arguments	Input	Output	Semantics
Select/Filter	Position, color, material, shape, or activity	Objects	Objects	Filter out a set of objects by the positions, colors, etc from the input objects.
Choose	Name, scene, color, shape, position or attributes	Objects	Answer	Choose one answer (e.g., name, scene, color) from given answer candidates.
Verify	Color, shape, scene, or relation	Objects	Boolean	Verify whether the given concepts (e.g., color, shape) holds true for the input objects.
Relate InverseRelate	Name, or attributes	Objects	Objects	Filter out a set of objects that have the relation concept (e.g., names, attributes) with the input objects.
Query	Name, color, shape, scene or position	Objects	Answer	Query the concept (e.g., name, color) of the input objects.
Common	Color, or material	Two objects	Answer	Query the common concepts (e.g., color, material) of the input objects.
Different	Name, color, or material	Two objects	Boolean	Return whether the concepts of the objects (e.g., name, color) are different.
Same	Name or color	Two objects	Boolean	Return whether the concepts of the objects (e.g., name, color) are same.
And	-	Two booleans	Boolean	Return whether the two input booleans are both True.
0r	-	Two booleans	Boolean	Return whether one of the two input conditions is True.
Exist	-	Objects	Boolean	Return whether the input object set is not empty.

#### References

- [1] Frances E Allen. Control flow analysis. ACM Sigplan Notices, 5(7):1–19, 1970.
- [2] Peter Anderson, Xiaodong He, Chris Buehler, Damien Teney, Mark Johnson, Stephen Gould, and Lei Zhang. Bottom-up and top-down attention for image captioning and visual question answering. In Proceedings of the IEEE conference on computer vision and pattern recognition, pp. 6077–6086, 2018.
- [3] Peter Anderson, Qi Wu, Damien Teney, Jake Bruce, Mark Johnson, Niko Sünderhauf, Ian Reid, Stephen Gould, and Anton Van Den Hengel. Vision-and-language navigation: Interpreting visually-grounded navigation instructions in real environments. In *Proceedings of the IEEE Conference on Computer Vision* and Pattern Recognition, pp. 3674–3683, 2018.
- [4] David Andre and Stuart J Russell. Programmable reinforcement learning agents. PhD thesis, University of California, Berkeley, 2003.
- [5] Stanislaw Antol, Aishwarya Agrawal, Jiasen Lu, Margaret Mitchell, Dhruv Batra, C Lawrence Zitnick, and Devi Parikh. Vqa: Visual question answering. In *Proceedings of the IEEE international conference on computer vision*, pp. 2425–2433, 2015.
- [6] Brenna D Argall, Sonia Chernova, Manuela Veloso, and Brett Browning. A survey of robot learning from demonstration. *Robotics and autonomous systems*, 57(5):469–483, 2009.
- [7] Andrew G Barto and Sridhar Mahadevan. Recent advances in hierarchical reinforcement learning. *Discrete* event dynamic systems, 13(1):41–77, 2003.
- [8] Osbert Bastani, Yewen Pu, and Armando Solar-Lezama. Verifiable reinforcement learning via policy extraction. *arXiv preprint arXiv:1805.08328*, 2018.
- [9] Tarek R. Besold, Artur S. d'Avila Garcez, Sebastian Bader, Howard Bowman, Pedro M. Domingos, Pascal Hitzler, Kai-Uwe Kühnberger, Luís C. Lamb, Daniel Lowd, Priscila Machado Vieira Lima, Leo de Penning, Gadi Pinkas, Hoifung Poon, and Gerson Zaverucha. Neural-symbolic learning and reasoning: A survey and interpretation. *CoRR*, abs/1711.03902, 2017. URL http://arxiv.org/abs/1711.03902.
- [10] David Bieber, Charles Sutton, Hugo Larochelle, and Daniel Tarlow. Learning to execute programs with instruction pointer attention graph neural networks. CoRR, abs/2010.12621, 2020. URL https://arxiv.org/abs/2010.12621.
- [11] Paul Booth. An introduction to human-computer interaction (psychology revivals). Psychology Press, 2014.
- [12] Rudy Bunel, Matthew Hausknecht, Jacob Devlin, Rishabh Singh, and Pushmeet Kohli. Leveraging grammar and reinforcement learning for neural program synthesis. arXiv preprint arXiv:1805.04276, 2018.
- [13] Nicolas Carion, Francisco Massa, Gabriel Synnaeve, Nicolas Usunier, Alexander Kirillov, and Sergey Zagoruyko. End-to-end object detection with transformers. In *European Conference on Computer Vision*, pp. 213–229. Springer, 2020.
- [14] David Chen and Raymond Mooney. Learning to interpret natural language navigation instructions from observations. In *Proceedings of the AAAI Conference on Artificial Intelligence*, volume 25, 2011.
- [15] Wenhu Chen, Zhe Gan, Linjie Li, Yu Cheng, William Wang, and Jingjing Liu. Meta module network for compositional visual reasoning. In *Proceedings of the IEEE/CVF Winter Conference on Applications of Computer Vision*, pp. 655–664, 2021.
- [16] Xinyun Chen, Chang Liu, Richard Shin, Dawn Song, and Mingcheng Chen. Latent attention for if-then program synthesis. *arXiv preprint arXiv:1611.01867*, 2016.
- [17] Xinyun Chen, Chang Liu, and Dawn Song. Towards synthesizing complex programs from input-output examples. *arXiv preprint arXiv:1706.01284*, 2017.
- [18] Xinyun Chen, Chang Liu, and Dawn Song. Execution-guided neural program synthesis. In *International Conference on Learning Representations*, 2018.
- [19] Xinyun Chen, Chen Liang, Adams Wei Yu, Denny Zhou, Dawn Song, and Quoc V Le. Neural symbolic reader: Scalable integration of distributed and symbolic representations for reading comprehension. In International Conference on Learning Representations, 2019.
- [20] Xinyun Chen, Chen Liang, Adams Wei Yu, Dawn Song, and Denny Zhou. Compositional generalization via neural-symbolic stack machines. *arXiv* preprint arXiv:2008.06662, 2020.

- [21] Abhishek Das, Samyak Datta, Georgia Gkioxari, Stefan Lee, Devi Parikh, and Dhruv Batra. Embodiedquestionanswering. In *Proceedings of the IEEE Conference on Computer Vision and Pattern Recognition*, pp. 1–10, 2018.
- [22] Jacob Devlin, Rudy Bunel, Rishabh Singh, Matthew Hausknecht, and Pushmeet Kohli. Neural program meta-induction. arXiv preprint arXiv:1710.04157, 2017.
- [23] Jacob Devlin, Jonathan Uesato, Surya Bhupatiraju, Rishabh Singh, Abdel-rahman Mohamed, and Pushmeet Kohli. Robustfill: Neural program learning under noisy i/o. In *International conference on machine learning*, pp. 990–998. PMLR, 2017.
- [24] Jacob Devlin, Ming-Wei Chang, Kenton Lee, and Kristina Toutanova. Bert: Pre-training of deep bidirectional transformers for language understanding. *arXiv* preprint arXiv:1810.04805, 2018.
- [25] Alexey Dosovitskiy, Lucas Beyer, Alexander Kolesnikov, Dirk Weissenborn, Xiaohua Zhai, Thomas Unterthiner, Mostafa Dehghani, Matthias Minderer, Georg Heigold, Sylvain Gelly, et al. An image is worth 16x16 words: Transformers for image recognition at scale. arXiv preprint arXiv:2010.11929, 2020.
- [26] František Duchoň, Andrej Babinec, Martin Kajan, Peter Beňo, Martin Florek, Tomáš Fico, and Ladislav Jurišica. Path planning with modified a star algorithm for a mobile robot. *Procedia Engineering*, 96:59–69, 2014
- [27] Kevin Ellis, Daniel Ritchie, Armando Solar-Lezama, and Joshua B Tenenbaum. Learning to infer graphics programs from hand-drawn images. *arXiv* preprint arXiv:1707.09627, 2017.
- [28] Zhihao Fan, Yeyun Gong, Dayiheng Liu, Zhongyu Wei, Siyuan Wang, Jian Jiao, Nan Duan, Ruofei Zhang, and Xuanjing Huang. Mask attention networks: Rethinking and strengthen transformer. arXiv preprint arXiv:2103.13597, 2021.
- [29] John K Feser, Marc Brockschmidt, Alexander L Gaunt, and Daniel Tarlow. Differentiable functional program interpreters. arXiv preprint arXiv:1611.01988, 2016.
- [30] Richard E Fikes and Nils J Nilsson. Strips: A new approach to the application of theorem proving to problem solving. Artificial intelligence, 2(3-4):189–208, 1971.
- [31] Roy Fox, Richard Shin, Sanjay Krishnan, Ken Goldberg, Dawn Song, and Ion Stoica. Parametrized hierarchical procedures for neural programming. *ICLR* 2018, 2018.
- [32] Daniel Fried, Ronghang Hu, Volkan Cirik, Anna Rohrbach, Jacob Andreas, Louis-Philippe Morency, Taylor Berg-Kirkpatrick, Kate Saenko, Dan Klein, and Trevor Darrell. Speaker-follower models for vision-and-language navigation. arXiv preprint arXiv:1806.02724, 2018.
- [33] Shuzheng Gao, Cuiyun Gao, Yulan He, Jichuan Zeng, Lun Yiu Nie, and Xin Xia. Code structure guided transformer for source code summarization. CoRR, abs/2104.09340, 2021. URL https://arxiv.org/ abs/2104.09340.
- [34] Artur d'Avila Garcez, Marco Gori, Luis C Lamb, Luciano Serafini, Michael Spranger, and Son N Tran. Neural-symbolic computing: An effective methodology for principled integration of machine learning and reasoning. arXiv preprint arXiv:1905.06088, 2019.
- [35] Artur SD'Avila Garcez, Luis C Lamb, and Dov M Gabbay. Neural-symbolic cognitive reasoning. Springer Science & Business Media, 2008.
- [36] Felix A Gers, Jürgen Schmidhuber, and Fred Cummins. Learning to forget: Continual prediction with lstm. Neural Computation, 1999.
- [37] Alex Graves, Greg Wayne, and Ivo Danihelka. Neural turing machines. arXiv preprint arXiv:1410.5401, 2014.
- [38] Sumit Gulwani. Program synthesis. Software Systems Safety, pp. 43-75, 2014.
- [39] Stevan Harnad. Grounding symbols in the analog world with neural nets. Think, 2(1):12–78, 1993.
- [40] Jonathan Ho and Stefano Ermon. Generative adversarial imitation learning. *arXiv preprint* arXiv:1606.03476, 2016.
- [41] Ronghang Hu, Jacob Andreas, Trevor Darrell, and Kate Saenko. Explainable neural computation via stack neural module networks. In *Proceedings of the European conference on computer vision (ECCV)*, pp. 53–69, 2018.

- [42] Haoyang Huang, Yaobo Liang, Nan Duan, Ming Gong, Linjun Shou, Daxin Jiang, and Ming Zhou. Unicoder: A universal language encoder by pre-training with multiple cross-lingual tasks. *arXiv preprint arXiv:1909.00964*, 2019.
- [43] Wenlong Huang, Igor Mordatch, and Deepak Pathak. One policy to control them all: Shared modular policies for agent-agnostic control. In *International Conference on Machine Learning*, pp. 4455–4464. PMLR, 2020.
- [44] Drew Hudson and Christopher D Manning. Learning by abstraction: The neural state machine. In *Advances in Neural Information Processing Systems*, pp. 5903–5916, 2019.
- [45] Drew A Hudson and Christopher D Manning. Compositional attention networks for machine reasoning. In *International Conference on Learning Representations*, 2018.
- [46] Drew A Hudson and Christopher D Manning. Gqa: A new dataset for real-world visual reasoning and compositional question answering. In *Proceedings of the IEEE/CVF Conference on Computer Vision and Pattern Recognition*, pp. 6700–6709, 2019.
- [47] Justin Johnson, Bharath Hariharan, Laurens van der Maaten, Li Fei-Fei, C Lawrence Zitnick, and Ross Girshick. Clevr: A diagnostic dataset for compositional language and elementary visual reasoning. In Proceedings of the IEEE Conference on Computer Vision and Pattern Recognition, pp. 2901–2910, 2017.
- [48] Justin Johnson, Bharath Hariharan, Laurens Van Der Maaten, Judy Hoffman, Li Fei-Fei, C Lawrence Zitnick, and Ross Girshick. Inferring and executing programs for visual reasoning. In *Proceedings of the IEEE International Conference on Computer Vision*, pp. 2989–2998, 2017.
- [49] Łukasz Kaiser and Ilya Sutskever. Neural gpus learn algorithms. arXiv preprint arXiv:1511.08228, 2015.
- [50] Vijay R Konda and John N Tsitsiklis. Actor-critic algorithms. In Advances in neural information processing systems, pp. 1008–1014. Citeseer, 2000.
- [51] George Konidaris, Scott Kuindersma, Roderic Grupen, and Andrew Barto. Robot learning from demonstration by constructing skill trees. *The International Journal of Robotics Research*, 31(3):360–375, 2012.
- [52] Ranjay Krishna, Yuke Zhu, Oliver Groth, Justin Johnson, Kenji Hata, Joshua Kravitz, Stephanie Chen, Yannis Kalantidis, Li-Jia Li, David A Shamma, et al. Visual genome: Connecting language and vision using crowdsourced dense image annotations. *International journal of computer vision*, 123(1):32–73, 2017.
- [53] Brenden M Lake, Ruslan Salakhutdinov, and Joshua B Tenenbaum. Human-level concept learning through probabilistic program induction. *Science*, 350(6266):1332–1338, 2015.
- [54] Brenden M Lake, Tomer D Ullman, Joshua B Tenenbaum, and Samuel J Gershman. Building machines that learn and think like people. *Behavioral and brain sciences*, 40, 2017.
- [55] Guohao Li, Xin Wang, and Wenwu Zhu. Perceptual visual reasoning with knowledge propagation. In Proceedings of the 27th ACM International Conference on Multimedia, MM '19, pp. 530–538, New York, NY, USA, 2019. Association for Computing Machinery. ISBN 9781450368896. doi: 10.1145/3343031. 3350922. URL https://doi.org/10.1145/3343031.3350922.
- [56] Michael L Littman. Markov games as a framework for multi-agent reinforcement learning. In *Machine learning proceedings* 1994, pp. 157–163. Elsevier, 1994.
- [57] Yunchao Liu and Zheng Wu. Learning to describe scenes with programs. In *International Conference on Learning Representations*, 2019.
- [58] Ze Liu, Yutong Lin, Yue Cao, Han Hu, Yixuan Wei, Zheng Zhang, Stephen Lin, and Baining Guo. Swin transformer: Hierarchical vision transformer using shifted windows. arXiv preprint arXiv:2103.14030, 2021.
- [59] Jiasen Lu, Jianwei Yang, Dhruv Batra, and Devi Parikh. Hierarchical question-image co-attention for visual question answering. *arXiv* preprint arXiv:1606.00061, 2016.
- [60] Jiasen Lu, Dhruv Batra, Devi Parikh, and Stefan Lee. Vilbert: Pretraining task-agnostic visiolinguistic representations for vision-and-language tasks. *arXiv preprint arXiv:1908.02265*, 2019.
- [61] Aleksander Madry, Aleksandar Makelov, Ludwig Schmidt, Dimitris Tsipras, and Adrian Vladu. Towards deep learning models resistant to adversarial attacks. arXiv preprint arXiv:1706.06083, 2017.

- [62] Robin Manhaeve, Sebastijan Dumancic, Angelika Kimmig, Thomas Demeester, and Luc De Raedt. Deepproblog: Neural probabilistic logic programming. In S. Bengio, H. Wallach, H. Larochelle, K. Grauman, N. Cesa-Bianchi, and R. Garnett (eds.), Advances in Neural Information Processing Systems, volume 31. Curran Associates, Inc., 2018. URL https://proceedings.neurips.cc/paper/2018/file/dc5d637ed5e62c36ecb73b654b05ba2a-Paper.pdf.
- [63] Jiayuan Mao, Chuang Gan, Pushmeet Kohli, Joshua B. Tenenbaum, and Jiajun Wu. The Neuro-Symbolic Concept Learner: Interpreting Scenes, Words, and Sentences From Natural Supervision. In *International Conference on Learning Representations*, 2019. URL https://openreview.net/forum?id=rJgMlhRctm.
- [64] Jiayuan Mao, Xiuming Zhang, Yikai Li, William T. Freeman, Joshua B. Tenenbaum, and Jiajun Wu. Program-guided image manipulators. CoRR, abs/1909.02116, 2019. URL http://arxiv.org/abs/1909.02116.
- [65] Saif M Mohammad. Sentiment analysis: Detecting valence, emotions, and other affectual states from text. In *Emotion measurement*, pp. 201–237. Elsevier, 2016.
- [66] Ronald Parr and Stuart Russell. Reinforcement learning with hierarchies of machines. *Advances in neural information processing systems*, pp. 1043–1049, 1998.
- [67] Dean A Pomerleau, Jay Gowdy, and Charles E Thorpe. Combining artificial neural networks and symbolic processing for autonomous robot guidance. *Engineering Applications of Artificial Intelligence*, 4(4): 279–285, 1991.
- [68] Alec Radford, Jeffrey Wu, Rewon Child, David Luan, Dario Amodei, and Ilya Sutskever. Language models are unsupervised multitask learners. *OpenAI blog*, 1(8):9, 2019.
- [69] Scott Reed and Nando De Freitas. Neural programmer-interpreters. arXiv preprint arXiv:1511.06279, 2015.
- [70] Stefan Schaal et al. Learning from demonstration. Advances in neural information processing systems, pp. 1040–1046, 1997.
- [71] Kevin J Shih, Saurabh Singh, and Derek Hoiem. Where to look: Focus regions for visual question answering. In *Proceedings of the IEEE conference on computer vision and pattern recognition*, pp. 4613–4621, 2016.
- [72] Richard Shin, Illia Polosukhin, and Dawn Song. Towards specification-directed program repair, 2018. URL https://openreview.net/forum?id=B1iZRFkwz.
- [73] David Silver, Aja Huang, Chris J Maddison, Arthur Guez, Laurent Sifre, George Van Den Driessche, Julian Schrittwieser, Ioannis Antonoglou, Veda Panneershelvam, Marc Lanctot, et al. Mastering the game of go with deep neural networks and tree search. *nature*, 529(7587):484–489, 2016.
- [74] Sungryull Sohn, Junhyuk Oh, and Honglak Lee. Hierarchical reinforcement learning for zero-shot generalization with subtask dependencies. *arXiv* preprint arXiv:1807.07665, 2018.
- [75] Chunfeng Song, Yan Huang, Wanli Ouyang, and Liang Wang. Mask-guided contrastive attention model for person re-identification. In *Proceedings of the IEEE Conference on Computer Vision and Pattern Recognition (CVPR)*, June 2018.
- [76] Chen Sun, Austin Myers, Carl Vondrick, Kevin Murphy, and Cordelia Schmid. Videobert: A joint model for video and language representation learning. In *Proceedings of the IEEE/CVF International Conference* on Computer Vision, pp. 7464–7473, 2019.
- [77] Shao-Hua Sun, Hyeonwoo Noh, Sriram Somasundaram, and Joseph Lim. Neural program synthesis from diverse demonstration videos. In *International Conference on Machine Learning*, pp. 4790–4799. PMLR, 2018.
- [78] Shao-Hua Sun, Te-Lin Wu, and Joseph J Lim. Program guided agent. In *International Conference on Learning Representations*, 2019.
- [79] Kai Sheng Tai, Richard Socher, and Christopher D Manning. Improved semantic representations from tree-structured long short-term memory networks. arXiv preprint arXiv:1503.00075, 2015.
- [80] Hao Tan and Mohit Bansal. Lxmert: Learning cross-modality encoder representations from transformers. In Proceedings of the 2019 Conference on Empirical Methods in Natural Language Processing and the 9th International Joint Conference on Natural Language Processing (EMNLP-IJCNLP), pp. 5103–5114, 2019.

- [81] Yee Whye Teh, Victor Bapst, Wojciech Marian Czarnecki, John Quan, James Kirkpatrick, Raia Hadsell, Nicolas Heess, and Razvan Pascanu. Distral: Robust multitask reinforcement learning. arXiv preprint arXiv:1707.04175, 2017.
- [82] Yonglong Tian, Andrew Luo, Xingyuan Sun, Kevin Ellis, William T Freeman, Joshua B Tenenbaum, and Jiajun Wu. Learning to infer and execute 3d shape programs. arXiv preprint arXiv:1901.02875, 2019.
- [83] Ashish Vaswani, Noam Shazeer, Niki Parmar, Jakob Uszkoreit, Llion Jones, Aidan N Gomez, Lukasz Kaiser, and Illia Polosukhin. Attention is all you need. *arXiv preprint arXiv:1706.03762*, 2017.
- [84] Petar Veličković, Guillem Cucurull, Arantxa Casanova, Adriana Romero, Pietro Lio, and Yoshua Bengio. Graph attention networks. *arXiv preprint arXiv:1710.10903*, 2017.
- [85] Abhinav Verma, Vijayaraghavan Murali, Rishabh Singh, Pushmeet Kohli, and Swarat Chaudhuri. Programmatically interpretable reinforcement learning. In *International Conference on Machine Learning*, pp. 5045–5054. PMLR, 2018.
- [86] Ricardo Vilalta and Youssef Drissi. A perspective view and survey of meta-learning. *Artificial intelligence review*, 18(2):77–95, 2002.
- [87] Huiyu Wang, Yukun Zhu, Hartwig Adam, Alan L. Yuille, and Liang-Chieh Chen. Max-deeplab: End-to-end panoptic segmentation with mask transformers. CoRR, abs/2012.00759, 2020. URL https://arxiv.org/abs/2012.00759.
- [88] Aaron Wilson, Alan Fern, Soumya Ray, and Prasad Tadepalli. Multi-task reinforcement learning: a hierarchical bayesian approach. In *Proceedings of the 24th international conference on Machine learning*, pp. 1015–1022, 2007.
- [89] Jiajun Wu, Joshua B Tenenbaum, and Pushmeet Kohli. Neural scene de-rendering. In *Proceedings of the IEEE Conference on Computer Vision and Pattern Recognition*, pp. 699–707, 2017.
- [90] Da Xiao, Jo-Yu Liao, and Xingyuan Yuan. Improving the universality and learnability of neural programmerinterpreters with combinator abstraction. arXiv preprint arXiv:1802.02696, 2018.
- [91] Jianwei Yang, Jiayuan Mao, Jiajun Wu, Devi Parikh, David D Cox, Joshua B Tenenbaum, and Chuang Gan. Object-centric diagnosis of visual reasoning. *arXiv* preprint arXiv:2012.11587, 2020.
- [92] Zhilin Yang, Zihang Dai, Yiming Yang, Jaime Carbonell, Ruslan Salakhutdinov, and Quoc V Le. Xlnet: Generalized autoregressive pretraining for language understanding. arXiv preprint arXiv:1906.08237, 2019.
- [93] Kexin Yi, Jiajun Wu, Chuang Gan, Antonio Torralba, Pushmeet Kohli, and Joshua B Tenenbaum. Neural-symbolic vqa: Disentangling reasoning from vision and language understanding. arXiv preprint arXiv:1810.02338, 2018.
- [94] Yang You, Jing Li, Sashank Reddi, Jonathan Hseu, Sanjiv Kumar, Srinadh Bhojanapalli, Xiaodan Song, James Demmel, Kurt Keutzer, and Cho-Jui Hsieh. Large batch optimization for deep learning: Training bert in 76 minutes. *arXiv preprint arXiv:1904.00962*, 2019.
- [95] Zelin Zhao, Chuang Gan, Jiajun Wu, Xiaoxiao Guo, and Joshua Tenenbaum. Augmenting policy learning with routines discovered from a demonstration. arXiv preprint arXiv:2012.12469, 2020.
- [96] Bolei Zhou, Yuandong Tian, Sainbayar Sukhbaatar, Arthur Szlam, and Rob Fergus. Simple baseline for visual question answering. *arXiv* preprint arXiv:1512.02167, 2015.