HAT4RD: Hierarchical Adversarial Training for Rumor Detection on Social Media

Shiwen Ni, Jiawen Li and Hung-Yu Kao*

Department of Computer Science and Information Engineering National Cheng Kung University Tainan, Taiwan {P78083033, P78073012}@gs.ncku.edu.tw, hykao@mail.ncku.edu.tw

Abstract

With the development of social media, social communication has changed. While this facilitates people's communication and access to information, it also provides an ideal platform for spreading rumors. In normal or critical situations, rumors will affect people's judgment and even endanger social security. However, natural language is high-dimensional and sparse, and the same rumor may be expressed in hundreds of ways on social media. As such, the robustness and generalization of the current rumor detection model are put into question. We proposed a novel hierarchical adversarial training method for rumor detection (HAT4RD) on social media. Specifically, HAT4RD is based on gradient ascent by adding adversarial perturbations to the embedding layers of post-level and eventlevel modules to deceive the detector. At the same time, the detector uses stochastic gradient descent to minimize the adversarial risk to learn a more robust model. In this way, the post-level and event-level sample spaces are enhanced, and we have verified the robustness of our model under a variety of adversarial attacks. Moreover, visual experiments indicate that the proposed model drifts into an area with a flat loss landscape, leading to better generalization. We evaluate our proposed method on three public rumors datasets from two commonly used social platforms (Twitter and Weibo). Experiment results demonstrate that our model achieves better results than state-of-the-art methods.

Introduction

Today, social media is a popular news source for many people. However, without automatic rumor detection systems, social media can be a breeding ground for rumors. Rumors can seriously affect people's lives (Ni, Li, and Kao 2021b). For instance, during the early outbreak of the current COVID-19 pandemic, rumors about a national lockdown in the United States fueled panic buying in groceries and toilet papers, disrupting the supply chain, exacerbating the demand-supply gap and worsening the issue of food insecurity among the socioeconomically disadvantaged and other vulnerable populations (Tasnim, Hossain, and Mazumder 2020). Setting up automatic rumor detection is therefore essential.

Automatic rumor detection is extremely challenging, and the greatest difficulty lies in spotting camouflaged rumors. As the saying goes, "*Rumour has a hundred mouths*", these words indicate that the ways rumors are expressed constantly change as they spread. Some malicious rumormongers may deliberately modify rumor text information to escape manual detection. Variability and disguise are the main characteristics of rumors, which means that a robust automatic rumor detection model is necessary.

Unfortunately, most current rumor detection models are not robust enough to spot the various changes and disguises during the rumor propagation process. As shown in Figure 1, we simulated the constantly changing process of rumors during their propagation and found that the general deep learning model was too sensitive to sentence changes and disguise. A BERT-base (Devlin et al. 2019) model trained on the rumor dataset PHEME (Kochkina, Liakata, and Zubiaga 2018) has a prediction confidence of 0.85 for the rumor "Police say shots fired at 3 #ottawa sites National War Memorial, Parliament Hill, and now Rideau shopping centre", but when the input is changed to "According to the government authority report: The shootings took place at three #ottawa locations the National War Memorial parliament Hill and now the Rideau shopping centre", model's prediction confidence decreased from 0.85 to 0.47. However, the main meaning and label of the input rumor text did not change, but the model predicted incorrectly. This result shows that robustness and generalization of a traditional rumor detection model are poor, and the changes of a few words while the meaning of the sentence keeps the same may cause significant changes in the prediction results.

To alleviate that problem, we designed a novel rumor detection model called HAT4RD to enhance the generalization ability and robustness of an automatic rumor detection model. Our model detected rumors base on an event, which includes a source post and a certain number of replies. To make full use of the tweet object information and obtain a high-level representation, we took a hierarchical architecture as the skeleton of our model. To enhance robustness of our model, adversarial training is included in our model. Using more adversarial data to train the model can enhance the robustness and generalization of the model. However, natural language text space is sparse, and it is impossible to exhaust all possible changes manually to train a robust model. Thus, we perturb the sample space of post-level and event-level respectively to

^{*}Corresponding author

²The BERT-base code is completed by Hugging Face (https://github.com/huggingface/transformers).

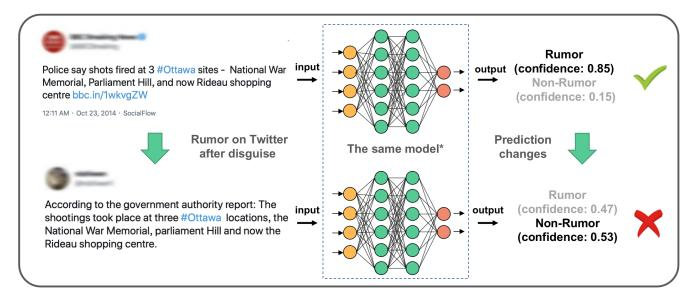


Figure 1: A well-trained BERT-base² model for rumor detection. The rumor detection model label a rumor as a non-rumor when the words in rumor infinitesimal change but the meaning keep the same.

comprehensively improve the robustness of the model against changes in the text. The main contributions of this paper can be summarized as follows:

- We first propose a hierarchical adversarial training method that encourages the model to provide robust predictions under the perturbed post-level and event-level embedding spaces.
- We evaluated the proposed model HAT4RD on three realworld datasets. The experimental results demonstrate that our model outperforms state-of-the-art models.
- We prove through experiments that the proposed hierarchical adversarial training method can enhance the robustness and generalization of the model and prevent the model from being deceived by disguised rumors.

Related Work

Rumor Detection

With the development of artificial intelligence, existing automated rumor detection methods are mainly based on deep neural networks. MA et al. (2016) were the first to use a deep learning network, an RNN (Recurrent Neural Network)based model, for automatic misinformation detection. Chen et al. (2018); Yu et al. (2019) proposed an attention mechanism into an RNN or CNN (Convolutional Neural Network) model to process a certain number of sequential posts for debunking rumors. Ajao, Bhowmik, and Zargari (2018) proposed a framework combining CNN and LSTM (Long Short Term Memory) to classify rumors. Shu et al. (2019) delved into an explainable rumor detection model by using both news content and user comments. Guo et al. (2018); Sujana, Li, and Kao (2020) detected rumors by creating a hierarchical neural network to obtain higher-level textual information representations. Yang et al. (2018) proposed a rumor detection model that can handle both text and images. Ruchansky, Seo, and Liu (2017) analyzed articles and extracted user characteristics to debunk rumors. Ma, Gao, and Wong (2018) constructed a recursive neural network to handle conversational structure. Their model was presented as a bottom-up and top-down propagation tree-structured neural network. Li, Sujana, and Kao (2020); Li, Ni, and Kao (2020) used a variable-structure graph neural network to simulate rumor propagation and obtain more precise information representations in the rumor detection task. Ni, Li, and Kao (2021b) used multi-view attention networks to simultaneously capture clue words in the rumor text and suspicious users in the propagation structure. Gumaei et al. (2022) proposed an extreme gradient boosting (XGBoost) classifier for rumor detection of Arabic tweets. Li, Ni, and Kao (2021) combined objective facts and subjective views for an evidence-based rumor detection. No rumor detection model currently takes adversarial robustness into account.

Adversarial Training

Adversarial training is an important method to enhance the robustness of neural networks. Szegedy et al. (2014) first proposed the theory of adversarial training by adding small generated perturbations on input images. The perturbed image pixels were later named as adversarial examples. Goodfellow, Shlens, and Szegedy (2015) proposed a fast adversarial example generation approach to try to obtain the perturbation value that maximizes adversarial loss. Jia and Liang (2017) were the first to adopt adversarial example generation for natural language processing tasks. Zhao, Dua, and Singh (2018) found that when adopting the gradient-based adversarial training method on natural language processing tasks, the generated adversarial examples were invalid characters or word sequences. Gong et al. (2018) utilized word vectors as the input for deep learning models, but this also generated words that could not be matched with any words in the word

embedding space. Ni, Li, and Kao (2021a) proposed a random masked weight adversarial training method to improve generalization of neural networks. However, so far there is no adversarial training method designed for rumor-specific hierarchical structures.

Problem Definition

Original rumors on social media are generally composed of a limited number of words and a few emojis. However, limited text information alone cannot accurately predict rumors. We, therefore, treat the original post and its reply posts together as an event for rumor detection. A whole event as the final decision-making unit contains a wealth of internal logic and user stance information. And the proposed hierarchical structure model starts with word embedding, forms postembedding, event embedding, and finally predicts whether the event is a rumor through a fully connected layer.

Multiple events in the dataset are defined as $D = \{E_1, E_2, ..., E_{|e|}\}$. An event consists of a source post and several reply posts, $E_j = \{P_s, P_1, P_2, ..., P_{|p|}\}$. It should be noted that different events are composed of different numbers of posts, and a post is composed of different words, meaning our model needs to be able to process variable-length sequence information with a hierarchical structure. We consider the rumor detection task a binary classification problem. The event-level classifier can perform learning via labeled event data, that is, $E_j = \{P_s, P_1, P_2, ..., P_{|p|}\} \rightarrow y_j$. In addition, because an event contains multiple posts, we make the posts within the same event share labels. The post-level classifier $P_n = \{x_1, x_2, ..., x_{|x|}\} \rightarrow y_n$ can therefore be established, and all the data will be predicted as the two labels: rumor or non-rumor.

The Proposed Model HAT-RD

Rumors in social media have a hierarchical structure of postlevel and event-level. Figure 2 shows a real-world rumor on Twitter. In response to this special data structure, we built the HAT-RD model based on the hierarchical BiLSTM, which can be divided into post-level modules and event-level modules, as shown in Figure 3. Hierarchical Adversarial Training (HAT) is a novel adversarial training method based on the hierarchical structure model. Taking the text of all posts under the event as input, we calculated the embedding of each word to obtain the input of post-level BiLSTM first. The formula is as follows:

$$I_p = \{x_1, x_2, ..., x_n\}$$
(1)

where I_p is the input of post-level BiLSTM, and all the vectors with the posts as the unit pass through the post-level BiLSTM layer in proper order. For each time point t, the formula is as follows:

$$h_t^p = \text{BiLSTM}_p(x_i, h_{t-1}^p) \tag{2}$$

The cell state h_t^p of the uppermost LSTMp at the last time point is used as the result of the post encoding. Due to the use of the bidirectional structure, the final state of both directions is joint, and an event can be represented by a matrix in which

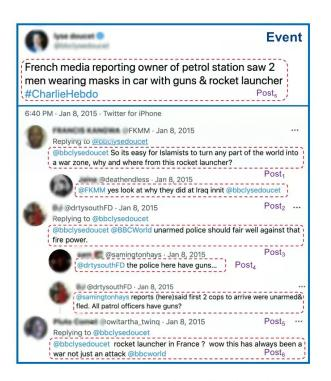


Figure 2: Posts and event on social media (hierarchical structure of post-level and event-level).

each column is a vector representing a post. The formula is as follows:

$$O_p = [h_s^p, h_1^p, h_2^p, \dots, h_{|p|}^p]$$
(3)

where h_s^p is the result of the post-level BiLSTM, that is, the embedding of the source post. h_i^p is the embedding of a reply post, O_p the output of post-level BiLSTM, and I_e the input of event-level BiLSTM. The formula is as follows:

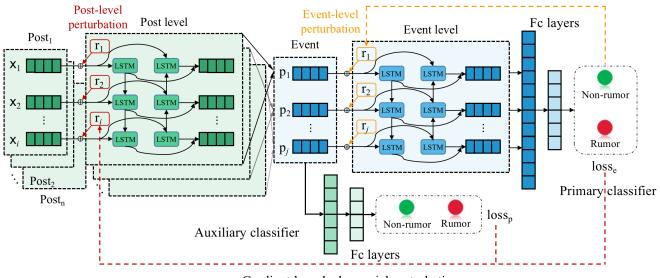
$$I_e = O_p = [h_s^p, h_1^p, h_2^p, \dots, h_{|p|}^p]$$
(4)

For the next module, the event-level BiLSTM encoding process is similar to post-level BiLSTM. The difference can be seen in the input data unit; post-level BiLSTM uses a post vector composed of word vectors, while event-level BiLSTM uses an event vector composed of post vectors. The formula is as follows:

$$h_t^e = \text{BiLSTM}_e(h_t^p, h_{t-1}^e) \tag{5}$$

In the rumor detection classification task, the state h_t^e of the event-level BiLSTM, the last layer at the last time point can be understood as a comprehensive representation of all posts.

Based on the principle of multi-task learning, rumor post classification and rumor event classification are highly related, and the parameters of the post-level module are shared in the two tasks. A post-level auxiliary classifier and an eventlevel primary classifier were therefore included in the hierarchical model. The post-level auxiliary classifier is mainly for accelerating training and preventing "vanishing gradient". Two classifiers were used to obtain post-level prediction results and event-level prediction results. The formula is as



Gradient-based adversarial perturbations

Figure 3: The architecture of the proposed model HAT4RD.

follows:

$$\hat{y}_p = \operatorname{softmax}(W_p \cdot h_t^p + b_p) \tag{6}$$

$$\hat{y}_e = \operatorname{softmax}(W_e \cdot h_t^e + b_e) \tag{7}$$

where $\hat{y_p}$ and $\hat{y_e}$ are the post and event classification results, respectively, W_p and W_e are the weights of the fully connected layers, and b_p and b_e are the biases. The goal of each training process is to minimize the standard deviation between the predicted and output values using the following loss function:

$$L_p = -y \log(\hat{y}_{p_r} - (1 - y_p) \log(1 - \hat{y}_{p_n})) \tag{8}$$

$$L_e = -y log(\hat{y}_{e_r} - (1 - y_e) log(1 - \hat{y}_{e_n}))$$
(9)

$$L_t = \alpha L_p + (1 - \alpha)L_e \tag{10}$$

where L_p and L_e are the post-level loss and event-level loss, respectively. α is the loss coefficient weight to control L_p and L_e . L_t is the total loss of the entire rumor detection model used to update the parameters. y is the real label; \hat{y}_r and \hat{y}_n are the two labels predicted by the model -rumor and nonrumor. The gradient of the model was calculated according to Loss L_{total} . The formula is as follows:

$$g = \nabla_{\theta} L_t(\theta, x, y) \tag{11}$$

Hierarchical Adversarial Training

The above is a forward propagation under standard training of the model. We needed to make the model perform hierarchical adversarial training. The overall hierarchical adversarial training procedure is shown in Algorithm 1. This adversarial optimization process was expressed with the following Min-Max formula:

$$\min_{\theta} \mathbb{E}_{(x,y)\sim D} \{ \max_{r_p, r_e \in S} [L_t(\theta, x_p + r_p, (y_p, y_e)) + L_e(\theta, x_e + r_e, y_e)]$$
(12)

where r_p and r_e are the perturbations of the post-level input x_p and event-level input x_e under maximization of the internal risk. We respectively estimated these values by linearizing $\nabla_{x_p} L_t(\theta, x_p, (y_p, y_e))$ and $\nabla_{x_e} L_e(\theta, x_e, y_e)$ around x_p and x_e . Using the linear approximation $\nabla_{x_p} L_t(\theta, x_p, (y_p, y_e))$ and $\nabla_{x_e} L_e(\theta, x_e, y_e)$ in equation (13), (14) and the L2 norm constraint, the resulting adversarial perturbations are:

$$r_p = \epsilon_p \cdot \frac{\nabla_{x_p} L_t(\theta, x_p, (y_p, y_e))}{||\nabla_{x_p} L_t(\theta, x_p, (y_p, y_e))||_2}$$
(13)

$$r_e = \epsilon_e \cdot \frac{\nabla_{x_e} L_e(\theta, x_e, y_e)}{||\nabla_{x_e} L_e(\theta, x_e, y_e)||_2}$$
(14)

where ϵ_p and ϵ_e are the perturbation coefficients. Note that the value of the perturbation r_p is calculated based on the back-propagation of the total Loss instead L_t of L_p , because the addition of the perturbation r_p makes L_p and Le increase at the same time.

Post-Level Adversarial Training After a normal forward and backward propagation, and were calculated according to the gradient. Using post-level adversarial training, we added word-level perturbation to the word vector to obtain the input of post-level BiLSTM, and the formula is as follows:

$$I_{p_{adv}} = \{x_1 + r_1^p, x_2 + r_2^p, ..., x_n + r_n^p\}$$
(15)

where $I_{p_{adv}}$ is the adversarial input of post-level BiLSTM, and r_n^p is the post-level perturbation added to the word vector x_n . All the vectors with the posts as the unit then pass through the post-level BiLSTM layer in proper order. For each time point t, the formula is as follows:

$$h_t^{p_{adv}} = \text{BiLSTM}_p(x_i + r_i^p, h_{t-1}^{p_{adv}})$$
(16)

^{*e*)]}}The adversarial cell state $h_t^{p_{adv}}$ of the uppermost LSTM_p at the last time point is used as the result of the post encoding.

Algorithm 1: Hierarchical adversarial training algorithm

Input: Training samples \mathcal{X} , perturbation coefficient ϵ_p and ϵ_e , Loss coefficient weight α , Learning rate τ **Parameter**: θ

1: for epoch = $1 \dots N_{ep}$ do 2: for $(x, y) \in \mathcal{X}$ do 3: Forward-propagation calculation Loss: $\begin{array}{l} L_p \leftarrow -y log(\hat{y}_{p_r} - (1 - y_p) log(1 - \hat{y}_{p_n})) \\ L_e \leftarrow -y log(\hat{y}_{e_r} - (1 - y_e) log(1 - \hat{y}_{e_n})) \\ L_t \leftarrow \alpha L_p + (1 - \alpha) L_e \end{array}$ 4: 5: 6: 7: Backward-propagation calculation gradient: $\begin{array}{l} g_p \leftarrow \nabla_{x_p} L_t(\theta, x_p, (y_p, y_e)) \\ g_e \leftarrow \nabla_{x_e} L_e(\theta, x_e, y_e) \end{array}$ 8: 9: Compute perturbation: 10: $r_p \leftarrow \epsilon_p \cdot g_p / ||g_p||_2$ 11: $r_e \leftarrow \epsilon_e \cdot g_e / ||g_e||_2$ 12: 13: Forward-Backward-propagation calculation adversarial gradient: $g_{adv}^{p} \leftarrow \nabla_{\theta} L_{t_{adv}}^{p}(\theta, x_{p} + r_{p}, (y_{p}, y_{e}))$ $g_{adv}^{e} \leftarrow \nabla_{\theta} L_{e_{adv}}^{e}(\theta, x_{e} + r_{e}, y_{e})$ Update parameter: 14: 15: 16: $\boldsymbol{\theta} \leftarrow \boldsymbol{\theta} - \tau (\boldsymbol{g} + \boldsymbol{g}_{adv}^p + \boldsymbol{g}_{adv}^e)$ 17: 18: end for 19: end for 20: **Output**: *θ*

Due to the use of the bidirectional structure, the final state of both directions is joint, and an event can be represented by a matrix in which each column is a vector representing a post. The formula is as follows: time point t, the formula is as follows:

$$O_{p_{adv}} = [h_s^{p_{adv}}, h_1^{p_{adv}}, h_2^{p_{adv}}, ..., h_{|p|}^{p_{adv}}]$$
(17)

where $h_s^{p_{adv}}$ is the adversarial result of the post-level BiL-STM, that is, the embedding of the source post. $h_i^{p_{adv}}$ is the adversarial embedding of the reply post, and $O_{p_{adv}}$ is the adversarial output of post-level BiLSTM and input of event-level BiLSTM. The formula is as follows:

$$h_t^{e_{adv}} = \text{BiLSTM}_p(h_t^{p_{adv}} + r_t^e, h_{t-1}^{e_{adv}})$$
(18)

Finally, h_t^e was replaced with $h_t^{e_{adv}}$ and the adversarial loss $L_{p_{adv}}^p$, $L_{e_{adv}}^p$ and $L_{t_{adv}}^p$ of post-level perturbation can be calculated using equations (6)-(9). The post-level adversarial gradient g_{adv}^p is calculated based on the result of backpropagation. The formula is as follows:

$$g_{adv}^p = \nabla_{\theta} L_{t_{adv}}^p(\theta, x_p + r_p, (y_p, y_e))$$
(19)

Event-Level Adversarial Training We next performed event-level adversarial training and repeated the process of equations (1), (2) and (3) to obtain the posts vector. Event-level perturbation was then added to the post vector to obtain the adversarial input of event-level BiLSTM, and the formula is as follows:

$$I_{e_{adv}} = \{h_s^p + r_s^p, h_1^p + r_1^p, h_2^p + r_2^p, ..., h_{|p|}^p + r_{|p|}^p\}$$
(20)

In the same way, input $I_{e_{adv}}$ into the event-level BiLSTM to get the final event representation vector $h_t^{e_{adv}}$, replace

 h_t^e with $h_t^{e_{adv}}$ and calculate the adversarial loss $L_{e_{adv}}^e$ of event-level perturbation through equations (6)-(9). Finally, the post-level adversarial gradient g_{adv}^e is calculated based on backpropagation. The formula is as follows:

$$g_{adv}^e = \nabla_\theta L_{e_{adv}}^e(\theta, x_e + r_e, y_e) \tag{21}$$

Finally, the gradient is calculated by the standard training; the gradient calculated by the post-level adversarial training and the gradient calculated by the event-level adversarial training were used to update the model parameters. The parameter update process is expressed as:

$$\theta \leftarrow \theta - \tau (g + g_{adv}^p + g_{adv}^e) \tag{22}$$

where τ is the learning rate.

Experiments

Datasets

Three well-known public rumor datasets, PHEME 2017, PHEME 2018 (Kochkina, Liakata, and Zubiaga 2018) and WEIBO (MA et al. 2016), are used to evaluate our method HAT4RD. Among them, the original data of PHEME 2017 and PHEME 2018 are from the Twitter social platform, and the language is English; the original data of WEIBO is from the Sina Weibo social platform, and the language is Simplified Chinese. In these three datasets, each event is composed of a source post and several reply posts, The statistical details of these three datasets are shown in Table 1. "Users" represents the number of users in the datasets; "Posts" represents the number of posts in the datasets; "Event" represents the number of events in the datasets (that is, the number of source posts); Avg words/post" represents the average number of words contained in a post; "Avg posts/event" represents the average number of posts contained in an event; "Rumor" represents the number of rumors in the datasets; "Non-rumor" represents the number of non-rumors in the datasets; "Balance degree" represents the percentage of rumors in the datasets.

Experimental Settings

Following the work of (Li, Ni, and Kao 2021), the datasets were split for our experiment: 80% for training, 10% for validation, and 10% for testing. We trained all the models by employing the derivative of the loss function through backpropagation and used the Adam optimizer (Kingma and Ba 2014) to update the parameters. From post text to its embedding, we use Glove's (Pennington, Socher, and Manning 2014) pre-trained 300-dim word vector. For the hyperparameters, the maximum value of vocabulary is 80000; the batch size is 64, the dropout rate is 5,. the BiLSTM hidden size unit is 512, the loss coefficient weight α is 0.1, the learning rate is 0.0001, and the perturbation coefficient ϵ_p and ϵ_e are 1.0 and 0.3. Our proposed model was finally trained for 100 epochs with early stopping. In addition, all experiments are run under the following hardware environment: CPU: Intel(R) Core(TM) i7-8700 CPU@3.20GHz, GPU: GeForce RTX 2080, 10G.

Statistic	PHEME 2017	PHEME 2018	WEIBO
Users	49,345	50.593	2,746,818
Posts	103,212	105,354	3,805,656
Events	5,802	6,425	466,4
Avg words/post	13.6	13.6	23.2
Avg posts/event	17.8	16.3	816.0
Rumor	197,2	240,2	231,3
Non-rumor	383,0	402,3	235,1
Balance degree	34.00%	37.40%	49.59%

Table 1: The statistics of datasets used in this paper.

Performance Comparison

Our HAT4RD model was compared with other well-known rumor detection models to evaluate our model's rumor debunking performance.

- SVM-BOW: a rumor detection naive baseline, which is an SVM that uses bag-of-words for word representation (Ma, Gao, and Wong 2018).
- TextCNN: a rumor detection naive baseline based on deep convolutional neural networks. (Chen, Liu, and Kao 2017).
- BiLSTM: a rnn-based bidirectional model that detects rumor by considering the bidirectional information (Augenstein et al. 2016).
- BERT: a well-known pre-trained language model. We fine-tuned a BERT-base to detect rumors (Devlin et al. 2019).
- CSI: a state-of-the-art model detecting rumor by scoring users based on their behavior (Ruchansky, Seo, and Liu 2017).
- CRNN: a hybrid model that combines recurrent neural network and convolutional neural network to detect rumors (Liu and Wu 2018).
- RDM: a rumor detection model that integrates reinforcement learning and deep learning for early rumor detection (Zhou et al. 2019).
- CSRD: a rumor detection model that classifies rumors by simulating comments' conversation structure using GraphSAGE (Li, Sujana, and Kao 2020).
- EHCS-Con: a model exploited the user's homogeneity by using the node2vec mechanism encoding user's follow-followers relationship for rumor detection (Li, Ni, and Kao 2020).
- LOSIRD: a state-of-the-art rumor detection model that leverages objective facts and subjective views for interpretable rumor detection (Li, Ni, and Kao 2021).

Main Experiment Results

The results of different rumor detection models are compared in Table 2; the HAT4RD clearly performs the best in terms of rumor detection compared to the other methods based on the three datasets with 92.5% accuracy on PHEME 2017, 93.7% on PHEME 2018 and 94.8% on WEIBO. In addition, the precision, recall, and F1 are all higher than 91% in the HAT4RD model. Our HAT4RD improves the F1 of the SOTA model by about 1.5% on the dataset WEIBO. These results demonstrate the effectiveness of the hierarchical structure model and hierarchical adversarial training in rumor detection. However, the SVM-BOW result is poor because the traditional statistical machine learning method could not handle this complicated task. The results of the CNN, BiLSTM, BERT and RDM models are poorer than ours due to their insufficient information extraction capabilities. The models are based on post-processing information and cannot get a high-level representation from the hierarchy. Compared to other models, our HAT4RD model has a hierarchical structure and performs different levels of adversarial training. This enhances both post-level and event-level sample space and improves the robustness and generalization of the rumor detection model.

Ablation Analysis

To evaluate the effectiveness of every component of the proposedHAT4RD, we removed each one of them from the entire model for comparison. "ALL" denotes the entire model HAT4RD with all components, including post-level adversarial training (PA), event-level adversarial training (EA), the post-level auxiliary classifier (PC), and event-level primary classifier (EC). After the removing, we obtained the sub-models "-PA", "-EA", "-PC" and "-EC", respectively. "-PA-PC" means that both the post-level adversarial training and auxiliary classifier were removed. "-PA-EA" denotes the reduced HAT4RD without both post-level adversarial training and event-level adversarial training. The results are shown in Fig. 4.

It can be observed that every component plays a significant role in improving the performance of HAT4RD. HAT4RD outperforms ALL-PA and ALL-EA, which shows that the post-level adversarial training and event-level adversarial training are indeed helpful in rumor detection. Both ALL-PA and ALL-EA are better than ALL-PA-EA, which shows that hierarchical adversarial training is more efficient than singlelevel adversarial training. The performance of ALL-PC is lower than that of HAT4RD, proving that the post-level auxiliary classifier contributes to the learning and convergence of the model.

Method	PHEME 2017			PHEME 2018				WEIBO				
	Acc	Pre	Rec	F1	Acc	Pre	Rec	F1	Acc	Pre	Rec	F1
SVM-BOW	66.9	53.5	52.4	51.9	68.8	51.8	51.2	50.4	72.3	63.5	67.4	65.6
TextCNN	78.7	73.7	70.2	71.0	79.4	73.2	67.3	68.6	84.2	73.3	77.9	75.5
BiLSTM	79.5	76.3	69.1	70.6	79.6	72.7	67.7	68.9	85.7	83.1	89.6	86.4
BERT	86.5	85.9	85.1	85.5	84.4	83.4	83.5	83.5	90.7	89.4	89.7	89.5
CSI	85.7	84.3	85.9	85.1	85.1	83.6	85.5	84.5	91.4	90.4	90.7	90.5
CRNN	85.5	84.6	85.4	85.0	86.2	85.7	85.6	85.6	91.1	90.2	91.8	91.0
RDM	87.3	81.7	82.3	82.0	85.8	84.7	85.9	85.2	92.7	91.6	93.7	92.6
CSRD	90.0	89.3	86.9	88.1	91.9	89.2	92.3	90.7	92.4	91.5	91.7	91.6
EHCS-Con	91.2	90.5	90.5	90.5	92.3	92.3	92.3	92.4	93.0	92.2	92.6	92.4
LOSIRD †	91.4	91.5	90.0	90.6	92.5	92.2	92.4	92.3	93.2	92.3	92.7	92.5
HAT4RD [‡]	92.5	91.7	91.1	91.7	93.8	93.1	93.6	93.4	94.8	93.8	94.2	94.0

Table 2: The results of different methods on three datasets. We report their average of 5 runs.

[†] The state-of-the-art model; [‡] Our model.

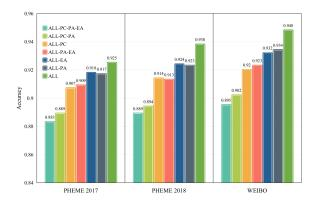


Figure 4: HAT4RD ablation analysis in accuracy.

Early Rumor Detection

Our model's performance in early rumor detection was evaluated. To simulate the early stage rumor detection scenarios in the real world, 9 different size test sets from PHEME 2017, PHEME 2018 and WEIBO were created. Each test set contained a certain number of posts, ranging from 5 to 45. We found that HAT4RD could detect rumors with an approximate 91% accuracy rate with only 5 posts as illustrated in Fig. 5. Compared to the other models, our model uses hierarchical adversarial training and continuously generates optimal adversarial samples to join the training. It, therefore, has good generalization despite limited information.

Robustness Analysis

We use *OpenAttack*³ (Zeng et al. 2021) to conduct a variety of adversarial attacks on the models, and compare the robustness of various recent models. FSGM draws from (Goodfellow, Shlens, and Szegedy 2015), which is a gradient-based adversarial attack method. HotFlip (Ebrahimi et al. 2018) uses gradient-based word or character substitution to attack. PWWS (Ren et al. 2019) uses a greedy word substitution

order determined by the word saliency and weighted by the classification probability. As shown in Table 3, our model can maintain the minimum performance degradation under the three adversarial attacks compared to other baseline models. Especially for gradient-based attacks, the robustness of our model is very obvious. Under the attack of FSGM, the performance of our model only dropped by about 10%. Under the attacks of HotFlip and PWWS, our model HAT4RD is also significantly more robust than other models.

The Impact of Hierarchical Adversarial Training on Loss Landscape

To further visually analyze the effectiveness of the hierarchical adversarial training method, we drew the highdimensional non-convex loss function with a visualization method⁴ proposed by (Li et al. 2018). We visualize the loss landscapes around the minima of the empirical risk selected by standard and hierarchical adversarial training with the same model structure. The 2D and 3D views are plotted in Figure 6. We defined two direction vectors, d_x and d_y with the same dimensions as θ , drawn from a Gaussian distribution with zero mean and a scale of the same order of magnitude as the variance of layer weights. We then chose a center point θ^* and added a linear combination of α and β to obtain a loss that is a function of the contribution of the two random direction vectors.

$$f(d_x, d_y) = L(\theta^* + \alpha d_x + \beta d_y) \tag{23}$$

The results show that the hierarchical adversarial training method indeed selects flatter loss landscapes by dynamically generating post-level perturbation and event-level perturbation. Having a flatter Loss function indicates that the model is more robust in input features and can prevent the model from overfitting. Empirically, many studies have shown that a flatter loss landscape usually means better generalization (Hochreiter and Schmidhuber 1997; Keskar et al. 2019; Ishida et al. 2020).

³https://github.com/thunlp/OpenAttack

⁴https://github.com/tomgoldstein/loss-landscape

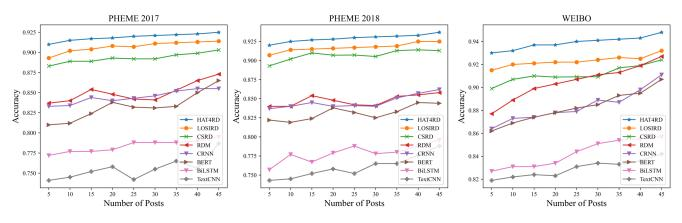


Figure 5: Early rumor detection accuracy.

Table 3: Classification accuracy of models on the PHEME 2017, PHEME 2018 and WEIBO datasets and the perturbed datasets using different attacking methods.

Method	PHEME 2017				PHEME 2018				WEIBO			
	Original	FSGM	HotFlip	PWWS	Original	FSGM	HotFlip	PWWS	Original	FSGM	HotFlip	PWWS
Bert	0.865	0.432	0.426	0.425	0.834	0.412	0.431	0.442	0.907	0.513	0.442	0.474
EHCS-Con	0.912	0.547	0.576	0.531	0.923	0.568	0.513	0.412	0.930	0.673	0.543	0.484
LOSIRD	0.914	0.576	0.415	0.287	0.922	0.534	0.501	0.491	0.932	0.624	0.654	0.446
HAT4RD	0.925	0.846	0.786	0.534	0.932	0.835	0.744	0.615	0.948	0.853	0.726	0.696

Conclusion and Future Work

Herein, we proposed a new hierarchical adversarial training for rumor detection that considers the camouflages and variability of rumors from an adversarial perspective. Dynamically generating perturbations on the post-level and eventlevel embedding vectors enhanced the model's robustness and generalization. The evaluations of three real-world rumor detection datasets on social media show that our HAT4RD model outperforms state-of-the-art methods. Numerically, our proposed HAT4RD is 1.1%, 1.1%, and 1.5% higher than the F1 of the state-of-the-art model LOSIRD on three public rumor detection datasets, respectively. The early rumor detection performance of our model also outperforms other models. We point out the contribution of each part to model performance through ablation experiments. Moreover, visual experiments prove that the hierarchical adversarial training method we proposed can optimize the model for a flatter loss landscape. Our HAT4RD model is general and can be applied to data on any topic, as long as the data is posted on social media (e.g., Twitter, Weibo). The ability of our model depends on the training dataset. We only need to add the corresponding data to the model training to detect rumors of different topics.

Robustness and generalization are the focus of rumor detection. In the future, we can integrate features such as text and images for multi-modal adversarial training to further enhance the model. In addition, for the unique structure of posts and events, we think that graph neural networks will also be a good research direction, and graph neural networks can be combined with adversarial training to obtain graph adversarial training. We think this will be an interesting research direction. Because rumor data collection and labeling are complicated and time-consuming, the recently popular prompt learning based on pre-trained language models for few-shot rumor detection is also worth studying.

Limitation

Finally, our model currently has certain limitations. Since our model includes hierarchical adversarial training, the training time is longer than the general model. Moreover, although our hierarchical adversarial training improves the robustness of the model, our model still has a lot of room for improvement due to the diversity of rumors and the sparsity of natural language.

Robustness and generalization are the focus of rumor detection. In the future, we can integrate features such as text and images for multi-modal adversarial training to further enhance the model.

References

Ajao, O.; Bhowmik, D.; and Zargari, S. 2018. Fake news identification on twitter with hybrid cnn and rnn models. In *Proceedings of the 9th international conference on social media and society*, 226–230.

Augenstein, I.; Rocktäschel, T.; Vlachos, A.; and Bontcheva, K. 2016. Stance detection with bidirectional conditional encoding. In *Proceedings of the 2016 Conference on Empirical Methods in Natural Language Processing*, 876–885. ACL.

Chen, T.; Li, X.; Yin, H.; and Zhang, J. 2018. Call attention to rumors: Deep attention based recurrent neural networks

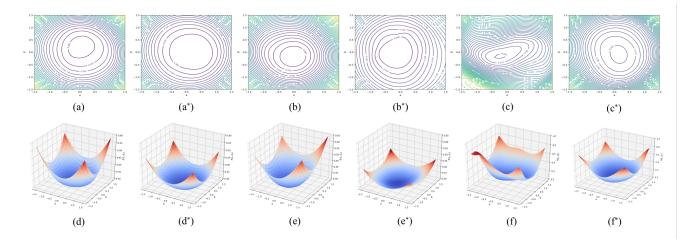


Figure 6: 2D and 3D visualization of the minima of the Loss function selected by standard training (a, b, c, d, e, f) and hierarchical adversarial training (a*, b*, c*, d*, e*, f*) on PHEME 17 (a, a*, d, d*), PHEME 18 (b, b*, e, e*) and WEIBO (c, c*, f, f*) datasets.

for early rumor detection. In *Pacific-Asia conference on knowledge discovery and data mining*, 40–52. Springer.

Chen, Y.-C.; Liu, Z.-Y.; and Kao, H.-Y. 2017. Ikm at semeval-2017 task 8: Convolutional neural networks for stance detection and rumor verification. In *Proceedings of the 11th international workshop on semantic evaluation (SemEval-*2017), 465–469.

Devlin, J.; Chang, M.-W.; Lee, K.; and Toutanova, K. 2019. BERT: Pre-training of Deep Bidirectional Transformers for Language Understanding. In *Proceedings of the 2019 Conference of the North American Chapter of the Association for Computational Linguistics: Human Language Technologies, Volume 1 (Long and Short Papers)*, 4171–4186.

Ebrahimi, J.; Rao, A.; Lowd, D.; and Dou, D. 2018. HotFlip: White-Box Adversarial Examples for Text Classification. In *Proceedings of the 56th Annual Meeting of the Association for Computational Linguistics (Volume 2: Short Papers)*, 31– 36.

Gong, Z.; Wang, W.; Li, B.; Song, D.; and Ku, W.-S. 2018. Adversarial texts with gradient methods. *arXiv preprint arXiv:1801.07175*.

Goodfellow, I. J.; Shlens, J.; and Szegedy, C. 2015. Explaining and harnessing adversarial examples. In *3nd International Conference on Learning Representations, ICLR 2015.*

Gumaei, A.; Al-Rakhami, M. S.; Hassan, M. M.; De Albuquerque, V. H. C.; and Camacho, D. 2022. An effective approach for rumor detection of Arabic tweets using extreme gradient boosting method. *Transactions on Asian and Low-Resource Language Information Processing*, 21(1): 1–16.

Guo, H.; Cao, J.; Zhang, Y.; Guo, J.; and Li, J. 2018. Rumor detection with hierarchical social attention network. In *Proceedings of the 27th ACM International Conference on Information and Knowledge Management*, 943–951.

Hochreiter, S.; and Schmidhuber, J. 1997. Long short-term memory. *Neural computation*, 9(8): 1735–1780.

Ishida, T.; Yamane, I.; Sakai, T.; Niu, G.; and Sugiyama, M. 2020. Do We Need Zero Training Loss After Achieving Zero Training Error? In *International Conference on Machine Learning*, 4604–4614. PMLR.

Jia, R.; and Liang, P. 2017. Adversarial Examples for Evaluating Reading Comprehension Systems. In *Proceedings* of the 2017 Conference on Empirical Methods in Natural Language Processing, 2021–2031.

Keskar, N. S.; Nocedal, J.; Tang, P. T. P.; Mudigere, D.; and Smelyanskiy, M. 2019. On large-batch training for deep learning: Generalization gap and sharp minima. In *5th International Conference on Learning Representations, ICLR* 2017.

Kingma, D. P.; and Ba, J. 2014. Adam: A method for stochastic optimization. *arXiv preprint arXiv:1412.6980*.

Kochkina, E.; Liakata, M.; and Zubiaga, A. 2018. Pheme dataset for rumour detection and veracity classification. *figshare, Jun.*

Li, H.; Xu, Z.; Taylor, G.; Studer, C.; and Goldstein, T. 2018. Visualizing the loss landscape of neural nets. In *Proceedings* of the 32nd International Conference on Neural Information *Processing Systems*, 6391–6401.

Li, J.; Ni, S.; and Kao, H.-Y. 2020. Birds of a Feather Rumor Together? Exploring Homogeneity and Conversation Structure in Social Media for Rumor Detection. *IEEE Access*, 8: 212865–212875.

Li, J.; Ni, S.; and Kao, H.-Y. 2021. Meet The Truth: Leverage Objective Facts and Subjective Views for Interpretable Rumor Detection. In *Findings of the Association for Computational Linguistics: ACL-IJCNLP 2021*.

Li, J.; Sujana, Y.; and Kao, H.-Y. 2020. Exploiting microblog conversation structures to detect rumors. In *Proceedings of the 28th International Conference on Computational Linguistics*, 5420–5429.

Liu, Y.; and Wu, Y.-F. B. 2018. Early detection of fake news on social media through propagation path classification with

recurrent and convolutional networks. In *Thirty-second AAAI* conference on artificial intelligence.

MA, J.; GAO, W.; MITRA, P.; KWON, S.; JANSEN, B. J.; WONG, K. F.; and CHA, M. 2016. Detecting rumors from microblogs with recurrent neural networks.(2016). In *Proceedings of the 25th International Joint Conference on Artificial Intelligence (IJCAI 2016)*, 3818–3824.

Ma, J.; Gao, W.; and Wong, K.-F. 2018. Rumor detection on twitter with tree-structured recursive neural networks. Association for Computational Linguistics.

Ni, S.; Li, J.; and Kao, H.-Y. 2021a. DropAttack: A Masked Weight Adversarial Training Method to Improve Generalization of Neural Networks. *arXiv preprint arXiv:2108.12805*.

Ni, S.; Li, J.; and Kao, H.-Y. 2021b. MVAN: Multi-View Attention Networks for Fake News Detection on Social Media. *IEEE Access*.

Pennington, J.; Socher, R.; and Manning, C. D. 2014. Glove: Global vectors for word representation. In *Proceedings of the 2014 conference on empirical methods in natural language processing (EMNLP)*, 1532–1543.

Ren, S.; Deng, Y.; He, K.; and Che, W. 2019. Generating natural language adversarial examples through probability weighted word saliency. In *Proceedings of the 57th annual meeting of the association for computational linguistics*, 1085–1097.

Ruchansky, N.; Seo, S.; and Liu, Y. 2017. Csi: A hybrid deep model for fake news detection. In *Proceedings of the 2017 ACM on Conference on Information and Knowledge Management*, 797–806.

Shu, K.; Cui, L.; Wang, S.; Lee, D.; and Liu, H. 2019. defend: Explainable fake news detection. In *Proceedings of the* 25th ACM SIGKDD international conference on knowledge discovery & data mining, 395–405.

Sujana, Y.; Li, J.; and Kao, H.-Y. 2020. Rumor Detection on Twitter Using Multiloss Hierarchical BiLSTM with an Attenuation Factor. In *Proceedings of the 1st Conference of the Asia-Pacific Chapter of the Association for Computational Linguistics and the 10th International Joint Conference on Natural Language Processing*, 18–26.

Szegedy, C.; Zaremba, W.; Sutskever, I.; Bruna, J.; Erhan, D.; Goodfellow, I.; and Fergus, R. 2014. Intriguing properties of neural networks. In *2nd International Conference on Learning Representations, ICLR 2014*.

Tasnim, S.; Hossain, M. M.; and Mazumder, H. 2020. Impact of rumors and misinformation on COVID-19 in social media. *Journal of preventive medicine and public health*, 53(3): 171–174.

Yang, Y.; Zheng, L.; Zhang, J.; Cui, Q.; Li, Z.; and Yu, P. S. 2018. TI-CNN: Convolutional neural networks for fake news detection. *arXiv preprint arXiv:1806.00749*.

Yu, F.; Liu, Q.; Wu, S.; Wang, L.; and Tan, T. 2019. Attentionbased convolutional approach for misinformation identification from massive and noisy microblog posts. *Computers & Security*, 83: 106–121.

Zeng, G.; Qi, F.; Zhou, Q.; Zhang, T.; Hou, B.; Zang, Y.; Liu, Z.; and Sun, M. 2021. Openattack: An open-source textual

adversarial attack toolkit. In Proceedings of the 59th Annual Meeting of the Association for Computational Linguistics and the 11th International Joint Conference on Natural Language Processing: System Demonstrations, 363–371.

Zhao, Z.; Dua, D.; and Singh, S. 2018. Generating Natural Adversarial Examples. In *International Conference on Learning Representations*.

Zhou, K.; Shu, C.; Li, B.; and Lau, J. H. 2019. Early rumour detection. In *Proceedings of the 2019 Conference of the North American Chapter of the Association for Computational Linguistics: Human Language Technologies, Volume 1* (Long and Short Papers), 1614–1623.