Three-Channel Kondo Effect Emerging from Ho Ions

Takashi Hotta

Department of Physics, Tokyo Metropolitan University, Hachioji, Tokyo 192-0397, Japan

(Received October 1, 2021)

We illustrate the emergence of the three-channel Kondo effect in a seven-orbital impurity Anderson model hybridized with Γ_7 and Γ_8 conduction electron bands employing a numerical renormalization group method. In particular, we focus on the case with ten local f electrons corresponding to a Ho³⁺ ion. By investigating the dependence of the lowtemperature behavior of the f-electron entropy on the crystalline electric field potential and hybridization, we found a residual entropy of log ϕ with the golden ratio $\phi = (1 + \sqrt{5})/2$, characteristic of the three-channel Kondo effect, for the wide range of parameters of the local Γ_5 triplet ground state. To improve our insight of local impurity spin, we explored a quantum critical point between three-channel Kondo and Fermi-liquid phases. Finally, we briefly discussed the cubic Ho compound as a candidate to observe experimentally the three-channel Kondo effect.

The multi-channel Kondo effect has been discussed for a long time as a potential source of exotic quantum ground states, such as the non-Fermi liquid phase, after the pioneering proposal of the multi-channel Kondo effect concept by Nozières and Blandin.¹⁾ In particular, the two-channel Kondo effect has been vigorously researched both in experimental and theoretical fields. This research intensified after Cox pointed out that there exist two screening channels concerning the quadrupole degrees of freedom of a cubic uranium compound with non-Kramers doublet ground state.^{2,3)} Experimental studies to observe the two-channel Kondo effect have had significant advances in observing the signals of the two-channel Kondo effect in cubic Pr compounds with non-Kramers doublet ground state.^{4–8)}

For the past three decades, there has been significant attention on the quadrupole Kondo phenomenon to realize the two-channel Kondo effect, but it is also important to pay renewed attention to the magnetic two-channel Kondo effect based on the original concept by Nozières and Blandin. From this revival viewpoint, the present author has confirmed the emergence of the two-channel Kondo effect in Nd ions for the wide range of parameters of the local Γ_6 ground state.⁹⁾ This is considered to be the magnetic two-channel Kondo effect.

Here, we have a naive question on the realization of the multi-channel Kondo phenomena beyond the two-channel Kondo effect. For instance, it is intriguing to clarify the appearance of the three-channel Kondo effect. Concerning this point, in the three-orbital Anderson model of a single C_{60} molecule, Leo and Fabrizio discussed the phase diagram including the three-channel Kondo state.¹⁰⁾ However, research on the three-channel Kondo effect in *f*-electron systems, including rare-earth and actinide ions, has not been performed. The three-channel Kondo effect was not observed in our previous research on the three-band Anderson model with light rare-earth ions. Thus, it is necessary to focus on heavy rare-earth ions, which have not been regarded as a stage for the multi-channel Kondo effect.

In this study, we propose that the three-channel Kondo effect can be observed in the cubic Ho compound. By using a numerical renormalization group (NRG) method, we analyze a seven-orbital impurity Anderson model hybridized with Γ_8 and Γ_7 conduction electrons for a case with ten local *f* elec-

trons corresponding to a Ho³⁺ ion. Then, we find a residual entropy of log ϕ with the golden ratio $\phi = (1+\sqrt{5})/2$ as a signal of the three-channel Kondo effect for the local Γ_5 triplet ground state. We also discuss local impurity spin by investigating quantum critical behavior between the three-channel Kondo and Fermi-liquid phases. Finally, we provide a short comment on the candidate material to detect the three-channel Kondo effect.

For the description of the local f-electron model, first, we define the one f-electron state from the eigenstate of the spinorbit and crystalline electric field (CEF) potential terms. Under the cubic CEF potentials, we find Γ_7 doublet and Γ_8 quartet from j = 5/2 sextet, whereas we obtain a Γ_6 doublet, Γ_7 doublet, and Γ_8 quartet from the j = 7/2 octet. With the use of these one-electron states as bases, the local f-electron Hamiltonian is expressed as

$$H_{\rm loc} = \sum_{j,\mu,\tau} (\lambda_j + B_{j,\mu}) f^{\dagger}_{j\mu\tau} f_{j\mu\tau} + E_f n + \sum_{j_1 \sim j_4} \sum_{\mu_1 \sim \mu_4} \sum_{\tau_1 \sim \tau_4} I^{j_1 j_2, j_3 j_4}_{\mu_1 \tau_1 \mu_2 \tau_2, \mu_3 \tau_3 \mu_4 \tau_4}$$
(1)
$$\times f^{\dagger}_{j_1 \mu_1 \tau_1} f^{\dagger}_{j_2 \mu_2 \tau_2} f_{j_3 \mu_3 \tau_3} f_{j_4 \mu_4 \tau_4},$$

where $f_{j\mu\tau}$ is the annihilation operator of a localized f electron in the bases of (j, μ, τ) , j is the total angular momentum, j = 5/2 and 7/2 are denoted by "a" and "b", respectively, μ distinguishes the cubic irreducible representation, Γ_8 states are distinguished by $\mu = \alpha$ and β , while the Γ_7 and Γ_6 states are labeled by $\mu = \gamma$ and δ , respectively, τ denotes the pseudo-spin, which distinguishes the degeneracy concerning the time-reversal symmetry, n is the local f-electron number at an impurity site, and E_f is the f-electron level to control n. In this paper, we set $\hbar = k_{\rm B} = 1$ and the energy unit as eV.

Concerning the spin-orbit term, we obtain $\lambda_a = -2\lambda$ and $\lambda_b = 3\lambda/2$, where λ is the spin-orbit coupling of the f electron. In this study, we set $\lambda = 0.265$ for the Ho ions.¹¹) For the CEF potential term of j = 5/2, we obtain $B_{a,\alpha} = B_{a,\beta} = 1320B_4^0/7$ and $B_{a,\gamma} = -2640B_4^0/7$, where B_4^0 denotes the fourth-order CEF parameter in the table of Hutchings for the angular momentum $\ell = 3$.¹² Note that the sixth-order CEF potential term B_6^0 does not appear for j = 5/2

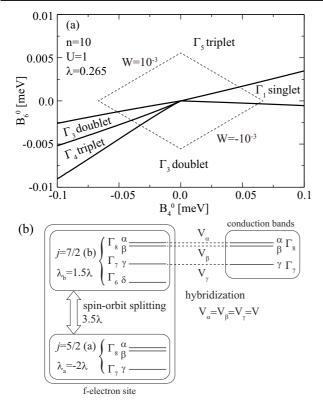


Fig. 1. (a) Local CEF ground-state phase diagram on the (B_4^0, B_6^0) plane for n = 10 with U = 1 and $\lambda = 0.265$. The dashed rhombus denotes the trajectory of $B_4^0 = Wx/15$ and $B_6^0 = W(1 - |x|)/180$ for $-1 \le x \le 1$ with $W = \pm 10^{-3}$. (b) Schematic view of the seven-orbital impurity Anderson model. The left part indicates the local *f*-electron states in a *j*-*j* coupling scheme, whereas the upper right part denotes three conduction bands hybridized with the j = 7/2 states of the same irreducible representations.

since the maximum size of the change of the total angular momentum is less than six. On the other hand, for j = 7/2, we obtain $B_{b,\alpha} = B_{b,\beta} = 360B_4^0/7 + 2880B_6^0$, $B_{b,\gamma} = -3240B_4^0/7 - 2160B_6^0$, and $B_{b,\delta} = 360B_4^0 - 3600B_6^0/7$. Note that the B_6^0 terms appear in this case. For the Coulomb interaction terms, we do not show the explicit forms of I, but they are expressed by the four Slater-Condon parameters, F^0 , F^2 , F^4 , and $F^{6,13}$ These values should be determined from experimental results, but here we simply set the ratio as $F^0/10 = F^2/5 = F^4/3 = F^6 = U$,¹⁴ where U indicates the Hund's rule interaction among the f orbitals and the magnitude is set as unity in this study.

First let us consider the local CEF ground-state phase diagram for n = 10. The ground-state multiplet for $B_4^0 = B_6^0 =$ 0 is characterized by the total angular momentum J = 8. Under the cubic CEF potentials, the sept-dectet of J = 8 is split into four groups as one Γ_1 singlet, two Γ_3 doublets, two Γ_4 triplets, and two Γ_5 triplets.¹⁵⁾ Then, we obtain four kinds of local ground states for n = 10, as shown in Fig. 1(a). Roughly speaking, the Γ_5 triplet appears widely for $B_6^0 > 0$, whereas the Γ_3 doublet is found for $B_6^0 < 0$. In the region of $B_6^0 \approx 0$ and $B_4^0 > 0$, the Γ_1 singlet was stabilized. For $B_4^0 < 0$, we find the Γ_3 doublet and Γ_4 triplet in a narrow region between the Γ_5 triplet and Γ_3 doublet.

In the following calculations, we use the parametrization as $B_4^0 = Wx/F(4)$ and $B_6^0 = W(1 - |x|)/F(6)$,¹⁵⁾ where x specifies the CEF scheme for the O_h point group, while W determines the energy scale of the CEF potentials. We choose F(4) = 15 and F(6) = 180 for $\ell = 3$.¹²⁾ The trajectory of B_4^0 and B_6^0 for $-1 \le x \le 1$ with a fixed value of |W| (W > 0 and W < 0) forms a rhombus in the planes of B_4^0 and B_6^0 . The rhombus for $|W| = 10^{-3}$ is shown in Fig. 1(a).

To construct the impurity Anderson model, we further consider the Γ_7 and Γ_8 conduction electron bands hybridized with localized f electrons. Since we focus on the case of n = 10, the j = 5/2 sextet is considered to be fully occupied and the Fermi level is situated among the j = 7/2 octet. Thus, we consider only the hybridization between the conduction and j = 7/2 electrons. As schematically shown in Fig. 1(b), the seven-orbital Anderson model is given by

$$H = \sum_{\boldsymbol{k},\mu,\tau} \varepsilon_{\boldsymbol{k}} c^{\dagger}_{\boldsymbol{k}\mu\tau} c_{\boldsymbol{k}\mu\tau} + \sum_{\boldsymbol{k},\mu,\tau} V_{\mu} (c^{\dagger}_{\boldsymbol{k}\mu\tau} f_{b\mu\tau} + \text{h.c.}) + H_{\text{loc}}, \quad (2)$$

where $\varepsilon_{\mathbf{k}}$ is the dispersion of the conduction electron with the wave vector \mathbf{k} , $c_{\mathbf{k}\mu\tau}$ is the annihilation operator of the conduction electrons, and V_{μ} denotes the hybridization between the localized and conduction electrons of the μ orbital. In this study, we assume $V_{\alpha} = V_{\beta} = V_{\gamma} = V$. Note that $V_{\alpha} = V_{\beta}$ from the cubic symmetry, whereas V_{γ} can take a different value from that of the Γ_8 conduction band. The effect of the difference in V_{α} and V_{γ} will be discussed in a future study.

In this study, we analyzed the model by employing the NRG method.^{16,17)} We introduced a cut-off Λ for the logarithmic discretization of the conduction band. Due to limited computer resources, we kept M low-energy states. Here, we used $\Lambda = 8$ and M = 5,000. In the NRG calculation, the temperature T was defined as $T = D\Lambda^{-(N-1)/2}$, where D is half the conduction band width, which was set as 1 eV, and N is the number of renormalization steps.

Now, we show the NRG results of f-electron entropy. In Fig. 2(a), we select several results for $(W, x) = (10^{-3}, 1.0)$ $(\Gamma_1 \text{ singlet}), (-10^{-3}, 0.0) (\Gamma_3 \text{ doublet}), (-10^{-3}, 0.55) (\Gamma_4$ triplet), and $(10^{-3}, 0.0)$ (Γ_5 triplet) with V = 0.7. For the Γ_1 singlet, we obtain the CEF singlet state. In fact, the residual entropy becomes zero monotonically. For the Γ_4 triplet, we find a tiny shoulder structure with an entropy smaller than $\log 3$ at around $T \sim 10^{-4}$, suggesting a remnant of a local triplet state, but at low temperatures, we obtain the Fermiliquid phase. For the Γ_3 doublet, we observe the shoulder structure for an entropy smaller than $\log 3$. The ground state is the Γ_3 doublet, but there exists an excited state of a Γ_4 triplet with a very small excitation energy.^{18,19)} Due to the hybridization effect, the role of the Γ_4 triplet becomes significant. Subsequently, a signal of a local triplet state appears. Note that at low temperatures, we also arrive at the Fermi-liquid phase.

Let us discuss the case of the Γ_5 triplet where a residual entropy of $\log \phi$ is observed at low temperatures with the golden ratio $\phi = (1 + \sqrt{5})/2$. The analytic value of the residual entropy S_{ana} for the multi-channel Kondo effect is given by²⁰⁾

$$S_{\rm ana} = \log \frac{\sin[(2S+1)\pi/(n_{\rm c}+2)]}{\sin[\pi/(n_{\rm c}+2)]},$$
(3)

where S denotes the local impurity spin and n_c indicates the number of channels. In the present case with $n_c = 3$, we obtain $S_{\text{ana}} = \log \phi$ for both the cases of S = 1/2 and 1. Thus, in any case, the residual entropy $\log \phi$ is considered to be characteristic of the three-channel Kondo effect.

To clarify the range of the parameter region for the appear-

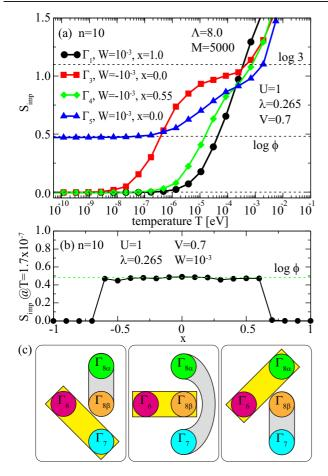


Fig. 2. (Color online) (a) Entropies vs. temperature for several sets of W and x. (b) Residual entropies at $T = 1.7 \times 10^{-7}$ vs. x for $W = 10^{-3}$. (c) Schematic view of the main components of the local Γ_5 triplet state. The rectangle and oval denote the triplet and singlet pairs, respectively.

ance of the three-channel Kondo phenomenon, we repeat the NRG calculations by changing the values of x from -1.0 to 1.0 with step of 0.1 while the other parameters are fixed. In Fig. 2(b), we depict the residual entropy at $T = 1.7 \times 10^{-7}$ as a function of x. We observe an entropy plateau of $\log \phi$ for a wide range of parameters in the region of the Γ_5 triplet, as shown in Fig. 1(a). Note that the Γ_5 triplet state also appears in the region of $-1.0 \le x \le -0.7$. However, owing to the effect of the first excited state of the Γ_3 doublet with a small excitation energy, the three-channel Kondo phase is considered to be suppressed. In conclusion, the three-channel Kondo effect appears in the region of the local Γ_5 triplet state.

For $n_c = 3$, the value of S is not determined only from the residual entropy, although S = 1 is expected in the Γ_5 triplet state. To clarify the origin of the local impurity spin, we briefly discuss the local ground state. Since the j = 5/2 states are fully occupied in the main components of the local ground state for n = 10, we accommodate four electrons in the j = 7/2 states. From the numerical diagonalization of H_{loc} , we find that the main components of the local ground states are expressed by the combination of the pseudo-spin triplet and singlet pairs, as schematically shown in Fig. 2(c). Note that the ground states include other components obtained by exchanging the triplet and singlet pairs. The existence of the pseudo-spin triplet pair in the local ground states seems to be consistent with the magnetic origin of S = 1.

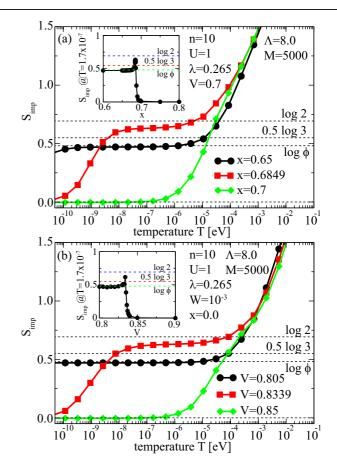


Fig. 3. (Color online) (a) Entropies vs. temperature for x = 0.65, 0.6849, and 0.7 with $W = 10^{-3}$ and V = 0.7. Inset denotes the residual entropies at $T = 1.7 \times 10^{-7}$ vs. x for $0.6 \le x \le 0.8$. (b) Entropies vs. temperature for V = 0.805, 0.8339, and 0.85 with $W = 10^{-3}$ and x = 0.0. Inset denotes the residual entropies at $T = 1.7 \times 10^{-7}$ vs. V for $0.8 \le V \le 0.9$.

To confirm the value of S, we explore a quantum critical point (QCP) between the three-channel Kondo and Fermiliquid phases. It has been recognized that the QCP appears at the transition between the screened Kondo and local singlet phases, characterized by the residual entropy of $0.5 \log 2.^{21-40}$ Quite recently, the present author clarified that the QCP between the two-channel Kondo and Fermi-liquid phases is characterized by $\log \phi.^{41}$

The QCP between the three-channel Kondo and Fermiliquid phases is expected to be characterized by the residual entropy of the four-channel Kondo effect. From eq. (3), we obtain $S_{\text{ana}} = 0.5 \log 3$ and $\log 2$ for S = 1/2 and 1, respectively, for $n_c = 4$. Figure 3(a) shows the *f*-electron entropies for $W = 10^{-3}$ and V = 0.7 between x = 0.65 and 0.7. For x = 0.65, we observe the three-channel Kondo phase, while for x = 0.7, the local singlet phase appears. At x = 0.6849, the entropy plateaus with a value between $0.5 \log 3$ and $\log 2$, and it exits the plateau at around $T \sim 10^{-10}$. We deduce this as the signal of the QCP between the three-channel Kondo and Fermi-liquid phases. Note that this behavior has also been observed in the region between x = -0.7 and -0.6.

In the inset of Fig. 3(a), we plot the value of the entropy at $T = 1.7 \times 10^{-7}$ as a function of x between x = 0.6 and 0.7. The entropy forms a sharp peak at around $x \approx 0.685$, and the peak assumes a value between $0.5 \log 3$ and $\log 2$. Since this value is apparently larger than $0.5 \log 3$, we deduce that the

peak denotes the QCP characterized by the residual entropy of the four-channel Kondo effect with S = 1. This result is consistent with the considerations of the local ground state.

Note that the entropy plateau does not reach log 2, which is the value obtained from eq. (3). The precision of the NRG calculation provides a simple explanation for this. If this is true, the plateau value is thought to converge to log 2 for larger Mand smaller Λ . Another explanation is the effect of the excited states on the entropy. The QCP appears in the region where the local CEF state changes between the Γ_5 triplet and Γ_1 singlet, but for Ho³⁺ ions, there also exist Γ_4 triplet and Γ_3 doublet excited states for a small excitation energy, such as 26.9 K for x = 0.6849 in Fig. 3(a). Calculations of the NRG using larger M and smaller Λ values must be performed in the future. In addition, the possibility that the entropy plateau significantly deviates from eq. (3) owing to the effect of excited states should be seriously considered.

To confirm the QCP behavior, we also discuss the V dependence of the entropy. Figure 3(b) shows the f-electron entropies for $W = 10^{-3}$ and x = 0.0 between V = 0.8 and 0.85. For V = 0.805, we observe the three-channel Kondo phase, while for V = 0.85, the local singlet phase appears. At V = 0.8339, we again encounter the QCP behavior. Namely, an entropy plateau with a value between $0.5 \log 3$ and $\log 2$ is observed. In the inset of Fig. 3(b), we plot the value of the entropy at $T = 1.7 \times 10^{-7}$ as a function of V between V = 0.8 and 0.9. We observe that the entropy forms a sharp peak at around V = 0.834, and the peak assumes a value between $0.5 \log 3$ and $\log 2$. This peak is believed to denote the QCP characterized by the residual entropy of the four-channel Kondo effect with S = 1.

Here, we comment on the multipole state to support the magnetic origin of S = 1. Since we included the three conduction bands, multipoles up to rank 5 must be considered. After the diagonalization of the multipole susceptibility matrix obtained in the NRG calculations, in the three-channel Kondo phase, we found a Γ_{4u} multipole state with the largest eigenvalue given by the combination of dipole, octupole, and dotoriacontapole. Note that "u" in the subscript denotes ungerade, indicating the odd parity of time reversal symmetry. Qualitatively, the Γ_{4u} multipole state is consistent with the conclusion of the magnetic three-channel Kondo effect characterized by S = 1. Details of the multipole susceptibility in the three-channel Kondo phase will be discussed elsewhere in the future.

Finally, we briefly discuss the cubic Ho compound as a candidate for detecting the three-channel Kondo behavior. One way of investigating this compound as a candidate to detect the three-channel Kondo behavior is to synthesize HoT₂X₂₀ (T: transition metal element; X=Zn and Al). Corresponding Pr and Nd compounds are considered to have Γ_3 and Γ_6 ground states, respectively,^{5-8, 42, 43)} suggesting that W > 0 and $x \approx 0$ in the 1-2-20 crystal structure.^{9,38,41)} Note also that the cage structure is useful for increasing the magnitude of hybridization, because the rare-earth ion is surrounded by many ligand ions. Thus, we expect the emergence of the three-channel Kondo effect in HoT₂X₂₀.

In summary, we have investigated the seven-orbital Anderson model hybridized with three conduction bands employing the NRG method. We found a residual entropy of $\log \phi$, which is characteristic of the three-channel Kondo effect in the wide region of the local Γ_5 triplet ground state. We also discussed the QCP between the three-channel Kondo and Fermi-liquid phases. We expect that the three-channel Kondo effect will be observed in Ho 1-2-20 compounds.

The author thanks K. Hattori for discussions on the Kondo effect. The computation in this work was partly done using the facilities of the Supercomputer Center of Institute for Solid State Physics, University of Tokyo.

- 1) Ph. Nozières and A. Blandin, J. Phys. F 41, 193 (1980).
- 2) D. L. Cox, Phys. Rev. Lett. 59, 1240 (1987).
- D. L. Cox and A. Zawadowski, *Exotic Kondo Effects in Metals* (Taylor & Francis, London, 1999), p. 24.
- 4) A. Sakai and S. Nakatsuji, J. Phys. Soc. Jpn. 80, 063701 (2011).
- T. Onimaru, K. T. Matsumoto, Y. F. Inoue, K. Umeo, Y. Saiga, Y. Matsushita, R. Tamura, K. Nishimoto, I. Ishii, T. Suzuki, and T. Takabatake, J. Phys. Soc. Jpn. **79**, 033704 (2010).
- T. Onimaru, K. T. Matsumoto, Y. F. Inoue, K. Umeo, T. Sakakibara, Y. Karaki, M. Kubota, and T. Takabatake, Phys. Rev. Lett. **106**, 177001 (2011).
- R. Higashinaka, A. Nakama, M. Ando, M. Watanabe, Y. Aoki, and H. Sato, J. Phys. Soc. Jpn. 80, SA048 (2011).
- As a review, see also T. Onimaru and H. Kusunose, J. Phys. Soc. Jpn. 85, 082002 (2016) and references therein.
- 9) T. Hotta, J. Phys. Soc. Jpn. 86, 083704 (2017).
- 10) L. De Leo and M. Fabrizio, Phys. Rev. Lett. 94, 236401 (2005).
- 11) S. Hüfner, *Optical Spectra of Transparent Rare Earth Compounds*, (Academic Press, New York, 1978).
- 12) M. T. Hutchings, Solid State Phys. 16, 227 (1964).
- J. C. Slater, Quantum Theory of Atomic Structure (McGraw-Hill, New York, 1960).
- 14) T. Hotta and H. Harima, J. Phys. Soc. Jpn. 75, 124711 (2006).
- 15) K. R. Lea, M. J. M. Leask, and W. P. Wolf, J. Phys. Chem. Solids 23, 1381 (1962).
- 16) K. G. Wilson, Rev. Mod. Phys. 47, 773 (1975).
- 17) H. R. Krishna-murthy, J. W. Wilkins, and K. G. Wilson, Phys. Rev. B 21, 1003 (1980).
- 18) T. Hotta, J. Phys. Soc. Jpn. 74, 1275 (2005).
- 19) T. Hotta, J. Phys. Soc. Jpn. 76, 083705 (2007).
- 20) I. Affleck and A. W. W. Ludwig, Nucl. Phys. B 360, 641 (1991).
- 21) M. Koga and H. Shiba, J. Phys. Soc. Jpn. 64, 4345 (1995).
- 22) M. Koga and H. Shiba, J. Phys. Soc. Jpn. 65, 3007 (1996).
- 23) H. Kusunose and K. Miyake, J. Phys. Soc. Jpn. 66, 1180 (1997).
- 24) H. Kusunose, J. Phys. Soc. Jpn. 67, 61 (1998).
- 25) Y. Shimizu, O. Sakai, and S. Suzuki, J. Phys. Soc. Jpn. 67, 2395 (1998).
- 26) M. Koga, G. Zaránd, and D. L. Cox, Phys. Rev. Lett. 83, 2421 (1999).
- 27) M. Koga, Phys. Rev. B 61, 395 (2000).
- 28) S. Yotsuhashi, K. Miyake, and H. Kusunose, J. Phys. Soc. Jpn. 71, 389 (2002).
- 29) M. Fabrizio, A. F. Ho, L. De Leo, and G. E. Santoro, Phys. Rev. Lett. 91, 246402 (2003).
- 30) L. D. Leo and M. Fabrizio, Phys. Rev. B 69, 245114 (2004).
- 31) K. Hattori and K. Miyake, J. Phys. Soc. Jpn. 74, 2193 (2005).
- 32) M. Koga and M. Matsumoto, Phys. Rev. B 77, 094411 (2008).
- 33) S. Nishiyama, H. Matsuura, and K. Miyake, J. Phys. Soc. Jpn. 79, 104711 (2010).
- 34) S. Nishiyama and K. Miyake, J. Phys. Soc. Jpn. 80, 124706 (2011).
- 35) A. K. Mitchell and E. Sela, Phys. Rev. B 85, 235127 (2012).
- 36) R. Shiina, J. Phys. Soc. Jpn. 86, 034705 (2017).
- 37) R. Shiina, J. Phys. Soc. Jpn. 87, 014702 (2018).
- 38) T. Hotta, Physica B **536**, 203 (2018).
- 39) M. Koga and M. Matsumoto, J. Phys. Soc. Jpn. 88, 034713 (2019).
- 40) D. Matsui and T. Hotta, JPS Conf. Proc. 30, 011125 (2020).
- 41) T. Hotta, J. Phys. Soc. Jpn. 89, 114706 (2020).
- 42) Y. Yamane, R. J. Yamada, T. Onimaru, K. Uenishi, K. Wakiya, K. T. Matsumoto, K. Umeo, and T. Takabatake, J. Phys. Soc. Jpn. 86, 054708 (2017).
- 43) R. Yamamoto, T. Onimaru, R. J. Yamada, Y. Yamane, Y. Shimura, K. Umeo, and T. Takabatake, J. Phys. Soc. Jpn. 88, 044703 (2019).