Introduction to classical and quantum integrability

Ana L. Retore¹ retorea@tcd.ie

Abstract

In these lecture notes we aim for a pedagogical introduction to both classical and quantum integrability. Starting from Liouville integrability and passing through Lax pair and r-matrix we discuss the construction of the conserved charges for classical integrable models taking as example the harmonic oscillator. The construction of these charges for 2D integrable field theories is also discussed using a Lax connection and the Sine-Gordon model as example. On the quantum side, the XXZ spin chain is used to explain the systematic construction of the conserved charges starting from a quantum R-matrix, solution of the quantum Yang-Baxter equation. The diagonalization of these charges is performed using the algebraic Bethe ansatz. At the end, the interpretation of the R-matrix as an S-matrix in a scattering process is also presented.

These notes were written for the lectures delivered at the school "Integrability, Dualities and Deformations", that ran from 23 to 27 August 2021 in Santiago de Compostela and virtually.

¹School of Mathematics & Hamilton Mathematics Institute, Trinity College Dublin, Dublin, Ireland, retorea@tcd.ie

Contents

1	Intr	oduction and motivation	3	
2	Some notation and basic properties			
	2.1	Poisson bracket	5	
	2.2	Kronecker product	5	
3	Clas	ssical integrability	10	
	3.1	Liouville integrability	11	
	3.2	Lax pair and Classical Yang-Baxter equation	12	
		3.2.1 "Constant" Lax pair	12	
		3.2.2 Lax pair depending on a spectral parameter	15	
	3.3	Lax connection and integrable field theories	18	
	3.4	The monodromy matrix	19	
4	Qua	antum integrability	21	
	4.1	The XXZ spin chain: the Hamiltonian	21	
	4.2	Quantum R-matrix and the quantum Yang-Baxter equation	23	
	4.3	Obtaining the classical r-matrix from the quantum R-matrix	24	
	4.4	The XXZ R-matrix	26	
	4.5	The Lax operator	27	
	4.6	The monodromy matrix	29	
	4.7	The transfer matrix	31	
	4.8	Algebraic Bethe ansatz (ABA)	35	
	4.9	R-matrix as an S-matrix	41	
5	Son	ne applications	42	
\mathbf{A}	Pro	of of equation (3.27)	43	
в	Constructing the Lax pair for integrable hierarchies			
	B.1	General concepts	45	
		B.1.1 The algebra	45	
		B.1.2 The gradation	46	
		B.1.3 The strategy	47	

\mathbf{C}	New	v models	52
	B.3	The AKNS hierarchy	51
		B.2.2 mKdV equation, $M = 3$	50
		B.2.1 Sinh-Gordon model, $M = -1$	49
	B.2	Examples	48

1 Introduction and motivation

Integrable models play a role in many areas of physics ranging from condensed matter, to string theory, passing through Temperley-Lieb and Hecke algebras, quantum groups and Yangians, the bootstrap program, AdS/CFT, sigma models, quantum computing, statistical mechanics and many others [1–22]. Three aspects of integrable models are explored in the *Integrability, dualities and deformations school*: the basic concepts and techniques on both classical and quantum integrability presented in these lecture notes, integrable deformations of sigma models in Ben Hoare's lecture notes [23] and 4-dimensional Chern-Simons theory and integrable field theories in Sylvain Lacroix's lecture notes [24].

The reason why integrable models became so widely studied is that they possess a large amount of symmetries, which make them highly constrained and by consequence "exactly" solvable.

It is very hard to know *a priori* if a model is integrable or not. Several famous models like Kepler's problem, harmonic oscillator, KdV (Korteweg de-Vries), mKdV (modified KdV), Sine(Sinh)-Gordon and non-linear Schrödinger (NLS) are actually integrable [25–27]. Many of them are however highly non-linear and, without extra information, it would not be easy to guess that they are integrable.

They have nonetheless a lot of very interesting hidden structures. Solitons solutions are one example. They are localized solutions that preserve their form while moving, and in a scattering they emerge changed only by a phase shift. There are for example, systems called classical integrable hierarchies which have an infinite number of non-linear integrable equations, and all of them have soliton solutions of the same form.

We are interested however, in discussing what these models have in common and which strategy we can use to find and understand them.

One of the first very useful tools introduced in this area was the definition of Liouville integrability and the Liouville theorem. With them we learned that if a system with a finite number of degrees of freedom, in a 2n-dimensional phase space, has n charges in involution, it is always possible to solve such system by performing a finite number of integrals.

With the introduction of the Lax pair and the classical Yang-Baxter equation, the systematic construction of several new integrable models became possible, including integrable hierarchies associated to some algebras. The Lax connection plays a similar role for 2D integrable field theories.

The construction of new integrable models remains a modern and challenging task where several recent advancements have been made. There is a particular class of models that has been widely studied and where a lot of progress has been achieved in this direction: the 2dimensional sigma models and its deformations. The Lax connection appears very naturally in these models and in both [23] and [24] such cases are discussed using the Principal Chiral model (PCM) and its deformations as examples. In [24] we learn that different integrable sigma models can appear depending on the choice of boundary conditions in a 4-dimensional Chern-Simons theory [28–31]. So, this 4-dimensional Chern-Simons model works as a method to construct integrable models, which given the usual difficulties already discussed in doing this, makes it even more valuable.

Models that are classically integrable and therefore have many conserved charges, not necessarily remain integrable in their quantum version. One has to prove if that is the case depending on the model we are working on.

Many of the techniques developed to work with classical integrable models, however, like the Yang-Baxter equation and transfer matrices, for example, can be generalized to the quantum case.

Integrability has very interesting consequences in scattering of particles in (1+1) quantum field theories, for example. The infinity number of conserved charges is responsible for the factorized scattering, where a scattering process with *n*-particles, can be factorized in a sequence of $2 \rightarrow 2$ particles scattering [32]. The two-body S-matrix in such models is related to the R-matrix and has to satisfy the quantum Yang-Baxter equation (qYBE).

The existence of a quantum R-matrix, solution of the quantum Yang-Baxter equation allows for the systematic construction of the conserved charges, and techniques like Bethe ansatz allow most of the time for the solution of such models.

One very interesting application is in spin chains, which are discrete quantum spin systems which have applications ranging from $\mathcal{N} = 4$ Super Yang-Mills ($\mathcal{N} = 4$ SYM) theory to condensed matter. In these lecture notes we discuss a famous example of a spin chain, the XXZ model, which can be understood as a toy model to study magnetism. With this example it is possible to introduce all the important concepts and techniques we need.

Outline of these lecture notes: In Section 2 we present a short introduction to Poisson brackets and tensor products. Section 3 is dedicated to classical integrability, starting with Liouville integrability, Lax pair and Yang-Baxter equation for systems with finite number of degrees of freedom, followed by Lax connection and Yang-Baxter for classical field theory. The next section is dedicated to quantum integrability, more specifically to the construction of the XXZ periodic spin chain and solving it by using the algebraic Bethe ansatz. At the end of this section we shortly discuss the interpretation of the R-matrix as an S-matrix in a (1+1) quantum field theory. In Section 5 we mention some important areas where integrability plays an important role nowadays and provide some references and reviews on these topics. In Appendix A we provide a proof for equation (3.27), while Appendices B and C are dedicated to introduce integrable hierarchies and to explain a systematic method to find new solutions of the qYBE, respectively. Along these lecture notes we included many constructive exercises that we believe can help in the understanding of the concepts and techniques.

2 Some notation and basic properties

2.1 Poisson bracket

Consider a 2*n*-dimensional phase space with canonical coordinates $\{q_1, q_2, ..., q_n\}$ and $\{p_1, p_2, ..., p_n\}$. For two functions $F(\{q_i\}, \{p_i\})$ and $G(\{q_i\}, \{p_i\})$ in this space we can define a **Poisson bracket** as

$$\{F,G\} = \sum_{i=1}^{n} \left(\frac{\partial F}{\partial q_i} \frac{\partial G}{\partial p_i} - \frac{\partial F}{\partial p_i} \frac{\partial G}{\partial q_i} \right).$$
(2.1)

With this definition it is easy to see that

$$\{q_j, p_k\} = \delta_{j,k},\tag{2.2}$$

$$\{q_j, q_k\} = 0, (2.3)$$

$$\{p_j, p_k\} = 0. (2.4)$$

The Poisson bracket satisfies many important properties

1. $\{F, F\} = 0;$

2.
$$\{G, F\} = -\{F, G\};$$

- 3. $\{F, G + H\} = \{F, G\} + \{F, H\};$
- 4. $\{FG, H\} = F\{G, H\} + \{F, H\}G;$
- 5. $\{F, GH\} = G\{F, H\} + \{F, G\}H$; and finally the Jacobi identity:
- 6. $\{F, \{G, H\}\} + \{H, \{F, G\}\} + \{G, \{H, F\}\} = 0.$

Exercise 1: Check the properties (1)-(6).

2.2 Kronecker product

Both in classical and in quantum integrability **Kronecker product** (tensor product¹) is very important. It is a matrix operation that provides a way to deal with systems with

¹When doing calculations on Mathematica, use the command KroneckerProduct instead of TensorProduct. Although they both give the same result, TensorProduct gives the result in a format that is not useful for the calculations we need to perform.

more than one vector space V. We dedicate this section to explain it and show some of its properties in a very practical way.

Let us start by defining the tensor product of two vectors. Consider two vector spaces U (d_1 -dimensional) and V (d_2 -dimensional), and then consider a vector in each of these vector spaces, $|u\rangle \in U$ and $|v\rangle \in V$

$$|u\rangle = \begin{pmatrix} u_1 \\ u_2 \\ \vdots \\ u_{d_1} \end{pmatrix} \quad \text{and} \quad |v\rangle = \begin{pmatrix} v_1 \\ v_2 \\ \vdots \\ v_{d_2} \end{pmatrix}.$$
(2.5)

Their tensor product is given by placing $|v\rangle$ inside $|u\rangle$ in the following way

$$|u\rangle \otimes |v\rangle = \begin{pmatrix} u_1 |v\rangle \\ u_2 |v\rangle \\ \vdots \\ u_{d_1} |v\rangle \end{pmatrix}, \qquad (2.6)$$

where the product $u_i |v\rangle$ is the usual product between a scalar and a vector. Let us consider $d_1 = d_2 = 2$ for example:

$$|u\rangle \otimes |v\rangle = \begin{pmatrix} u_1 |v\rangle \\ u_2 |v\rangle \end{pmatrix} = \begin{pmatrix} u_1 \begin{pmatrix} v_1 \\ v_2 \end{pmatrix} \\ u_2 \begin{pmatrix} v_1 \\ v_2 \end{pmatrix} \end{pmatrix} = \begin{pmatrix} u_1 v_1 \\ u_1 v_2 \\ u_2 v_1 \\ u_2 v_2 \end{pmatrix}.$$
 (2.7)

Now, let us consider instead two $d \times d$ matrices A and B in End $(V \otimes V)$

$$A = \begin{pmatrix} a_{1,1} & a_{1,2} & \dots & a_{1,d} \\ a_{2,1} & a_{2,2} & \dots & a_{2,d} \\ \vdots & \vdots & \ddots & \vdots \\ a_{d,1} & a_{d,2} & \dots & a_{d,d} \end{pmatrix} \quad \text{and} \quad B = \begin{pmatrix} b_{1,1} & b_{1,2} & \dots & b_{1,d} \\ b_{2,1} & b_{2,2} & \dots & b_{2,d} \\ \vdots & \vdots & \ddots & \vdots \\ b_{d,1} & b_{d,2} & \dots & b_{d,d} \end{pmatrix}.$$
 (2.8)

The Kronecker product of A and B, $A \otimes B$, is obtained by placing B inside A in the following way

$$A \otimes B = \begin{pmatrix} a_{1,1}B & a_{1,2}B & \dots & a_{1,d}B \\ a_{2,1}B & a_{2,2}B & \dots & a_{2,d}B \\ \vdots & \vdots & \ddots & \vdots \\ a_{d,1}B & a_{d,2}B & \dots & a_{d,d}B \end{pmatrix}$$
(2.9)

where $a_{i,j}B$ correspond to the usual matrix product between a scalar and a matrix, or a matrix and a matrix, depending if $a_{i,j}$ is a scalar or a matrix, respectively.

For example, for a space V of dimension two with

$$A = \begin{pmatrix} a_{1,1} & a_{1,2} \\ a_{2,1} & a_{2,2} \end{pmatrix} \quad \text{and} \quad B = \begin{pmatrix} b_{1,1} & b_{1,2} \\ b_{2,1} & b_{2,2} \end{pmatrix}$$
(2.10)

the Kronecker product gives us

$$A \otimes B = \begin{pmatrix} a_{1,1}B & a_{1,2}B \\ a_{2,1}B & a_{2,2}B \end{pmatrix}$$
$$= \begin{pmatrix} a_{1,1}\begin{pmatrix} b_{1,1} & b_{1,2} \\ b_{2,1} & b_{2,2} \end{pmatrix} & a_{1,2}\begin{pmatrix} b_{1,1} & b_{1,2} \\ b_{2,1} & b_{2,2} \end{pmatrix} & a_{1,2}\begin{pmatrix} b_{1,1} & b_{1,2} \\ b_{2,1} & b_{2,2} \end{pmatrix} \\ a_{2,1}\begin{pmatrix} b_{1,1} & b_{1,2} \\ b_{2,1} & b_{2,2} \end{pmatrix} & a_{2,2}\begin{pmatrix} b_{1,1} & b_{1,2} \\ b_{2,1} & b_{2,2} \end{pmatrix} \end{pmatrix}$$
$$= \begin{pmatrix} a_{1,1}b_{1,1} & a_{1,1}b_{1,2} & a_{1,2}b_{1,1} & a_{1,2}b_{1,2} \\ a_{1,1}b_{2,1} & a_{1,1}b_{2,2} & a_{1,2}b_{2,1} & a_{1,2}b_{2,2} \\ a_{2,1}b_{1,1} & a_{2,1}b_{1,2} & a_{2,2}b_{1,1} & a_{2,2}b_{1,2} \\ a_{2,1}b_{2,1} & a_{2,1}b_{2,2} & a_{2,2}b_{2,1} & a_{2,2}b_{2,2} \end{pmatrix}.$$
(2.11)

When describing a system with N sites $V \otimes V \otimes ... \otimes V$, for an $A \in \text{End}(V)$ the notation A_i means acting non-trivially only on the *i*-th site, i.e.

$$A_{i} = \overbrace{\mathbb{I} \otimes \mathbb{I} \otimes \dots \otimes \mathbb{I} \otimes}^{(i-1)-\text{sites}} \underbrace{A}_{i\text{-th site}} \otimes \overbrace{\mathbb{I} \otimes \dots \otimes \mathbb{I}}^{(N-i)-\text{sites}}.$$
(2.12)

So, for example, if we are describing a system with N=2 and $V=\mathbb{C}^2$

$$A_{1} = A \otimes \mathbb{I} = \begin{pmatrix} a_{1,1} & 0 & a_{1,2} & 0 \\ 0 & a_{1,1} & 0 & a_{1,2} \\ a_{2,1} & 0 & a_{2,2} & 0 \\ 0 & a_{2,1} & 0 & a_{2,2} \end{pmatrix},$$
(2.13)
$$A_{2} = \mathbb{I} \otimes A = \begin{pmatrix} a_{1,1} & a_{1,2} & 0 & 0 \\ a_{2,1} & a_{2,2} & 0 & 0 \\ 0 & 0 & a_{1,1} & a_{1,2} \\ 0 & 0 & a_{2,1} & a_{2,2} \end{pmatrix}.$$
(2.14)

Now, consider an operator $B \in \text{End}(V \otimes V)$, for N sites, we can define $B_{i,j}$ as acting non-trivially only on the spaces i and j. For N = 3, for example

$$B_{1,2} = B \otimes \mathbb{I}, \tag{2.15}$$

$$B_{2,3} = \mathbb{I} \otimes B \tag{2.16}$$

i.e., $B_{1,2}$ acts non-trivially in the first two spaces and as an identity on the third, while $B_{2,3}$ acts trivially on the first space and non-trivially on the last two spaces. And how about $B_{1,3}$?

In order to construct $B_{1,3}$ we have to introduce another concept: the permutation operator P. The permutation operator is defined as the object that permutes two vectors:

$$P|a\rangle \otimes |b\rangle = |b\rangle \otimes |a\rangle. \tag{2.17}$$

Exercise 2: Prove that $P^2 = \mathbb{I}$.

So, P_{ij} switches vectors in positions *i* and *j*, for example

$$P_{1,2}|a_1\rangle \otimes |a_2\rangle \otimes |a_3\rangle \otimes \dots |a_N\rangle = |a_2\rangle \otimes |a_1\rangle \otimes |a_3\rangle \otimes \dots \otimes |a_N\rangle$$
(2.18)

while

$$P_{2,3}|a_1\rangle \otimes |a_2\rangle \otimes |a_3\rangle \otimes \dots |a_N\rangle = |a_1\rangle \otimes |a_3\rangle \otimes |a_2\rangle \otimes \dots \otimes |a_N\rangle$$
(2.19)

etc.

The same happens for matrices, P_{ij} basically switches positions $i \Leftrightarrow j$ so

$$P_{i,j}B_{i,j}P_{i,j} = B_{j,i},$$
(2.20)

and

$$B_{i,j} = P_{k,j} B_{i,k} P_{k,j}, = P_{i,k} B_{k,j} P_{i,k}.$$
(2.21)

Now, using equation (2.21) we can construct $B_{1,3}$ in two ways

$$B_{1,3} = P_{1,2}B_{2,3}P_{1,2}$$
 and $B_{1,3} = P_{2,3}B_{1,2}P_{2,3}$. (2.22)

So, when considering a system with many sites, there are many equivalent ways to construct $B_{i,j}$, given that k can assume many different values in equation (2.21).

Exercise 3: Consider an operator $B \in \text{End}(V \otimes V)$ and the permutation operator $P \in \text{End}(V \otimes V)$. Using the properties discussed above, for N = 5, construct $P_{2,4}$ and $B_{2,5}$ using only operators acting on consecutive sites.

Exercise 4: It is very useful to notice that $\operatorname{tr}_i P_{i,j} = I_j$. Prove this using

$$P = \sum_{i,j=1}^{2} e_{ij} \otimes e_{ji} \tag{2.23}$$

where $(e_{ij})_{\alpha\beta} = \delta_{i\alpha}\delta_{j\beta}$, i.e.,

$$e_{11} = \begin{pmatrix} 1 & 0 \\ 0 & 0 \end{pmatrix}, \quad e_{12} = \begin{pmatrix} 0 & 1 \\ 0 & 0 \end{pmatrix}, \quad \text{etc.}$$
 (2.24)

Exercise 5: Prove

$$(P_{1,2}P_{2,3}...P_{N-1,N})^{-1} = P_{N-1,N}...P_{2,3}P_{1,2}.$$
(2.25)

It is useful to notice that for $V = \mathbb{C}^2$ we can also write P as

$$P = \begin{pmatrix} 1 & 0 & 0 & 0 \\ 0 & 0 & 1 & 0 \\ 0 & 1 & 0 & 0 \\ 0 & 0 & 0 & 1 \end{pmatrix} = \begin{pmatrix} \frac{1+\sigma^z}{2} & \sigma^- \\ \sigma^+ & \frac{1-\sigma^z}{2} \end{pmatrix},$$
(2.26)

$$= \frac{1}{2} \left(\sigma_i^x \sigma_{i+1}^x + \sigma_i^y \sigma_{i+1}^y + \sigma_i^z \sigma_{i+1}^z + I_i I_{i+1} \right)$$
(2.27)

where $\sigma^{\pm} = \frac{1}{2} \left(\sigma^x \pm i \sigma^y \right)$ and $\sigma^{x,y,z}$ are the Pauli matrices.

Some extra properties that play a role on these lectures are

- 1. $(A+B) \otimes C = A \otimes C + B \otimes C;$
- 2. $A \otimes (B + C) = A \otimes B + A \otimes C;$
- 3. $(cA) \otimes B = A \otimes (cB) = c(A \otimes B);$

where A, B, C, D are matrices and c is a scalar function.

Also, if the dimensions of the matrices are such that the product AC and BD are well defined then

4. $(A \otimes B)(C \otimes D) = (AC) \otimes (BD).$

Exercise 6: For $A, B \in \text{End}(V \otimes V)$, understand why

$$[A_{12}, B_{34}] = 0 \tag{2.28}$$

is true for any two matrices A and B of same dimension.

Something that will appear often in the lectures, especially in the classical part, is the Poisson bracket of matrices. Now that we defined Kronecker product there is a simple way to introduce them.

Consider a matrix $A \in \text{End}(V)$

$$A = \sum_{i,j} a_{ij} e_{ij},\tag{2.29}$$

so that

$$A_1 = \sum_{i,j} a_{ij} (e_{ij} \otimes \mathbb{I}), \qquad (2.30)$$

$$A_2 = \sum_{k,l} a_{kl} (\mathbb{I} \otimes e_{kl}) \tag{2.31}$$

where again $(e_{ij})_{\alpha\beta} = \delta_{i\alpha}\delta_{j\beta}$.

The Poisson bracket of A_1 and A_2 is defined as

$$\{A_1, A_2\} = \sum_{i,j,k,l} \{a_{ij}, a_{kl}\} (e_{ij} \otimes e_{kl}).$$
(2.32)

Exercise 7: Assume the properties (1)-(6) from Section 2.1 are valid for F and G being matrices whose elements are functions of $\{q_i\}$ and $\{p_i\}$. Prove that if B is an invertible matrix then

$$\{A_1, B_2^{-1}\} = -B_2^{-1}\{A_1, B_2\}B_2^{-1}.$$
(2.33)

3 Classical integrability

Now, with all the prerequisites let us start the discussion of integrability. Some of the discussions in this section are highly based in the amazing book [26].

Consider a function $F(\{q_j\}, \{p_j\})$ in a 2n-dimensional phase space described by the conjugated variables $\{q_j\}$ and $\{p_j\}$

$$\dot{F} \equiv \frac{dF}{dt} = \sum_{i=1}^{n} \left(\frac{\partial F}{\partial q_i} \dot{q}_i + \frac{\partial F}{\partial p_i} \dot{p}_i \right).$$
(3.1)

We know, however, that the Hamilton equations are given by

$$\dot{q}_i = \frac{\partial H}{\partial p_i}, \quad \text{and} \quad \dot{p}_i = -\frac{\partial H}{\partial q_i}.$$
(3.2)

Substituting them in the equation (3.1) we obtain

$$\dot{F} = \sum_{i=1}^{n} \left(\frac{\partial F}{\partial q_i} \frac{\partial H}{\partial p_i} - \frac{\partial F}{\partial p_i} \frac{\partial H}{\partial q_i} \right)$$
(3.3)

where the rhs can be recognized as the Poisson bracket of F and H

$$\dot{F} = \{F, H\}.$$
 (3.4)

So, any function of $\{p_i\}$ and $\{q_i\}$ in the phase space will have its evolution described by the equation (3.4).

From this we can immediately say that any function F satisfying $\{F, H\} = 0$ is conserved. The Hamiltonian itself is the most obvious example

$$\dot{H} = \{H, H\} = 0 \Rightarrow H = E = \text{constant.}$$
(3.5)

3.1 Liouville integrability

A system in the 2n-dimensional phase space described above is **Liouville integrable** if it has n independent conserved quantities in involution, i.e.

$$\{F_i, F_j\} = 0, \quad i, j = 1, ..., n.$$
(3.6)

One of these is the Hamiltonian H.

The importance of such systems comes from the fact that they are completely solvable, as a consequence of Liouville's theorem:

Liouville Theorem: the equations of motion of a Liouville integrable system can be solved by quadratures.

Due to this theorem we know that for a Liouville integrable system there always exists a canonical transformation 2

$$(p_i, q_i) \to (F_i, \varphi_i),$$

$$(3.7)$$

where one of the new variables coincides with the conserved quantity F_i , whose equations of motion can be described by

$$\dot{F}_i = \{H, F_i\} = 0,$$
(3.8)

$$\dot{\varphi}_i = \{H, \varphi_i\} = \frac{\partial H}{\partial F_i}, = \Omega_i \tag{3.9}$$

with the following solution

$$F_i(t) = \alpha \quad \text{and} \quad \varphi_i(t) = \Omega_i t + \varphi_i(0).$$
 (3.10)

Example: 1d Harmonic-Oscillator

The Hamiltonian for the 1d classical harmonic oscillator, for mass m = 1, is given by

 $^{^{2}}$ A canonical transformation is a change in the canonical variables in such a way that the Hamilton equations form is preserved.

$$H = \frac{p^2}{2} + \frac{\omega^2 q^2}{2} = E, \quad \omega \in \mathbb{R}.$$
 (3.11)

We can rewrite this in terms of the new variables

$$p = \rho \cos \varphi, \tag{3.12}$$

$$q = \frac{\rho}{\omega}\sin\varphi,\tag{3.13}$$

and obtain

$$H = \frac{\rho^2}{2}\cos^2\varphi + \frac{\omega^2}{2}\frac{\rho^2}{\omega^2}\sin^2\varphi,$$
$$= \frac{\rho^2}{2} = E$$
(3.14)

which means that $\rho = \sqrt{2E}$.

Exercise 8: Check that equations (3.8) and (3.9) are satisfied with $\{\rho, \varphi\} = \omega/\rho$, $F_i = \rho$ and $\Omega_i = \omega$ and therefore

$$\varphi(t) = \omega t + \varphi(0). \tag{3.15}$$

Liouville's theorem is very powerful and plays an important role in classical integrability. But there is another formalism that possesses many advantages in comparison: the Lax pair and the Classical Yang-Baxter equation. The main advantage of this procedure is that one can naturally generalize it to describe (1+1) integrable field theories by using the so-called Lax connection. That is what we will discuss in sections 3.2 - 3.4.

3.2 Lax pair and Classical Yang-Baxter equation

As mentioned above, for some class of models, there is a more systematic way to work with classical integrable systems. In order to do this we need the so called Lax pair. There are two cases: the "constant" Lax pair and the Lax pair depending on a spectral parameter z.

3.2.1 "Constant" Lax pair

We learned in the previous section that Liouville integrability means that

- 1. we have a tower of conserved charges (one charge for each degree of freedom);
- 2. these charges are all in involution.

We will consider these two points separately in order to construct the Lax pair (L, M) which generates these conserved charges.

Let us start by addressing the first point. Notice that it is possible to write the Hamilton equations (3.2) in a matrix form given by

$$\dot{L} = [M, L] \tag{3.16}$$

where M and L are called **Lax pair**, and $[\cdot, \cdot]$ is the commutator. The exact form of L does not matter at this stage. Conditions on it will be however necessary in order to assure that the charges are in involution.

The conserved charges are given by

$$Q_n = \operatorname{tr} L^n \tag{3.17}$$

as we check below.

In order to check that it is indeed the case, we can take the derivative with respect to t and obtain

$$\begin{aligned} \dot{Q}_{n} &= \operatorname{tr}\left(\dot{L}\,L^{n-1}\right) + \operatorname{tr}\left(L\,\dot{L}\,L^{n-2}\right) + \dots + \operatorname{tr}\left(L^{n-2}\,\dot{L}\,L\right) + \operatorname{tr}\left(L^{n-1}\,\dot{L}\right), \\ &= n\,\operatorname{tr}\left(\dot{L}\,L^{n-1}\right), \\ &= n\,\operatorname{tr}\left([M,L]\,L^{n-1}\right), \\ &= n\,\operatorname{tr}\left(M\,L\,L^{n-1} - L\,M\,L^{n-1}\right), \\ &= n\,\operatorname{tr}\left(M\,L^{n}\right) - n\,\operatorname{tr}\left(M\,L^{n}\right), \\ &= 0, \end{aligned}$$
(3.18)

where we use multiple times the cyclicity of the trace, and also equation (3.16).

Example: Let us return to the harmonic oscillator example. Its Lax pair is given by

$$L = \frac{1}{2} \begin{pmatrix} p & \omega q \\ \omega q & -p \end{pmatrix} \quad \text{and} \quad M = \frac{1}{2} \begin{pmatrix} 0 & -\omega \\ \omega & 0 \end{pmatrix}.$$
(3.19)

Substituting it in the equation (3.16) we obtain the usual equations of motion.

Computing L^2 we find

$$L^{2} = \frac{1}{4} \begin{pmatrix} p^{2} + \omega^{2}q^{2} & 0\\ 0 & p^{2} + \omega^{2}q^{2} \end{pmatrix}.$$
 (3.20)

So, $H = \operatorname{tr} L^2$.

Exercise 9: Consider the **Calogero oscillator model** (see [27]) which is described by the following Hamiltonian

$$H = \frac{p^2}{2} + \frac{\omega^2 q^2}{2} + \frac{\nu^2}{2q^2}.$$
(3.21)

This model is integrable and can be described by the following Lax pair

$$L = \frac{1}{2} \begin{pmatrix} p & \omega q - \frac{\nu}{q} \\ \omega q - \frac{\nu}{q} & -p \end{pmatrix} \quad \text{and} \quad M = \frac{1}{2} \begin{pmatrix} 0 & -\omega - \frac{\nu}{q^2} \\ \omega + \frac{\nu}{q^2} & 0 \end{pmatrix}.$$
(3.22)

This model becomes the harmonic oscillator for $\nu \to 0$ and the rational Calogero model for $\omega \to 0$.

a) Compute the equations of motion using the Hamilton equations from the Hamiltonian and using the Lax pair. Check that the results match.

b) Check that

$$H = \operatorname{tr} L^2 + \kappa \tag{3.23}$$

and find the constant κ .

Also, the equation (3.16) has a simple solution

$$L(t) = g(t)L(0)g(t)^{-1}, \quad M(t) = \frac{dg(t)}{dt}g(t)^{-1}.$$
(3.24)

This is important because it means that any function of L that is invariant by conjugation is a constant of motion. The equation (3.16) is called **isospectral** because the spectrum of the Lax matrix is preserved by the time evolution.

Now, we need to address the question of whether the conserved quantities are in involution or not.

Suppose that L can be diagonalized by a matrix U

$$L = U\Lambda U^{-1}.\tag{3.25}$$

This means that elements Λ_{ii} will be conserved. So, for the charges to be in involution we need

$$\{\Lambda_1, \Lambda_2\} = 0. \tag{3.26}$$

By computing $\{L_1, L_2\}$, using equations (3.25) and (3.26) one obtains

$$\{L_1, L_2\} = [r_{12}, L_1] - [r_{21}, L_2] \tag{3.27}$$

where r_{12} is called r-matrix and it depends on $U_{1,2}$ and $z_{1,2}$. The proof is a bit long and we placed it in the appendix A. Notice that all lower indices in the matrices are in the Kronecker product sense introduced in section (2.2).

We know that the Poisson bracket satisfies the Jacobi identity

$$\{L_1, \{L_2, L_3\}\} + \{L_3, \{L_1, L_2\}\} + \{L_2, \{L_3, L_1\}\} = 0.$$
(3.28)

Substituting equation (3.27) in the Jacobi identity a few times and simplifying it, we obtain the following equation

$$[L_{1}, \{L_{2}, r_{13}\} - \{L_{3}, r_{12}\} + [r_{12}, r_{13} + r_{23}] + [r_{32}, r_{13}]] + [L_{2}, \{L_{3}, r_{21}\} - \{L_{1}, r_{23}\} + [r_{23}, r_{21} + r_{31}] + [r_{13}, r_{21}]] + [L_{3}, \{L_{1}, r_{32}\} - \{L_{2}, r_{31}\} + [r_{31}, r_{32} + r_{12}] + [r_{21}, r_{32}]] = 0$$
(3.29)

which is composed of three terms with Poisson brackets and three terms with only commutators.

If r_{ij} does not depend on the dynamical variables, all the Poisson brackets become zero in equation (3.29). Also, if r_{ij} satisfies $r_{ij} = -r_{ji}$ we obtain the so called **classical Yang-Baxter (cYBE) equation**

$$[r_{12}, r_{13} + r_{23}] + [r_{13}, r_{23}] = 0. (3.30)$$

Exercise 10: The matrix U that diagonalizes the Lax matrix L of the Harmonic oscillator is given, in terms of the variables ρ and φ introduced in equations (3.12)-(3.13), by

$$U = \begin{pmatrix} \cos\left(\frac{\varphi}{2}\right) & \sin\left(\frac{\varphi}{2}\right) \\ \sin\left(\frac{\varphi}{2}\right) & -\cos\left(\frac{\varphi}{2}\right) \end{pmatrix}.$$
 (3.31)

From the proof on Appendix A we learned that

$$r_{12} = U_2 \{U_1, \Lambda_2\} U_1^{-1} U_2^{-1} + \frac{1}{2} \left[\{U_1, U_2\} U_1^{-1} U_2^{-1}, L_2 \right].$$
(3.32)

With this in mind, compute the r-matrix r_{12} for the Harmonic oscillator. Does it satisfy the classical Yang-Baxter in the form (3.30)?

3.2.2 Lax pair depending on a spectral parameter

There are some models, however, that cannot be described by the formalism discussed above. Actually, the most interesting cases appear when we add a new parameter to this description, the **spectral parameter** $z \in \mathbb{C}$. This parameter, in principle is not physical, so the calculations have to work for any value of it. With this, the construction of a whole tower of conserved charges can be obtained by an expansion in this parameter.

In this section, we discuss such generalization, but without repeating all the explanations and proofs, focusing however on highlighting the most important differences between both cases. The equation (3.16) is substituted by

$$\dot{L}(z) = [M(z), L(z)],$$
(3.33)

so, the evolution is given by

$$L(z)\Psi = \Lambda(z)\Psi \tag{3.34}$$

while (3.27) becomes

$$\{L_1(z_1), L_2(z_2)\} = [r_{12}(z_1 - z_2), L_1(z_1)] - [r_{21}(z_2 - z_1), L_2(z_2)], \qquad (3.35)$$

and the cYBE becomes

$$[r_{12}(z_1 - z_2), r_{13}(z_1 - z_3) + r_{23}(z_2 - z_3)] + [r_{13}(z_1 - z_3), r_{23}(z_2 - z_3)] = 0$$
(3.36)

which can be rewritten as

$$[r_{12}(z_1 - z_2), r_{13}(z_1)] + [r_{12}(z_1 - z_2), r_{23}(z_2)] + [r_{13}(z_1), r_{23}(z_2)] = 0$$
(3.37)

because z_3 can be absorbed in z_1 and z_2 . So, equation (3.37) is the **classical Yang-Baxter** equation for a spectral parameter dependent r-matrix.

Notice that in order to obtain (3.37) using the Jacobi identity one has to assume

$$r_{12}(z) = -r_{21}(-z). ag{3.38}$$

We also assumed that the r-matrix depends only on the difference of spectral parameters, i.e., $r_{i,j}(z_1, z_2) = r_{i,j}(z_1 - z_2)$.

Notice however, that (3.37) is not the most general form of cYBE. We could have in the rhs a Casimir element, i.e., an element that commutes with all the L_i 's, and the spectral parameter dependent version of (3.29) would still be satisfied. In such case, the equation is called **modified classical Yang-Baxter equation** [26] and it plays an important role in integrable sigma models as it is discussed in [23].

Actually, there is a classification of the r-matrices that satisfy equation (3.38). The classification is due to Belavin and Drinfeld and it says that all the poles of the r-matrix are simple and if they form a:

- 0-dimensional lattice, then the r-matrices are called rational (because they depend on rational functions only);
- 1-dimensional lattice, then the r-matrices are called trigonometric(because they depend on trigonometric functions only);
- 2-dimensional lattice, then the r-matrices are called elliptic(because they depend on elliptic functions only);

So, there is a direct relation between the number of poles and the form of the r-matrices. This will appear in a very interesting way in the 4-dimensional Chern-Simons theory in Sylvain Lacroix's lectures.

From now on, in this lectures our examples are focused on the trigonometric r-matrices. This is because the example we focus on the quantum part is the XXZ spin chain, which corresponds to the quantization of a trigonometric classical r-matrix.

The complete classification for trigonometric cases can be found in [33, 34]. These models are called generalized Toda systems. They are written in a simple way in the paper [34] by Jimbo where he generalizes them to the quantum case. We will discuss more about this in section 4. But, all the r-matrices for the affine Lie algebras are of trigonometric form and depend on the spectral parameter z.

Let us show now, some examples of these r-matrices:

Example: $A_1^{(1)}(\widehat{sl}(2))$ r-matrix

$$r(z) = \begin{pmatrix} \coth z & 0 & 0 & 0 \\ 0 & 0 & \operatorname{csch} z & 0 \\ 0 & \operatorname{csch} z & 0 & 0 \\ 0 & 0 & 0 & \operatorname{coth} z \end{pmatrix}$$
(3.39)

This is actually the classical limit of the R-matrix for the spin 1/2 XXZ spin chain, that will be discussed in section 4.

The next example, is the classical version of the spin 1 XXZ spin chain:

where³

$$f(z) = \frac{1}{3} \operatorname{coth}\left(\frac{z}{2}\right)$$
 and $g(z) = -\operatorname{csch}\left(\frac{z}{2}\right)$. (3.41)

³In comparison with [34]) we have $x \to e^z$. This is because Jimbo uses YBE in a form depending on $r_{12}(z_1/z_2)$ instead of $r_{12}(z_1 - z_2)$.

Exercise 11: For the $A_1^{(1)}$ and $A_2^{(2)}$ models presented above **a)** Check that the two examples above satisfy $r_{12}(z) = -r_{21}(-z)$. **b)** Check that they satisfy the cYBE (3.37). In [34] one can find all the generalized Toda systems (classical and quantum), in case the reader would like to work with any of them.

3.3 Lax connection and integrable field theories

In order to construct the charges in the previous sections we heavily focused on Liouville integrability. When we need to discuss field theories though, this does not make immediate sense, given that we now have an infinite number of degrees of freedom.

We can approach this problem by starting with an auxiliary problem

$$\partial_x \Psi(x,t;z) + \mathcal{L}_x(x,t;z)\Psi(x,t;z) = 0, \qquad (3.42)$$

$$\partial_t \Psi(x,t;z) + \mathcal{L}_t(x,t;z)\Psi(x,t;z) = 0 \tag{3.43}$$

and by requiring the compatibility condition (i.e. $\partial_x \partial_t \Psi = \partial_t \partial_x \Psi$) we obtain the **flat con**nection condition

$$\partial_t \mathcal{L}_x - \partial_x \mathcal{L}_t + [\mathcal{L}_t, \mathcal{L}_x] = 0 \tag{3.44}$$

also known as the **zero curvature representation**, which gives us a notion of parallel transport; \mathcal{L}_x and \mathcal{L}_t are gauge potentials and can be thought as the components x and t of a connection called **Lax connection**.

For a systematic construction of the Lax connection associated with some algebras it is usually convenient to work with Laurent series in z

$$\mathcal{L}_x = \sum_{i=-n}^n \mathcal{L}_x^{(i)} z^i \quad \text{and} \quad \mathcal{L}_t = \sum_{i=-m}^m \mathcal{L}_t^{(i)} z^i, \quad m, n \in \mathbb{Z}^+,$$
(3.45)

and then use properties of the underlying algebra to find the coefficients $\mathcal{L}_x^{(i)}$ and $\mathcal{L}_t^{(i)}$.

We discuss below, in the examples and exercises some cases where the Lax connection is known, and in the appendix B we explain how to systematically construct the Lax connection for the equations in two integrable hierarchies called mKdV and AKNS.

Let us now talk a little about a model that plays an important role in integrability and use it to exemplify the Lax connection.

Example: Sine-Gordon (S-G) model

The Sine-Gordon model is probably one of the most well known integrable models. It appears in both classical and quantum integrability, it has two supersymmetric versions and

it plays a role in areas that range from condensed matter to string theory. Its equation of motion is a nonlinear differential equation given by

$$\partial_t^2 \phi - \partial_x^2 \phi = 2\sin(2\phi), \tag{3.46}$$

which has solitons as its solutions.

The Lax for this model is known, and it is given by the following expansion

$$\mathcal{L}_x = \frac{\mathcal{L}_x^{(-1)}}{z} + \mathcal{L}_x^{(0)} + \mathcal{L}_x^{(1)} z \tag{3.47}$$

$$\mathcal{L}_{t} = \frac{\mathcal{L}_{t}^{(-1)}}{z} + \mathcal{L}_{t}^{(0)} + \mathcal{L}_{t}^{(1)}z$$
(3.48)

with coefficients

$$\mathcal{L}_{x}^{(-1)} = \frac{i}{2} (e^{-i\phi} \sigma^{+} - e^{i\phi} \sigma^{-}), \quad \mathcal{L}_{x}^{(1)} = \left(\mathcal{L}_{x}^{(-1)}\right)^{*}, \quad \mathcal{L}_{x}^{(0)} = \frac{i}{2} \partial_{t} \phi \, \sigma^{z}, \tag{3.49}$$

$$\mathcal{L}_{t}^{(-1)} = -\mathcal{L}_{x}^{(-1)}, \quad \mathcal{L}_{t}^{(1)} = \mathcal{L}_{x}^{(1)}, \quad \mathcal{L}_{t}^{(0)} = \frac{i}{2} \partial_{x} \phi \, \sigma^{z}.$$
(3.50)

Substituting the above expressions in the zero curvature equation we are able to generate the Sine-Gordon equation (3.46).

Exercise 12: Check that substituting the above expansion (3.48) into the zero curvature equation one obtains the Sine-Gordon equation.

Exercise 13: Consider the following expansion [25]

$$\mathcal{L}_x = \mathcal{L}_x^{(0)} + z \mathcal{L}_x^{(1)} \text{ and } \mathcal{L}_t = \mathcal{L}_t^{(0)} + z \mathcal{L}_t^{(1)} + z^2 \mathcal{L}_t^{(2)}$$
 (3.51)

with

$$\mathcal{L}_{x}^{(0)} = \sqrt{\kappa}(\psi^{*}\sigma^{+} + \psi\sigma^{-}), \quad \mathcal{L}_{x}^{(1)} = \frac{\sigma^{z}}{2i}, \quad \mathcal{L}_{t}^{(1)} = \frac{1}{2}\mathcal{L}_{x}^{(0)}, \quad \mathcal{L}_{t}^{(2)} = \frac{1}{2}\mathcal{L}_{x}^{(1)}, \quad (3.52)$$

$$\mathcal{L}_t^{(0)} = -\frac{i}{2}\kappa|\psi|^2\sigma^z - \frac{i}{2}\sqrt{\kappa}\left(\partial_x\psi^*\sigma^+ - \partial_x\psi\sigma^-\right).$$
(3.53)

Substitute these expansions into the zero curvature equation to find the Non-linear Schroedinger (NLS) equation.

3.4 The monodromy matrix

Continuing with the discussion, let us see how the conserved quantities appear in this context. We will focus on periodic boundary conditions. We assume that the wave function $\Psi(x,t;z)$ has initial condition $\Psi(0,0;z) = 1$, and we define a path γ from the origin (0,0) to the point (x,t) using the gauge potentials and a path-ordered exponential as

$$\Psi(x,t;z) = \overleftarrow{\exp}\left[-\int_{\gamma} \mathcal{L}_x dx - \mathcal{L}_t dt\right].$$
(3.54)

The value of the path-ordered exponential can not depend on the path γ given that the Lax connection satisfies the zero curvature equation. So, let us consider a path γ given by $x = [0, 2\pi]$ and a fixed time. We can then define the so-called **monodromy matrix** as the path-ordered exponential

$$T(z) = \overleftarrow{\exp}\left[-\int_0^{2\pi} \mathcal{L}_x(x;z)dx\right].$$
(3.55)

Let us now compute the evolution of T(z)

$$\partial_t T(z) = -\int_0^{2\pi} \left[\left(\overleftarrow{\exp} \int_x^{2\pi} -\mathcal{L}_x(x';z) dx' \right) \partial_t \mathcal{L}_x(x;z) \left(\overleftarrow{\exp} \int_0^x -\mathcal{L}_x(x';z) dx' \right) \right] dx, \quad (3.56)$$
$$= -\int_0^{2\pi} \left[\left(\overleftarrow{\exp} \int_x^{2\pi} -\mathcal{L}_x(x';z) dx' \right) \left(\partial_x \mathcal{L}_t(x;z) - \left[\mathcal{L}_t(x;z), \mathcal{L}_x(x;z) \right] \right) \times \left(\overleftarrow{\exp} \int_0^x -\mathcal{L}_x(x';z) dx' \right) \right] dx \quad (3.57)$$

$$= -\int_{0}^{2\pi} \partial_x \left[\left(\overleftarrow{\exp} \int_{x}^{2\pi} -\mathcal{L}_x(x';z) dx' \right) \mathcal{L}_t(x;z) \left(\overleftarrow{\exp} \int_{0}^{x} -\mathcal{L}_x(x';z) dx' \right) \right] dx \quad (3.58)$$

$$= -\left[\left(\overleftarrow{\exp}\int_{x}^{2\pi} -\mathcal{L}_{x}(x';z)dx'\right)\mathcal{L}_{t}(x;z)\left(\overleftarrow{\exp}\int_{0}^{x} -\mathcal{L}_{x}(x';z)dx'\right)\right]\Big|_{0}^{2\pi}$$
(3.59)

$$= -\mathcal{L}_t(2\pi; z) \overleftarrow{\exp}\left[\int_0^{2\pi} -\mathcal{L}_x(x; z) dx\right] + \overleftarrow{\exp}\left[\int_0^{2\pi} -\mathcal{L}_x(x; z) dx\right] \mathcal{L}_t(0; z)$$
(3.60)

$$= -\mathcal{L}_t(2\pi; z)T(z) + T(z)\mathcal{L}_t(0; z)$$
(3.61)

so, considering periodic boundary conditions

$$\mathcal{L}_t(0;z) = \mathcal{L}_t(2\pi, z) \tag{3.62}$$

we find

$$\partial_t T(z) = [T(z), \mathcal{L}_t(0; z)].$$
(3.63)

This is a Lax equation! So, we can interpret $\mathcal{L}_t(0; z)$ as M(z) and the monodromy T(z) as the Lax L(z). For this reason the quantity

$$t(z) = \operatorname{tr} T(z), \tag{3.64}$$

which is called transfer matrix, is conserved. In order to guarantee the involution

$$\{t(z_1), t(z_2)\} = 0 \tag{3.65}$$

it is enough that the Poisson bracket of the monodromy matrices $T_1(z_2)$ and $T_2(z_2)$ satisfies

$$\{T_1(z_1), T_2(z_2)\} = [r_{12}(z_1 - z_2), T_1(z_1) T_2(z_2)].$$
(3.66)

The t(z) is called transfer matrix and can be written as an expansion in the spectral parameter

$$t(z) = \sum_{i=1}^{n} Q_i z^i, \quad i \in \mathbb{Z}^+$$
(3.67)

and the coefficients Q_i are the conserved charges, in involution due to the involution of t(z) itself.

In order to learn more about Lax formulation, in addition to the already cited references, see also [35–38].

4 Quantum integrability

In the previous sections we focused on the classical aspects of integrability. Now we intend to discuss their quantization. Many of the objects we introduced there as the r-matrix, the Lax operators, the monodromy and the YBE appear here in some sense as well. The focus now however is on a lattice model.

We construct all this part focusing on one example: the XXZ periodic spin chain. This model is an important toy model of magnetism and has all the ingredients we need to introduce a quantum integrable model. All the constructions presented here are however very general and can be applied to other models. In this section we intend to construct and solve a quantum spin chain using the Algebraic Bethe ansatz [39–46].

4.1 The XXZ spin chain: the Hamiltonian

The Hamiltonian \mathbb{H} for XXZ periodic spin chain is given by

$$\mathbb{H} = -\frac{J}{2} \sum_{i=1}^{N} H_{i,i+1} = -\frac{J}{2} \sum_{i=1}^{N} \left(\sigma_{i}^{x} \sigma_{i+1}^{x} + \sigma_{i}^{y} \sigma_{i+1}^{y} + \Delta \sigma_{i}^{z} \sigma_{i+1}^{z} \right),$$

$$\sigma_{N+1}^{x,y,z} = \sigma_{1}^{x,y,z} \quad \text{and} \quad J > 0$$
(4.1)

which is local and has only nearest neighbor interaction, i.e. each density Hamiltonian $H_{i,i+1}$ acts on two consecutive sites. The Hamiltonian \mathbb{H} acts on N Hilbert spaces $\mathcal{H} \otimes ... \otimes \mathcal{H}$.

Here each Hilbert space is a \mathbb{C}^2 , therefore the matrix \mathbb{H} is $2^N \times 2^N$ and describes a spin chain where each site can have a spin up or a spin down. The name XXZ comes from the fact that the coefficient in front of $\sigma_i^x \sigma_{i+1}^x$ and $\sigma_i^y \sigma_{i+1}^y$ are equal. When the three coefficients are the same it is called XXX while when there are three different coefficients it is called XYZ⁴.

Studying the eigenvalues and eigenvectors of \mathbb{H} , one can see that depending on the value of Δ this spin chain describes a ferromagnetic or antiferromagnetic model:

a) For $\Delta > 1$, the system is ferromagnetic, i.e., our ground state is of the form⁵

$$|0\rangle = |\uparrow\uparrow\uparrow \dots \uparrow\uparrow\rangle. \tag{4.2}$$

b) For $\Delta < 1$ the system is antiferromagnetic and the ground state is of the form

$$|0\rangle = a_1 |\downarrow\uparrow\downarrow\downarrow\uparrow\dots\downarrow\uparrow\rangle + a_2 |\downarrow\downarrow\downarrow\uparrow\uparrow\dots\downarrow\uparrow\rangle + \dots \qquad (4.3)$$

i.e. for even N, the ground state is a combination of all possible ways to distribute half of the spins down and half of the spins up in the chain. For odd N there are two possible ground states: one with $\frac{N-1}{2}$ spins up and $\frac{N+1}{2}$ spins down, and the other with the opposite configuration.

The claims a) and b) can be checked easily by computing the eigenvalues and eigenvectors of the Hamiltonian for a few number of sites. Let us plot the possible energies as a function of Δ for a spin chain with N = 3 to see that there is really something happening for $\Delta = 1$

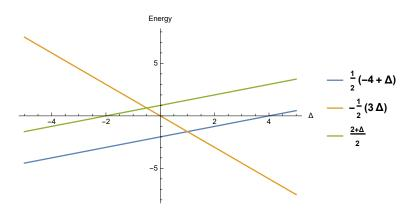


Figure 1: Energies for the XXZ Hamiltonian for 3 sites.

where we can clearly see that for $\Delta > 1$ the ground state energy is $E_0 = -\frac{3\Delta}{2}$ while for $\Delta < 1$ the ground state energy is $E_0 = \frac{\Delta-4}{2}$. By computing the eigenvectors corresponding to these eigenvalues one can see that for $\Delta > 1$ the ground state is ferromagnetic, and for $\Delta < 1$ it is antiferromagnetic. We leave this calculation as an exercise.

⁴We can think of the XXX as a spin chain without magnetic field, the XXZ with a magnetic field in the z direction, while XYZ has magnetic field in two transverse directions.

⁵There are actually two possibilities, the state with all the spins down has same energy as the one with all spins up.

Exercise 14: Compute the eigenvalues and eigenvectors of \mathbb{H} for two and three sites (in Mathematica) and convince yourself of the claims a) and b) above. What happens with the degeneracies for $\Delta = 1$?

This is a very interesting model which happens to be integrable. We can construct its Hamiltonian and all the other conserved charges in a systematic way using a quantized version of the R-matrix. In order to that we will use again the XXZ spin chain as an example.

4.2 Quantum R-matrix and the quantum Yang-Baxter equation

As in classical integrability, a quantum integrable system is also characterized by a set of conserved quantities. As expected, in quantum integrability we substitute the Poisson bracket by the commutator and have that the charges satisfy

$$[\mathbb{Q}_i, \mathbb{Q}_j] = 0, \quad i, j = 1, \dots \tag{4.4}$$

We will in this section explain how to construct these charges starting from a quantum R-matrix.

The quantum R-matrix can be thought of as a mathematical object $R(z_1, z_2)$ which maps $\operatorname{End}(\mathcal{H} \otimes \mathcal{H}) \mapsto \operatorname{End}(\mathcal{H} \otimes \mathcal{H})$, where z_i are the spectral parameters and each \mathcal{H} is a Hilbert space.

We will give later a nice interpretation for both R and z_i . The $R_{1,2}(z_1 - z_2)$ can be represented as two lines crossing in the following way

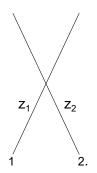


Figure 2: Graphical representation of the R-matrix $R(z_1, z_2)$

The R-matrix is defined as the solution of the quantum Yang-Baxter equation (qYBE) given by

$$R_{12}(z_1, z_2)R_{13}(z_1, z_3)R_{23}(z_2, z_3) = R_{23}(z_2, z_3)R_{13}(z_1, z_3)R_{12}(z_1, z_2)$$

$$(4.5)$$

where R_{ij} maps $\operatorname{End}(\mathcal{H} \otimes \mathcal{H} \otimes \mathcal{H}) \mapsto \operatorname{End}(\mathcal{H} \otimes \mathcal{H} \otimes \mathcal{H})$. The qYBE can be graphically represented by

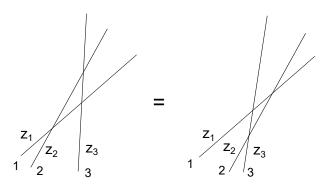


Figure 3: Graphical representation of the qYBE equation. Each line has a space and a spectral parameter associated to it. And every time two lines cross we have an R-matrix

We will however focus here in the particular cases where

$$R_{i,j}(z_i, z_j) = R_{i,j}(z_i - z_j).$$
(4.6)

R-matrices satisfying this property are called **difference form** R-matrices⁶

The qYBE considering (4.6) can be written as

$$R_{12}(z_1 - z_2)R_{13}(z_1)R_{23}(z_2) = R_{23}(z_2)R_{13}(z_1)R_{12}(z_1 - z_2)$$
(4.7)

where in addition to consider the condition (4.6) we also performed the transformations $z_1 \rightarrow z_1 + z_3$ and $z_2 \rightarrow z_2 + z_3$ making there fore the z_3 disappear. In this way qYBE depends only on two variables.

4.3 Obtaining the classical r-matrix from the quantum R-matrix

The quantum R-matrix is related to its classical counterpart by the following expansion

$$R_{i,j}(z) = \kappa(z) \left(\mathbb{I}_{i,j} + \hbar r_{i,j}(z) + \mathcal{O}(\hbar^2) \right), \qquad (4.8)$$

where $\kappa(z)$ is just a scalar function of z.

By substituting this expansion in the quantum Yang-Baxter equation (4.7) and looking at the second order in \hbar we recover the classical Yang-Baxter equation (3.36). Let us now prove this claim by computing the lhs of qYBE

⁶R-matrices which do not satisfy this property are called **non-difference form** R-matrices. Examples are the Hubbard model and the $AdS_5 \times S^5$ R-matrix [8, 11].

$$\begin{aligned} \text{lhs} &= R_{12}(z_1 - z_2)R_{13}(z_1)R_{23}(z_2) \\ &= \kappa(z_1 - z_2)\kappa(z_1)\kappa(z_2) \left(\mathbb{I}_{1,2} + \hbar r_{1,2}(z_1 - z_2) + \mathcal{O}(\hbar^2)\right) \times \\ &\times \left(\mathbb{I}_{1,3} + \hbar r_{1,3}(z_1) + \mathcal{O}(\hbar^2)\right) \left(\mathbb{I}_{2,3} + \hbar r_{2,3}(z_2) + \mathcal{O}(\hbar^2)\right) \\ &= \kappa(z_1 - z_2)\kappa(z_1)\kappa(z_2) \left[\hbar^0 \mathbb{I}_{1,2}\mathbb{I}_{1,3}\mathbb{I}_{2,3} + \hbar^1 \left(r_{1,2}(z_1 - z_2) + r_{1,3}(z_1) + r_{2,3}(z_2)\right) + \\ &+ \hbar^2 \left(r_{1,2}(z_1 - z_2)r_{1,3}(z_1) + r_{1,2}(z_1 - z_2)r_{2,3}(z_2) + r_{1,3}(z_1)r_{2,3}(z_2)\right) + \mathcal{O}(\hbar^3)\right] \end{aligned}$$
(4.10)

and also its rhs

rhs =
$$R_{23}(z_2)R_{13}(z_1)R_{12}(z_1 - z_2)$$

= $\kappa(z_1 - z_2)\kappa(z_1)\kappa(z_2) \left(\mathbb{I}_{2,3} + \hbar r_{2,3}(z_2) + \mathcal{O}(\hbar^2)\right) \times$
 $\times \left(\mathbb{I}_{1,3} + \hbar r_{1,3}(z_1) + \mathcal{O}(\hbar^2)\right) \left(\mathbb{I}_{1,2} + \hbar r_{1,2}(z_1 - z_2) + \mathcal{O}(\hbar^2)\right),$ (4.11)
= $\kappa(z_1 - z_2)\kappa(z_1)\kappa(z_2) \left[\hbar^0 \mathbb{I}_{2,3}\mathbb{I}_{1,3}\mathbb{I}_{1,2} + \hbar^1 \left(r_{2,3}(z_2) + r_{1,3}(z_1) + r_{1,2}(z_1 - z_2)\right) + + \hbar^2 \left(r_{2,3}(z_2)r_{1,3}(z_1) + r_{2,3}(z_2)r_{1,2}(z_1 - z_2) + r_{1,3}(z_1)r_{1,2}(z_1 - z_2)\right) + \mathcal{O}(\hbar^3)\right]$ (4.12)

and then we compare them order by order. In orders zero and one in \hbar both sides are trivially equal. Now, by requiring the order \hbar^2 match we obtain

$$r_{1,2}(z_1 - z_2)r_{1,3}(z_1) + r_{1,2}(z_1 - z_2)r_{2,3}(z_2) + r_{1,3}(z_1)r_{2,3}(z_2) =$$

= $r_{2,3}(z_2)r_{1,3}(z_1) + r_{2,3}(z_2)r_{1,2}(z_1 - z_2) + r_{1,3}(z_1)r_{1,2}(z_1 - z_2)$ (4.13)

$$[r_{1,2}(z_1 - z_2), r_{1,3}(z_1)] + [r_{1,2}(z_1 - z_2), r_{2,3}(z_2)] + [r_{1,3}(z_1), r_{2,3}(z_2)] = 0$$
(4.14)

which corresponds exactly to the classical Yang-Baxter (3.37).

Exercise 15: Consider the quantum R-matrices for $A_1^{(1)}$ (given by expression (4.18)) and $A_2^{(1)}$ given by

where

$$f(z) = 2 e^{\frac{z+4\eta}{2}} \sinh\left(\frac{z}{2}\right),$$

$$g(z) = 2 e^{\frac{z+4\eta}{2}} \sinh\left(\frac{z-4\eta}{2}\right),$$

$$h(z) = -2 e^{\frac{z+4\eta}{2}} \sinh\left(2\eta\right)$$
(4.16)

and the anisotropy parameter η is related to $\hbar.$ Check that expanding around $\eta=0,$ i.e.

$$R(z) = \alpha(z)\mathbb{I} + \beta(z)r(z)\eta + \mathcal{O}(\eta^2), \qquad (4.17)$$

for some value of $\alpha(z)$ and $\beta(z)$, the r(z) correspond exactly to their classical version given in equations (3.39) and (3.40). ^{*a*}

^aIn comparison with [34]) we have $x \to e^z$ and $k \to e^{2\eta}$. This is because Jimbo uses YBE in a form depending on $R_{12}(z_1/z_2)$ instead of $R_{12}(z_1-z_2)$.

4.4 The XXZ R-matrix

The solutions of the YBE with certain symmetries such as simple Lie algebras (XXX is an example) and affine Lie algebras (XXZ is an example) were found long ago [34, 47–49]. But any regular solution of the Yang-Baxter equation can be used to construct a closed spin chain with a local Hamiltonian through the method we explain now⁷. We will, however, focus our attention on the XXZ spin chain, whose R-matrix is given by

⁷For open spin chains we need one more ingredient, the reflection matrices K which describe the boundary conditions of the model [50]. They satisfy together with the R-matrix the so called reflection equation or Boundary Yang-Baxter equation (BYBE).

$$R(z) = \begin{pmatrix} \sinh(z+\eta) & 0 & 0 & 0\\ 0 & \sinh z & \sinh \eta & 0\\ 0 & \sinh \eta & \sinh z & 0\\ 0 & 0 & 0 & \sinh(z+\eta) \end{pmatrix}.$$
 (4.18)

For this model each Hilbert space $\mathcal{H} = \mathbb{C}^2$. Notice that in addition to the spectral parameter, we also have another parameter η . Actually, all the R-matrices for affine Lie algebras are trigonometric and have this extra parameter η . In the case of XXZ the symmetry is $A_1^{(1)}$ (or $\widehat{su}(2)$). If we carefully take the limit $\eta \to 0$ we obtain the XXX R-matrix instead. This corresponds at the level of the Hamiltonian (4.1), to sending $\Delta \to 1$. This classification is directly related to classification by Belavin and Drinfeld [33] discussed in the classical part of these notes.

Exercise 16: Check that the XXZ R-matrix satisfies qYBE.

Exercise 17: Check that if you multiply the XXZ R-matrix by $1/\sinh(z+\eta)$, then do $z \to z \epsilon$ and $\eta \to i \epsilon$ and then take the limit $\epsilon \to 0$ you obtain an R-matrix that is proportional to

$$R(z) = \begin{pmatrix} z+i & 0 & 0 & 0\\ 0 & z & i & 0\\ 0 & i & z & 0\\ 0 & 0 & 0 & z+i \end{pmatrix}$$
(4.19)

which is indeed the XXX R-matrix.

We can actually think R-matrix as the most important object in a quantum integrable system, since once we have it, we can systematically construct all the conserved charges.

The R-matrix (4.18) for XXZ model satisfies a regularity condition

$$R(0) = \sinh \eta P \tag{4.20}$$

which is fundamental to the construction of a local Hamiltonian; and unitarity

$$R_{\alpha\beta}(z)R_{\beta\alpha}(-z) = g(z)\mathbb{I}_{\alpha\beta},\tag{4.21}$$

where

$$g(z) = \sinh(\eta - z)\sinh(\eta + z). \qquad (4.22)$$

4.5 The Lax operator

As in the classical part, we will have a Lax operator. It can be interpreted as the transport between two consecutive sites

$$|v_{i+1}\rangle = \mathcal{L}_i |v_i\rangle. \tag{4.23}$$

Such object is defined by the RLL equation:

$$R_{\alpha\beta}(z_{\alpha}-z_{\beta})\mathcal{L}_{\alpha,j}(z_{\alpha})\mathcal{L}_{\beta,j}(z_{\beta}) = \mathcal{L}_{\beta,j}(z_{\beta})\mathcal{L}_{\alpha,j}(z_{\alpha})R_{\alpha\beta}(z_{\alpha}-z_{\beta})$$
(4.24)

The $\mathcal{L}_{\alpha,j}(z_{\alpha})$ operator maps $\operatorname{End}(\mathcal{V} \otimes \mathcal{H}) \mapsto \operatorname{End}(\mathcal{V} \otimes \mathcal{H})$, where a \mathcal{H} (= \mathbb{C}^2 for XXZ) is a physical space (indicated by j) and \mathcal{V} (also equal to \mathbb{C}^2 for XXZ) is an auxiliary space indicated by α . The inclusion of this auxiliary space can seem a bit arbitrary at this point. We will soon however, that it allows us to construct the generating function of all conserved charges when we trace it out in the monodromy matrix. The Lax operator can be represented as

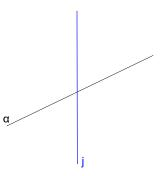


Figure 4: Graphical representation of the Lax operator. The blue line represents the physical space while the black line represents the auxiliary space.

where the blue and black lines represent physical and auxiliary space, respectively. With this, the RLL equation (4.24) can be represented as

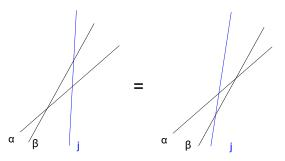


Figure 5: Graphical representation of the RLL relation (4.24)

Given one R-matrix, solution of qYBE, usually there are many possible $\mathcal{L}_{\alpha,j}$ solutions for the RLL equation. One of its solutions is always the R-matrix itself, while the others correspond to different representations of the RLL algebra. In this lectures we are considering the case where $\mathcal{L}(z)$ is the same as R(z).

So, assume \mathcal{L} as the operator

$$\mathcal{L}_{\alpha,j}(z) = \frac{\sinh \eta}{2} \left(\sigma_{\alpha}^{x} \sigma_{j}^{x} + \sigma_{\alpha}^{y} \sigma_{j}^{y} \right) + \frac{(\sinh(z+\eta) - \sinh z)}{2} \sigma_{\alpha}^{z} \sigma_{j}^{z} + \frac{(\sinh(z+\eta) + \sinh z)}{2} I_{\alpha,j},$$
(4.25)

$$= \begin{pmatrix} \sinh\left(z + \frac{\eta}{2}\left(1 + \sigma_{j}^{z}\right)\right) & \sigma_{j}^{-}\sinh\left(\frac{\eta}{2}\right) \\ \sigma_{j}^{+}\sinh\left(\frac{\eta}{2}\right) & \sinh\left(z + \frac{\eta}{2}\left(1 - \sigma_{j}^{z}\right)\right) \end{pmatrix}$$
(4.26)

where $\sigma^{\pm} = \frac{1}{2} (\sigma^x \pm i \sigma^y)$.

Notice that the two ways of writing the \mathcal{L} operator above are completely equivalent. Depending on what we are doing, one version or the other will be more convenient. As already mentioned, it also coincides with the R-matrix (4.18).

Exercise 18: Convince yourself that $\mathcal{L}_{\alpha,j}(z)$ written as in (4.25) and in (4.26) are equivalent, as well as in (4.18), and check that it satisfies the RLL equation (4.24).

Exercise 19: Prove that

$$\mathcal{L}_{\alpha,j}(0) \propto P_{\alpha,j},\tag{4.27}$$

$$\operatorname{tr}_{\alpha} \mathcal{L}_{\alpha,j}(0) \propto I_j,. \tag{4.28}$$

These properties will play an important role in the construction of the Hamiltonian.

4.6 The monodromy matrix

Since \mathcal{L} is responsible for transport among consecutive sites, we can use it also to transport among sites very far apart. We can define the monodromy matrix, from site 1 to site N as

$$\mathcal{T}_{\alpha}(z) = \mathcal{L}_{\alpha,N}(z)\mathcal{L}_{\alpha,N-1}(z)...\mathcal{L}_{\alpha,2}(z)\mathcal{L}_{\alpha,1}(z)$$
(4.29)

which can be represented as

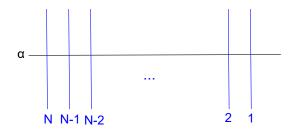


Figure 6: Graphical representation of the monodromy matrix

The monodromy matrix satisfies the following equation

$$R_{\alpha\beta}(z_{\alpha}-z_{\beta})\mathcal{T}_{\alpha}(z_{\alpha})\mathcal{T}_{\beta}(z_{\beta}) = \mathcal{T}_{\beta}(z_{\beta})\mathcal{T}_{\alpha}(z_{\alpha})R_{\alpha\beta}(z_{\alpha}-z_{\beta}).$$
(4.30)

Let us write the proof for two sites, but it can be easily generalized for any number of sites. The monodromy matrix is given by

$$\mathcal{T}_{\alpha}(z_{\alpha}) = \mathcal{L}_{\alpha,2}(z_{\alpha})\mathcal{L}_{\alpha,1}(z_{\alpha}).$$
(4.31)

Substituting them in the equation (4.30) we find

$$R_{\alpha\beta}(z_{\alpha} - z_{\beta})\mathcal{T}_{\alpha}(z_{\alpha})\mathcal{T}_{\beta}(z_{\beta}) = R_{\alpha\beta}(z_{\alpha} - z_{\beta})\mathcal{L}_{\alpha,2}(z_{\alpha})\mathcal{L}_{\alpha,1}(z_{\alpha})\mathcal{L}_{\beta,2}(z_{\beta})\mathcal{L}_{\beta,1}(z_{\beta})$$

$$= R_{\alpha\beta}(z_{\alpha} - z_{\beta})\mathcal{L}_{\alpha,2}(z_{\alpha})\mathcal{L}_{\beta,2}(z_{\beta})\mathcal{L}_{\alpha,1}(z_{\alpha})\mathcal{L}_{\beta,1}(z_{\beta})$$

$$= \mathcal{L}_{\beta,2}(z_{\beta})\mathcal{L}_{\alpha,2}(z_{\alpha})R_{\alpha\beta}(z_{\alpha} - z_{\beta})\mathcal{L}_{\alpha,1}(z_{\alpha})\mathcal{L}_{\beta,1}(z_{\beta})$$

$$= \mathcal{L}_{\beta,2}(z_{\beta})\mathcal{L}_{\beta,1}(z_{\beta})\mathcal{L}_{\alpha,2}(z_{\alpha})\mathcal{L}_{\alpha,1}(z_{\alpha})R_{\alpha\beta}(z_{\alpha} - z_{\beta})$$

$$= \mathcal{T}_{\beta}(z_{\beta})\mathcal{T}_{\alpha}(z_{\alpha})R_{\alpha\beta}(z_{\alpha} - z_{\beta})$$

$$(4.32)$$

where in the first and fourth steps we use the fact that operators acting on different sites commute (which you proved on section 2.2), steps two and three result from using the RLL equation (4.24) and finally, the last step is just to recognize again the products as the monodromy matrices on sites α and β .

We can also prove the RTT relation (4.30) for any number of sites using pictures. Given that \mathcal{T}_{α} and \mathcal{T}_{β} act on the same physical spaces, i.e., both $\mathcal{L}_{\alpha,N}$ and $\mathcal{L}_{\beta,N}$ act on site N; both $\mathcal{L}_{\alpha,N-1}$ and $\mathcal{L}_{\beta,N-1}$ act on site N-1, etc, we can draw the lhs for equation (4.30) like

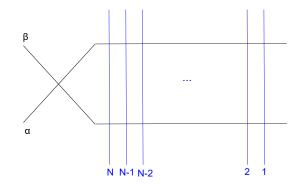


Figure 7: LHS of the RTT equation (4.30)

and then using the figure 5 we can pass the \mathcal{L} operators, two by two throught R until we obtain

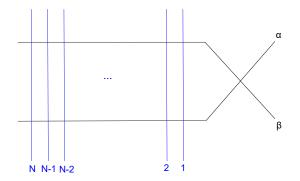


Figure 8: RHS of the RTT equation (4.30)

which corresponds to rhs of equation (4.30).

4.7 The transfer matrix

Here the reason why the introduction of the auxiliary space makes sense becomes clearer. It happens that by tracing out such space we get a generating function of all the conserved charges: the **transfer matrix** as we prove below.

The transfer matrix is then given by

$$t(z) = \operatorname{tr}_{\alpha} \mathcal{T}_{\alpha}(z) \tag{4.33}$$

which satisfies

$$[t(z_1), t(z_2)] = 0. (4.34)$$

The proof is actually very simple:

$$t(z_{\alpha})t(z_{\beta}) = \operatorname{tr}_{\alpha}\mathcal{T}_{\alpha}(z_{\alpha})\operatorname{tr}_{\beta}\mathcal{T}_{\beta}(z_{\beta})$$

$$= \operatorname{tr}_{\alpha\beta}\left(\mathcal{T}_{\alpha}(z_{\alpha})\mathcal{T}_{\beta}(z_{\beta})\right), \qquad (4.35)$$

$$= \frac{1}{g(z_{\alpha} - z_{\beta})}\operatorname{tr}_{\alpha\beta}\left(R_{\beta,\alpha}\left(z_{\beta} - z_{\alpha}\right)R_{\alpha,\beta}\left(z_{\alpha} - z_{\beta}\right)\mathcal{T}_{\alpha}(z_{\alpha})\mathcal{T}_{\beta}(z_{\beta})\right)$$

$$= \frac{1}{g(z_{\alpha} - z_{\beta})}\operatorname{tr}_{\alpha\beta}\left(R_{\beta,\alpha}\left(z_{\beta} - z_{\alpha}\right)\mathcal{T}_{\beta}(z_{\beta})\mathcal{T}_{\alpha}(z_{\alpha})R_{\alpha,\beta}\left(z_{\alpha} - z_{\beta}\right)\right)$$

$$= \frac{1}{g(z_{\alpha} - z_{\beta})}\operatorname{tr}_{\alpha\beta}\left(\mathcal{T}_{\alpha}(z_{\alpha})\mathcal{T}_{\beta}(z_{\beta})R_{\beta,\alpha}\left(z_{\beta} - z_{\alpha}\right)R_{\alpha,\beta}\left(z_{\alpha} - z_{\beta}\right)\right)$$

$$= \operatorname{tr}_{\alpha\beta}\left(\mathcal{T}_{\beta}(z_{\beta})\mathcal{T}_{\alpha}(z_{\alpha})\right)$$

$$= \operatorname{tr}_{\beta}\mathcal{T}_{\beta}(z_{\beta})\operatorname{tr}_{\alpha}\mathcal{T}_{\alpha}(z_{\alpha})$$

$$= t(z_{\beta})t(z_{\alpha}), \qquad (4.36)$$

where $g(z_{\alpha} - z_{\beta})$ was defined in (4.22). The proof uses unitarity (4.21) and the RTT relation (4.30).

The transfer matrix can be represented as

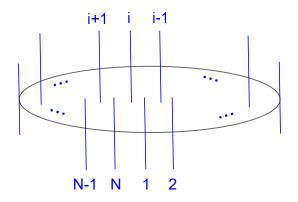


Figure 9: Graphical representation of the transfer matrix

Looking at the explicit form of $\mathcal{L}_{\alpha,j}$ it is easy to see that the transfer matrix can be written as a series in z

$$\log t(z) = \sum_{l} \mathbb{Q}_{l} z^{l}, \qquad (4.37)$$

which means that the charges are given by

$$\mathbb{Q}_{l+1} = \frac{d^l}{dz^l} \log t(z) \Big|_{z=0}, \quad l = 0, 1, \dots.$$
(4.38)

Given, the commutativity property (4.34), it follows that

$$[\mathbb{Q}_l, \mathbb{Q}_m] = 0, \quad \forall \quad l, m \in \mathbb{Z}^+.$$

$$(4.39)$$

Let us now look a bit more at these charges. Let us start with \mathbb{Q}_1 :

$$Q_{1} = \log t(0) = (\sinh \eta)^{N} P_{1,2} P_{2,3} \dots P_{N-1,N},$$

= $i\hat{\mathbb{P}},$ (4.40)

which corresponds to momentum. The second charge is

$$Q_{2} = \frac{d}{dz} \log t(z) \Big|_{z=0}$$

= $t^{-1}(0)t'(0)$ (4.41)

where t'(0) means that we take the derivative with respect to the spectral parameter z and then do $z \to 0$.

In order to have something concrete, let us compute this for N = 3. The transfer matrix for 3 sites is

$$t(z) = \operatorname{tr}_{\alpha} \left(\mathcal{L}_{\alpha,3}(z) \mathcal{L}_{\alpha,2}(z) \mathcal{L}_{\alpha,1}(z) \right), \qquad (4.42)$$

 \mathbf{SO}

$$t(0) = \operatorname{tr}_{\alpha} \left(\mathcal{L}_{\alpha,3}(0) \mathcal{L}_{\alpha,2}(0) \mathcal{L}_{\alpha,1}(0) \right),$$

= $(\sinh \eta)^3 \operatorname{tr}_{\alpha} (P_{\alpha,3} P_{\alpha,2} P_{\alpha,1}),$
= $(\sinh \eta)^3 (\operatorname{tr}_{\alpha} P_{\alpha_1}) P_{13} P_{12},$
= $(\sinh \eta)^3 P_{12} P_{23}$ (4.43)

where we use the property (4.27), then a few times (2.21) with B = P, and finally we use $\operatorname{tr}_{\alpha}P_{\alpha,1} = I_1$ (proved in an exercise in section (2.2)). The idea when computing the charges is always the same, to use permutation $P_{\alpha,j}$ through property (2.21) to remove as many terms as possible from inside the trace. Let us now do this for t'(0) in (4.41)

$$\mathbb{Q}_{2} = t^{-1}(0)t'(0) = \left(\sinh^{-3}\eta P_{23}P_{12}\right) \left(\operatorname{tr}_{\alpha}\mathcal{L}'_{\alpha,3}(0)\mathcal{L}_{\alpha,2}(0)\mathcal{L}_{\alpha,1}(0) + \operatorname{tr}_{\alpha}\mathcal{L}_{\alpha,3}(0)\mathcal{L}'_{\alpha,2}(0)\mathcal{L}'_{\alpha,1}(0)\right) + \operatorname{tr}_{\alpha}\mathcal{L}_{\alpha,3}(0)\mathcal{L}_{\alpha,2}(0)\mathcal{L}'_{\alpha,1}(0)\right)$$
(4.44)

$$= \frac{1}{\sinh \eta} \left(P_{23} \mathcal{L}'_{23}(0) + P_{12} \mathcal{L}'_{12}(0) + P_{31} \mathcal{L}'_{31}(0) \right)$$
(4.45)

$$=\sum_{i=1}^{3} P_{i,i+1} \mathcal{L}'_{i,i+1}(0) = \mathbb{H}.$$
(4.46)

We compute explicitly the first term in (4.44) and leave the others as an exercise

$$(\sinh^{-3} \eta P_{23} P_{12}) (\operatorname{tr}_{\alpha} \mathcal{L}'_{\alpha,3}(0) \mathcal{L}_{\alpha,2}(0) \mathcal{L}_{\alpha,1}(0)) = = (\sinh^{-1} \eta P_{23} P_{12}) (\operatorname{tr}_{\alpha} \mathcal{L}'_{\alpha,3}(0) P_{\alpha,2}(0) P_{\alpha,1}(0))$$
(4.47)

$$= \left(\sinh^{-1} \eta P_{23} P_{12}\right) \left(\operatorname{tr}_{\alpha} P_{\alpha,1}\right) \mathcal{L}'_{1,3}(0) P_{12}$$
(4.48)

$$=\frac{1}{\sinh\eta}P_{23}P_{12}\mathcal{L}'_{1,3}(0)P_{12} \tag{4.49}$$

$$=\frac{1}{\sinh\eta}P_{23}\mathcal{L}_{23}'(0).$$
(4.50)

Exercise 20: Construct the two remaining terms and check that they are indeed equal to what is written in (4.45).

By doing a few cases, it is very easy to see that it generalizes to

$$\mathbb{H} = \sum_{i=1}^{N} H_{i,i+1} = \sum_{i=1}^{N} \left(a P_{i,i+1} \mathcal{L}'_{i,i+1}(0) + b I_{i,i+1} \right), \quad \text{with} \quad H_{N,N+1} = H_{N,1}, \tag{4.51}$$

$$= -\frac{J}{2} \sum_{i=1}^{N} \left(\sigma_i^x \sigma_{i+1}^x + \sigma_i^y \sigma_{i+1}^y + \Delta \sigma_i^z \sigma_{i+1}^z \right).$$
(4.52)

We added the constants a and b in order to make (4.51) match with (4.1). But, notice that we can always include such constants. The a is due to the fact that RLL is invariant under normalization of the Lax operator, while b just changes where the "zero" of the energy is.

In order to go from equation (4.51) to (4.52) we computed explicitly $\mathcal{L}'_{i,i+1}(0)$, i.e. we took $\mathcal{L}_{\alpha,j}(z)$ from equation (4.25) with $\alpha = i$ and j = i + 1, applied the derivative with respect to z, and at the end sent z to zero.

Exercise 21: By comparing (4.51) with (4.52) compute the value of a, b and Δ in terms of η .

Using a similar strategy one can continue to construct as many charges as wanted. In principle we could want to diagonalize many of them.

The good news is that we do not have to! We can instead diagonalize the transfer matrix

$$t(z)|\Lambda\rangle = \Lambda(z)|\Lambda\rangle \tag{4.53}$$

and then the eigenvalues for all the charges can be computed by

$$\Lambda^{(Q_{n+1})} = \frac{d^n}{dz^n} \log \Lambda(z) \Big|_{z=0}.$$
(4.54)

One could reach this point and ask why we did not diagonalize the Hamiltonian directly, instead of constructing all this machinery. There are two reasons, one is that if a model is integrable it has many conserved charges and it is interesting to be able to construct them in a systematic way. The second reason is that although in theory one could indeed diagonalize the Hamiltonian directly, it is a very big matrix, whose size increases exponentially with the number of sites. Below, we will see that this machinery allows for the construction of a different method to diagonalize the Hamiltonian, the so called **Algebraic Bethe ansatz (ABA)**. Using this method the Hamiltonians for much bigger spin chains can be diagonalized.

4.8 Algebraic Bethe ansatz (ABA)

There are several types of Bethe ansatz (Coordinate, algebraic, analytical, thermodynamic, nested algebraic, etc) and they all have advantages and disadvantages. Since we have been discussing the construction with Lax and transfer matrices, it is very natural that we decide here to present the algebraic Bethe ansatz.

It is a very powerful tool that allows us to find both the eigenvalues and eigenvectors of the transfer matrix. But more than that, to find not only the spectrum of the Hamiltonian but the spectrum of all the conserved charges of our model in a simple way.

Let us now rewrite the monodromy matrix as

$$\mathcal{T}_{\alpha}(z) = \mathcal{L}_{\alpha,N}(z)\mathcal{L}_{\alpha,N-1}(z)\dots\mathcal{L}_{\alpha,1}(z) = \begin{pmatrix} \mathcal{A}(z) & \mathcal{B}(z) \\ \mathcal{C}(z) & \mathcal{D}(z) \end{pmatrix}$$
(4.55)

where the elements $\mathcal{A}(z)$, $\mathcal{B}(z)$, $\mathcal{C}(z)$, $\mathcal{D}(z)$ are $2^N \times 2^N$ matrices acting on the physical Hilbert spaces \mathbb{C}^2 . In this way, the transfer matrix is nothing more than

$$t(z) = \operatorname{tr}_{\alpha} \mathcal{T}_{\alpha}(z) = \mathcal{A}(z) + \mathcal{D}(z).$$
(4.56)

Consider the ferromagnetic pseudo-vacuum

$$|0\rangle = \begin{pmatrix} 1\\0 \end{pmatrix} \otimes \begin{pmatrix} 1\\0 \end{pmatrix} \otimes \begin{pmatrix} 1\\0 \end{pmatrix} \otimes \dots \otimes \begin{pmatrix} 1\\0 \end{pmatrix}.$$
(4.57)

For XXZ, by computing the monodromy matrix $\mathcal{T}_a(z)$ for a few sites, it is easy to find that

$$\mathcal{A}(z) |0\rangle = \sinh^{N} (z + \eta) |0\rangle, \qquad (4.58)$$

$$\mathcal{D}(z) |0\rangle = \sinh^{N}(z) |0\rangle, \qquad (4.59)$$

$$\mathcal{C}(z)\left|0\right\rangle = 0,\tag{4.60}$$

$$\mathcal{B}(z)|0\rangle = \sinh\eta \sum_{i=1}^{N} \sinh^{N-i} (z+\eta) \sinh^{i-1} z |i\rangle$$
(4.61)

where

$$|i\rangle = \begin{pmatrix} 1\\0 \end{pmatrix} \otimes \begin{pmatrix} 1\\0 \end{pmatrix} \otimes \dots \otimes \underbrace{\begin{pmatrix} 0\\1 \end{pmatrix}}_{i-\text{th site}} \otimes \dots \otimes \begin{pmatrix} 1\\0 \end{pmatrix}$$
(4.62)

i.e. we have spins up in all the sites except in the site i where there is a spin down.

Exercise 22: Compute $\mathcal{A}(z)$, $\mathcal{B}(z)$, $\mathcal{C}(z)$ and $\mathcal{D}(z)$ for a few sites and then check that equations (4.58)-(4.61) are correct.

Notice that we start with the lowest energy state and by applying the $\mathcal{B}(z)$ operator to it we create an excited state. So, the $\mathcal{B}(z)$ works as some creation operator.

The existence of a pseudo-vacuum (4.57) is fundamental in this construction since everything is built starting from it.

We define excited **Bethe states** as

$$|\Lambda(z_1,...,z_m)\rangle = \mathcal{B}(z_1)\mathcal{B}(z_2)...\mathcal{B}(z_m)|0\rangle.$$
(4.63)

For general values of $\{z_i\}$ the state $|\Lambda(z_1, ..., z_m)\rangle$ is not an eigenvector of the transfer matrix. Let us see now how to discover for which values of $\{z_i\}$ this state is an eigenstate of t(z).

We know that the transfer matrix is given by (4.56) and we know how $\mathcal{A}(z)$ and $\mathcal{D}(z)$ act on the pseudo-vacuum $|0\rangle$. Therefore when computing

$$t(u)|\Lambda(z_1,...,z_m)\rangle = t(u)\mathcal{B}(z_1)\mathcal{B}(z_2)...\mathcal{B}(z_m)|0\rangle,$$

= $(\mathcal{A}(z) + \mathcal{D}(z))\mathcal{B}(z_1)\mathcal{B}(z_2)...\mathcal{B}(z_m)|0\rangle$ (4.64)

the strategy is to manage to pass $\mathcal{A}(z)$ and $\mathcal{D}(z)$ through all those $\mathcal{B}(z_i)$, so they can act directly on $|0\rangle$. It happens that the formalism itself has the perfect tool for this operation: equation (4.30). By substituting $\mathcal{T}(z)$ in the form (4.55) in the equation (4.30) one obtains several commutation relations. The relevant ones for us are the ones involving \mathcal{A} and \mathcal{B} , \mathcal{D} and \mathcal{B} and \mathcal{B} and \mathcal{B} which are

$$[\mathcal{B}(z), \mathcal{B}(z_1)] = 0, \tag{4.65}$$

$$\mathcal{A}(z)\mathcal{B}(z_1) = \frac{\sinh\eta}{\sinh(z-z_1)}\mathcal{B}(z)\mathcal{A}(z_1) + \frac{\sinh(z-z_1-\eta)}{\sinh(z-z_1)}\mathcal{B}(z_1)\mathcal{A}(z), \quad (4.66)$$

$$\mathcal{D}(z)\mathcal{B}(z_1) = -\frac{\sinh\eta}{\sinh(z-z_1)}\mathcal{B}(z)\mathcal{D}(z_1) + \frac{\sinh(z-z_1+\eta)}{\sinh(z-z_1)}\mathcal{B}(z_1)\mathcal{D}(z)$$
(4.67)

Exercise: 23 Obtain the commutation relations (4.65)-(4.67).

Ideally, what we want is

$$t(z)\mathcal{B}(z_1)\mathcal{B}(z_2)...\mathcal{B}(z_m)|0\rangle = \Lambda(z, z_1, ..., z_m)\mathcal{B}(z_1)\mathcal{B}(z_2)...\mathcal{B}(z_m)|0\rangle$$
(4.68)

because this means that $\Lambda(z, z_1, ..., z_m)$ is the eigenvalue of t(z).

So, the first step is to pass $\mathcal{A}(z)$ and $\mathcal{D}(z)$ through $\mathcal{B}(z_1)$ using (4.66) and (4.67)

$$t(u)|\Lambda(z_1,...,z_m)\rangle = (\mathcal{A}(z) + \mathcal{D}(z))\mathcal{B}(z_1)\mathcal{B}(z_2)...\mathcal{B}(z_m)|0\rangle$$

$$= \frac{\sinh \eta}{\sinh(z-z_1)}\mathcal{B}(z)\mathcal{A}(z_1)\mathcal{B}(z_2)...\mathcal{B}(z_m)|0\rangle +$$

$$- \frac{\sinh \eta}{\sinh(z-z_1)}\mathcal{B}(z)\mathcal{D}(z_1)\mathcal{B}(z_2)...\mathcal{B}(z_m)|0\rangle +$$

$$+ \frac{\sinh(z-z_1-\eta)}{\sinh(z-z_1)}\mathcal{B}(z_1)\mathcal{A}(z)\mathcal{B}(z_2)...\mathcal{B}(z_m)|0\rangle +$$

$$+ \frac{\sinh(z-z_1+\eta)}{\sinh(z-z_1)}\mathcal{B}(z_1)\mathcal{D}(z)\mathcal{B}(z_2)...\mathcal{B}(z_m)|0\rangle$$
(4.69)

After this first step what we get are two types of terms

1) the first and second terms are what we call "unwanted terms". Notice that they have a $\mathcal{B}(z)$ instead of $\mathcal{B}(z_1)$, so in principle we can continue to pass $\mathcal{A}(z_1)$ and $\mathcal{D}(z_1)$ through the $\mathcal{B}(z_i)$ but it is impossible to rewrite these terms in the form (4.63), therefore this type of term has to be canceled in order for us to obtain (4.68). Let us keep this term for now

"unwanted term 1" =
$$\frac{\sinh \eta}{\sinh(z-z_1)} \mathcal{B}(z) \mathcal{A}(z_1) \mathcal{B}(z_2) \dots \mathcal{B}(z_m) |0\rangle + -\frac{\sinh \eta}{\sinh(z-z_1)} \mathcal{B}(z) \mathcal{D}(z_1) \mathcal{B}(z_2) \dots \mathcal{B}(z_m) |0\rangle$$
 (4.70)

and deal with it later.

2) the third and fourth terms are called "wanted terms" and have $\mathcal{B}(z_1)$ so, we continue with these ones that can, potentially, give us the eigenvalue:

"wanted term" =
$$\frac{\sinh(z - z_1 - \eta)}{\sinh(z - z_1)} \mathcal{B}(z_1) \mathcal{A}(z) \mathcal{B}(z_2) \dots \mathcal{B}(z_m) |0\rangle + \frac{\sinh(z - z_1 + \eta)}{\sinh(z - z_1)} \mathcal{B}(z_1) \mathcal{D}(z) \mathcal{B}(z_2) \dots \mathcal{B}(z_m) |0\rangle$$
(4.71)

Applying again the commutation relations (4.66)-(4.67) we obtain

"wanted term"
$$= \frac{\sinh(z-z_1-\eta)}{\sinh(z-z_1)} \frac{\sinh(z-z_2-\eta)}{\sinh(z-z_2)} \mathcal{B}(z_1) \mathcal{B}(z_2) \mathcal{A}(z) \mathcal{B}(z_3) \dots \mathcal{B}(z_m) |0\rangle + \frac{\sinh(z-z_1+\eta)}{\sinh(z-z_1)} \frac{\sinh(z-z_2+\eta)}{\sinh(z-z_2)} \mathcal{B}(z_1) \mathcal{B}(z_2) \mathcal{D}(z) \mathcal{B}(z_3) \dots \mathcal{B}(z_m) |0\rangle +$$

+ "unwanted terms 2". (4.72)

By continuing repeatedly doing this we obtain

$$t(z)\mathcal{B}(z_1)\mathcal{B}(z_2)...\mathcal{B}(z_m)|0\rangle = \Lambda(z, \{z_1, ..., z_m\})\mathcal{B}(z_1)\mathcal{B}(z_2)...\mathcal{B}(z_m)|0\rangle + \sum_{i=1}^m \left(\mathcal{M}_i^{(\mathcal{A})}(z, \{z_1, z_2, ...\}) + \mathcal{M}_i^{(\mathcal{D})}(z, \{z_1, z_2, ...\})\right) \times \mathcal{B}(z)\mathcal{B}(z_1)\mathcal{B}(z_2)...\hat{\mathcal{B}}(z_i)...\mathcal{B}(z_m)|0\rangle$$

$$(4.73)$$

where

$$\Lambda(z, \{z_1, ..., z_m\}) = \prod_{i=1}^{m} \left(\sinh^N (z+\eta) \frac{\sinh(z-z_i-\eta)}{\sinh(z-z_i)} + \sinh^N (z) \frac{\sinh(z-z_i+\eta)}{\sinh(z-z_i)} \right)$$
(4.74)

while the sum is composed by the "unwanted terms" coming from the commutations involving \mathcal{A} represented by $\mathcal{M}_i^{(A)}$ and the ones coming from \mathcal{D} represented by $\mathcal{M}_i^{(D)}$. Since we want to find the eigenvalues of the transfer matrix, we need that the "unwanted terms" cancel, so

$$\mathcal{M}_i^{(D)} = -\mathcal{M}_i^{(A)} \quad \text{for} \quad i = 1, ..., m.$$

$$(4.75)$$

In principle computing \mathcal{M}_i sounds hard, but there is a trick. Notice that $\mathcal{M}_1^{(A)}$ and $\mathcal{M}_1^{(D)}$ are much simpler than the rest, because they only come from the "unwanted term 1". So by continuing to apply the commutation relations, keeping only the terms that have $\mathcal{A}(z_1)$ and $\mathcal{D}(z_1)$ we obtain

$$\mathcal{M}_{1}^{(A)} = \sinh^{N} \left(z_{1} + \eta \right) \frac{\sinh \eta}{\sinh \left(z - z_{1} \right)} \prod_{k=2}^{m} \frac{\sinh(z_{1} - z_{k} - \eta)}{\sinh(z_{1} - z_{k})}, \tag{4.76}$$

$$\mathcal{M}_{1}^{(D)} = -\sinh^{N}(z_{1}) \frac{\sinh \eta}{\sinh(z-z_{1})} \prod_{k=2}^{m} \frac{\sinh(z_{1}-z_{k}+\eta)}{\sinh(z_{1}-z_{k})}.$$
(4.77)

Well, now comes a very nice part. Because the $\mathcal{B}(z_i)$ commute (as we found on (4.65)) we could have started with $\mathcal{B}(z_2)$ first, or $\mathcal{B}(z_3)$, etc and computed the corresponding $\mathcal{M}_2^{(A)}$ and $\mathcal{M}_2^{(D)}$ or $\mathcal{M}_3^{(A)}$ and $\mathcal{M}_3^{(D)}$ using this. This means that all the \mathcal{M}_i are basically like \mathcal{M}_1 , but changing all the indices 1 by *i*. So,

$$\mathcal{M}_{i}^{(A)} = \sinh^{N}\left(z_{i}+\eta\right) \frac{\sinh\eta}{\sinh\left(z-z_{i}\right)} \prod_{k\neq i}^{m} \frac{\sinh(z_{i}-z_{k}-\eta)}{\sinh(z_{i}-z_{k})},\tag{4.78}$$

$$\mathcal{M}_{i}^{(D)} = -\sinh^{N}\left(z_{i}\right) \frac{\sinh\eta}{\sinh\left(z-z_{i}\right)} \prod_{k\neq i}^{m} \frac{\sinh(z_{i}-z_{k}+\eta)}{\sinh(z_{i}-z_{k})}.$$
(4.79)

Substituting the equations (4.78) and (4.79) in the equation (4.75) we obtain the famous **Bethe equations**

$$\left(\frac{\sinh\left(z_{i}+\eta\right)}{\sinh z_{i}}\right)^{N} = \prod_{k\neq i}^{m} \frac{\sinh\left(z_{i}-z_{k}+\eta\right)}{\sinh\left(z_{i}-z_{k}-\eta\right)} \quad \text{for} \quad i=1,...,m,$$
(4.80)

where $\{z_k\}$ are called **Bethe roots**.

We can rewrite (4.74) and (4.80) in a more symmetric form by redefining z_j as $z_j = \bar{z}_j - \frac{\eta}{2}$ like

$$\Lambda(\bar{z}, \{\bar{z}_1, ..., \bar{z}_m\}) = \prod_{i=1}^m \left(\sinh^N \left(\bar{z} + \frac{\eta}{2} \right) \frac{\sinh(\bar{z} - \bar{z}_i - \eta)}{\sinh(\bar{z} - \bar{z}_i)} + \sinh^N \left(\bar{\bar{z}} - \frac{\eta}{2} \right) \frac{\sinh(\bar{z} - \bar{z}_i + \eta)}{\sinh(\bar{z} - \bar{z}_i)} \right)$$
(4.81)

and

$$\left(\frac{\sinh\left(\bar{z}_i + \frac{\eta}{2}\right)}{\sinh\left(\bar{z}_i - \frac{\eta}{2}\right)}\right)^N = \prod_{k \neq i}^m \frac{\sinh\left(\bar{z}_i - \bar{z}_k + \eta\right)}{\sinh\left(\bar{z}_i - \bar{z}_k - \eta\right)} \quad \text{for} \quad i = 1, ..., m.$$
(4.82)

Exercise 24: Now that we have all the eigenvalues (4.74) for the transfer matrix of XXZ periodic spin chain, use them to compute the energy in terms of the Bethe roots.

Exercise 25: Using Mathematica, for the XXZ spin chain described above **a)** compute the eigenvalues of the transfer matrix for N = 1, 2, 3 by direct diagonalization for some numerical values of z and η ;

b) using the same numerical values of z and η solve the Bethe equations (4.80) and check that substituting the Bethe roots in the eigenvalue equation (4.74) you obtain the same eigenvalues as you obtained by direct diagonalization.

Exercise 26: Notice that when we defined $\mathcal{L}_{a,j}(z)$ we could have written $\mathcal{L}_{a,j}(z - \theta_j)$ instead, where θ_j is a parameter usually called inhomogeneity. This would still satisfy the RLL equation (4.24) and the transfer matrix constructed using this satisfies $[t(z_1, \{\theta_j\}), t(z_2, \{\theta_j\})] = 0$. So, for XXZ

a) Construct the monodromy matrix

$$\mathcal{T}_{\alpha}(z, \{\theta_j\}) = \mathcal{L}_{\alpha,N}(z - \theta_N) \mathcal{L}_{\alpha,N-1}(z - \theta_{N-1}) \dots \mathcal{L}_{\alpha,1}(z - \theta_1)$$
(4.83)

and check that the RTT relation holds if we put the same inhomogeneities in both \mathcal{T}_{α} and \mathcal{T}_{β} .

b) Construct the transfer matrix

$$t(z, \{\theta_j\}) = \operatorname{tr}_{\alpha} \mathcal{T}_{\alpha}(z, \{\theta_j\})$$
(4.84)

and check that

$$[t(z_1, \{\theta_j\}), t(z_2, \{\theta_j\})] = 0.$$
(4.85)

c) Now let us see what changes the inhomogeneities cause in the Bethe ansatz. Start by identifying

$$\mathcal{T}_{\alpha}(z, \{\theta_j\}) = \begin{pmatrix} \mathcal{A}(z; \{\theta_j\}) & \mathcal{B}(z; \{\theta_j\}) \\ \mathcal{C}(z; \{\theta_j\}) & \mathcal{D}(z; \{\theta_j\}) \end{pmatrix}$$
(4.86)

and compute the action of $\mathcal{A}(z; \{\theta_j\})$, $\mathcal{B}(z; \{\theta_j\})$, $\mathcal{C}(z; \{\theta_j\})$ and $\mathcal{D}(z; \{\theta_j\})$ on $|0\rangle$. Computing N = 1, 2, 3 is enough to guess the general formula.

d) Argue that the equation for the eigenvalues (4.74) and the Bethe equations are modified only by

$$\sinh^N(z+\eta) \mapsto (-1)^N \prod_{j=1}^N \sinh(z-\theta_j+\eta), \tag{4.87}$$

$$\sinh^{N}(z) \mapsto (-1)^{N} \prod_{j=1}^{N} \sinh(z - \theta_{j}).$$

$$(4.88)$$

e) Finally, write the equations in a symmetric way, like we did for the homogeneous case.

Although the construction presented in section 4.2 is general and works for any integrable model, the algebraic Bethe ansatz as presented here does not apply directly to Hilbert spaces of higher dimensions. For such cases, a generalization called Nested algebraic Bethe ansatz (NABA) needs to be applied (for a review of NABA see [51] or [52]). There are other possibilities, for example, if one is interested in the eigenvalues but not in the eigenvectors, the analytical Bethe ansatz is a great option and it can be applied for Hilbert space of any dimension. I am not aware of a review for analytical Bethe ansatz, but for the trigonometric R-matrices in [34], for example, for periodic spin chains, it was constructed in [53], while for open spin chains with the most general diagonal boundary matrices it was constructed in [54].

4.9 R-matrix as an S-matrix

Let us now, as promised in the previous sections, quickly provide an interpretation for the R-matrix and the spectral parameters z_i . In short, the R-matrix can be interpreted as a two-body S-matrix in (1+1) quantum field theory particle scattering, while the spectral parameters can be interpreted as momenta (or rapidities) of the particles.

When we consider a (1+1) quantum field theory and we require it to be integrable, we have an infinite set of conserved charges. The presence of such charges implies that the S-matrix has to satisfy the so-called factorized scattering condition, severely restricting which interactions can happen in these theories [32].

The consequences of integrability are the following:

- There is no particle production and no particle annihilation;
- The set of momenta is conserved during the scattering, i.e., $\{p_i\} = \{p_f\};$
- The scattering of n particles is factorized into a sequence of $2 \rightarrow 2$ particles scattering events. This allows us to say that an n-particles scattering can be completely described by the S-matrix $S_{i,j}(p_i, p_j)$, where p_i and p_j are the momenta of the particles i and jrespectively.

Notice however that this introduces some ambiguity. Consider the scattering of three particles labeled 1, 2 and 3. We can either scatter particles (1,2) first, then (1,3), then (2,3). Or we can scatter (2,3), then (1,3), then (1,2). In order to be consistent we have to require that these two sequences of scattering events give the same result. This means that the two-body S-matrix satisfies the Yang-Baxter equation

$$S_{1,2}(p_1, p_2)S_{1,3}(p_1, p_3)S_{2,3}(p_2, p_3) = S_{2,3}(p_2, p_3)S_{1,3}(p_1, p_3)S_{1,2}(p_1, p_2)$$
(4.89)

which can be graphically represented as

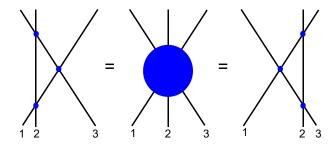


Figure 10: Graphical representation of the Yang-Baxter for the S-matrix. We can interpret each time the lines cross as scattering event described by a two-body S-matrix.

5 Some applications

Integrability is a fascinating topic and in this section we list a selection of more specialized topics that are naturally linked to these notes in case somebody is interested to read more about. This list is incomplete and when available, we refer to reviews and introductions on the subject at hand, so many important references may not be mentioned. The first areas we would like to mention are on the topics discussed in this school:

- In order to learn about *Integrable deformations of sigma models* see Ben Hoare's lecture notes [23] and references there in;
- In order to learn about 4-dimensional Chern-Simons and integrable field theories see Sylvain Lacroix's lecture notes [24] and references there in.

Some other interesting areas are:

- The very important question of the thermodynamics of integrable models is addressed by the so-called Thermodynamic Bethe ansatz (TBA). In order to learn more about it see [55] and [56]. This originated the T-Q construction in AdS, and to learn more about this one can read the reviews in the next item.
- Quantum Spectral Curve (QSC) [57] is a modern technique in integrability that allows one to compute the exact spectrum of planar $\mathcal{N} = 4$ Super Yang-Mills theory. In order to learn, see one of the following reviews on this subject [58, 59]. The QSC is an alternative to the TBA in the case of planar $\mathcal{N} = 4$ SYM theory;
- A lot of interesting research continues to be made in many aspects of integrability in AdS/CFT. Some interesting places to start in the subject are [11, 60];
- Separation of variables (SOV) is also a very interesting topic to take a look (see [61–63]);
- A lot of work has been made in Yangians (see the review [64]) and Quantum groups (see for example [65, 66]);
- One-point functions in AdS/CFT have also been a very active topic in the recent years as well (for some reviews see [67, 68] and [69]);
- In these notes we discussed only periodic spin chains. A lot of work has been made in open spin chains and Bethe ansatz as well (two good places to start are [50, 70]);
- A new method to find new solutions of qYBE has been proposed in [71, 72]. We added a review of this method in appendix C;
- Lindblad systems have also been recently studied in the context of integrability [73–75];
- Integrable defects and Bäcklund transformations have been also extensively studied (see for example [76] and references therein);

• Very recently the study of set-theoretic YBE got some attention as well [77].

In addition to the ones referred above we would like also to suggest a few reviews/introductions/books in general topics in integrability that we believe could be very useful: [7, 8, 36, 43, 51, 78–83].

Acknowledgments

I would like to thank Saskia Demulder and Fedor Levkovich-Maslyuk very much for carefully reading the manuscript and giving many valuable suggestions. I am also very grateful to Riccardo Borsato, Saskia Demulder, Sibylle Driezen, Fedor Levkovich-Maslyuk and Emanuel Malek for the all the support before and during the School. I would also like to thank Rafael Nepomechie and Marius de Leeuw for advises, and Ben Hoare, Sylvain Lacroix, Marius de Leeuw, Paul Ryan, Anton Pribytok and Chiara Paletta for valuable discussions. These notes were written for the lectures delivered at the school "Integrability, Dualities and Deformations", that ran from 23 to 27 August 2021 in Santiago de Compostela and virtually https://indico.cern.ch/e/IDD2021. I am partially supported by Grant No. 18/EPSRC/3590.

A Proof of equation (3.27)

In this section we prove (based on the discussion in [26]) the equation (3.27) given by

$$\{L_1, L_2\} = [r_{12}, L_1] - [r_{21}, L_2].$$
(A.1)

The first step is to substitute L by $U\Lambda U^{-1}$ as we see below

$$\{L_{1}, L_{2}\} = \{U_{1}\Lambda_{1}U_{1}^{-1}, U_{2}\Lambda_{2}U_{2}^{-1}\}$$

$$= \{U_{1}, U_{2}\}\Lambda_{2}U_{2}^{-1}\Lambda_{1}U_{1}^{-1} + U_{2}\Lambda_{2}\{U_{1}, U_{2}^{-1}\}\Lambda_{1}U_{1}^{-1} + U_{1}\Lambda_{1}\{U_{1}^{-1}, U_{2}\}\Lambda_{2}U_{2}^{-1} + U_{1}U_{2}\Lambda_{1}\Lambda_{2}\{U_{1}^{-1}, U_{2}^{-1}\} + U_{2}\{U_{1}, \Lambda_{2}\}U_{2}^{-1}\Lambda_{1}U_{1}^{-1} + U_{1}\{\Lambda_{1}, U_{2}\}\Lambda_{2}U_{2}^{-1}U_{1}^{-1} + U_{1}U_{2}\Lambda_{2}\{\Lambda_{1}, U_{2}^{-1}\}U_{1}^{-1} + U_{1}U_{2}\Lambda_{1}\{U_{1}^{-1}, \Lambda_{2}\}U_{2}^{-1} + U_{1}U_{2}\{\Lambda_{1}, \Lambda_{2}\}U_{1}^{-1}U_{2}^{-1}.$$
(A.2)

To go from (A.2) to (A.3) we use a few times properties (4) and (5) from section 2.1, and also use that operators acting on different sites commute.

The last term is zero because $\{\Lambda_1, \Lambda_2\} = 0$.

The four first terms depend on $\{U_1, U_2\}$, so let us deal with them first. The first term is given by

$$\{U_1, U_2\} \Lambda_2 U_2^{-1} \Lambda_1 U_1^{-1} = \{U_1, U_2\} U_1^{-1} U_1 U_2^{-1} U_2 \Lambda_2 U_2^{-1} \Lambda_1 U_1^{-1} = (\{U_1, U_2\} U_1^{-1} U_2^{-1}) (U_2 \Lambda_2 U_2^{-1}) (U_1 \Lambda_1 U_1^{-1}) = k_{12} L_1 L_2$$
 (A.4)

where from the first to the second line we use that operators acting on different sites commute, and in the second line we define $k_{12} = \{U_1, U_2\} U_1^{-1} U_2^{-1}$.

The second term is then written as

$$U_{2}\Lambda_{2} \{U_{1}, U_{2}^{-1}\} \Lambda_{1}U_{1}^{-1} = -U_{2}\Lambda_{2}U_{2}^{-1} \{U_{1}, U_{2}\} U_{2}^{-1}\Lambda_{1}U_{1}^{-1}$$
$$= -L_{2} (\{U_{1}, U_{2}\} U_{1}^{-1}U_{2}^{-1}) (U_{1}\Lambda_{1}U_{1}^{-1})$$
$$= -L_{2}k_{12}L_{1}$$
(A.5)

where we use the equation (2.33), the commutativity of operators acting on different spaces and the definition of k_{12} again.

Similarly, the third and fourth terms give

$$U_1\Lambda_1\{U_1^{-1}, U_2\}\Lambda_2 U_2^{-1} = -L_1k_{12}L_2,$$
(A.6)

and

$$U_1 U_2 \Lambda_1 \Lambda_2 \left\{ U_1^{-1}, U_2^{-1} \right\} = L_1 L_2 k_{12}, \tag{A.7}$$

respectively.

So, the four first terms give

$$[[k_{12}, L_2], L_1],$$
 (A.8)

which can be rewritten as

$$[[k_{12}, L_2], L_1] = \frac{1}{2} [[k_{12}, L_2], L_1] - \frac{1}{2} [[k_{21}, L_1], L_2].$$
(A.9)

Now, to the remaining four terms. The fifth term becomes

$$U_{2} \{U_{1}, \Lambda_{2}\} U_{2}^{-1} \Lambda_{1} U_{1}^{-1} = (U_{2} \{U_{1}, \Lambda_{2}\} U_{2}^{-1} U_{1}^{-1}) (U_{1} \Lambda_{1} U_{1}^{-1})$$

= $q_{12} L_{1}$ (A.10)

where $q_{12} = U_2 \{U_1, \Lambda_2\} U_2^{-1} U_1^{-1}$.

Similarly, the remaining three terms are given by

$$U_1\{\Lambda_1, U_2\}\Lambda_2 U_2^{-1} U_1^{-1} = -q_{21}L_2$$
(A.11)

$$U_1 U_2 \Lambda_2 \left\{ \Lambda_1, U_2^{-1} \right\} U_1^{-1} = L_2 q_{21} \tag{A.12}$$

$$U_1 U_2 \Lambda_1 \left\{ U_1^{-1}, \Lambda_2 \right\} U_2^{-1} = -L_1 q_{12} \tag{A.13}$$

So, these four terms give

$$[q_{12}, L_1] - [q_{21}, L_2]. \tag{A.14}$$

Finally, putting all the terms together

$$\{L_1, L_2\} = \left[q_{12} + \frac{1}{2} \left[k_{12}, L_2\right], L_1\right] - \left[q_{21} + \frac{1}{2} \left[k_{21}, L_1\right], L_2\right],$$
(A.15)

by defining

$$r_{12} = q_{12} + \frac{1}{2} \left[k_{12}, L_2 \right] \tag{A.16}$$

we can write

$$\{L_1, L_2\} = [r_{12}, L_1] - [r_{21}, L_2].$$
(A.17)

B Constructing the Lax pair for integrable hierarchies

There are many examples of integrable hierarchies in the literature, to cite a few: the KdV, AKNS, mKdV, Drinfeld-Sokolov and KP hierarchies. Not all of them, however, fit in the construction we present in this appendix. Our main goal here is just to give a glimpse of such constructions and show explicitly an example.

The construction of integrable hierarchies depends on two choices⁸: the algebra and the gradation. Usually for a given hierarchy, the \mathcal{L}_x is the same for the whole hierarchy, while \mathcal{L}_{t_M} is different for each equation ($M \in \mathbb{Z}$ is a label that specifies in which equation of the hierarchy we are). Both are constructed in order to satisfy the zero curvature equation.

$$\left[\partial_x + \mathcal{L}_x, \partial_{t_M} + \mathcal{L}_{t_M}\right] = 0 \tag{B.1}$$

B.1 General concepts

B.1.1 The algebra

In this appendix we will focus only on the Kac-moody algebra $\widehat{sl}(2)$ which is composed by the following commutation relations

 $^{^{8}}$ In the way I am presenting it here. There are different ways to do it.

$$[h^{(m)}, h^{(n)}] = 2m\delta_{m+n,0}\hat{c}, \tag{B.2}$$

$$\left[h^{(m)}, e^{(n)}_{\pm\alpha}\right] = \pm 2e^{(m+n)}_{\pm\alpha}, \tag{B.3}$$

$$\left[e_{\alpha}^{(m)}, e_{\beta}^{(n)}\right] = \begin{cases} h^{(m+n)} + m\delta_{m+n,0}\hat{c} & \text{for } \alpha + \beta = 0\\ 0 & \text{otherwise} \end{cases},$$
(B.4)

$$\left[\hat{c}, e_{\pm\alpha}^{(m)}\right] = \left[\hat{c}, h^{(m)}\right] = \left[\hat{c}, \hat{d}\right] = 0, \tag{B.5}$$

$$\left[\hat{d}, e_{\pm\alpha}^{(m)}\right] = m e_{\pm\alpha}^{(m)},\tag{B.6}$$

$$\left[\hat{d}, h^{(m)}\right] = mh^{(m)},\tag{B.7}$$

where $m, n \in \mathbb{Z}$.

In order to construct the hierarchy, the central terms \hat{c} are not relevant (although they are very important if we want to solve the equations in the hierarchy), so we will consider $\hat{c} = 0$. Also, we will consider

$$h^{(n)} = z^n h^{(0)}, \tag{B.8}$$

$$e_{\pm\alpha}^{(n)} = z^n e_{\pm\alpha}^{(0)} \tag{B.9}$$

and

$$\hat{d} = z \frac{d}{dz}.\tag{B.10}$$

B.1.2 The gradation

The gradation operator \hat{G} is an operator which decomposes the algebra in graded subspaces

$$\hat{g} = \oplus \hat{g}^{(n)} \tag{B.11}$$

where

$$\left[\hat{G}^{(m)}, \hat{G}^{(n)}\right] \subset \hat{G}^{(m+n)}.$$
(B.12)

The algebra $\widehat{sl}(2)$ has two main gradations

• the homogeneous gradation described by the operator

$$G = z \frac{d}{dz} = \hat{d},\tag{B.13}$$

• and the **principal gradation** described by the operator

$$G = 2z\frac{d}{dz} + \frac{1}{2}h^{(0)} = 2\hat{d} + \frac{1}{2}h^{(0)}.$$
 (B.14)

B.1.3 The strategy

The strategy consists in using the concept of gradation to decompose the Lax connection in a way that we can find the hierarchy equations. For that, we define

$$\mathcal{L}_x(x, t_M) = \mathcal{L}_0(x, t_M) + E^{(1)} \tag{B.15}$$

where \mathcal{L}_0 is the object that contains the fields of the model and it has degree zero, while $E^{(1)}$ is a constant operator and has degree one. The explicit form of them will depend if we are in the homogeneous or in the principal gradation as we will see below.

Now about \mathcal{L}_{t_M} . It can be decomposed in two different ways depending if M is positive or negative.

For positive M

$$\mathcal{L}_{t_M} = D^{(M)} + D^{(M-1)} + \dots + D^{(1)} + D^{(0)}, \tag{B.16}$$

where $D^{(i)}$ is the most general ansatz (in terms of the generators) with degree *i*. The index M in t_M is just to indicate which equation in the hierarchy we are referring to. With this definition the zero curvature equation can be written like

$$\left[\partial_x + \mathcal{L}_0 + E^{(1)}, \partial_{t_M} + D^{(M)} + D^{(M-1)} + \dots + D^{(1)} + D^{(0)}\right] = 0.$$
(B.17)

We can then decompose this equation in degrees:

$$(M+1):$$
 $[E^{(1)}, D^{(M)}] = 0,$ (B.18)

(M):
$$\partial_x D^{(M)} + [\mathcal{L}_0, D^{(M)}] + [E^{(1)}, D^{(M-1)}] = 0,$$
 (B.19)

(

1):
$$\partial_x D^{(1)} + [\mathcal{L}_0, D^{(1)}] + [E^{(1)}, D^{(0)}] = 0,$$
 (B.20)

(0):
$$\partial_x D^{(0)} + \left[\mathcal{L}_0, D^{(0)}\right] - \partial_{t_M} D^{(0)} = 0.$$
 (B.21)

Notice that the only equation depending on ∂_{t_M} is the one with degree zero. So the strategy is to start by solving the equation with higher degree to find $D^{(M)}$, then substitute it in the next one to find $D^{(M-1)}$, and we keep going until we solve the equation of degree zero and find the equations of motion. Notice that if we construct all the $D^{(i)}$ we have the Lax connection as a Laurent expansion in the spectral parameter z. We will soon see an example and things will hopefully become clearer.

÷

If we now write the decomposition for M < 0 we have

$$\mathcal{L}_{t_M} = D^{(M)} + D^{(M+1)} + \dots + D^{(-2)} + D^{(-1)}, \qquad (B.22)$$

where again $D^{(i)}$ is the most general ansatz (in terms of the generators) with degree *i*. With this definition the zero curvature equation can be written like

$$\left[\partial_x + \mathcal{L}_0 + E^{(1)}, \partial_{t_M} + D^{(M)} + D^{(M+1)} + \dots + D^{(-2)} + D^{(-1)}\right] = 0$$
(B.23)

whose decomposition in degrees is

(M):
$$\partial_x D^{(M)} + [\mathcal{L}_0, D^{(M)}] = 0,$$
 (B.24)

$$(M+1): \qquad \partial_x D^{(M+1)} + \left[\mathcal{L}_0, D^{(M+1)}\right] + \left[E^{(1)}, D^{(M)}\right] = 0, \qquad (B.25)$$

÷

(-1):
$$\partial_x D^{(-1)} + \left[\mathcal{L}_0, D^{(-1)}\right] + \left[E^{(1)}, D^{(-2)}\right] = 0,$$
 (B.26)

(0):
$$[E^{(1)}, D^{(-1)}] - \partial_{t_M} \mathcal{L}_0 = 0.$$
 (B.27)

Again, the strategy is to solve first the equation most further from degree 0 and keep solving one by one until reaching the equation for degree zero which will give us the equation of motion.

÷

This all sounds a bit abstract, so let us study two examples.

B.2 Examples

We will focus on two examples with the principal gradation (see also [84]). So, if we take the principal gradation operator and act with it on the generators of $\widehat{sl}(2)$ we obtain the following

$$[G, h^{(m)}] = 2 m h^{(m)}, \qquad (B.28)$$

$$\left[G, e_{\pm\alpha}^{(m)}\right] = (2m \pm 1)e_{\pm\alpha}^{(m)}.$$
 (B.29)

This means that for this choice of gradation, the set of operators with even degree is given by

$$g_{2m} = \left\{ h^{(m)} \right\} \tag{B.30}$$

and the set of operators with odd degree is given by

$$g_{2m\pm 1} = \left\{ e_{\alpha}^{(m)}, e_{-\alpha}^{(m+1)} \right\}.$$
 (B.31)

With this it is easy to see that the most general operator of degree 0, is proportional to $h^{(0)}$, so we can define

$$\mathcal{L}_0 = v(x,t)h^{(0)} \tag{B.32}$$

and for degree one is composed by a linear combination of $e_{\alpha}^{(0)}$ and $e_{-\alpha}^{(1)}$

$$E^{(1)} = e^{(0)}_{\alpha} + e^{(1)}_{-\alpha}.$$
(B.33)

Once we fixed these objects that compose \mathcal{L}_x they will be the same for the whole hierarchy. This hierarchy is called the **mKdV hierarchy**. Each M defines a new equation inside this hierarchy. Let us then see how to explicitly construct \mathcal{L}_{t_M} for two examples.

B.2.1 Sinh-Gordon model, M = -1

If we consider M = -1 in the negative decomposition we have two equations

(-1):
$$\partial_x D^{(-1)} + \left[\mathcal{L}_0, D^{(-1)}\right] + \left[E^{(1)}, D^{(-2)}\right] = 0,$$
 (B.34)

(0):
$$[E^{(1)}, D^{(-1)}] - \partial_{t_{-1}} \mathcal{L}_0 = 0.$$
 (B.35)

The first step now is to write an ansatz for $D^{(-1)}$. A good starting ansatz is to take the most general linear combination of generators with degree -1. By looking into equation (B.31) we see that such generators are $e_{\alpha}^{(-1)}$ and $e_{-\alpha}^{(0)}$, and we can write

$$D^{(-1)} = a \, e_{\alpha}^{(-1)} + b \, e_{-\alpha}^{(0)}. \tag{B.36}$$

Substituting this $D^{(-1)}$, $E^{(1)}$ (as in equation (B.33)), and \mathcal{L}_0 (as in equation (B.32)) in equation (B.34) and performing the commutation relations we find

$$(\partial_x a + 2av) e_{\alpha}^{(-1)} + (\partial_x b - 2bv) e_{-\alpha}^{(0)} = 0.$$
 (B.37)

Now, each of the terms have to be zero so, solving them we obtain

$$a = e^{-2\int v \, dx} \quad \text{and} \quad b = e^{2\int v \, dx}. \tag{B.38}$$

So,

$$D^{(-1)} = e^{-2\int v \, dx} e^{(-1)}_{\alpha} + e^{2\int v \, dx} e^{(0)}_{-\alpha}.$$
(B.39)

Substituting this in equation (B.35) we obtain that

$$\partial_{t_{-1}}v = 2\sinh\left(2\int v\,dx\right) \tag{B.40}$$

which becomes the **Sinh-Gordon equation** if we assume $v = \partial_x \phi$:

$$\partial_{t_{-1}}\partial_x\phi = 2\sinh\left(2\phi\right).\tag{B.41}$$

Notice that these are light-cone variables, so x is actually x^+ and $t_{-1} = x^-$.

B.2.2 mKdV equation, M = 3

Consider the positive decomposition (B.16) with M = 3

(4):
$$[E^{(1)}, D^{(3)}] = 0,$$
 (B.42)

(3):
$$\partial_x D^{(3)} + [\mathcal{L}_0, D^{(3)}] + [E^{(1)}, D^{(2)}] = 0,$$
 (B.43)

(2):
$$\partial_x D^{(2)} + \left[\mathcal{L}_0, D^{(2)}\right] + \left[E^{(1)}, D^{(1)}\right] = 0,$$
 (B.44)

(1):
$$\partial_x D^{(1)} + [\mathcal{L}_0, D^{(1)}] + [E^{(1)}, D^{(0)}] = 0,$$
 (B.45)

(0):
$$\partial_x D^{(0)} + [\mathcal{L}_0, D^{(0)}] - \partial_{t_M} D^{(0)} = 0.$$
 (B.46)

The first step is to use equations (B.30) and (B.31) and write the ansatz for $D^{(i)}$'s

$$D^{(3)} = a_3 e^{(1)}_{\alpha} + b_3 e^{(2)}_{-\alpha}, \tag{B.47}$$

$$D^{(2)} = c_2 h^{(1)}, (B.48)$$

$$D^{(1)} = a_1 e^{(0)}_{\alpha} + b_1 e^{(1)}_{-\alpha}, \tag{B.49}$$

$$D^{(0)} = c_0 h^{(0)}, \tag{B.50}$$

where the coefficients a_i , b_i , c_i until this moment are arbitrary functions of x and t_3 . We will work now on constructing their explicit form.

Remember now, the strategy is to start with the equation of higher degree and solving one by one until the one with degree 0.

Substituting $D^{(3)}$ in equation (B.42) we obtain that $D^{(3)}$ is proportional to $E^{(1)}$, i.e.,

$$D^{(3)} = a_3 \left(e_{\alpha}^{(1)} + e_{-\alpha}^{(2)} \right).$$
 (B.51)

We can then substitute this, together with $E^{(1)}$, \mathcal{L}_0 and the ansatz for $D^{(2)}$ in equation (B.43). By performing all the commutation relations one finds

$$a_3 = \text{constant} \equiv \alpha, \quad \text{and} \quad c_2 = \alpha v.$$
 (B.52)

Repeating this procedure until you reach the equation with degree zero we obtain the complete picture

$$D^{(3)} = \alpha \left(e_{\alpha}^{(1)} + e_{-\alpha}^{(2)} \right), \tag{B.53}$$

$$D^{(2)} = \alpha v h^{(1)}, \tag{B.54}$$

$$D^{(1)} = \frac{1}{2} \left(\partial_x v - v^2 \right) \, e^{(0)}_{\alpha} - \frac{1}{2} \left(\partial_x v + v^2 \right) \, e^{(1)}_{-\alpha}, \tag{B.55}$$

$$D^{(0)} = \left(\frac{1}{4}\partial_x^2 v - \frac{v^3}{2}\right) h^{(0)}$$
(B.56)

which gives the so called mKdV equation

$$4\,\partial_{t_3}v = \partial_x^3 v - 6\,v\,\partial_x v. \tag{B.57}$$

For positive hierarchy we started with M = 3. One could ask why not start with a simpler example like M = 1 or M = 2. The answer is that M = 1 is trivial, while M = 2 is not allowed. It so happens that actually for M > 0 only odd values of M are allowed. We will leave the reason why this happens as an exercise.

Exercise: 27 Understand why for M > 0 only odd M makes sense for the mKdV hierarchy. In order to do that, try to follow the above procedure for M = 2, for example. Explain why the same problem does not happen for the negative part of the hierarchy.

B.3 The AKNS hierarchy

What happens if we consider the homogeneous gradation instead of the principal gradation?

Since the homogeneous gradation operator is just \hat{d} , the generators with degree m are given by

$$g_m = \left\{ e_{\alpha}^{(m)}, \ e_{-\alpha}^{(m)}, \ h^{(m)} \right\}.$$
(B.58)

Since the degree is always equal to the upper index of all the generators, the calculations are much simpler than with the principal gradation.

In order to construct the AKNS hierarchy we assume

$$\mathcal{L}_0 = q_1 \, e_{\alpha}^{(0)} + q_2 \, e_{-\alpha}^{(0)},\tag{B.59}$$

$$E^{(1)} = h^{(1)} \tag{B.60}$$

where $q_1 \equiv q_1(x, t_M)$ and $q_2 \equiv q_2(x, t_M)$ are the fields of the model.

Exercise 28: In this exercise you will construct the first nontrivial equations in the AKNS hierarchy, which are obtained for M = 2: **a)** Consider M = 2, write the ansatz for $D^{(2)}$, $D^{(1)}$ and $D^{(0)}$ using (B.58); **b)** Substitute these ansatz in the positive decomposition (B.18)-(B.21) for M = 2 and solve to find the two equations that describe this system for M = 2; **c)** Check that by assuming $q_1 = \psi$ and $q_2 = \psi^*$ you obtain the Nonlinear Schrödinger equation (NLS) discussed in exercise 13.

As already mentioned at the beginning of this appendix, an important comment is that not all hierarchies fit in the framework described above. In addition to the references already cited, see for example, [37, 85, 86] in order to learn more about integrable hierarchies.

Also, there are many subtleties related to the negative part of the hierarchy that are not being addressed here. The negative flows behave in a rather different way than the positive flows, being the main difference related to non-locality. In order to understand more about this see [87–89].

C New models

There are many ways to solve the quantum Yang-Baxter equation (4.5) and find new integrable models [34, 49, 90–95]. Let us shortly explain a method [72, 96] we have been working on to find new regular solutions of the qYBE.

First of all, let us say that in addition to the method presented in section 4.7, there is another way to construct conserved charges: the Boost operator [64, 97–99] formalism. The Boost operator is given by

$$\mathbb{B}\left[\mathbb{Q}_2\right] = \partial_z + \sum_{i=-\infty}^{\infty} i H_{i,i+1}(z) \tag{C.1}$$

and its advantage is that if one starts with an integrable Hamiltonian, it can generate higher conserved charges recursively

$$\mathbb{Q}_{j+1} \sim \left[\mathbb{B}\left[\mathbb{Q}_2\right], \mathbb{Q}_j\right], \quad j > 1.$$
(C.2)

In principle, equation (C.1) seems to work only for infinite chains, however, equation (C.2) is well defined for closed chains as well. This happens because of property (2.28), i.e., because the extra terms given in the boost give zero when we perform the commutator in (C.2). With this in mind the method consists in applying the following steps:

1) Start with an ansatz Hamiltonian with four sites,

$$\mathbb{Q}_2 = \mathbb{H}(z) = \sum_{i=1}^4 H_{i,i+1}(z).$$
 (C.3)

2) Construct the next conserved charge $\mathbb{Q}_3(z)$ using the boost operator (also for four sites)

$$Q_{3}(z) = [\mathbb{B}[Q_{2}(z)], Q_{2}(z)]$$

= $\sum_{i=1}^{N} [H_{i-1,i}(z), H_{i,i+1}(z)] + \frac{d\mathbb{H}(z)}{dz}.$ (C.4)

Notice that $\mathbb{Q}_3(z)$ depends only on the ansatz Hamiltonian we started with.

3) Require that

$$[\mathbb{Q}_2(z), \mathbb{Q}_3(z)] = 0 \tag{C.5}$$

and solve the differential equations for the matrix elements of $H_{i,i+1}$. This will give us several (the exact number depends on the ansatz) potentially integrable Hamiltonians. But to be sure they are really integrable we need to ensure that all the charges commute, and not only these two. The way to do that is to solve the Yang-Baxter equation taking the Hamiltonians obtained from equation (C.5) as boundary conditions.

4) The first step to solve qYBE is to have an ansatz for the R-matrix, i.e., which elements in our R-matrix we expect to be nonzero. In order to decide this, it is useful to notice that the R-matrix can be written as an expansion in the density Hamiltonian

$$R_{1,2}(z_1, z_2) = P_{12}\left(1 + (z_1 - z_2)H_{12}\left(\frac{z_1 + z_2}{2}\right) + O((z_1 - z_2)^2)\right).$$
 (C.6)

Plugging each of the Hamiltonians (solutions of equation (C.5)) in this expansion we learn which ansatz (i.e. which nonzero elements in R) we should start with to deduce the corresponding R-matrix for each of them.

5) The next step is to solve the qYBE. In order to do that we apply a derivative in the qYBE with respect to z_1 and then do $z_2 \rightarrow z_1$. Using

$$R(z,z) = P, \quad H(z_1) = P \frac{\partial R(z_1, z_2)}{\partial z_1} \Big|_{z_2 \to z_1}$$
(C.7)

we obtain a Sutherland equation

$$[R_{13}(z_1, z_3)R_{23}(z_1, z_3), H_{12}(z_1)] = \frac{\partial R_{13}(z_1, z_3)}{\partial z_1}R_{23}(z_1, z_3) - R_{13}(z_1, z_3)\frac{\partial R_{23}(z_1, z_3)}{\partial z_1}.$$
 (C.8)

Now, one simply needs to substitute the ansatz for the R-matrix and the Hamiltonian in this equation and solve the differential equations to find the explicit form of $R(z_1, z_2)$.

6) The last step is to substitute each of these R-matrices in the Yang-Baxter equation to make sure it is satisfied.

One important detail however, is that step 3 generates many dependent solutions. This is because qYBE remains invariant if the following transformations are performed on the R-matrix:

• Normalization:

$$R(z_1, z_2) \mapsto g(z_1, z_2) R(z_1, z_2), \quad H(z_1) \mapsto g(z_1, z_1) H(z_1) + \dot{g}(z_1, z_1) I,$$
(C.9)

• Reparametrization;

$$R(z_1, z_2) \mapsto R(g(z_1), g(z_2)), \quad H(z_1) \mapsto \dot{g}H(g(z_1)),$$
 (C.10)

• Discrete transformations;

$$R(z_1, z_2) \mapsto PR(z_1, z_2)P, \tag{C.11}$$

$$R(z_1, z_2) \mapsto R^T(z_1, z_2), \tag{C.12}$$

$$R(z_1, z_2) \mapsto PR^T(z_1, z_2)P, \tag{C.13}$$

• Local basis transformations

$$R(z_1, z_2) \mapsto [V(z_1) \otimes V(z_1)] R(z_1, z_2) [V(z_1) \otimes V(z_1)]^{-1}$$
(C.14)

which implies

$$H(z_1) \mapsto (V \otimes V) H(z_1) (V \otimes V)^{-1} - \left[\dot{V} V^{-1} \otimes I - I \otimes \dot{V} V^{-1} \right]$$
(C.15)

• Twists:

$$R_{12}(z_1, z_2) \mapsto U_2(z_2) R_{12}(z_1, z_2) U_1(z_1)^{-1}$$
 if $[U(z_1) \otimes U(z_2), R_{12}(z_1, z_2)] = 0$ (C.16)

which implies

$$H_{12} \mapsto U_1 H_{12} U_1^{-1} + \dot{U}_1 U_1^{-1}$$
 if $[U_1 U_2, H_{12}] = \dot{U}_1 U_2 - U_1 \dot{U}_2.$ (C.17)

So, when we obtain many potentially integrable Hamiltonians in step 3, we compare them to see if any are related through these transformations. We keep only the independent ones.

Exercise 29: Let us apply the method for a simple example. Consider the ansatz Hamiltonian

$$H_{1,2}(z) = \begin{pmatrix} 0 & 0 & 0 & 0 \\ 0 & h_1(z) & h_3(z) & 0 \\ 0 & h_4(z) & h_2(z) & 0 \\ 0 & 0 & 0 & 0 \end{pmatrix}$$
(C.18)

- a) Construct \mathbb{H} for 4 sites;
- **b)** Construct \mathbb{Q}_3 using (C.4);
- c) Solve $[\mathbb{Q}_2, \mathbb{Q}_3] = 0$ to find $h_i(z)$;
- d) Construct the R-matrix using Sutherland equation (C.8);
- e) Check that this R-matrix really satisfies qYBE;

This method was successfully applied to construct models that are interesting both in condensed matter and in high energy physics. For example, the method allowed for a classification of all integrable deformations of AdS_3 and AdS_2 R-matrices [72, 100, 101]. It also provided a systematic way to construct integrable Lindblad superoperators [75]. Moreover, it allowed to find many other new models still without a physical interpretation [102].

References

- J. Hubbard, "Electron Correlations in Narrow Energy Bands. IV. The Atomic Representation," *Proceedings of the Royal Society of London Series A* 285 no. 1403, (May, 1965) 542–560.
- [2] B. S. Shastry, "Exact integrability of the one-dimensional hubbard model," *Phys. Rev. Lett.* 56 (Jun, 1986) 2453–2455.
- [3] V. Turaev, "The Yang-Baxter equation and invariants of links," *Invent. Math.* 92 (1988) 527–553.
- [4] M. Jimbo, "Introduction to the Yang-Baxter Equation," Int. J. Mod. Phys. A 4 (1989) 3759–3777.
- [5] F. Wu, "The yang-baxter equation in knot theory," *International Journal of Modern Physics B* 07 no. 20n21, (1993) 3737–3750, https://doi.org/10.1142/S0217979293003486.
- [6] M. Jimbo and T. Miwa, Algebraic Analysis of Solvable Lattice Models, vol. 85. American Mathematical Soc., 1994.
- [7] V. Chari and A. Pressley, A guide to quantum groups. Cambridge University Press, 1994.
- [8] F. H. Essler, H. Frahm, F. Göhmann, A. Klümper, and V. E. Korepin, *The one-dimensional Hubbard model*. Cambridge University Press, 2005.
- [9] S. Abramsky, "Temperley-lieb algebra: From knot theory to logic and computation via quantum mechanics," arXiv:0910.2737 [quant-ph].
- [10] N. Crampe, E. Ragoucy, and D. Simon, "Eigenvectors of open XXZ and ASEP models for a class of non-diagonal boundary conditions," *J. Stat. Mech.* **1011** (2010) P11038, arXiv:1009.4119 [cond-mat.stat-mech].
- [11] N. Beisert, C. Ahn, L. F. Alday, Z. Bajnok, J. M. Drummond, et al., "Review of AdS/CFT Integrability: An Overview," Lett. Math. Phys. 99 (2012) 3-32, arXiv:1012.3982 [hep-th].
- [12] B. Hoare, T. J. Hollowood, and J. L. Miramontes, "q-Deformation of the AdS₅xS⁵ Superstring S-matrix and its Relativistic Limit," JHEP 03 (2012) 015, arXiv:1112.4485 [hep-th].

- [13] B. Hoare, A. Pittelli, and A. Torrielli, "S-matrix algebra of the AdS₂×S² superstring," *Phys. Rev.D* 93 no. 6, (2016) 066006, arXiv:1509.07587 [hep-th].
- [14] R. Borsato, O. Ohlsson Sax, A. Sfondrini, B. Stefanski, and A. Torrielli, "The all-loop integrable spin-chain for strings on $AdS_3 \times S^3 \times T^4$: the massive sector," *JHEP* **08** (2013) 043, arXiv:1303.5995 [hep-th].
- [15] M. Batchelor and A. Foerster, "Yang-Baxter integrable models in experiments: from condensed matter to ultracold atoms," J. Phys. A49 no. 17, (2016) 173001, arXiv:1510.05810 [cond-mat.stat-mech].
- [16] S. Demulder, S. Driezen, A. Sevrin, and D. C. Thompson, "Classical and Quantum Aspects of Yang-Baxter Wess-Zumino Models," *JHEP* 03 (2018) 041, arXiv:1711.00084 [hep-th].
- [17] K. W. Wilsmann, L. H. Ymai, A. P. Tonel, J. Links, and A. Foerster, "Control of tunneling in an atomtronic switching device," *Communications Physics* 1 (2018) 91.
- [18] F. Delduc, S. Lacroix, M. Magro, and B. Vicedo, "Integrable Coupled σ Models," *Phys. Rev. Lett.* **122** no. 4, (2019) 041601, arXiv:1811.12316 [hep-th].
- [19] P. Padmanabhan, F. Sugino, and D. Trancanelli, "Quantum entanglement, supersymmetry, and the generalized Yang-Baxter equation," arXiv:1911.02577 [quant-ph].
- [20] F. C. Alcaraz and R. A. Pimenta, "Free fermionic and parafermionic quantum spin chains with multispin interactions," *Phys. Rev. B* 102 no. 12, (2020) 121101, arXiv:2005.14622 [cond-mat.stat-mech].
- [21] L. Sá, P. Ribeiro, and T. Prosen, "Integrable nonunitary open quantum circuits," *Phys. Rev. B* 103 no. 11, (2021) 115132, arXiv:2011.06565 [cond-mat.stat-mech].
- [22] J. S. Van Dyke, E. Barnes, S. E. Economou, and R. I. Nepomechie, "Preparing exact eigenstates of the open XXZ chain on a quantum computer," arXiv:2109.05607 [quant-ph].
- [23] B. Hoare, "Integrable deformations of sigma models,"
 J. Phys. A 55 no. 9, (2022) 093001, arXiv:2109.14284 [hep-th].
- [24] S. Lacroix, "Four-dimensional Chern-Simons theory and integrable field theories," J. Phys. A 55 no. 8, (2022) 083001, arXiv:2109.14278 [hep-th].
- [25] L. Faddeev and L. Takhtajan, Hamiltonian Methods in the Theory of Solitons. Springer Series in Soviet Mathematics. Springer, 1987.
- [26] O. Babelon, D. Bernard, and M. Talon, Introduction to Classical Integrable Systems. Cambridge University Press, 2003.

- [27] G. Arutyunov, *Elements of Classical and Quantum Integrable Systems*. Springer International Publishing, 2019.
- [28] K. Costello, "Supersymmetric gauge theory and the Yangian," arXiv:1303.2632 [hep-th].
- [29] E. Witten, "Integrable Lattice Models From Gauge Theory," Adv. Theor. Math. Phys. 21 (2017) 1819–1843, arXiv:1611.00592 [hep-th].
- [30] K. Costello, E. Witten, and M. Yamazaki, "Gauge Theory and Integrability, I," arXiv:1709.09993 [hep-th].
- [31] K. Costello, E. Witten, and M. Yamazaki, "Gauge Theory and Integrability, II," arXiv:1802.01579 [hep-th].
- [32] A. B. Zamolodchikov and A. B. Zamolodchikov, "Factorized s -matrices in two dimensions as the exact solutions of certain relativistic quantum field theory models," *Annals of Physics* **120** no. 2, (1979) 253 – 291.
- [33] A. A. Belavin and V. G. Drinfel'd, "Solutions of the classical yang baxter equation for simple lie algebras," *Functional Analysis and Its Applications* 16 (1982) 159–180.
- [34] M. Jimbo, "Quantum R matrix for the generalized Toda system," Commun. Math. Phys. 102 (1986) 537–547.
- [35] L. A. Dickey, Soliton Equations and Hamiltonian Systems, 2nd edition. Advanced Series in Mathematical Physics: Volume 26. World Scientific, 2003.
- [36] A. Torrielli, "Lectures on Classical Integrability,"
 J. Phys. A 49 no. 32, (2016) 323001, arXiv:1606.02946 [hep-th].
- [37] S. Lacroix, Integrable models with twist function and affine Gaudin models. PhD thesis, Lyon, Ecole Normale Superieure, 2018. arXiv:1809.06811 [hep-th].
- [38] D. Gaiotto, G. W. Moore, and A. Neitzke, "Wall-crossing, Hitchin Systems, and the WKB Approximation," arXiv:0907.3987 [hep-th].
- [39] H. Bethe, "Zur Theorie der Metalle," Zeitschrift für Physik 71 (1931) 205.
- [40] C. N. Yang and C. P. Yang., "Thermodynamics of a One-Dimensional System of Bosons with Repulsive Delta-Function Interaction," *Journal of Mathematical Physics* 10 (1969) 1115.
- [41] R. J. Baxter, *Exactly solved models in statistical mechanics*. 1982.
- [42] V. Korepin, N. Bogoliubov, and A. Izergin, Quantum Inverse Scattering Method and Correlation Functions. Cambridge University Press, 1993.
- [43] L. Faddeev, "How algebraic Bethe ansatz works for integrable model," arXiv:hep-th/9605187 [hep-th].

- [44] E. K. Sklyanin, L. A. Takhtadzhyan, and L. D. Faddeev, "Quantum inverse problem method," *Theoretical and Mathematical Physics* 40 (1979) 688–706.
- [45] A. G. Izergin and V. E. Korepin, "THE QUANTUM INVERSE SCATTERING METHOD APPROACH TO CORRELATION FUNCTIONS," *Commun. Math. Phys.* 94 (1984) 67–92.
- [46] V. G. Drinfeld, "Quantum groups," Zapiski Nauchnykh Seminarov POMI 155 (1986) 18–49.
- [47] A. Kuniba, "Exact solutions of solid on solid models for twisted affine Lie algebras $A_{2n}^{(2)}$ and $A_{2n-1}^{(2)}$," Nucl. Phys. **B355** (1991) 801–821.
- [48] V. V. Bazhanov, "Trigonometric solution of triangle equations and classical Lie algebras," Phys. Lett. B159 (1985) 321–324.
- [49] V. V. Bazhanov, "Integrable quantum systems and classical Lie algebras," Commun. Math. Phys. 113 (1987) 471–503.
- [50] E. K. Sklyanin, "Boundary conditions for integrable quantum systems," J. Phys. A21 (1988) 2375.
- [51] F. Levkovich-Maslyuk, "The Bethe ansatz," J. Phys. A 49 no. 32, (2016) 323004, arXiv:1606.02950 [hep-th].
- [52] N. A. Slavnov, "Introduction to the nested algebraic bethe ansatz," SciPost Phys. Lect. Notes 19 (2020) 1, arXiv:1911.12811 [math-ph].
- [53] N. Yu. Reshetikhin, "The spectrum of the transfer matrices connected with Kac-Moody algebras," *Lett. Math. Phys.* 14 (1987) 235.
 https://link.springer.com/content/pdf/10.1007/BF00416853.
- [54] R. I. Nepomechie and A. L. Retore, "The spectrum of quantum-group-invariant transfer matrices," Nucl. Phys. B938 (2019) 266-297, arXiv:1810.09048 [hep-th].
- [55] Z. Bajnok, "Review of AdS/CFT Integrability, Chapter III.6: Thermodynamic Bethe Ansatz," Lett. Math. Phys. 99 (2012) 299-320, arXiv:1012.3995 [hep-th].
- [56] S. J. van Tongeren, "Introduction to the thermodynamic Bethe ansatz," J. Phys. A 49 no. 32, (2016) 323005, arXiv:1606.02951 [hep-th].
- [57] N. Gromov, V. Kazakov, S. Leurent, and D. Volin, "Quantum Spectral Curve for Planar N = 4 Super-Yang-Mills Theory," *Phys. Rev. Lett.* **112** no. 1, (2014) 011602, arXiv:1305.1939 [hep-th].
- [58] N. Gromov, "Introduction to the Spectrum of N = 4 SYM and the Quantum Spectral Curve," arXiv:1708.03648 [hep-th].
- [59] F. Levkovich-Maslyuk, "A review of the AdS/CFT Quantum Spectral Curve," J. Phys. A 53 no. 28, (2020) 283004, arXiv:1911.13065 [hep-th].

- [60] G. Arutyunov and S. Frolov, "Foundations of the $AdS_5 \times S^5$ Superstring. Part I," J. Phys. A 42 (2009) 254003, arXiv:0901.4937 [hep-th].
- [61] E. K. Sklyanin, "Quantum inverse scattering method. Selected topics," arXiv:hep-th/9211111.
- [62] E. K. Sklyanin, "Separation of variables new trends," Prog. Theor. Phys. Suppl. 118 (1995) 35-60, arXiv:solv-int/9504001.
- [63] Y. Kazama, S. Komatsu, and T. Nishimura, "A new integral representation for the scalar products of Bethe states for the XXX spin chain," *JHEP* 09 (2013) 013, arXiv:1304.5011 [hep-th].
- [64] F. Loebbert, "Lectures on Yangian Symmetry," J. Phys. A49 no. 32, (2016) 323002, arXiv:1606.02947 [hep-th].
- [65] V. Pasquier and H. Saleur, "Common structures between finite systems and conformal field theories through quantum groups," *Nucl. Phys.* B330 (1990) 523–556.
- [66] P. P. Kulish and E. K. Sklyanin, "The general $U_q(sl(2))$ invariant XXZ integrable quantum spin chain," Journal of Physics A Mathematical General 24 no. 8, (Apr., 1991) L435–L439.
- [67] M. de Leeuw, A. C. Ipsen, C. Kristjansen, and M. Wilhelm, "Introduction to integrability and one-point functions in $\mathcal{N} = 4$ supersymmetric Yang-Mills theory and its defect cousin," arXiv:1708.02525 [hep-th].
- [68] M. de Leeuw, "One-point functions in AdS/dCFT,"
 J. Phys. A 53 no. 28, (2020) 283001, arXiv:1908.03444 [hep-th].
- [69] G. Linardopoulos, "Solving holographic defects," PoS CORFU2019 (2020) 141, arXiv:2005.02117 [hep-th].
- [70] L. Mezincescu and R. I. Nepomechie, "Integrable open spin chains with nonsymmetric R matrices," J. Phys. A24 (1991) L17–L24.
- [71] M. De Leeuw, A. Pribytok, and P. Ryan, "Classifying two-dimensional integrable spin chains," J. Phys. A 52 no. 50, (2019) 505201, arXiv:1904.12005 [math-ph].
- [72] M. de Leeuw, C. Paletta, A. Pribytok, A. L. Retore, and P. Ryan, "Classifying nearest-neighbour interactions and deformations of AdS," *Phys. Rev. Lett.* **125** no. 3, (2020) 031604, arXiv:2003.04332 [hep-th].
- [73] M. V. Medvedyeva, F. H. Essler, and T. Prosen, "Exact bethe ansatz spectrum of a tight-binding chain with dephasing noise," *Physical Review Letters* **117** no. 13, (Sep. 2016).
- [74] A. A. Ziolkowska and F. H. Essler, "Yang-Baxter integrable Lindblad equations," SciPost Phys. 8 (2020) 44.

- [75] M. de Leeuw, C. Paletta, and B. Pozsgay, "Constructing Integrable Lindblad Superoperators," *Phys. Rev. Lett.* **126** no. 24, (2021) 240403, arXiv:2101.08279 [cond-mat.stat-mech].
- [76] P. Bowcock, E. Corrigan, and C. Zambon, "Affine Toda field theories with defects," JHEP 01 (2004) 056, arXiv:hep-th/0401020.
- [77] A. Doikou and A. Smoktunowicz, "Set theoretic Yang-Baxter & reflection equations and quantum group symmetries," arXiv:2003.08317 [math-ph].
- [78] R. I. Nepomechie, "A Spin chain primer," Int. J. Mod. Phys. B 13 (1999) 2973-2986, arXiv:hep-th/9810032.
- [79] A. Doikou, S. Evangelisti, G. Feverati, and N. Karaiskos, "Introduction to Quantum Integrability," Int. J. Mod. Phys. A 25 (2010) 3307-3351, arXiv:0912.3350 [math-ph].
- [80] F. Franchini, An introduction to integrable techniques for one-dimensional quantum systems, vol. 940. Springer, 2017. arXiv:1609.02100 [cond-mat.stat-mech].
- [81] V. E. Korepin, N. M. Bogoliubov, and A. G. Izergin, *Quantum Inverse Scattering Method and Correlation Functions*. Cambridge Monographs on Mathematical Physics. Cambridge University Press, 1993.
- [82] L. Faddeev and V. Korepin, "Quantum theory of solitons," *Physics Reports* 42 no. 1, (1978) 1–87.
- [83] P. Dorey, "Exact S matrices," in Eotvos Summer School in Physics: Conformal Field Theories and Integrable Models. 8, 1996. arXiv:hep-th/9810026.
- [84] J. F. Gomes, G. S. França, G. R. de Melo, and A. H. Zimerman, "Negative even grade mkdv hierarchy and its soliton solutions," *Journal of Physics A: Mathematical and Theoretical* 42 no. 44, (Oct, 2009) 445204.
- [85] D. Fioravanti and M. Stanishkov, "On the null vectors in the spectra of the 2-D integrable hierarchies," Phys. Lett. B 430 (1998) 109–119, arXiv:hep-th/9806090.
- [86] J. F. Gomes, L. H. Ymai, and A. H. Zimerman, "The Super MKDV and Sinh-Gordon hierarchy: Solitons and Backlund defects," J. Phys. A 39 (2006) 7471–7483, arXiv:hep-th/0601014.
- [87] D. Fioravanti and M. Stanishkov, "Nonlocal Virasoro symmetries in the mKdV hierarchy," Phys. Lett. B 447 (1999) 277-283, arXiv:hep-th/9810046.
- [88] D. Fioravanti and M. Stanishkov, "Hidden local, quasilocal and nonlocal symmetries in integrable systems," Nucl. Phys. B 577 (2000) 500-528, arXiv:hep-th/0001151.

- [89] D. Fioravanti and M. Stanishkov, "Hidden Virasoro symmetry of (soliton solutions of) the Sine-Gordon theory," Nucl. Phys. B 591 (2000) 685-700, arXiv:hep-th/0005158.
- [90] P. P. Kulish, N. Yu. Reshetikhin, and E. K. Sklyanin, "Yang-Baxter Equation and Representation Theory. 1.," *Lett. Math. Phys.* 5 (1981) 393–403.
- [91] P. P. Kulish and E. K. Sklyanin, "Solutions of the Yang-Baxter equation," Journal of Soviet Mathematics 19 no. 5, (Jul, 1982) 1596-1620. https://link.springer.com/article/10.1007/BF01091463.
- [92] N. Reshetikhin, "A Method Of Functional Equations In The Theory Of Exactly Solvable Quantum Systems," Lett. Math. Phys. 7 (1983) 205–213.
- [93] V. Jones, "Baxterization," International Journal of Modern Physics B 4 no. 05, (1990) 701-713. https://www.worldscientific.com/doi/10.1142/S021797929000036X.
- [94] M. Idzumi, T. Tokihiro, and M. Arai, "Solvable nineteen vertex models and quantum spin chains of spin one," J. Phys. I(France) 4 (1994) 1151–1159.
- [95] R. S. Vieira, "Solving and classifying the solutions of the Yang-Baxter equation through a differential approach. Two-state systems," JHEP 10 (2018) 110, arXiv:1712.02341 [nlin.SI].
- [96] M. de Leeuw, A. Pribytok, and P. Ryan, "Classifying integrable spin-1/2 chains with nearest neighbour interactions," J. Phys. A52 no. 50, (2019) 505201, arXiv:1904.12005 [math-ph].
- [97] M. Tetelman, "Lorentz group for two-dimensional integrable lattice systems.," Sov. Phys. JETP 55(2) (1982) 306–310.
- [98] J. Links, H.-Q. Zhou, R. H. McKenzie, and M. D. Gould, "Ladder operator for the one-dimensional hubbard model," *Phys. Rev. Lett.* 86 (May, 2001) 5096–5099.
- [99] M. P. Grabowski and P. Mathieu, "Integrability test for spin chains," J. Phys. A 28 (1995) 4777-4798, arXiv:hep-th/9412039.
- [100] M. de Leeuw, C. Paletta, A. Pribytok, A. L. Retore, and P. Ryan, "Yang-Baxter and the Boost: splitting the difference," *SciPost Phys.* **11** (2021) 069, arXiv:2010.11231 [math-ph].
- [101] M. de Leeuw, A. Pribytok, A. L. Retore, and P. Ryan, "Integrable deformations of AdS/CFT," arXiv:2109.00017 [hep-th].
- [102] M. De Leeuw, A. Pribytok, A. L. Retore, and P. Ryan, "New integrable 1D models of superconductivity," J. Phys. A 53 no. 38, (2020) 385201, arXiv:1911.01439 [math-ph].