arXiv:2109.13719v1 [astro-ph.HE] 28 Sep 2021

Search for Relativistic Magnetic Monopoles with Eight Years of IceCube Data

R. Abbasi,¹⁷ M. Ackermann,⁵⁹ J. Adams,¹⁸ J. A. Aguilar,¹² M. Ahlers,²² M. Ahrens,⁵⁰ C. Alispach,²⁸ A. A. Alves Jr.,³¹ N. M. Amin,⁴² R. An,¹⁴ K. Andeen,⁴⁰ T. Anderson,⁵⁶ G. Anton,²⁶ C. Argüelles,¹⁴ Y. Ashida,³⁸ S. Axani,¹⁵ X. Bai,⁴⁶ A. Balagopal V.,³⁸ A. Barbano,²⁸ S. W. Barwick,³⁰ B. Bastian,⁵⁹ V. Basu,³⁸ S. Baur,¹² R. Bay,⁸ J. J. Beatty,^{20,21} K.-H. Becker,⁵⁸ J. Becker Tjus,¹¹ C. Bellenghi,²⁷ S. BenZvi,⁴⁸ D. Berley,¹⁹ E. Bernardini,^{59,*} D. Z. Besson,^{34,†} G. Binder,^{8,9} D. Bindig,⁵⁸ E. Blaufuss,¹⁹ S. Blot,⁵⁹ M. Boddenberg,¹ F. Bontempo,³¹ J. Borowka,¹ S. Böser,³⁹ O. Botner,⁵⁷ J. Böttcher,¹ E. Bourbeau,²² F. Bradascio,⁵⁹ J. Braun,³⁸ S. Bron,²⁸ J. Brostean-Kaiser,⁵⁹ S. Browne,³² A. Burgman,⁵⁷ R. T. Burley,² R. S. Busse,⁴¹ M. A. Campana,⁴⁵ E. G. Carnie-Bronca,² C. Chen,⁶ Z. Chen,⁵¹ D. Chirkin,³⁸ K. Choi,⁵² B. A. Clark,²⁴ K. Clark,³³ L. Classen,⁴¹ A. Coleman,⁴² G. H. Collin,¹⁵ J. M. Conrad,¹⁵ P. Coppin,¹³ P. Correa,¹³ D. F. Cowen,^{55,56} R. Cross,⁴⁸ C. Dappen,¹ P. Dave,⁶ C. De Clercq,¹³ J. J. DeLaunay,⁵⁴ H. Dembinski,⁴² K. Deoskar,⁵⁰ A. Desai,³⁸ P. Desiati,³⁸ K. D. de Vries,¹³ G. de Wasseige,¹³ M. de With,¹⁰ T. DeYoung,²⁴ S. Dharani,¹ A. Diaz,¹⁵ J. C. Díaz-Vélez,³⁸ M. Dittmer,⁴¹ H. Dujmovic,³¹ M. Dunkman,⁵⁶ M. A. DuVernois,³⁸ E. Dvorak,⁴⁶ T. Ehrhardt,³⁹ P. Eller,²⁷ R. Engel,^{31,32} H. Erpenbeck,¹ J. Evans,¹⁹ P. A. Evenson,⁴² K. L. Fan,¹⁹ A. R. Fazely,⁷ N. Feigl,¹⁰ S. Fiedlschuster,²⁶ A. T. Fienberg,⁵⁶ K. Filimonov,⁸ C. Finley,⁵⁰ L. Fischer,⁵⁹ D. Fox,⁵⁵ A. Franckowiak,^{11,59} E. Friedman,¹⁹ A. Fritz,³⁹ P. Fürst,¹ T. K. Gaisser,⁴² J. Gallagher,³⁷ E. Ganster,¹ A. Garcia,¹⁴ S. Garrappa,⁵⁹ L. Gerhardt,⁹ A. Ghadimi,⁵⁴ C. Glaser,⁵⁷ T. Glauch,²⁷ T. Glüsenkamp,²⁶ J. G. Gonzalez,⁴² S. Goswami,⁵⁴ D. Grant,²⁴ T. Grégoire,⁵⁶ S. Griswold,⁴⁸ M. Gündüz,¹¹ C. Günther,¹ C. Haack,²⁷ A. Hallgren,⁵⁷ R. Halliday,²⁴ L. Halve,¹ F. Halzen,³⁸ M. Ha Minh,²⁷ K. Hanson,³⁸ J. Hardin,³⁸ A. A. Harnisch,²⁴ A. Haungs,³¹ S. Hauser,¹ D. Hebecker,¹⁰ K. Helbing,⁵⁸ F. Henningsen,²⁷ E. C. Hettinger,²⁴ S. Hickford,⁵⁸ J. Hignight,²⁵ C. Hill,¹⁶ G. C. Hill,² K. D. Hoffman,¹⁹ R. Hoffmann,⁵⁸ T. Hoinka,²³ B. Hokanson-Fasig,³⁸ K. Hoshina,^{38,‡} F. Huang,⁵⁶ M. Huber,²⁷ T. Huber,³¹ K. Hultqvist,⁵⁰ M. Hünnefeld,²³ R. Hussain,³⁸ S. In,⁵² N. Iovine,¹² A. Ishihara,¹⁶ M. Jansson,⁵⁰ G. S. Japaridze,⁵ M. Jeong,⁵² B. J. P. Jones,⁴ D. Kang,³¹ W. Kang,⁵² X. Kang,⁴⁵ A. Kappes,⁴¹ D. Kappesser,³⁹ T. Karg,⁵⁹ M. Karl,²⁷ A. Karle,³⁸ U. Katz,²⁶ M. Kauer,³⁸ M. Kellermann,¹ J. L. Kelley,³⁸ A. Kheirandish,⁵⁶ K. Kin,¹⁶ T. Kintscher,⁵⁹ J. Kiryluk,⁵¹ S. R. Klein,^{8,9} R. Koirala,⁴² H. Kolanoski,¹⁰ T. Kontrimas,²⁷ L. Köpke,³⁹ C. Kopper,²⁴ S. Kopper,⁵⁴ D. J. Koskinen,²² P. Koundal,³¹ M. Kovacevich,⁴⁵ M. Kowalski,^{10,59} T. Kozynets,²² E. Kun,¹¹ N. Kurahashi,⁴⁵ N. Lad,⁵⁹ C. Lagunas Gualda,⁵⁹ J. L. Lanfranchi,⁵⁶ M. J. Larson,¹⁹ F. Lauber,⁵⁸ J. P. Lazar,^{14,38} J. W. Lee,⁵² K. Leonard,³⁸ A. Leszczyńska,³² Y. Li,⁵⁶ M. Lincetto,¹¹ Q. R. Liu,³⁸ M. Liubarska,²⁵ E. Lohfink,³⁹ C. J. Lozano Mariscal,⁴¹ L. Lu,³⁸ F. Lucarelli,²⁸ A. Ludwig,^{24,35} W. Luszczak,³⁸ Y. Lyu,^{8,9} W. Y. Ma,⁵⁹ J. Madsen,³⁸ K. B. M. Mahn,²⁴ Y. Makino,³⁸ S. Mancina,³⁸ I. C. Mariş,¹² R. Maruyama,⁴³ K. Mase,¹⁶ T. McElroy,²⁵ F. McNally,³⁶ J. V. Mead,²² K. Meagher,³⁸ S. Mechbal,⁵⁹ A. Medina,²¹ M. Meier,¹⁶ S. Meighen-Berger,²⁷ J. Micallef,²⁴ D. Mockler,¹² T. Montaruli,²⁸ R. W. Moore,²⁵ R. Morse,³⁸ M. Moulai,¹⁵ R. Naab,⁵⁹ R. Nagai,¹⁶ U. Naumann,⁵⁸ J. Necker,⁵⁹ L. V. Nguy[^]en,²⁴ H. Niederhausen,²⁷ M. U. Nisa,²⁴ S. C. Nowicki,²⁴ A. Obertacke Pollmann,⁵⁸ M. Oehler,³¹ B. Oeyen,²⁹ A. Olivas,¹⁹ E. O'Sullivan,⁵⁷ H. Pandya,⁴² D. V. Pankova,⁵⁶ N. Park,³³ G. K. Parker,⁴ E. N. Paudel,⁴² L. Paul,⁴⁰ C. Pérez de los Heros,⁵⁷ L. Peters,¹ J. Peterson,³⁸ S. Philippen,¹ D. Pieloth,²³ S. Pieper,⁵⁸ M. Pittermann,³² A. Pizzuto,³⁸ M. Plum,⁴⁰ Y. Popovych,³⁹ A. Porcelli,²⁹ M. Prado Rodriguez,³⁸ P. B. Price,⁸ B. Pries,²⁴ G. T. Przybylski,⁹ C. Raab,¹² A. Raissi,¹⁸ M. Rameez,²² K. Rawlins,³ I. C. Rea,²⁷ A. Rehman,⁴² P. Reichherzer,¹¹ R. Reimann,¹ G. Renzi,¹² E. Resconi,²⁷ S. Reusch,⁵⁹ W. Rhode,²³ M. Richman,⁴⁵ B. Riedel,³⁸ E. J. Roberts,² S. Robertson,^{8,9} G. Roellinghoff,⁵² M. Rongen,³⁹ C. Rott,^{49,52} T. Ruhe,²³ D. Ryckbosch,²⁹ D. Rysewyk Cantu,²⁴ I. Safa,^{14, 38} J. Saffer,³² S. E. Sanchez Herrera,²⁴ A. Sandrock,²³ J. Sandroos,³⁹ M. Santander,⁵⁴ S. Sarkar,⁴⁴ S. Sarkar,²⁵ K. Satalecka,⁵⁹ M. Scharf,¹ M. Schaufel,¹ H. Schieler,³¹ S. Schindler,²⁶ P. Schlunder,²³ T. Schmidt,¹⁹ A. Schneider,³⁸ J. Schneider,²⁶ F. G. Schröder,^{31,42} L. Schumacher,²⁷ G. Schwefer,¹ S. Sclafani,⁴⁵ D. Seckel,⁴² S. Seunarine,⁴⁷ A. Sharma,⁵⁷ S. Shefali,³² M. Silva,³⁸ B. Skrzypek,¹⁴ B. Smithers,⁴ R. Snihur,³⁸ J. Soedingrekso,²³ D. Soldin,⁴² C. Spannfellner,²⁷ G. M. Spiczak,⁴⁷ C. Spiering,^{59,†} J. Stachurska,⁵⁹ M. Stamatikos,²¹ T. Stanev,⁴² R. Stein,⁵⁹ J. Stettner,¹ A. Steuer,³⁹ T. Stezelberger,⁹ T. Stürwald,⁵⁸ T. Stuttard,²² G. W. Sullivan,¹⁹ I. Taboada,⁶ F. Tenholt,¹¹ S. Ter-Antonyan,⁷ S. Tilav,⁴² F. Tischbein,¹ K. Tollefson,²⁴ L. Tomankova,¹¹ C. Tönnis,⁵³ S. Toscano,¹² D. Tosi,³⁸ A. Trettin,⁵⁹ M. Tselengidou,²⁶ C. F. Tung,⁶ A. Turcati,²⁷ R. Turcotte,³¹ C. F. Turley,⁵⁶ J. P. Twagirayezu,²⁴ B. Ty,³⁸ M. A. Unland Elorrieta,⁴¹ N. Valtonen-Mattila,⁵⁷ J. Vandenbroucke,³⁸ N. van Eijndhoven,¹³ D. Vannerom,¹⁵ J. van Santen,⁵⁹ S. Verpoest,²⁹ C. Walck,⁵⁰ T. B. Watson,⁴ C. Weaver,²⁴ P. Weigel,¹⁵ A. Weindl,³¹ M. J. Weiss,⁵⁶ J. Weldert,³⁹ C. Wendt,³⁸ J. Werthebach,²³ M. Weyrauch,³² N. Whitehorn,^{24,35} C. H. Wiebusch,¹ D. R. Williams,⁵⁴ M. Wolf,²⁷ K. Woschnagg,⁸ G. Wrede,²⁶ J. Wulff,¹¹ X. W. Xu,⁷ J. P. Yanez,²⁵ S. Yoshida,¹⁶ S. Yu,²⁴ T. Yuan,³⁸ and Z. Zhang⁵¹

(IceCube Collaboration)

¹III. Physikalisches Institut, RWTH Aachen University, D-52056 Aachen, Germany

²Department of Physics, University of Adelaide, Adelaide, 5005, Australia

³Dept. of Physics and Astronomy, University of Alaska Anchorage,

3211 Providence Dr., Anchorage, AK 99508, USA

⁴Dept. of Physics, University of Texas at Arlington, 502 Yates St.,

Science Hall Rm 108, Box 19059, Arlington, TX 76019, USA

⁵CTSPS, Clark-Atlanta University, Atlanta, GA 30314, USA

⁶School of Physics and Center for Relativistic Astrophysics,

Georgia Institute of Technology, Atlanta, GA 30332, USA

⁷Dept. of Physics, Southern University, Baton Rouge, LA 70813, USA

⁸Dept. of Physics, University of California, Berkeley, CA 94720, USA

⁹Lawrence Berkeley National Laboratory, Berkeley, CA 94720, USA

¹⁰Institut für Physik, Humboldt-Universität zu Berlin, D-12489 Berlin, Germany

¹¹Fakultät für Physik & Astronomie, Ruhr-Universität Bochum, D-44780 Bochum, Germany

¹²Université Libre de Bruxelles. Science Faculty CP230. B-1050 Brussels. Belaium

¹³ Vrije Universiteit Brussel (VUB), Dienst ELEM, B-1050 Brussels, Belgium

¹⁴Department of Physics and Laboratory for Particle Physics and Cosmology,

Harvard University, Cambridge, MA 02138, USA

¹⁵Dept. of Physics, Massachusetts Institute of Technology, Cambridge, MA 02139, USA

¹⁶Dept. of Physics and Institute for Global Prominent Research, Chiba University, Chiba 263-8522, Japan

¹⁷Department of Physics, Loyola University Chicago, Chicago, IL 60660, USA

¹⁸Dept. of Physics and Astronomy, University of Canterbury, Private Bag 4800, Christchurch, New Zealand

¹⁹Dept. of Physics, University of Maryland, College Park, MD 20742, USA

²⁰Dept. of Astronomy, Ohio State University, Columbus, OH 43210, USA

²¹Dept. of Physics and Center for Cosmology and Astro-Particle Physics,

Ohio State University, Columbus, OH 43210, USA

²²Niels Bohr Institute, University of Copenhagen, DK-2100 Copenhagen, Denmark

²³Dept. of Physics, TU Dortmund University, D-44221 Dortmund, Germany

²⁴Dept. of Physics and Astronomy, Michigan State University, East Lansing, MI 48824, USA

²⁵Dept. of Physics, University of Alberta, Edmonton, Alberta, Canada T6G 2E1

²⁶Erlangen Centre for Astroparticle Physics, Friedrich-Alexander-Universität Erlangen-Nürnberg, D-91058 Erlangen, Germany

²⁷ Physik-department, Technische Universität München, D-85748 Garching, Germany

²⁸Département de physique nucléaire et corpusculaire,

Université de Genève, CH-1211 Genève, Switzerland

²⁹Dept. of Physics and Astronomy, University of Gent, B-9000 Gent, Belgium

³⁰Dept. of Physics and Astronomy, University of California, Irvine, CA 92697, USA

³¹Karlsruhe Institute of Technology, Institute for Astroparticle Physics, D-76021 Karlsruhe, Germany

³²Karlsruhe Institute of Technology, Institute of Experimental Particle Physics, D-76021 Karlsruhe, Germany

³³Dept. of Physics, Engineering Physics, and Astronomy,

Queen's University, Kingston, ON K7L 3N6, Canada

³⁴Dept. of Physics and Astronomy, University of Kansas, Lawrence, KS 66045, USA

Department of Physics and Astronomy, UCLA, Los Angeles, CA 90095, USA

³⁶Department of Physics, Mercer University, Macon, GA 31207-0001, USA

³⁷Dept. of Astronomy, University of Wisconsin–Madison, Madison, WI 53706, USA

³⁸Dept. of Physics and Wisconsin IceCube Particle Astrophysics Center,

University of Wisconsin-Madison, Madison, WI 53706, USA

³⁹Institute of Physics, University of Mainz, Staudinger Weg 7, D-55099 Mainz, Germany

⁴⁰Department of Physics, Marquette University, Milwaukee, WI, 53201, USA

⁴¹Institut für Kernphysik, Westfälische Wilhelms-Universität Münster, D-48149 Münster, Germany

⁴²Bartol Research Institute and Dept. of Physics and Astronomy,

University of Delaware, Newark, DE 19716, USA

⁴³Dept. of Physics, Yale University, New Haven, CT 06520, USA

⁴⁴Dept. of Physics, University of Oxford, Parks Road, Oxford OX1 3PU, UK

⁴⁵Dept. of Physics, Drexel University, 3141 Chestnut Street, Philadelphia, PA 19104, USA

⁴⁶ Physics Department, South Dakota School of Mines and Technology, Rapid City, SD 57701, USA
 ⁴⁷ Dept. of Physics, University of Wisconsin, River Falls, WI 54022, USA

⁴⁸Dept. of Physics and Astronomy, University of Rochester, Rochester, NY 14627, USA

⁴⁹Department of Physics and Astronomy, University of Utah, Salt Lake City, UT 84112, USA

⁵⁰Oskar Klein Centre and Dept. of Physics, Stockholm University, SE-10691 Stockholm, Sweden

⁵¹Dept. of Physics and Astronomy, Stony Brook University, Stony Brook, NY 11794-3800, USA

⁵²Dept. of Physics, Sungkyunkwan University, Suwon 16419, Korea

⁵³Institute of Basic Science, Sungkyunkwan University, Suwon 16419, Korea

⁵⁴Dept. of Physics and Astronomy, University of Alabama, Tuscaloosa, AL 35487, USA

⁵⁵Dept. of Astronomy and Astrophysics, Pennsylvania State University, University Park, PA 16802, USA
 ⁵⁶Dept. of Physics, Pennsylvania State University, University Park, PA 16802, USA

⁵⁷Dept. of Physics and Astronomy, Uppsala University, Box 516, S-75120 Uppsala, Sweden

⁵⁸Dept. of Physics, University of Wuppertal, D-42119 Wuppertal, Germany ⁵⁹DESY, D-15738 Zeuthen, Germany

(Dated: September 27, 2021)

We present an all-sky 90% confidence level upper limit on the cosmic flux of relativistic magnetic monopoles using 2886 days of IceCube data. The analysis was optimized for monopole speeds between 0.750c and 0.995c, without any explicit restriction on the monopole mass. We constrain the flux of relativistic cosmic magnetic monopoles to a level below $2.0 \times 10^{-19} \text{cm}^{-2} \text{s}^{-1} \text{sr}^{-1}$ over the majority of the targeted speed range. This result constitutes the most strict upper limit to date for magnetic monopoles above the Cherenkov threshold and up to $\beta \sim 0.995$ and fills the gap between existing limits on the cosmic flux of non-relativistic and ultrarelativistic magnetic monopoles.

INTRODUCTION

Although not yet experimentally detected, particles with magnetic charge (magnetic monopoles) are explicitly allowed in theories describing the fundamental laws of physics. Maxwell's equations allow for the introduction of a magnetic current and a magnetic charge density without loss of internal consistency or contradiction with experimental results. Magnetic monopoles were introduced in quantum mechanics by P. Dirac in 1931 [1] through a mechanism that requires the quantization of both the electric and magnetic charge. The allowed magnetic charges are given by $q = Ne/(2\alpha)$, where α is the fine structure constant, e is the unit electric charge and N is an integer. The smallest allowed magnetic charge is thus $g = e/2\alpha = 68.5e$, also called the Dirac charge, $g_{\rm D}.$ Magnetic monopoles can also be accommodated in Grand Unified Theories (GUTs) of the known forces in nature, which are based on quantum field theory. GUTs predict the existence of stable magnetic monopoles ('t Hooft-Polyakov monopoles), that arise when the gauge symmetry of the GUT breaks into the electromagnetic U(1) symmetry, creating a topological soliton that must carry magnetic charge [2–4]. The mass of a monopole depends on the details of the symmetry breaking from the GUT symmetry to U(1). GUT monopoles have masses of the order of 10^{17} GeV, but so-called intermediate mass monopoles with masses $\gtrsim 10^5~{\rm GeV}$ can arise if there is a mass scale between the GUT scale and the electroweak scale [5]

Magnetic monopoles could have formed in the early Universe as the temperature of the primordial plasma drops below the energy scale of the GUT symmetry breaking [6, 7]. The expected production rate of monopoles depends on the unknown nature of this phase transition (first or second order), but it can lead to a production comparable to the amount of baryons, predicting a relic density today above current observational limits.

This has been dubbed the "monopole problem" [8]. It is through inflation that the primordial density of magnetic monopoles can be brought to a level consistent with observations. Remaining magnetic monopoles will be accelerated along the magnetic field lines of galactic and extragalactic magnetic fields, gaining a kinetic energy given by $E_{\rm k} = g_{\rm D} |\vec{B}| L$, where $|\vec{B}|$ is the strength of the magnetic field and L represents the size of the domain where the magnetic field direction remains constant. Even if typical inter-galactic and galactic magnetic fields are weak (order of nG to μ G) [9], their spacial extensions are large (kpc to Mpc), so the total energy gain can be substantial for a monopole crossing several magnetic field domains over the lifetime of the Universe [10, 11]. Indeed energies up to $\sim 10^{14}$ GeV can be expected. Depending on the mass of the monopole, this can result in relativistic, or even ultrarelativistic, speeds at the present epoch. The expected speed range of relic monopoles is an important aspect for their detection, since different techniques are used to search for monopoles of different speeds [10–12].

Relativistic monopoles will induce Cherenkov radiation when traversing a dielectric medium faster than the speed of light in the medium, as electrically charged particles do [19]. Therefore Cherenkov detectors can be used to search for cosmic monopoles through the pattern they would leave when passing through the detector [13-16]. The analysis presented in this letter uses eight years of data from the IceCube neutrino observatory to search for monopoles with one unit of magnetic charge and speed above 0.750c.

IceCube is a cubic-kilometer array of digital optical modules (DOMs) deployed in 86 strings at a depth between 1.45 km and 2.45 km below the surface of the glacial ice at the South Pole [17]. IceCube uses the ice both as target and detection medium to capture the Cherenkov light from secondary particles produced in neutrino interactions, but it is also sensitive to searches for any new particle that can produce light which is detectable by the optical modules. An air shower array on the surface, IceTop, is used for cosmic ray studies and also serves as a veto for atmospheric-induced events in IceCube [18].

^{*} also at Università di Padova, I-35131 Padova, Italy

[†] also at National Research Nuclear University, Moscow Engineering Physics Institute (MEPhI), Moscow 115409, Russia

[‡] also at Earthquake Research Institute, University of Tokyo, Bunkyo, Tokyo 113-0032, Japan

SIGNAL AND BACKGROUND

The equivalent of the Frank-Tamm formula for the amount of Cherenkov light emitted by a relativistic monopole shows that it produces $(gn/e)^2$ times as much Cherenkov light as a particle with electric charge e and the same speed in a medium with refractive index n [19]. In ice (n = 1.33, slightly wavelength dependent [20]),a single-charge monopole above the Cherenkov threshold ($\beta = 0.750$) emits about 8,300 times more photons per unit length than a minimum ionizing muon. Additionally, indirect Cherenkov light from the products of ionization is a non-negligible contribution, mainly close to the Cherenkov threshold. The signature of a magnetic monopole crossing IceCube is therefore expected to be a straight track with uniform light yield along its path. This will be a distinctive selection criterium in the analysis presented below. For ultrarelativistic monopoles $(\gamma \gtrsim 10^3)$, secondary particles produced in stochastic energy losses like pair production, bremsstrahlung and photo-nuclear interactions [21, 22] are an important and non-negligible source of additional Cherenkov light. The analysis of such speeds is beyond the scope of this work.

A sample of 4×10^5 through-going monopole events was simulated with the standard IceCube simulation software, which includes light production and propagation, and the detector trigger response. A uniform speed distribution between 0.750c and 0.995c at the detector was adopted, and isotropic arrival directions were assumed. Relativistic monopoles will lose energy when traversing matter and they might stop, or become non-relativistic, before reaching the detector. The energy loss of a $1g_{\rm D}$ relativistic monopole in rock (iron) is \sim 10(100) GeV/cm [22]. A monopole crossing one Earth diameter (10^9 cm) will lose about 10^{11} GeV , while a monopole reaching the detector horizontally will just cross a chord of $\sim 10^7$ cm and lose 10^8 GeV. This provides a lower mass limit for the validity of the analysis of $m_{\rm M} \sim 10^{8-11}$ GeV, depending on the zenith angle. The upper mass validity limit, 10^{14-15} GeV, depends on the maximum monopole energies that are assumed that can be reached by acceleration in cosmic magnetic fields.

The irreducible backgrounds to this analysis are atmospheric neutrinos and the much more copious atmospheric muons that reach the detector from above. These backgrounds can be removed by either a directional cut (considering only up-going events removes atmospheric muons) or by the event characteristics (muons from atmospheric neutrinos produce relatively dim muon tracks which do not resemble the much brighter signature of a monopole). The main background in the search for relativistic monopoles are very energetic astrophysical neutrinos [23, 24]. Muons from astrophysical neutrino interactions will produce enough light in the detector to mimic monopole tracks. Their distinctive feature is the stochastic emission of light along the muon track.

The expected number of astrophysical background

events at different levels of the analysis has been calculated from the measured high-energy diffuse muonneutrino flux [25]. Within current uncertainties the astrophysical flux can be described by a single power law, $\Phi_{\nu} = \Phi_0 \times (E_{\nu}/100 \text{ TeV})^{\gamma}$, with $\Phi_0 = 1.01^{+0.26}_{-0.23} \times 10^{-18} \text{GeV}^{-1} \text{cm}^{-2} \text{s}^{-1} \text{sr}^{-1}$, and $\gamma = 2.19 \pm 0.10$. We assume no cut-off in the spectrum and a 1:1:1 flavour ratio at the Earth.

The analysis presented in this letter is based on the selection strategy from a previous IceCube analvsis searching for extremely high energy neutrinos (EHE) [26]. Detailed data/Monte Carlo comparisons were performed in the EHE analysis to validate the Monte Carlo used to generate the different backgrounds and evaluate the efficiency of the event selection. The EHE event selection has practically no acceptance for neutrinos with energy below 10^6 GeV, where the bulk of atmospheric neutrinos lie. Atmospheric muons and neutrinos are reduced to a rate of about 10^{-10} Hz after the EHE energy and zenith angle cuts, which is well below 0.1 event in the whole analysis livetime. We therefore assume a zero background from atmospheric muons and atmospheric neutrinos in what follows.

DATA SELECTION

This analysis uses data from IceCube collected between 2011 and 2018, corresponding to 2886 days of livetime [27]. The event selection was performed in two steps using all the IceCube triggered events. The first selection consists of applying the cuts that were developed for the EHE analysis (denoted as Step I in the rest of the paper). These cuts select very bright events, potentially corresponding to very high energetic astrophysical neutrinos, and are a good base to further develop a selection for relativistic monopole events, which would also leave a bright event pattern in the detector. The EHE analysis consists of an online event filter at the South Pole selecting events with more than 1,000 photoelectrons, and several cuts applied offline that drastically reduce the number of atmospheric background events. Since the EHE events are expected to arrive mainly from above the horizon (the Earth quickly becomes opaque for neutrinos as a function of angle and energy), one of the main backgrounds to the EHE analysis is down-going muon bundles produced in cosmic ray interactions. One early offline selection criterion is therefore an angulardependent brightness cut that requires increasing brightness with decreasing zenith angle, starting with a cut value of 40,000 photoelectrons for events originating below the horizon and a cut that depends on the quality of the EHE track reconstruction for events arriving from above the horizon, see Fig. 1. A side effect of this cut is to reject down-going monopoles, resulting in approximately uniform acceptance in $\cos(\theta_{zen})$ for monopoles reaching

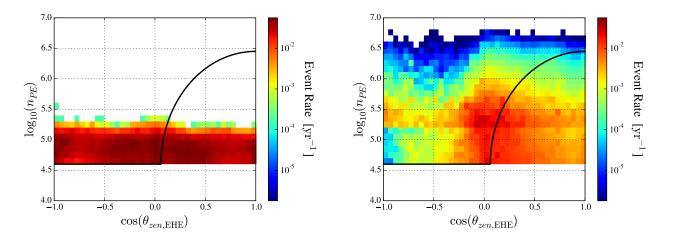


FIG. 1. Expected number of events as a function of number of photo-electrons and zenith angle of the EHE track reconstruction for monopoles (left plot) and astrophysical neutrinos (right plot). $\cos(\theta_{zen,EHE}) = -1$ corresponds to straight up-going tracks while $\cos(\theta_{zen,EHE}) = 1$ to straight down-going. A conditional cut on the number of photoelectrons depending on the quality of the track reconstruction has been applied as a part of the EHE offline selection. All events with less than $10^{4.6}$ photoelectrons are rejected and all events with more than $10^{5.2}$ photoelectrons are accepted. In between these two values the event selection depends on the track quality. The color scale represents the expected monopole event rate assuming a flux equal to the previous IceCube limit [13]. Events below the black line are discarded at Step I as part of the EHE analysis cuts.

the detector from below and no acceptance for monopoles coming from above. Down-going events, defined as those with a zenith angle smaller than 85°, registered in coincidence with two or more pulses in the IceTop surface air shower array were also rejected. Such events are most probably induced by an atmospheric shower. Table I shows the remaining fraction of signal and background events after the Step I cut level.

Since the EHE analysis targets all neutrino flavours, it does not reject the typical event pattern induced by electron- and tau-neutrino charged-current interactions, neither all-flavour neutral current interactions. These events are characterized by the full neutrino energy being deposited within a few meters of the interaction point resulting in a spherical light distribution in the detector. A second level of cuts (denoted as Step II in the rest of the paper) was developed blindly, using only Monte Carlo simulations of signal and background, aimed specifically at selecting monopole tracks, while rejecting the remaining astrophysical neutrino events accepted by the EHE analysis. A track reconstruction algorithm allowing speeds below the speed of light and characterizing the stochastic energy losses along a track was applied at this level [28]. Nine variables related to the characteristics of the events were used in a boosted decision tree (BDT) classification of the remaining events. The variables describe the expected characteristics of monopole events (through-going tracks with a uniform light emission along their path and a given expected total brightness) and allow efficient separation between signal and background. The BDT was trained on a subsample of the simulated signal and background samples to obtain optimal separation between monopoles

and astrophysical neutrinos. Optimal separation was defined by minimizing the model rejection potential (MRP) [29], which provides maximum sensitivity to the signal. Figure 2 illustrates the separation power of the BDT. The left plot shows the event rate as a function of BDT score for the different particle backgrounds and monopole signal, while the right plot shows the MRP as a function of BDT score. The minimum corresponds to the BDT score that defines the best sensitivity of the analysis, and determines the choice of the optimal BDT cut at a value of 0.047. Note that the BDT score distributions for electron- and tau-neutrinos are well separated from the distribution for monopoles, while for muon-neutrinos the separation is less pronounced. This reflects the fact that muon tracks can mimic monopole tracks more easily than particle cascades produced in electron- and tau-neutrino interactions. The last row of Table I shows the remaining fraction of observed, signal and background events after Step II. Figure 3 shows the effective area of the analysis as a function of monopole speed, averaged in arrival directions over the full hemisphere, after the EHE cuts (Step I) and at final analysis level (Step II).

SYSTEMATIC UNCERTAINTIES

Uncertainties on the scattering and absorption of Cherenkov photons during their propagation in the ice, as well as of the angular and total sensitivity of the DOMs, limit the sensitivity of IceCube. In order to include these systematic uncertainties in the final result, a study was

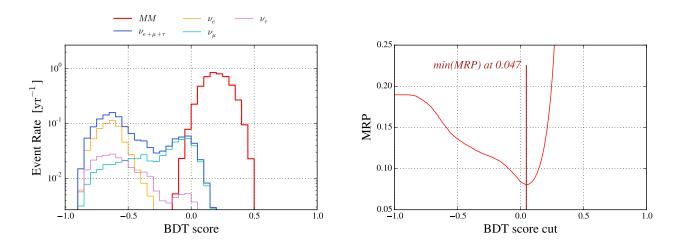


FIG. 2. *Left:* BDT score for the signal (monopoles, normalized to the previous IceCube limit [13]) and the different background components (astrophysical electron-, muon- and tau-neutrinos, as well as their sum). *Right:* The model rejection potential as a function of BDT score, showing a clear minimum at 0.047 that defines the cut value that provides the best sensitivity of the analysis.

performed by simulating 10^5 monopole events for each of ten independent variations of the nominal parameter values used in the standard simulation. Four combinations of the scattering and absorption coefficients of the ice [30] were tested by shifting their nominal values by $\pm 5\%$ and the DOM total efficiency was shifted by $\pm 10\%$ for all DOMs. Four models of the DOM angular sensitivity that bracket the allowed variations in this quantity were used to evaluate the systematic uncertainty induced by this variable. Each of these variations have been extensively vetted by calibration studies in IceCube and represent the current best knowledge of the detector medium and response parameters. For each parameter variation the monopole events were passed through the full event selection and the effective area was calculated in each case. The variations result in changes of the effective area between +5% and -7% with respect to the baseline analysis, dominated by the ice absorption. The angular response of the DOMs has a negligible impact in this analysis due to the high brightness of monopole events. The systematic uncertainties from the ice properties, the DOM efficiency and the DOM angular response are added in quadrature, resulting in a total uncertainty on the sensitivity of 8.4%. Uncertainties from the intrinsic finite sizes of the Monte Carlo samples used are negligible in this analysis.

An additional source of uncertainty on the magnetic monopole flux limit is the number of expected background events from the astrophysical neutrino flux. The uncertainties in the normalization and spectral index of this flux lead to an uncertainty in the number of predicted background events, $n_{\rm bg}$, of about a factor of two, $n_{\rm bg} = 0.27^{+0.27}_{-0.14}$. The main contribution to this background arises from astrophysical muon-neutrinos $(0.24^{+0.23}_{-0.12})$ events remaining), the other flavours being successfully rejected by the analysis due to their different topology $(0.003\substack{+0.003\\-0.002}$ and $0.021\substack{+0.003\\-0.013}$ electronand tau-neutrinos remaining respectively). However, the low statistics of astrophysical neutrinos with energies above 100 TeV allows for alternative fits to the spectrum that result in different expected number of background events. Two additional fits were examined in this analysis: an update to the diffuse high-energy muon-neutrino flux using 10 years of data [31] (yielding a background of $9.4^{+7.3}_{-3.9}$ events after Step I and $0.25^{+0.19}_{-0.11}$ events after Step II) and an analysis of high-energy starting events using 7.5 years of data [32] (resulting in $1.1_{-0.6}^{+1.7}$ background events after Step I and $0.03_{-0.02}^{+0.05}$ background events after Step II). These two assumptions represent extremes of the current allowed range of normalization and spectral index of the astrophysical neutrino flux obtained from IceCube data, assuming a one component power-law fit without cut-off. Each of the evaluated fluxes are compatible with zero events over the full analysis livetime within uncertainties. The flux assumed in this work predicts the highest number of events and represents an upper estimation of the astrophysical neutrino background.

RESULTS

Table I shows the number of observed events, expected signal events, and background events from the online filter level to the final cut level. The number of expected signal events is given for illustration, assuming a monopole flux at the level of the previous upper limit published in [13]. The number of background and observed events determine the limit on the cosmic relativistic monopole flux that can be set. Since zero events are

TABLE I. Number of observed events, $n_{\rm obs}$, at each level of the analysis, along with the corresponding numbers of expected signal and background (astrophysical neutrino) events, $n_{\rm sg}$ and $n_{\rm bg}$, assuming the model fluxes described in the text.

Analysis level	$n_{ m obs}$	$n_{ m sg}$	$n_{ m bg}$
EHE filter	1.63×10^8	178	371
Step I:			
Initial cuts	3.16×10^4	89.9	57.2
Track quality cut	8.46×10^3	64.1	20.4
Down-going cut	3	35.5	10.1
Surface veto	3	35.5	$10.0^{+10.3}_{-5.1}$
Step II	0	33.2	$0.27\substack{+0.27 \\ -0.14}$

observed, consistent with the background expectation, we assume a zero background hypothesis. This assumption produces a conservative upper limit on the monopole flux. The limit has been obtained including systematic uncertainties following the method in Refs. [13, 33], and it is shown as a function of monopole speed in Fig. 4, along with results from previous IceCube analyses and other experiments. Using the background expectation of $0.27^{+0.27}_{-0.14}$ events would result in a more stringent limit by about 10% due to the underfluctuation of the observation with respect to the expected background. Searches for magnetic monopoles have also been performed by RICE [34], ANITA [35] and Auger [36]. These limits are valid in the ultrarelativistic region, $\gamma \sim 10^{7-13}$, which would correspond to a single point at the rightmost end of the β axis of Fig. 4. The most stringent limit between $\gamma \sim 10^7$ and $\gamma \sim 10^9$ is provided by the RICE collaboration, at a level of about 10^{-19} cm⁻²s⁻¹sr⁻¹, while the Auger limit reaches down to about $2 \times 10^{-21} \text{cm}^{-2} \text{s}^{-1} \text{sr}^{-1}$ for $\gamma > 10^{11}$. The limit presented in this paper is the strictest constraint on the flux of magnetic monopoles above the Cherenkov threshold ($\beta \geq 0.750$) and up to $\beta \sim 0.995$, for monopole masses above 10^{8-10} GeV (depending on zenith angle) and complements existing limits on the flux of non-relativistic and ultrarelativistic monopoles.

Acknowledgments. The IceCube collaboration acknowledges the significant contribution to this manuscript from the Uppsala University group. We acknowledge the support from the following agencies: USA - U.S. National Science Foundation-Office of Polar Programs, U.S. National Science Foundation-Physics Division. Wisconsin Alumni Research Foundation, Center for High Throughput Computing (CHTC) at the University of Wisconsin-Madison, Open Science Grid (OSG), Extreme Science and Engineering Discovery Environment (XSEDE), Frontera computing project at the Texas Advanced Computing Center, U.S. Department of Energy-National Energy Research Scientific Computing Center, Particle astrophysics research computing center at the University of Maryland,

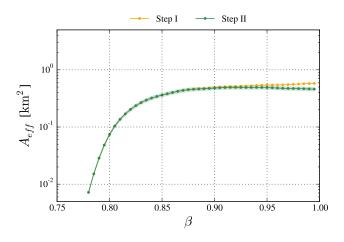


FIG. 3. Zenith averaged effective area for monopoles as a function of true particle β for the two levels of the analysis. The shaded area in the Step II curve represents the systematic uncertainty.

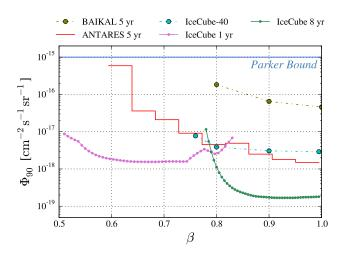


FIG. 4. 90% confidence level upper limit on the cosmic flux of relativistic monopoles as a function of true particle β obtained in the present analysis assuming zero background (yellow curve). Also included are previous results of Ice-Cube [13, 14], ANTARES [15] and Baikal [16]. The limits are valid for monopoles with the given β at the detector. The Parker limit [37, 38] is shown as reference.

Institute for Cyber-Enabled Research at Michigan State University, and Astroparticle physics computational facility at Marquette University; Belgium – Funds for Scientific Research (FRS-FNRS and FWO), FWO Odysseus and Big Science programmes, and Belgian Federal Science Policy Office (Belspo); Germany – Bundesministerium für Bildung und Forschung (BMBF), Deutsche Forschungsgemeinschaft (DFG), Helmholtz Alliance for Astroparticle Physics (HAP), Initiative and Networking Fund of the Helmholtz Association, Deutsches Elektronen Synchrotron (DESY), and High Performance Computing cluster of the RWTH Aachen; Sweden – Swedish Research Council, Swedish Polar Research Secretariat, Swedish National Infrastructure for Computing (SNIC), and Knut and Alice Wallenberg Foundation: Australia – Australian Research Council; Canada – Natural Sciences and Engineering Research Council of Canada, Calcul Québec, Compute Ontario, Canada Foundation for Innovation, WestGrid, and Compute Canada; Denmark - Villum Fonden and Carlsberg Foundation; New Zealand – Marsden Fund; Japan – Japan Society for Promotion of Science (JSPS) and Institute for Global Prominent Research (IGPR) of Chiba University; Korea - National Research Foundation of Korea (NRF); Switzerland – Swiss National Science Foundation (SNSF); United Kingdom – Department of Physics, University of Oxford.

- P. A. M. Dirac, "Quantised singularities in the electromagnetic field", Proc. Roy. Soc. Lond. A 133, no.821, 60-72 (1931)
- [2] G. 't Hooft, "Magnetic Monopoles in Unified Gauge Theories," Nucl. Phys. B 79, 276-284 (1974)
- [3] A. M. Polyakov, "Particle Spectrum in the Quantum Field Theory," JETP Lett. 20, 194-195 (1974)
- [4] P. Goddard and D. I. Olive, "Magnetic monopoles in gauge field theories", Rep. Prog. Phys., 41 (1978)
- [5] P. A. Zyla *et al.* [Particle Data Group], "Review of Particle Physics," PTEP **2020**, 083C01 (2020)
- [6] T. W. B. Kibble, "Topology of Cosmic Domains and Strings," J. Phys. A 9, 1387-1398 (1976)
- [7] J. P. Preskill, "Cosmological Production of Superheavy Magnetic Monopoles," Phys. Rev. Lett. 43, 1365 (1979)
- [8] J. Preskill, "Magnetic Monopoles," Ann. Rev. Nucl. Part. Sci. 34, 461-530 (1984)
- [9] J. L. Han, "Observing Interstellar and Intergalactic Magnetic Fields", Ann. Rev. Astron. and Astrophys. 55, 1, 111-157 (2017)
- [10] S. D. Wick, T. W. Kephart, T. J. Weiler and P. L. Biermann, "Signatures for a cosmic flux of magnetic monopoles," Astropart. Phys. 18, 663-687 (2003)
- [11] M. Spurio, "Searches for Magnetic Monopoles and other Stable Massive Particles," in *Particle Physics with Neutrino Telescopes*, edited by C. Pérez de los Heros. World Scientific 2020 arXiv:1906.02039
- [12] L. Patrizii, Z. Sahnoun and V. Togo, "Searches for cosmic magnetic monopoles: past, present and future," Phil. Trans. Roy. Soc. Lond. A 377, no.2161, 20180328 (2019)
- [13] M. G. Aartsen *et al.*, "Searches for Relativistic Magnetic Monopoles in IceCube," Eur. Phys. J. C 76, 133 (2016)
- [14] M. G. Aartsen *et al.*, "Search for non-relativistic Magnetic Monopoles with IceCube," Eur. Phys. J. C 74, no.7, 2938 (2014).
 - [erratum: Eur. Phys. J. C **79**, 124 (2019)]
- [15] A. Albert *et al.*, "Search for relativistic magnetic monopoles with five years of the ANTARES detector data," JHEP **07**, 054 (2017)
- [16] K. Antipin *et al.*, "Search for relativistic magnetic monopoles with the Baikal Neutrino Telescope," As-

tropart. Phys. 29, 366-372 (2008)

- [17] M. G. Aartsen *et al.*, "The IceCube Neutrino Observatory: Instrumentation and Online Systems," JINST **12**, P03012 (2017)
- [18] R. Abbasi *et al.*, "IceTop: The surface component of Ice-Cube," Nucl. Instrum. Meth. A **700**, 188-220 (2013)
- [19] D. R. Tompkins, "Total Energy Loss and Cerenkov Emission from Monopoles", Phys. Rev. 138, 1B (1965)
- [20] P. B. Price and K. Woschnagg, "Role of group and phase velocity in high-energy neutrino observatories," Astropart. Phys. 15, 97-100 (2001)
- [21] S. P. Ahlen, "Stopping Power Formula for Magnetic Monopoles," Phys. Rev. D 17, 229-233 (1978)
- [22] J. Derkaoui et al., "Energy losses of magnetic monopoles and of dyons in the earth," Astropart. Phys. 9, 173-183 (1998)
- [23] M. G. Aartsen *et al.*, "A combined maximum-likelihood analysis of the high-energy astrophysical neutrino flux measured with IceCube," Astrophys. J. 809, 98 (2015)
- [24] M. G. Aartsen *et al.*, "Observation and Characterization of a Cosmic Muon Neutrino Flux from the Northern Hemisphere using six years of IceCube data," Astrophys. J. 833, 3 (2016)
- [25] C. Haack et al., "A measurement of the diffuse astrophysical muon neutrino flux using eight years of IceCube data," in Proceedings of the 35th Intl. Cosmic Ray Conference, 12-20 July 2017, Busan, Korea. PoS ICRC2017, 1005 (2018)
- [26] M. G. Aartsen *et al.*, "Differential limit on the extremelyhigh-energy cosmic neutrino flux in the presence of astrophysical background from nine years of IceCube data," Phys. Rev. D **98**, 062003 (2018)
- [27] A. Burgman, "Bright Needles in a Haystack: A Search for Magnetic Monopoles Using the IceCube Neutrino Observatory", Ph. D. thesis. Acta Universitatis Upsaliensis, 2020. ISBN: 978-91-513-1083-1. http://urn.kb.se/ resolve?urn=urn:nbn:se:uu:diva-425610.
- [28] M. G. Aartsen *et al.* "Improvement in Fast Particle Track Reconstruction with Robust Statistics," Nucl. Instrum. Meth. A **736** (2014), 143-149
- [29] G. C. Hill and K. Rawlins, "Unbiased cut selection for optimal upper limits in neutrino detectors: The Model rejection potential technique," Astropart. Phys. 19, 393-402 (2003)
- [30] M. Ackermann *et al.* "Optical properties of deep glacial ice at the South Pole," J. Geophys. Res. **111**, D13203 (2006)
- [31] J. Stettner et al., "Measurement of the Diffuse Astrophysical Muon-Neutrino Spectrum with Ten Years of Ice-Cube Data," in *Proceedings of the 36th Intl. Cosmic Ray Conference*, 24 July-1 August 2019, Madison, USA. PoS ICRC2019, 1017 (2020)
- [32] R. Abbasi *et al.*, "The IceCube high-energy starting event sample: Description and flux characterization with 7.5 years of data," Phys. Rev. D **104**, 022002 (2021)
- [33] J. Conrad, O. Botner, A. Hallgren and C. Pérez de los Heros, "Including systematic uncertainties in confidence interval construction for Poisson statistics," Phys. Rev. D 67, 012002 (2003)
- [34] D. P. Hogan, D. Z. Besson, J. P. Ralston, I. Kravchenko and D. Seckel, "Relativistic Magnetic Monopole Flux Constraints from RICE," Phys. Rev. D 78, 075031 (2008)
- [35] M. Detrixhe, D. Besson, P. W. Gorham, P. Allison, B. Baughmann, J. J. Beatty *et al.*, "Ultra-Relativistic Magnetic Monopole Search with the ANITA-II Balloon-

borne Radio Interferometer," Phys. Rev. D ${\bf 83},\;023513\;(2011)$

- [36] A. Aab *et al.*, "Search for ultrarelativistic magnetic monopoles with the Pierre Auger Observatory," Phys. Rev. D 94, 082002 (2016)
- [37] E. N. Parker, "The Origin of Magnetic Fields," Astrophys. J. 160, 383 (1970)
- [38] M. S. Turner, E. N. Parker and T. J. Bogdan, "Magnetic Monopoles and the Survival of Galactic Magnetic Fields," Phys. Rev. D 26, 1296 (1982)