Probing magnetic symmetry in antiferromagnetic Fe₄Nb₂O₉ single crystals by linear magnetoelectric tensor

Jing Zhang,¹ Na Su,² Xinrun Mi, Maocai Pi,¹ Haidong Zhou,³ Jinguang Cheng², and Yisheng Chai^{1*}

¹Low Temperature Physics Laboratory, College of Physics, Chongqing University, Chongqing 401331, China

²Beijing National Laboratory for Condensed Matter Physics and Institute of Physics, Chinese Academy of Sciences, Beijing 100190, China.

³Department of Physics and Astronomy, University of Tennessee, Knoxville, Tennessee 37996, USA

Abstract

In the present study, we investigated magnetodielectric, magnetoelectric (ME) and angular dependent polarization in single crystal Fe₄Nb₂O₉. The magnetodielectric effects in ε_x (x//[100]), ε_y (y//[120]) and ε_z (z//[001]) are found to be significant only around $T_N \approx 95$ K when magnetic fields are applied along three orthogonal x, y (y//[120]) and z directions. The finite polarization P_x , P_y and P_z of 70 μ C/m², 100 μ C/m² and 30 μ C/m² respectively, can be induced in the antiferromagnetic phase when a finite magnetic field up to 9 T was applied along the three orthogonal directions. The angular dependent polarization measurements verify the dominating linear ME effects below T_N . From the above experimental results, a linear ME tensor a_{ij} with all nine non-zero components can be inferred, demonstrating a much lower magnetic point group of -1' for the canted antiferromagnetic configuration.

Keywords: Fe₄Nb₂O₉, linear magnetoelectric materials, polarization, dielectric constant.

^{*}yschai@cqu.edu.cn

I. INTRODUCTION

The direct linear magnetoelectric (ME) effect, where the electric polarization P is induced in proportion by an external magnetic field H [1,2], is expressed as $P_i = \alpha_{ij}H_j$ (a_{ij} is linear ME tensor where i and j run over all the Cartesian coordinates, x, y, z) [3,4]. It has attracted great interests due to the potential application for low-power-consumption sensor devices and novel physical properties in solids [5-8] [6,9-12]. This effect can exist in solids with long-range magnetic order, which breaks the space inversion and time reversal symmetry simultaneously, like the time-honored $Cr_2O_3[13]$ with antiferromagnetic (AFM) order. Below $T_N = 307$ K, Cr_2O_3 belongs to the magnetic point group -3^*m^* . From the Newmann's principle, the nonzero ME tensor components are α_{xx} , α_{yy} and α_{zz} . Only 58 out of 90 magnetic point groups allow the non-zero α_{ij} [14]. In this regard, symmetry analysis contributes to the searching for the linear ME effects in magnetic materials [1].

Recently, the investigation of A₄Nb₂O₉ (A= Mn, Co, Fe) has drawn strong attentions as a potential ME material system, which belongs to the corundum-type structure firstly found by Bertaut *et al.* [15,16]. They crystallize in a trigonal crystal structure with the space group P-3c1, a derivative of the α -Al₂O₃-type structure [15,17]. Two kind of A atoms, A1 and A2 are located at 4d sites while Nb and two O atoms at 4c, 6g and 12f Wyckoff positions, respectively, as shown in Fig. 1a. The magnetic structures of both Mn and Co cases in powered samples were first determined to be a collinear AFM configuration along the c-axis [15]. Their magnetic point group is -3'm' too, and have been confirmed in experiments [2,5-7].

However, Fe₄Nb₂O₉ shows an in-plane AFM configurations. The magnetic cation Fe²⁺ has a 3d⁶ configuration with S = 2 and is found to be ordered at $T_N \approx 90$ K (94 K, 97 K) by magnetic susceptibility [18-20]. It experiences another structure phase transition around 77 K (80 K, 70 K), as manifested by an anomaly in dielectric constant and verified by Powder neutron diffraction experiment [19]. Below 77 K, its space group is lowered to C2/c (point group of 2/m), which is not presented in the Co and Mn cases. In Ref. [19], the magnetic structure just below T_N is described by collinearly arranged moments in the ab plane parallel to either x//[100] or y//[120] directions, which can be assigned in either 2/m or $2^2/m$ magnetic point group, as shown in Figs. 1b and 1c, respectively. The matrix forms of the ME tensor for 2/m and $2^2/m$ should be [19]:

$$\alpha_{ij} = \begin{bmatrix} \alpha_{xx} & 0 & \alpha_{xz} \\ 0 & \alpha_{yy} & 0 \\ \alpha_{zx} & 0 & \alpha_{zz} \end{bmatrix} \text{ and } \alpha_{ij} = \begin{bmatrix} 0 & \alpha_{xy} & 0 \\ \alpha_{yx} & 0 & \alpha_{yz} \\ 0 & \alpha_{zy} & 0 \end{bmatrix}, \text{ respectively}$$
 (1)

Later on, a single-crystal neutron diffraction technique with refined magnetic structure below T_N reveals that the adjacent Fe1-Fe2 spin pairs along z direction canted a 5.81° in the plane, as shown in Figs.1d and 1e. The magnetic space group has been described as C2/c' (magnetic point group of 2/m')[20]. Indeed, both polycrystalline and single-crystal samples were found to show magnetic-field induced polarization below T_N , confirming the existence of at least one of the non-zero ME coefficients in this compound. Besides, Ref. [20] also indicates that Fe₄Nb₂O₉ is a linear ME material by soft phonon mode. However, to pin down the exact magnetic structure and related point group, one has to measure all nine α_{ij} components of this compound.

In this letter, we investigate the dielectric, pyroelectric and angle-dependent polarization under different external H in two Fe₄Nb₂O₉ single crystals. We found that Fe₄Nb₂O₉ exhibits (i) anisotropic magnetodielectric effects, consistent with Ref. [20], (ii) nine nonzero components in linear ME tensor α_{ij} reflected by H induced polarization below 95 K and (iii) polarization with sinusoidal oscillation induced by rotating magnetic field below T_N for $\mu_0 H = 6$ T. All these results show that Fe₄Nb₂O₉ is a linear ME material with magnetic point group - 1' by ymmetry analysis.

II. METHODS

The single crystals of Fe4Nb₂O₉ were grown from the traveling solvent floating-zone technique [20]. For electrical measurements, two single-crystal were cut into a rectangular shape of $0.6 \times 1.4 \times 1.08 \text{ mm}^3$ and $0.9 \times 2.52 \times 0.42 \text{ mm}^3$, with the largest surface normal to the x//[100] and z//[001] directions, respectively. Gold electrodes were deposited onto these faces for electric measurements. Relative dielectric constant (ε) measurements were performed at 100 kHz using an Agilent E4980A Precision LCR meter. Before the pyroelectric current (I) measurements, the specimen went through the ME annealing procedure from 99 K. For + H_p & $\pm E$ annealing condition, the sample was kept electrically poled with + $\mu_0 H_p = 0$ T, 1 T, 2 T, 4 T, 9 T, $\pm E_1 = \pm 183 \text{ kV/m}$ (//x or //z) and $\pm E_2 = \pm 79.4 \text{ kV/m}$ (//y, due to much longer geometry along this direction) with external H down to 77 K. Then, $\pm E_1$ or $\pm E_2$ was turned off and the measurements were performed by sweeping T to cross the boundary between ferroelectric and paraelectric region, *i.e.* from 77 K to 99 K on warming at a rate of 1 K/min using a Keithley 6517B electrometer. The temperature-dependent pyroelectric currents, I_x , I_y and I_z along x, y and z directions respectively, were measured and integrated as a function of time to determine

the P under selected H values and orientations. The linear ME tensor components are estimated from average 9 T data in each pair of $\pm H_p$ & $\pm E$ configurations. The temperature and the magnetic field were controlled using a Dynacool system with 9 T superconducting magnet (Quantum Design). Angular dependent polarization measurements were performed on a rotator (MultiField Tech.) in Dynacool system.

III. RESULTS AND DISCUSSIONS

A. Dielectric constant measurements

In previous works, it is revealed that Fe₄Nb₂O₉ undergoes an antiferromagnetic and a structure phase transition at $T_N = 90 \text{ K}$ (94 K, 97 K) and 77 K (80 K, 70 K), respectively [18-20]. In order to investigate the magnetoelectric properties in the AFM phase below T_N , we investigate the T-dependent ε_i under selected H_j (i, j = x, y and z) in two Fe₄Nb₂O₉ single crystals, as shown in Fig. 2. For ε_x in warming, it quickly increases below 88 K and becomes flat until $T_N = 95$ K where a small kink was observed for $\mu_0 H = 0$ T. This is consistent with the reported behavior in Ref. [20] with 20 kHz. When an external magnetic field is applied along the x direction, no change of ε_x can be observed except a small temperature region around T_N (92 to 96 K). Up to 9 T, the small kink around $T_{\rm N}$ becomes a clear bump, as indicated in the inset of Fig. 2a. Our data has a better resolution than that in Ref. [20] in which a magnetodielectric effect with the same configuration of E/H//x cannot be observed clearly. When an external magnetic field up to 9 T is applied along the y direction, the change of ε_x is almost negligible in the entire measured T region. However, for H//z configuration, weaker bump features around $T_{\rm N}$ can be discerned as shown in the inset of Fig. 2c. No strong magnetodielectric effects can be discerned in other temperature regions. For T dependent ε_V with H//x, y and z, they are almost identical with that of ε_x . It is due to the very weak in-plane crystal anisotropy in hexagonal lattice.

For T dependent ε_z with $\mu_0 H = 0$ T, ε_z increases monotonically from 75 K to 99 K while no anomaly can be found around T_N , consistent with the previous report [20]. When an external magnetic field along x direction is applied up to 9 T, a clear peak in ε_z is induced around T_N , as shown in Fig. 2g while ε_z in the entire T region is slightly enhanced with a small offset. For H//y configuration, the magnetodielectric behavior is very similar to that of H//x configuration. Note that the $\mu_0 H = 0$ T data are slightly different among three H configurations due to the reloading of the sample at room T. For H//z configuration, the magnetodielectric effect is weakest with a small bump around T_N up to 9 T. We can conclude that the clear

magnetodielectric effects of Fe₄Nb₂O₉ around T_N strongly indicate the existence of ME effects in all nine configurations below 95 K, which is inconsistent with our previous study [19]. Note that the small feature around 88 K may indicate some non-magnetic phase transition which requires further investigations.

B. Magnetoelectric Effects

To investigate the ME effects in the AFM phase just below T_N in this compound, we performed a comprehensive T-dependent polarization measurement along P//x, y and z axis under different H orientations, as shown in Figure 3. From the above configurations, we expect to probe nine components in the linear ME tensor α_{ij} , where 2'/m and 2/m' magnetic point groups allow conjugate non-zero components in Eq. 1. Without bias H, no ferroelectricity can be observed along crystal x, y and z directions. Under finite $\mu_0 H$ up to 9 T, P_x , P_y and P_z can be gradually induced up to about 70 μ C/m², 100 μ C/m² and 30 μ C/m² respectively, without saturation. Moreover, the induced P values can be fully reversed by reversing the poling E, consistent with reference [20], which indicates that Fe₄Nb₂O₉ is a magnetoelectrics in the AFM phase. Surprisingly, even though the magnetodielectric effects are negligible for H//zconfiguration for ε_v and ε_z , the induced P_v and P_z values are comparable or even larger than that in H//x and y directions for 9 T data, which requires further investigations. P_x , P_y and P_z values at 90 K show quasi-linear dependence with magnetic field along all three orthogonal directions, as shown in the insets of Fig. 3, implying dominating linear ME effects. To further verify this, we performed a reversal of polarization by reversing magnetic field experiments below T_N , as shown Fig. 4e. The sample is first ME poled by +E and $\mu_0H = +9$ T down to 77 K. Then it will be warmed up to 99 K and 9 T with measuring the pyroelectric currents I_x and I_z . Or, the magnetic field will sweep to -9 T at 77 K, and the sample is warmed up to 99 K and -9 T with measuring the pyroelectric currents. As shown in Figs. 4a and c, the sign of I_x and I_z are reversed by reversing the $\mu_0 H//x$ and $\mu_0 H//z$ from 9 T to -9 T. Accordingly, the P_x and P_z can be fully reversed, as shown in Fig. 4b and 4d, respectively. The polarization reversal by magnetic field again points to the dominating linear or odd-order ME effects in this system and consistent with the similar previous report with P_z and $\mu_0 H//x$ configuration [20]. We will show below that the linear ME effects are dominating in this system. From the 9 T and 90 K data in Fig. 3, the linear tensor components of α_{xx} , α_{xy} , α_{xz} , α_{yx} , α_{yy} , α_{yz} , α_{zx} , α_{zy} , α_{zz} are estimated to be 8.9, 13.0, 9.0, 13.4, 13.6, 15.1, 4.5, 4.5, 4.4 ps/m respectively in absolute values, pointing to a much lower magnetic point group at 90 K. We have to point out that the P and related ME tensor components are almost fully saturated under poling E fields applied.

C. Angular Dependent Polarization

To unambiguously distinguish between the linear and higher odd order ME effects, we perform an angular (θ) dependence of polarization P_x under rotating H experiments in x-z plane as an example. Linear, third and higher-order terms will result in a function of $\sin \theta$, $\sin 3\theta$ and $\sin 5\theta$...terms in P_x , respectively. Particularly, for the linear ME tensor, $P_x = \alpha_{xx} H_x + \alpha_{xz} H_z$. Here, the magnetic field $\mu_0 H = 6$ T rotates from x to z directions, as shown in Figs. 4f and g. We can clearly see that the angular dependent P_x shows a dominating sinusoidal behaviors with small hysteresis between θ increase and decrease runs. This is a direct proof of dominating linear ME effect in this system. In this configuration, $H_x = H\cos\theta$ and $H_z = H\sin\theta$, leading to:

$$P_x = H(\alpha_{xx}\cos\theta + \alpha_{xz}\sin\theta) = H\sqrt{(\alpha_{xx}^2 + \alpha_{xz}^2)}\cos(\theta - \theta_0)$$
 (2)

where $\theta_0 = \arctan(\alpha_{xz}/\alpha_{xx})$. From Fig. 4g, the small average offset value of $\theta_0 \approx -32^\circ$ can be deduced from the angle increase and decrease runs, indicating an $\frac{\alpha_{xx}}{\alpha_{xz}} \approx -1.6$ ratio value and being consistent with the calculated values of $\left|\frac{\alpha_{xx}}{\alpha_{xz}}\right| = 8.9/9.0 \approx 1.0$ from the data in Fig. 3. The negative sign of θ_0 reveals that the α_{xx} , and α_{xz} has the opposite sign in same AFM domain. The hysteresis behaviors may be related to the magnetic anisotropy between in-plane and out-of-plane.

D. Symmetry Analysis

From the above results, Fe₄Nb₂O₉ is an intriguing linear ME material with all nine non-zero terms, which is in direct contrast to the reported magnetic point group of 2'/m or 2/m' which has at most 4 and 5 non-zero components, respectively. Recently, a non-collinear magnetic configuration with a 5.81° canting between the adjacent Fe₁-Fe₂ spin pairs along z direction was proposed through single-crystal neutron diffraction, as shown in Fig. 1e. Its magnetic point group was described as 2/m', while a more careful reexamination in this paper indicates a -1' magnetic point group. In this configuration, space inversion centre+time reversal in Fe₁ layers are retained regardless of the spins tilting in this layer. However, the 2y operation in the middle of Fe₂ layers is broken due to canting between Fe₂ spins. The overall magnetic point group of Fe₄Nb₂O₉ is -1' with a linear ME matrix form:

$$\begin{bmatrix} \alpha_{xx} & \alpha_{xy} & \alpha_{xz} \\ \alpha_{yx} & \alpha_{yy} & \alpha_{yz} \\ \alpha_{zx} & \alpha_{zy} & \alpha_{zz} \end{bmatrix}$$
(3)

where all nine coefficients can be non-zero. This matrix form is consistent with our experimental results of nine non-zero components. There is only two magnetic point group 1, and -1' can allow all nine ME components while the magnetic order at least preserves -1' symmetry. In this sense, we are confident to conclude a -1' magnetic point group at 90 K.

IV. CONCLUSION

In summary, we studied the magnetodielectric and magnetoelectric properties of Fe₄Nb₂O₉. The relative dielectric constants along x//[100], y//[120] and z//[001] show strong field dependent behaviors around T_N . Accordingly, all nine linear ME tensor components are estimated to have finite values. From symmetry analysis, the magnetic point group of the antiferromagnetic configuration below T_N is determined to be -1' instead of 2/m'. Our work suggests that measurements of ME tensor is a practical approach to assist the determination of long-range magnetic order in the insulating magnetic materials.

ACKNOWLEDGMENTS

This work is supported by the Natural Science Foundation of China grant Nos. 11674384, 11974065, 11904040, 12004056, 12025408, 11921004, 11874400. This work has been supported by Chongqing Research Program of Basic Research and Frontier Technology, China (Grant No. cstc2020jcyj-msxmX0263), Fundamental Research Funds for the Central Universities, China (2020CDJQY-A056, 2020CDJ-LHZZ-010, 2020CDJQY-Z006), Projects of President Foundation of Chongqing University, China(2019CDXZWL002). We Would like to thank Miss G. W. Wang at Analytical and Testing Center of Chongqing University for her assistance. H.D.Z. acknowledges support from NSF-DMR-2003117.

REFERENCES

- [1] H. Schmid, Ferroelectrics 162, 317 (1994).
- [2] J.-P. Rivera, Eur. Phys. J. B **71**, 299–313 (2009)
- [3] Y. Tokura, S.Seki, and N. Nagaosa, Rep. Prog. Phys. 77 (2014) 076501
- [4] T. H. O'Dell, *The Electrodynamics of Magneto-Electric Media* (North-Holland, Amsterdam, 1970).
- [5] M. Fiebig, J. Phys. D 38, R123 (2005).
- [6] Y. Tokura, S. Seki, and N. Nagaosa, Rep. Prog. Phys. 77, 076501 (2014).
- [7] N. A. Spaldin, M. Fiebig, and M. Mostovoy, J. Phys.: Condens. Matter **20**, 434203 (2008).
- [8] H. Schmid, J. Phys.: Condens. Matter 20, 434201 (2008).
- [9] J. Wang, J. B. Neaton, H. Zheng, V. Nagarajan, S. B. Ogale, B. Liu, D. Viehland, V. Vaithyanathan, D. G. Schlom, U. V. Waghmare, N. A. Spaldin, K. M. Rabe, M. Wuttig, R. Ramesh, Science 299, 1719 (2003).
- [10] N. A. Spaldin, M. Fiebig, Science **309**, 391 (2005).
- [11] W. Eerenstein, N. D. Mathur, and J. F. Scott, Nature (London) 442, 759 (2006).
- [12] S.-W. Cheong and M. Mostovoy, Nat. Mater. 6, 13 (2007).
- [13] T. R. McGuire, E. J. Scott, and F. H. Grannis, Phys. Rev. **102**, 1000 (1956).
- [14] R. E. Newnham, *Properties of Materials: Anisotropy, Symmetry, Structure* (Oxford University Press, USA, 2005).
- [15] E. F. Bertaut, L. Corliss, F. Forrat, R. Aleonard, and R.Pauthenet, J. Phys. Chem. Solids **21**, 234 (1961).
- [16] E. Fischer, G. Gorodetsky, and R. M. Hornreich, Solid State Commun. 10, 1127 (1972).
- [17] N. D. Khanh, N. Abe, H. Sagayama, A. Nakao, T. Hanashima, R. Kiyanagi, Y. Tokunaga, and T. Arima, Phys. Rev. B **93**,075117 (2016).
- [18] A. Maignan and C. Martin, Phys. Rev. B 97, 161106(R) (2018).

- [19] R. Jana, D. Sheptyakov, X. Y. Ma, J. A. Alonso, M. C. Pi, A. Muñoz, Z. Y. Liu, L. L. Zhao, N. Su, S. F. Jin, X. B. Ma, K. Sun, D. F. Chen, S. Dong, Y. S. Chai, S. L. Li, and J. G. Cheng, Phys. Rev. B 100, 094109 (2019).
- [20] L. Ding, M. Lee, E. S. Choi, J. Zhang, Y. Wu, R. Sinclair, B. C. Chakoumakos, Y. S. Chai, H. D. Zhou, and H. B. Cao, Phys. Rev. Mater. 4, 084403 (2020).

FIGURE CAPTIONS

- **FIG. 1.** (a) Schematic crystal structure of Fe₄Nb₂O₉. (b,c,d) Top view of magnetic structures with spin along y, x and canted directions, respectively. (e) Side view of spin configuration in (d) with space inversions centers (marked as X) in Fe1 layers.
- **FIG. 2.** The temperature dependent relative dielectric constant of Fe₄Nb₂O₉ ε_x for (a) H//x, (b) H//y and (c) H//z, ε_y for (d) H//x, (e) H//y and (f) H//z, and ε_z for (g) H//x, (h) H//y and (i) H//z. All the data are measured in warming. Insets of (a)-(f) and (i) show the data around 94 K.
- **FIG. 3.** The temperature dependent P_x , P_y and P_z under orthogonal H along the (a), (d), (g) x direction, (b), (e), (h) y direction and (c), (f), (i) z direction, respectively. Three insets plot the H dependent polarization values at 90 K calculated from (a)-(i).
- **FIG. 4.** The temperature dependent pyroelectric currents I_x (a) and I_z (c) in H//x and H//z, respectively. The temperature dependent polarizations P_x (b) and P_z (d) in H//x and H//z, respectively. (e) Schematic poling process of H reversing from 9 T to negative 9 T. (f) Angular dependence of polarization under the rotating $\mu_0 H = 6$ T at T = 90 K. Schematic sample configuration is shown in the upper panel.

FIGURES

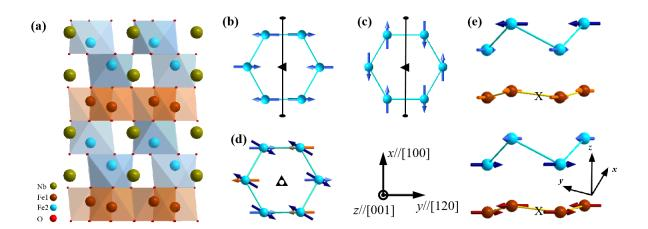


Figure 1 Jing Zhang et al.

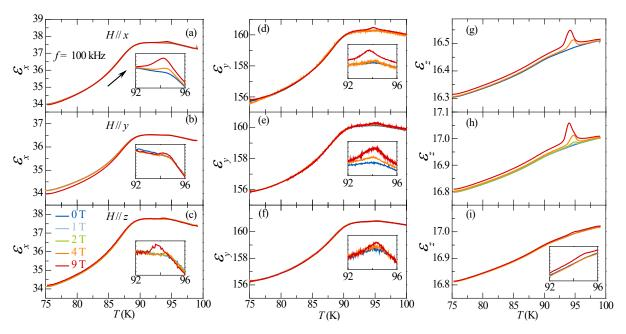


Figure 2 Jing Zhang et al.

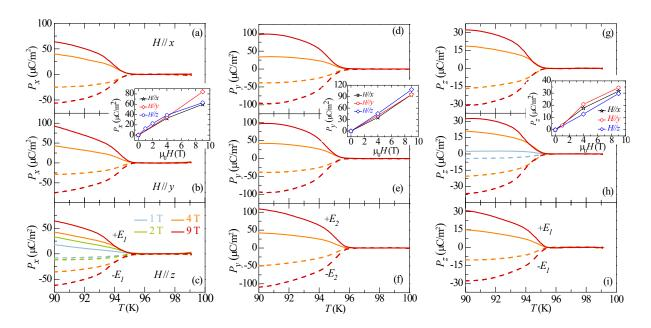


Figure 3 Jing Zhang et al.

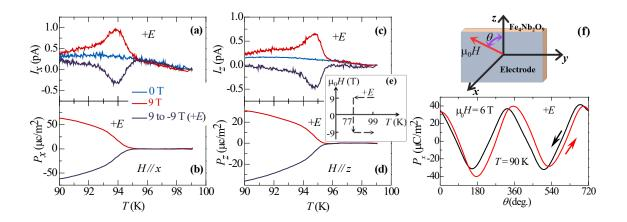


Figure 4 Jing Zhang et al.