Investigating Entropy for Extractive Document Summarization

Alka Khurana^{a,*}, Vasudha Bhatnagar^a

^aDepartment of Computer Science, University of Delhi, Delhi 110007, India

Abstract

Automatic text summarization aims to cut down readers' time and cognitive effort by reducing the content of a text document without compromising on its essence. Ergo, *informativeness* is the prime attribute of document summary generated by an algorithm, and selecting sentences that capture the essence of a document is the primary goal of extractive document summarization.

In this paper, we employ Shannon's entropy to capture *informativeness* of sentences. We employ Non-negative Matrix Factorization (NMF) to reveal probability distributions for computing entropy of terms, topics, and sentences in latent space. We present an information theoretic interpretation of the computed entropy, which is the bedrock of the proposed E-Summ algorithm, an unsupervised method for extractive document summarization. The algorithm systematically applies information theoretic principle for selecting informative sentences from important topics in the document. The proposed algorithm is generic and fast, and hence amenable to use for summarization of documents in real time. Furthermore, it is domain-, collection-independent and agnostic to the language of the document. Benefiting from strictly positive NMF factor matrices, E-Summ algorithm is transparent and explainable too.

We use standard ROUGE toolkit for performance evaluation of the proposed method on four well known public data-sets. We also perform quantitative as-

^{*}Corresponding author

Email addresses: akhurana@cs.du.ac.in (Alka Khurana), vbhatnagar@cs.du.ac.in (Vasudha Bhatnagar)

sessment of *E-Summ* summary quality by computing its semantic similarity w.r.t the original document. Our investigation reveals that though using NMF and information theoretic approach for document summarization promises efficient, explainable, and language independent text summarization, it needs to be bolstered to match the performance of deep neural methods. *Keywords:* Entropy, Non-negative Matrix Factorization, Extractive

summarization, Semantic similarity, Language independent.

1. Introduction

Exponential growth in textual information available online has spurred the need for automatic processing of text for various tasks that humanity performs on computing devices. Automatic document summarization is one such task with a compelling ability to combat the problem of information overload. Proposed more than six decades ago by Luhn (1958), modest progress in the area of automatic summarization is evident by moderate scores achieved by sophisticated deep neural methods (Fang et al., 2017; Nallapati et al., 2017; Dong et al., 2018; Zhou et al., 2018; Narayan et al., 2018; Yasunaga et al., 2019; Alguliyev et al., 2019; Dou et al., 2021; Zhong et al., 2020a; Khurana & Bhatnagar, 2020). Further, recent debate and consequent surge in study of evaluation metrics for automatic summaries is a clear and strong testimony to the considerable complexity of the task (Peyrard, 2019a,b; Ermakova et al., 2019; Bhandari et al., 2020a; Vasilyev & Bohannon, 2020; Fabbri et al., 2020; Huang et al., 2020; Bhandari et al., 2020b).

Research in designing and advancing automatic document summarization methods is largely driven by the objective to perform well on a few standard data-sets (Peyrard, 2019a). The author further argues that community has exerted over *crafting* algorithms to improve performance evaluation scores on the benchmark data-sets, thereby limiting progress in the science of automatic extractive document summarization. Similar searching questions have been asked by Huang et al. (2020), who design a multi-dimensional quality metric and quantify major sources of errors on well-known summarization models. The authors underscore faithfulness and factual-consistency of extractive summaries compared to abstractive counterparts, based on the designed metric.

Existing extractive summarization methods rely on the intuitive notions of *non-redundancy, relevance,* and *informativeness* as signals of appositeness for inclusion of sentences in summary. While non-redundancy and relevance have been modeled in several earlier works (Luo et al., 2010; Alguliev et al., 2011; Gupta et al., 2014; Parveen et al., 2015; Nallapati et al., 2016, 2017; Huang, 2017; Alguliyev et al., 2019; Saini et al., 2019), the notion of informativeness of a sentence is completely unattended. Despite sophisticated supervised and unsupervised techniques, existing approaches for document summarization are fundamentally devoid of any theory of *importance*. Peyrard (2019a) contends that the notion of *importance* unifies non-redundancy, relevance and informativeness, the summary attributes hitherto addressed by the research community in an adhoc manner.

Emphasis on modeling the vague human intuition of *importance* in complete absence of a theoretical model is the primary impediment in advancing the science of automatic document summarization to technology. Peyrard (2019a) proposes to mitigate the problem by gleaning probability distribution of semantic units of the document and computing entropy, to encode *non-redundancy*, *relevance*, and *informativeness* of a semantic unit as a single attribute, i.e., *importance*. Admitting sentences and topics as crucial semantics units for document summarization, we present an in-depth analysis of sentence and topic entropy in latent semantic space revealed by Non-negative Matrix Factorization (NMF). Based on entropy, we propose an effective sentence scoring function for generating document summary. Our research contributions are listed below.

 We delve into the latent semantic space of the document exposed by NMF (Sec. 3). We compute probability distribution and entropy of semantic units and present corresponding interpretations (Sec. 4.1, 4.2). We deliberate over the complex interplay of topic and sentence entropy by studying its impact on summary quality and corroborate our observations with pertinent empirical analysis (Sec. 4.4).

- 2. We propose *E-Summ*, an unsupervised, generic, explainable, and language agnostic algorithm for extractive document summarization (Sec. 5).
- We use four well-known public data-sets (Sec. 6) and present comparative evaluation of *E-Summ* with recent unsupervised and deep neural methods (Sec. 7). We also establish domain and language independence of the proposed method in the same section.
- 4. We also evaluate algorithmic summary quality by computing its semantic similarity with the complete document and show that the reference summaries have relatively less semantic overlap compared to *E-Summ* summaries (Sec. 7.4).
- 5. We observe that despite a sound theoretical foundation, *E-Summ* is not able to match the ROUGE score of deep neural methods. We discuss this observation in detail in Sec. 8.

2. Background and Related Work

In this section, we first describe the proposal forwarded by Peyrard (2019a), which inspires the current work. Next, we present a review of works that uses entropy for document summarization. A subsection on Non-negative Matrix Factorization (NMF) follows, which is the method used to divulge the latent semantic space of the document.

2.1. Information theoretic approach for Document Summarization

Peyrard assumes that a document D can be represented as probability distribution P_D over the semantic units, $\Omega = \{\omega_1, \omega_2, \ldots, \omega_m\}$, where $P_D(\omega_i)$ could be interpreted either as the frequency of unit ω_i or its normalized contribution to the meaning of D. Terms, topics, frames, embedding, etc., present as possible semantics units comprising the document.

Relevance of the semantic units comprising the summary is critical for reducing the uncertainty about D. Low redundancy of semantic units in summary implies high coverage. High coverage in turn translates to high informativeness, which is modeled by entropy in a straightforward manner. Thus high entropy semantic units, when included in summary, automatically reduce redundancy and augment informativeness.

Peyrard (2019a) claims that once the background knowledge (K) of the reader is modeled, information theoretic framework is powerful enough to create personalized summaries. Importance of the semantic units to be included in summary blends informativeness and relevance. Author characterizes the *importance* of the semantic unit ω_i using function $f(d_i, k_i)$ where d_i , k_i are respective probabilities of ω_i in document D and background knowledge K. Here, $f(d_i, k_i)$ encodes importance of semantic unit ω_i and is required to satisfy the following conditions.

- (i) Informativeness: ∀i ≠ j, if d_i = d_j and k_i > k_j then f(d_i, k_i) < f(d_j, k_j). This prefers inclusion of ω_j in summary, which is more informative for the user.
- (ii) Relevance: $\forall i \neq j$, if $d_i > d_j$ and $k_i = k_j$ then $f(d_i, k_i) > f(d_j, k_j)$. This condition implies that out of two semantic units ω_i and ω_j , occurring with equal probability in background knowledge (K) of the user, one that is more frequent in D is relevant for the summary.
- (iii) Additivity: This condition combines informativeness and relevance, using Shannon's theory of information, defined as: $I(f(d_i, k_i)) \equiv \alpha I(d_i) + \beta I(k_i)$, where α, β are user-defined parameters representing strength of relevance and informativeness respectively.
- (iv) Normalization: $\sum_{i} f(d_i, k_i) = 1$, which ensures f defines a valid probability distribution.

Author establishes that a function satisfying above four requirements will have fixed form: $P_{\frac{D}{K}}(\omega_i) = \frac{1}{C} \cdot \frac{d_i^{\alpha}}{k_i^{\beta}}$, where $C = \sum_i \frac{d_i^{\alpha}}{k_i^{\beta}}$, where $\alpha, \beta \in \mathbb{R}^+$ (See

Peyrard (2019a) for proof). Therefore function $P_{\frac{D}{K}}$ implicitly codes relevance and informativeness.

2.2. Entropy for Document Summarization

Earlier works use *entropy* for document summarization either as a method of ranking sentences or for evaluating summaries. Kennedy et al. (2010) use entropy to measure the quality of summary by calculating the amount of unique information captured in the summary. Words in the summary are mapped to concepts (topics) using Roget's Thesaurus (Jarmasz & Szpakowicz (2004)), which contains approximately one thousand concepts with weight assigned to each concept. Normalizing the weights to obtain probability distribution, authors map summary words to the concepts and calculate entropy of the summary for quantitative assessment of its quality.

Luo et al. (2010) conjecture that sentence entropy proxies for *coverage* of information by the sentence. Authors consider sentence as a vector of terms (content words) in the document and compute probability distribution of terms, which is used for calculating entropy of the sentence. Since high entropy of a sentence implies more coverage, the method has inherent bias towards long sentences, favoring their inclusion in summary. Yadav & Sharan (2018) gauge entropy in latent semantic space of the document by computing probability distribution of topics in sentences and vice-versa. They use Latent Semantic Analysis (LSA) to reveal the latent semantic space of the document. The interplay of topic and sentence entropy is used for selecting summary sentences. Since LSA factor matrices are used to compute the probability distribution of topics and sentences, authors are compelled to ignore negative terms in factor matrices, thereby losing substantial information.

2.3. NMF for Document Summarization

We use NMF to reveal the latent semantic space of the document. The preference for NMF over LSA is motivated by the presence of non-negative terms in NMF factor matrices, ensuing enhanced interpretability (Lee & Seung (1999)). Furthermore, the presence of non-negative terms overcomes the loss of information incurred by ignoring negative terms in LSA factor matrices.

Non-negative Matrix Factorization (NMF) is a matrix decomposition method for approximating non-negative matrix $A \ (\in \mathbb{R}^{m \times n})$ as $A \approx WH$ in reduced space. Here, $W \in \mathbb{R}^{m \times r}$ and $H \in \mathbb{R}^{r \times n}$ are non-negative factor matrices and $r \ll \min\{m, n\}$. Starting with non-negative seed values for W and H matrices, NMF algorithm iteratively improves both factor matrices to approximate A by product of W, H such that Frobenius norm $|| A - WH ||_F^2$ is minimized.

Considering document D to be summarized as a sequence of n sentences $(D = (S_1, S_2, \ldots, S_n)), D$ is represented as term-sentence matrix A where columns of A correspond to sentences and rows represent terms $(T = \{t_1, t_2, \ldots, t_m\})$. Accordingly, A is an $m \times n$ matrix where element a_{ij} in A denotes occurrence of term t_i in sentence S_j .

NMF decomposition of A reveals latent semantic space of the document via. two non-negative factor matrices W and H. Here, W is $m \times r$ term-topic (feature) matrix and H is $r \times n$ topic-sentence (co-efficient) matrix. Columns of matrix W correspond to r latent topics represented as $(\tau_1, \tau_2 \dots \tau_r)$. Each element w_{ij} in W gives the strength of term t_i in topic τ_j whereas element h_{ij} in H specifies the strength of topic τ_i in sentence S_j and vice-versa. Both factor matrices W, H in latent space and input matrix A can be efficiently exploited for document summarization.

Lee et al. (2009) propose NMF based unsupervised extractive document summarization method. The authors score the sentences by computing Generic Relevance Score (GRS) for each sentence. More recently, Khurana & Bhatnagar (2019) propose NMF based methods for extractive document summarization. The methods use term-oriented and topic-oriented approach for scoring sentences in the document.

3. Interpreting NMF Factor Matrices

Every well written document has a theme, and sentences in the document carry information about topics within the scope of the theme. It is, therefore, reasonable to posit that sentences and topics are two prime carriers of information (semantic units) contained in the text document. Extractive summary aims to extract *informative* sentences that communicate *important* topics in the document.

Information in a document is woven as sentences by the terms (content words) glued by stop-words (non-content words). Further, since the information in the document is embodied by both sentences and topics, both sentence and topic entropy are potent to gauge *informativeness* of the document. Naturally, the two are intricately related by *terms*, which are the common foundational semantic units. In this and the next section, we delve into the computation, interpretation, and the interplay of sentence and topic entropy for generating informative summaries.

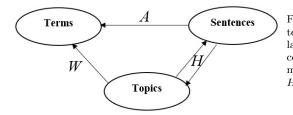


Figure 1: Relationship between terms, sentences and topics (in latent space) after NMF decomposition. A:term-sentence matrix, W:term-topic matrix, H:topic-sentence matrix

Terms, sentences, and topics (in latent space), the three semantic units in a document, are inter-related, as shown in Fig. 1. Arrows denote the relation "consists-of", i.e. sentences consists-of terms, as do topics (in latent space). Sentences consists-of topics (in latent space), while topics consists-of sentences. Sentences and topics are intricately intertwined as sentences discuss topics and topics are spread over sentences. Hence, the two have a symbiotic relationship.

Non-negative Matrix Factorization (NMF) of term-sentence matrix (A) of a document reveals topics in the latent space through the feature matrix (W) and co-efficient matrix (H). Quantitative relationships between the three semantic

units of the document is encoded by A, W and H matrices (Fig. 1). Matrix W quantifies contribution of terms in latent topics, while H quantifies a linear interdependent relationship between topics and sentences (Sec. 2.3).

Example 1. Fig. 2 illustrates relationships between terms, sentences and topics for an example document from DUC2002 data-set¹ (Fig. 2a). Application of community detection algorithm reveals four latent topics in the document (Sec. 6.2), which are exposed by non-negative matrix factorization method. Fig. 2b shows terms contributing in each latent topic in W matrix. Note that some terms find mention in multiple topics, implying their semantic contribution in these topics. For example term "Hirohito" occurs in seven out of twelve sentences, contributing to three topics with different strengths.

Semantic contribution of sentences to topics and vice-versa is revealed in Figs. 2c and 2d respectively. Fig. 2c shows the sentences contributing in each topic. Intensity of contribution of a sentence in a topic is mentioned in parentheses along with the sentence. For example, sentences S4, S6, S10 and S12 contribute to Topic 3 with strengths 0.281, 0.100, 0.009, and 1.956 respectively. Sentence S12 has highest contribution in Topic 1 compared to other sentences. Fig. 2d shows sentences consisting of topics. Strength of a topic in a sentence is mentioned in parentheses along with the contributing topic. For example, sentence S3 describes (consists-of) Topic 1 and Topic 4, with the later having higher strength. \blacksquare

4. Realizing Sentence and Topic Entropy

Shannon entropy quantifies the expected information conveyed by a random variable with specified probability distribution. It furnishes an intuitive understanding of the amount of uncertainty about an event associated with a given probability distribution. Hence it is a property of probability distribution of the event, with higher value of entropy implying higher information content.

 $^{^1\}mathrm{Document}$ No. - AP881118-0104. The data-set is described in Sec. 6.

Figure 2: Terms, Sentences and Topics in latent space for the sample document from DUC2002 data-set 1

(a) Document Sentences

S1: Emperor Hirohito has lost nearly 40 pounds in the two months since he fell ill and now weighs only 66 pounds, a palace official was quoted as saying Friday.

S2: The 87-year-old emperor's condition weakened Friday, but doctors speculated that a scab had stopped internal bleeding in his upper intestinal area, said Imperial Household Agency spokesman Kenji Maeda.

S3: Hirohito has suffered repeated bouts of bleeding but has not discharged blood in nine days. **S4:** The emperor responds to queries from aides but is "less talkative than before," Maeda told reporters.

S5: He added that doctors sometimes have trouble determining whether Hirohito is awake.

S6: News reports quoted Maeda as saying Hirohito has shed much of his normal 104 pounds during his confinement and now weighs about 66 pounds.

S7: Hirohito had a temperature of 99.1 degrees Friday evening, up slightly from the morning.

S8: His normal temperature is about 95.9 degrees.

S9: Doctors have said he suffers from jaundice and anemia.

S10: Maeda said the emperor's heart and kidneys were functioning normally.

S11: Since Sept. 19, when he was confined to intensive care after vomiting blood, Hirohito has received 42 pints of blood in transfusions.

S12: Palace officials have not given details on Hirohito's illness, and they would not comment on Japanese news reports that the emperor has pancreatic cancer.

(b) Latent topics consisting of terms extracted from matrix W (strength of contribution omitted)

Topic 1:{emperor, hirohito, friday, yearold, emperors, condition, weakened, doctors, speculated, scab, stopped, internal, bleeding, upper, intestinal ,area, said, imperial, household, agency, spokesman, kenji, maeda, suffered, repeated, bouts, discharged, nine, days, responds, queries, aides, less, talkative, told, reporters, added, sometimes, trouble, determining, whether, awake, shed, much, normal, confinement, temperature, degrees, evening, slightly, morning, suffers, jaundice, anemia, heart, kidneys, functioning, normally}

Topic 2:{emperor, hirohito, lost, nearly, pounds, two, months, since, fell, ill, weighs, palace, official, quoted, saying, friday, doctors, maeda, responds, queries, aides, less, talkative, told, reporters, added, sometimes, trouble, determining, whether, awake, news, reports, shed, much, normal, confinement, temperature, degrees, evening, slightly, morning, heart, kidneys, functioning, normally} Topic 3:{emperor, palace, maeda, responds, queries, aides, less, talkative, told, reporters, news, reports, shed, much, normal, confinement, heart, kidneys, functioning, normally, officials, given, details, hirohitos, illness, would, comment, japanese, pancreatic, cancer}

Topic 4:{hirohito, since, friday, doctors, bleeding, suffered, repeated, bouts, discharged, blood, nine, days, added, sometimes, trouble, determining, whether, awake, temperature, degrees, evening, slightly, morning, suffers, jaundice, anemia, sept, confined, intensive, care, vomiting, received pints, transfusions}

(c) Latent topics discussed by sentences with their respective contributions in the topic (extracted from matrix H)

 $\begin{array}{l} \textbf{Topic 1:} \{(S2, 2.504), (S3, 0.062), (S4, 0.189) (S5, 0.128), (S6, 0.035), (S7, 0.086), (S9, 0.330), (S10, 0.530)\} \\ \textbf{Topic 2:} \{(S1, 1.666), (S4, 0.137) (S5, 0.067), (S6, 1.096), (S7, 0.249), (S8, 0.087), (S10, 0.025)\} \\ \textbf{Topic 3:} \{(S4, 0.281), (S6, 0.100), (S10, 0.009), (S12, 1.956)\} \\ \textbf{Topic 4:} \{(S3, 1.032), (S5, 0.523), (S7, 0.357), (S8, 0.037) (S9, 0.019), (S11, 1.600)\} \end{array}$

(d) Sentences consisting of latent topics with their respective contribution in the sentence (extracted from matrix H)

S1:{(Topic 2, 1.666)}
S2:{(Topic 1, 2.504)}
S3:{(Topic 1, 0.062), (Topic 4, 1.032)}
S4:{(Topic 1, 0.089), (Topic 2, 0.137), (Topic 3, 0.281)}
S5:{(Topic 1, 0.128), (Topic 2, 0.067), (Topic 4, 0.523)}
S6:{(Topic 1, 0.035), (Topic 2, 1.096), (Topic 3, 0.100)}
S7:{(Topic 1, 0.086), (Topic 2, 0.249), (Topic 4, 0.357)}
S8:{(Topic 1, 0.330), (Topic 4, 0.037)}
S9:{(Topic 1, 0.530), (Topic 4, 0.019)}
S10:{(Topic 1, 0.530), (Topic 2, 0.025), (Topic 3, 0.009)}
S11:{(Topic 3, 1.956)}

In order to compute sentence and topic entropy, it is imperative to mutate sentences and topics into their respective probabilistic versions. Since a sentence is composed of *terms* and *topics* in latent space simultaneously, probability distribution of sentences can be realized in two ways. Likewise, a topic is conjointly composed of *terms* and *sentences*, and its probability distribution can be realized using either *terms* or *sentences* (Refer to Fig. 1).

4.1. Computing Sentence Entropy

Entropy of a sentence quantifies the amount of information conveyed by the sentence. Sentences in a document are perceptible in both term space (A) as well as in latent topic space (H). Therefore, we compute sentence entropy in two ways - (i) in term space, we use probability distribution of terms over sentences, and (ii) in the space of latent topics, we use probability distribution of topics in sentences.

(i) Sentence Entropy in term space

Each column of term-sentence matrix A is the term vector for the corresponding sentence in the document. Probability (p_{ij}) of term t_i in sentence S_j is computed as $\frac{a_{ij}}{\sum\limits_{i=1}^{m} a_{ij}}$. Hence, entropy of sentence S_j in term space is given by

$$\zeta^{t}(S_{j}) = -\sum_{i=1}^{m} p_{ij} \log_{2}(p_{ij})$$
(1)

Entropy of a sentence in term space is proportional to its length. Empirical correlation between sentence length and sentence entropy (calculated from matrix A) for four data-sets is shown in Row 1 of Table 1. As conjectured by Luo et al. (2010), there is a high positive correlation between sentence length and sentence entropy in term space.

(ii) Sentence Entropy in space of latent topics

Column H_{*j} of the co-efficient matrix H quantifies the contribution of the sentence S_j in r latent topics. Let H'_{*j} be the corresponding normalized

Table 1: Pearson's Correlation Coefficient between **Row 1**: sentence length and sentence entropy calculated in term space, **Row 2**: sentence length and sentence entropy calculated from co-efficient (H) matrix, **Row 3**: sentence entropies calculated from term-sentence matrix (A) and co-efficient (H) matrix, **Row 4**: topic entropies calculated from NMF feature (W) and co-efficient (H) matrix

Correlation Between	DUC2001	DUC2002	CNN	DailyMail
Sentence length and $\zeta^t(S)$	0.811	0.856	0.862	0.872
Sentence length and $\zeta^{\tau}(S)$	-0.126	-0.169	-0.046	-0.049
$\zeta^t(S)$ and $\zeta^\tau(S)$	0.012	-0.025	0.056	0.058
$\Psi^t(\tau)$ and $\Psi^S(\tau)$	0.855	0.840	0.906	0.884

column, where element h'_{ij} $\left(=\frac{h_{ij}}{\sum\limits_{i=1}^{r}h_{ij}}\right)$ is the probability of the latent topic τ_i in sentence S_j . Entropy of sentence S_j in topic space is defined as

$$\zeta^{\tau}(S_j) = -\sum_{i=1}^r h'_{ij} \log_2(h'_{ij})$$
(2)

High entropy sentences contribute in multiple latent topics, and intuitively have larger coverage. Row 2 of Table 1 shows low correlation, slightly on the negative side, between sentence length and $\zeta^{\tau}(S)$. This implies that sentence length is almost independent of entropy in latent topic space, i.e. longer sentences do not necessarily contribute to more topics. For example, sentence S2 in Fig. 2a is the longest sentence in the document, but in latent semantic space it contributes to only one topic, i.e. Topic 2. We also report statistical correlation between $\zeta^t(S)$ and $\zeta^{\tau}(S)$ in Row 3 of Table 1. Low correlation values for three data-sets reveal that sentence entropy in term space and that in latent topic space are nearly independent. Negative correlation between $\zeta^t(S)$ and $\zeta^{\tau}(S)$ for DUC2002 data-set can be explained as follows. Though a longer sentence has higher entropy in term space, there is no guarantee that it contributes to multiple latent topics. This possibly lowers the sentence entropy in latent topic space. Fig. 2a shows that S2 is the longest sentence in the document and has highest term space entropy. However, S2 contributes only in one latent topic and has zero topic space entropy.

4.2. Computing Topic Entropy

Topics in a document are distributed over terms as well as the sentences in latent space. Probability distribution of topics over terms and sentences yields two articulations of topic entropy - (i) in the latent space of terms using feature matrix W, and (ii) in the space of sentences using co-efficient matrix H.

(i) Topic Entropy in term space

Column W_{*i} quantifies the contribution of terms in corresponding latent topic. Let \hat{W}_{*i} be the normalized column corresponding to W_{*i} , where $\hat{w}_{ji} = \frac{w_{ji}}{\sum\limits_{j=1}^{m} w_{ji}}$ is the probability of term t_j in latent topic τ_i . Entropy $\Psi^t(\tau_i)$ of topic τ_i in term space is defined as

$$\Psi^{t}(\tau_{i}) = -\sum_{j=1}^{m} \hat{w}_{ji} \log_{2}(\hat{w}_{ji})$$
(3)

High entropy of a topic in term space indicates that more terms comprise the topic with nearly equal probabilities.

(ii) Topic Entropy in sentence space

Row H_{i*} in co-efficient matrix quantifies the contribution of n sentences in the latent topic τ_i . Let \hat{H}_{i*} be the normalized row corresponding to H_{i*} , where \hat{h}_{ij} is the probability of latent topic τ_i contributing in sentence S_j , computed as $\hat{h}_{ij} = \frac{h_{ij}}{\sum\limits_{j=1}^n h_{ij}}$. Entropy of latent topic τ_i in sentence space is defined as

$$\Psi^{S}(\tau_{i}) = -\sum_{j=1}^{n} \hat{h}_{ij} \log_{2}(\hat{h}_{ij})$$
(4)

High entropy of a topic in space of sentences implies that the topic finds mention in multiple sentences.

4.3. Interpreting Sentence and Topic Entropy

A "good" extractive summary must comprise high quality semantic units to faithfully capture relevant information content from the document. Accordingly,

informative summary can be realized by including *informative* sentences about *important* topics discussed in the document.

Selecting sentences with high $\zeta^t(S)$ favours inclusion of longer sentences in summary. Luo et al. (2010) relate higher entropy of the sentence to higher coverage, thereby assuming that the summary with longer sentences covers more aspects in the document than shorter ones. However, this assumption may not hold if the document is not well written. Often times, long sentences have diffused information either due to faulty construction or multiple ideas with little focus. Therefore, it is not prudent to employ $\zeta^t(S)$ as the sole criterion for scoring sentences. Recall that $\zeta^{\tau}(S)$ is length agnostic, and hence sentence entropy in topic space is better suited for measuring *informativeness* of a sentence.

High value of $\Psi^t(\tau)$ indicates higher information content of the latent topic in term space, which implies that the topic consists of more terms with nearly equal contributions. High value of $\Psi^S(\tau)$ signifies that the topic finds mention in many sentences. We empirically analyze the correlation between $\Psi^t(\tau)$ and $\Psi^S(\tau)$. Row 4 of Table 1 reveals high positive correlation between the two, suggesting that either of the two can be used interchangeably. We choose to use $\Psi^S(\tau)$ as it is computationally efficient because of smaller size of H.

Even though high entropy signifies high informativeness, it would be naïve to presume that selecting high entropy sentences describing high entropy topics is key to high quality summary.

4.4. Selecting summary sentences

In this section, we examine the possible ways in which topic and sentence entropy ($\zeta^{\tau}(S)$ and $\Psi^{S}(\tau)$, respectively) can be meaningfully combined to extract *informative* sentences from the document. Since low entropy implies less information, combination of low topic and low sentence entropy begets the negative effects of both, thereby degrading the quality of summary. Selecting sentences with high entropy from low entropy topics too is not prudent either, since low entropy topic is discussed in fewer sentences and is probably not important. We investigate two promising combinations viz. *High TE & High SE* and *High TE*

Selection Criteria		DUC2001	DUC2002	CNN&DailyMail
High TE & High SE	R-1	36.94	38.65	29.30
	R-2	11.31	14.18	8.2
	R-L	33.17	35.11	26.40
High TE & Low SE	R-1	41.04	44.51	29.33
	R-2	13.44	17.03	9.16
	R-L	36.36	39.73	26.23

Table 2: Summary quality evaluation for four data-sets by combining topic and sentence entropy. R-1: ROUGE-1, R-2: ROUGE-2, R-L: ROUGE-L. TE: Topic Entropy, SE: Sentence Entropy.

& Low SE, in order to gain better insight into the interplay between topic and sentence entropy. Macro-averaged ROUGE scores of summaries generated by these combinations is presented in Table 2.

Algorithm 1: High TE & High SE	
1 $Summ \leftarrow \phi$	

2 while $Summ_Len < Desired_Summ_Len$ do

3 Select next highest entropy topic τ

4 Select the sentence with highest $\zeta^{\tau}(S)$ not included in Summ

5 Add selected sentence to Summ and increment Summ_Len

6 end

By definition, high entropy semantic units are more informative and hence better candidates for inclusion in the summary. Sentence with high entropy signifies high informativeness since it discusses multiple latent topics. However, presence of important topics in the sentence is also desirable at the same time. Algorithmically, this entails selecting topic with high entropy and identifying high entropy sentence participating in it (Algorithm 1). Iterating the procedure with next highest entropy topic generates the summary of desired length. To rule out the possibility of repetition of sentences, sentence with the next highest entropy is selected in case the highest entropy sentence has already been included

in summary.

Al	Algorithm 2: High TE & Low SE				
1 S	1 $Summ \leftarrow \phi$				
2 W	2 while $Summ_Len < Desired_Summ_Len do$				
3	Select next highest entropy topic τ				
4	Select the sentence with lowest $\zeta^{\tau}(S)$ not included in Summ				
5	Add selected sentence to $Summ$ and increment $Summ_Len$				
6 e	nd				

Even though the aforementioned approach theoretically sounds satisfactory, empirical evaluation reveals the caveat. High entropy sentences selected from high entropy topics do not add much value to the summary because of thin spread of focus over topics leading to low quality summaries. Selecting the sentence with low entropy (i.e. focused on a topic) from the topic with high entropy is astute since low entropy sentence focuses the characterizing topic more sharply despite covering fewer topics (Algorithm 2).

Table 2 shows that the combination of *High TE & High SE* for sentence selection does not perform as well as the combination of *High TE & Low SE*. Significant gain in the performance by including low entropy sentences in the summary is somewhat counter intuitive. Complexity associated with interlacing topic and sentence entropy enjoins clever combination of information contained in topics and sentences.

5. Generating Informative Summary

In this section, we propose an unsupervised algorithm called *E-Summ*, which is an information theoretic method for extractive single document summarization. The method exploits information conveyed by topic and sentence entropies in the latent semantic space of the document to identify candidate sentences. Subsequently, it selects the summary sentences by optimizing the information content while delimiting summary length. *E-Summ* is an explainable, language-, domain- and collection- independent algorithm.

5.1. Sentence Scoring

Let X be a random variable with P(x) denoting the probability of occurrence of event X = x. Information associated with the event X = x is quantified as $I_X(x) = -log_2(P(x))$ and is referred as self-information (Goodfellow et al. (2016)). This definition asserts that a less likely event is more informative than a highly likely event. Accordingly, a sentence with the highest contribution (probability) in the topic has minimum self-information in that topic. Thus, intuitively a sentence with low self-information is more informative and hence a good representative of the topic. *E-Summ* algorithm uses this principled criterion for selecting *informative* sentences from *important* topics.

Let $\hat{\chi}_{ij}$ denote the event that sentence S_j participates in latent topic τ_i , and \hat{h}_{ij} be the probability of this event (Sec. 4.2). Using the notation for self-information, topic entropy in sentence space (Eq. 4) can be rewritten as

$$\Psi^{S}(\tau_{i}) = \sum_{j=1}^{n} \hat{h}_{ij} I(\hat{\chi}_{ij})$$
(5)

Likewise, let χ'_{ij} denote the event that latent topic τ_i contributes in sentence S_j and h'_{ij} be the probability of the event χ'_{ij} (Sec. 4.1). Equation 2 can therefore be rewritten in terms of self-information as follows.

$$\zeta^{\tau}(S_j) = \sum_{i=1}^{\prime} h'_{ij} I(\chi'_{ij})$$
(6)

Based on the ground rule that a sentence with low self-information is the good representative of a topic, *E-Summ* identifies candidates by choosing sentences with the least self-information from each latent topic and assigns a score as the sum of sentence entropy in topic space $(\zeta^{\tau}(S_j))$ and topic entropy in sentence space $(\Psi^{S}(\tau_i))$ as follows.

$$Score(S_j) = \zeta^{\tau}(S_j) + \Psi^S(\tau_i) \tag{7}$$

E-Summ selects summary sentences from the set of candidate sentences such

that the total score of the selected sentences is maximized for the pre-defined summary length. For this purpose, we use the classical *Knapsack* optimization algorithm. Given a set of items, each associated with weight and value, the algorithm selects a subset of items such that the total value of items is maximized for a constant capacity (weight) of the knapsack.

Each candidate sentence identified by *E-Summ* has two associated attributes - sentence length and score. Considering sentence length as item weight, score as item value, and required summary length as the capacity, the *Knapsack* algorithm selects sentences from the set of candidates to maximize the total score for the required summary length. Thus the algorithm maximizes the total information conveyed by chosen summary sentences.

Algorithm 3: E-Summ Algorithm
Input: Term-sentence matrix A, Number_of_topics r, Summ_Len \mathcal{L}
Output: Document Summary Summ
1 $W, H \leftarrow \operatorname{NMF}(A)$ // Decompose A into r topics
2 Calculate entropy $\Psi^S(\tau)$ for each topic // Using Eq.4
3 Sort topics in decreasing order of entropy
4 $Cand_Set \leftarrow \phi, Summ \leftarrow \phi$ // Init candidate set and summary
5 for $i \leftarrow 1$ to r do
$6 \qquad \tau_i \leftarrow \text{Select next highest entropy topic } \tau$
7 C \leftarrow Select the sentence with minimum $I(S, \tau_i)$
8 $Score(C) = \zeta^{\tau}(C) + \Psi^{S}(\tau_{i})$ // Use Eq.7
9 Add C to $Cand_Set$
10 end
11 $Summ \leftarrow Knapsack(Cand_Set, \mathcal{L})$
12 if $length(Summ) < \mathcal{L}$ then
13 $Rem_Sent \leftarrow Summ \setminus Cand_Set // candidates not in Summ$
14 Sort <i>Rem_Sent</i> in decreasing order of score

15 Select top scoring sentences to complete \mathcal{L}

```
16 end
```

Algorithm 3 presents the pseudo-code for the proposed *E-Summ* algorithm.

We pre-process document D by removing stop-words, punctuations and transform it to binary term-sentence matrix A. Input parameters to E-Summ are matrix A, number of latent topics r, and desired summary length.

The algorithm decomposes matrix A into two factor matrices W and H using NMF (step 1). In the interest of stability of NMF factor matrices, we use NNDSVD² initialization proposed by Boutsidis & Gallopoulos (2008). In step 2, the method calculates entropy of each latent topic in sentence space (Sec. 4.2). Next, for loop in steps 5 to 9, examines latent topics in descending order of their entropy and identifies the best representative sentence (with minimum self-information) for that topic. The algorithm appends the selected sentence to the set of candidates. Subsequently, in step 11, the *Knapsack* optimization algorithm is applied to maximize information content of the summary while delimiting the summary length.

In case the sentences selected by *Knapsack* algorithm do not complete the desired summary length, remaining candidates are considered in decreasing order of their score for inclusion in the summary (steps 12 to 16). However, when desired summary length is specified as number of sentences, application of *Knapsack* algorithm is omitted and top scoring candidates are selected for inclusion in summary.

E-Summ algorithm is an unsupervised document summarization method, which does not require external knowledge resources. It is generic, domainand collection- independent and does not use language tools at any stage. The algorithm is topic-oriented and hence is highly effective for documents, which have differentiable topics.

The algorithm is efficient with computational complexity $O(r(n+\mathcal{L}))$, where O(rn) is the time to extract candidate sentences and $O(n\mathcal{L})$ time is required to execute the knapsack algorithm using dynamic programming. The complexity is linear in the number of latent topics (r), number of sentences (n), and de-

 $^{^2 \, \}rm According$ to our experience with NNDSVD initialization, randomization is not completely eliminated.

sired summary length (\mathcal{L}) and excludes the complexity of non-negative matrix factorization (step 1). Though NMF is an NP-hard problem (Vavasis, 2010), efficient polynomial-time algorithms that use local search heuristic are commonly available in libraries.

5.2. Explainability of E-Summ

Non-negativity constraint on NMF factor matrices enhances interpretability of latent space and accentuates explainability of E-Summ algorithm. Given the summary generated by the algorithm, it is possible to retrace the selection process and justify inclusion of sentences in summary. We illustrate the procedure using the document shown in Fig. 2a, while decomposing it into four topics.

Example 2. We elucidate the transparency of proposed E-Summ method using the document of Example 1. Fig. 3a presents the matrix specifying probability of participation of topics in sentences and self-information of sentences in the document. The top component of element (i, j) denotes the probability of participation of topic τ_i in sentence $S_j(\hat{h}_{ij})$ and bottom component denotes the self-information of sentence S_j in topic τ_i $(I(S_j, \tau_i))$. The element with value 0 indicates that the sentence does not contribute in the topic. The two rows below the matrix show sentences' entropies and lengths respectively.

Fig. 3b shows summary of the document (Fig. 2a), with sentences listed in order in which they are selected by E-Summ. Fig. 3c shows the order of selection of candidate sentences. E-Summ algorithm starts with the topic of highest entropy, $\tau 4$ and selects its best representative sentence S11. Continuing the process with remaining topics (in order), the algorithm adds sentences S11, S1, S2 and S12 to the candidate set. Applying Knapsack algorithm on candidate sentences extracts S1, S2 and S11 for inclusion in summary by maximizing the total sentence score for summary limit of 100 words (Fig. 2d). However, total length of sentences S1, S2 and S11 is 79 words. Since desired summary length is not attained, E-Summ algorithm considers remaining candidate sentence (only S12 in this case) to complete the summary length. Figure 3: Explaining E-Summ summary for Document No. AP881118-0104 from DUC2002 data-set shown in Fig. 2a

(a) Matrix displaying probability distribution of topics in sentences (top) and self-information of sentences in topics (bottom), 0 indicates that the sentence does not contribute in the topic, $\Psi^{S}(\tau)$: topic entropy in sentence space. ℓ : Sentence Length

S1	S2	S3	S4	S5	S6	S7	S8	S9	S10	S11	S12	$\Psi^S(\tau)$
Г ⁰	$\tfrac{0.65}{0.63}$	$\frac{0.02}{5.95}$	$\frac{0.05}{4.35}$	$\frac{0.03}{4.92}$	$\tfrac{0.01}{6.80}$	$\frac{0.02}{5.49}$	0	$\tfrac{0.09}{3.55}$	$\frac{0.14}{2.87}$	0	ر 0	$ au_1(1.76)$
$\tfrac{0.50}{0.10}$	0	0	$\tfrac{0.04}{4.60}$	$\tfrac{0.02}{5.64}$	$\tfrac{0.33}{1.60}$	$\tfrac{0.08}{3.74}$	$\frac{0.03}{5.25}$	0	$\tfrac{0.01}{7.03}$	0	0	$\tau_2(1.80)$
0	0	0	$\tfrac{0.12}{3.06}$	0	$\tfrac{0.04}{4.55}$	0	0	0	$\frac{0.00}{7.98}$	0	$\tfrac{0.83}{0.26}$	$\tau_3(0.81)$
0	0	$\tfrac{0.29}{1.79}$	0	$\frac{0.15}{2.77}$	0	$\tfrac{0.10}{3.32}$	$\tfrac{0.01}{6.60}$	$\tfrac{0.01}{7.57}$	0	$\tfrac{0.45}{1.16}$	0	$\tau_4(1.88)$
$\begin{bmatrix} 0\\ 29 \end{bmatrix}$	$\begin{array}{c} 0 \\ 28 \end{array}$	$0.32 \\ 15$	$1.52 \\ 16$	$\begin{array}{c} 1.10 \\ 12 \end{array}$	$0.59 \\ 24$	$\begin{array}{c} 1.40 \\ 14 \end{array}$	0.88 7	$\begin{array}{c} 0.30 \\ 9 \end{array}$	$\begin{array}{c} 0.39 \\ 10 \end{array}$	$\begin{array}{c} 0 \\ 22 \end{array}$	$\begin{bmatrix} 0\\24 \end{bmatrix}$	$_{\ell}^{\zeta^{\tau}}(S)$

(b) E-Summ Summary

S11: Since Sept. 19, when he was confined to intensive care after vomiting blood, Hirohito has received 42 pints of blood in transfusions.

S1: Emperor Hirohito has lost nearly 40 pounds in the two months since he fell ill and now weighs only 66 pounds, a palace official was quoted as saying Friday.

S2: The 87-year-old emperor's condition weakened Friday, but doctors speculated that a scab had stopped internal bleeding in his upper intestinal area, said Imperial Household Agency spokesman Kenji Maeda.

S12: Palace officials have not given details on Hirohito's illness, and they would not comment on Japanese news reports that the emperor has pancreatic cancer.

(c) Explaining selection of candidate sentences. **Candidates**: Candidate sentences identified by E-Summ, ℓ : Sentence Length, Topics listed in decreasing order of entropy, $\mathbf{I}(\mathbf{S},\tau)$: Minimum self-information of sentence S in topic τ , **Score**(**S**): Sentence score (Eqn. 7)

Candidates	l	Topics	$I(S, \tau)$	Score (S)
S11	22	$ au_4$	1.16	1.88 (0.0 + 1.88)
S1	29	$ au_2$	1.00	$1.80 \ (0.0 + 1.80)$
S2	28	τ_1	0.63	1.76(0.0+1.76)
S12	24	$ au_3$	0.26	0.81 (0.0 + 0.81)

(d)	Justifying	selection	of	summary	sentences
-----	------------	-----------	----	---------	-----------

Knapsack sentences	S1, S2, S11
Maximum score	5.44
Length of Knapsack sentences	79 words
Sentence added to complete summary	S12

6. Experimental Design

In this section, we describe the experimental setup required for the performance evaluation of the proposed *E-Summ* algorithm. The algorithm is implemented in Python 3.7 using Natural Language Toolkit (NLTK), *textmining* package and *Scikit-learn* toolkit. All experiments are carried out on an Intel(R) Core(TM) i5-8265U CPU running Windows 10 OS with 8GB RAM.

6.1. Data-sets

We use four well known data-sets DUC2001³, DUC2002³, CNN⁴ and DailyMail⁴ to evaluate quality of summaries generated by *E-Summ* algorithm. DUC2001 and DUC2002 data-sets comprise of 308 and 533 documents respectively. Each document in these data-sets has 1 - 3 abstractive reference summaries of approximately 100 words. CNN and DailyMail data-sets are divided into training, validation and test sets with 92,579 (90,266/1,220/1,093) and 219,506 (196,961/12,148/10,397) documents respectively. Each document in these two data-sets is accompanied by one reference summary consisting of story highlights. Following previous research work (Narayan et al. (2018); Al-Sabahi et al. (2018); Zhou et al. (2018)), we extract three sentences for a CNN document summary and four sentences for a DailyMail document summary for comparative performance evaluation. Interestingly, all four data-sets consist of news articles. In order to establish the claim of domain independence of *E-Summ*, we evaluate the performance of *E-Summ* algorithm on well known CL-SciSumm 2016 data-set (Jaidka et al., 2016) for scientific document summarization.

6.2. Number of Latent Topics

Since *E-Summ* selects representative sentences from important topics in the latent semantic space, decomposing the document into optimal number of topics is critical to the quality of summary produced by the algorithm. In case

³http://duc.nist.gov

 $^{{}^{4}}$ CNN and DailyMail corpora contain news articles and were originally constructed by Hermann et al. (2015) for the task of passage-based question answering, and later re-purposed for the task of document summarization.

the number of sentences desired in summary is known, setting dimensionality of the latent semantic space is straightforward. For example, number of sentences desired for CNN/DailyMail data-sets summaries is three/four, respectively. Accordingly, we set the number of latent topics (r) to 3 for CNN data-set and 4 for DailyMail data-set, based on the assumption that each sentence briefs one topic. In other scenarios, finding the optimal number of latent topics is a tricky task because it is an unknown and complex function of writing style adopted by the author, desired length of the summary, and the background knowledge of the reader.

The number of topics in a document corresponds to the number of core concepts (topics) or ideas described in the document. Latent Dirichlet Allocation (LDA), which is a well-known generative probabilistic method for topic modeling, is unsuitable because it requires number of latent topics as an input parameter (Blei et al., 2003). Therefore, we propose to find the number of latent topics by employing a community detection algorithm as described below.

A concept (topic) in the document is communicated by a group of semantically related and frequently co-occurring terms. These groups manifest as communities in the co-occurrence graph of the document, wherefore identifying communities in this network can potentially reveal the optimal number of topics in the document. The idea of segmenting the document into latent topics using word co-occurrence network representation of the text has been endorsed in recent works on topic modeling (Kido et al., 2016; Dang & Nguyen, 2018; Gerlach et al., 2018).

Consider the term-sentence matrix A for document D. Then, $Q = AA^T$ is the term-term matrix for D, where element q_{ij} denotes the number of the times term t_i occurs with term t_j in the document. Considering matrix Qas the weighted adjacency matrix representation of the co-occurrence graph of D, application of community detection algorithm reveals the groups of terms related in the latent semantic space. Each group (community) maps to a topic discussed in the document. We use Louvain algorithm (Blondel et al., 2008) for detecting communities, a simple and fast algorithm to detect communities, and is based on the heuristic of optimizing modularity.

The number of communities and their sizes are specific to the content and writing style of the document. Longer documents often describe more ideas or topics and therefore reveal more communities compared to shorter documents. We found a healthy correlation of 0.70 between the document length and the number of communities in DUC2001 and DUC2002 (Fig. 4). The deviant behaviour of some documents in both data-sets is due to atypical content and writing style.

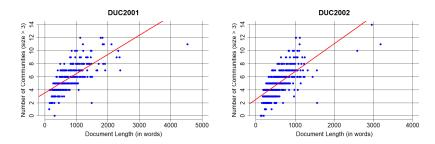


Figure 4: Correlation between number of communities and document length for DUC2001 and DUC2002 data-sets

The size of the community is suggestive of the extent of coverage of the topic in the document. Larger communities possibly span multiple sentences, forging strong candidature for inclusion in summary. On the other hand, smaller communities denote author ideas that are feeble and limited to fewer sentences. We consider a community of size less than four to be an artifact indicating spurious co-occurrence and do not recognize it as a valid topic.

The above stated heuristic sometimes results into inadequate number of communities to complete the summary (fewer than three⁵). In such a situation, the number of latent topics is computed by taking into account the required summary length and the average sentence length as follows.

$$r = \frac{\text{Required Summary Length}}{\text{Average Sentence Length}}$$
(8)

⁵We envisage that this threshold may vary with the desired summary length.

To summarize the above discussion, we recommend the following methods to determine the value of number of latent topics, r.

- (i) When the summary length is given as number of sentences, r is set to desired summary length.
- (ii) When the summary length is specified in number of words, r is computed using community detection method described above.
- (iii) When the community detection method results in an inadequate number of communities, r is computed using Eq. 8.

6.3. Competing Methods

To the best of authors' knowledge, no published work for single document extractive summarization evaluates performance on all four data-sets. For comparison with the state-of-the-art, we group algorithms based on the data-sets on which they are evaluated. Accordingly, for DUC2001 data-set, COSUM (Alguliyev et al. (2019)) and method by Saini et al. (2019) are used as competing methods and for DUC2002, CoRank+ (Fang et al. (2017)) and method by Saini et al. (2019) are used. Interestingly, no unsupervised method is evaluated on CNN and DailyMail data-sets. We, therefore, compare the performance of E-Summ against supervised methods for these two data-sets. We use our earlier work on NMF based document summarization as baseline performance (Khurana & Bhatnagar (2019)). E-Summ performance on scientific and generic articles is compared with recent algorithms detailed in Section 7.6.

6.4. Evaluation Metrics

ROUGE is the de-facto metric for qualitative assessment of automatic summarization algorithms, and ROUGE toolkit is the most commonly used software package for this purpose (Lin, 2004). ROUGE performs *content-based* evaluation by matching uni-grams, bi-grams and n-grams between system and reference (human-produced) summaries. It generates three metrics viz. recall, precision, and F-measure while evaluating system summary against reference summary.

Following previous studies, we compute recall metric for evaluating DUC2001, DUC2002 documents summaries and F-measure for evaluation of CNN, Daily-Mail documents summaries. All reported ROUGE scores are macro-averaged over the data-set. For each ROUGE metric, we use three variations viz. ROUGE-1 (R-1), ROUGE-2 (R-2) and ROUGE-L (R-L) for performance evaluation. R-1 finds overlapping uni-grams, R-2 identifies bi-grams, and R-L locates longest common n-gram between system and reference summaries.

Difference between the vocabularies of system and reference summaries underestimates the ROUGE score. Further, ROUGE does not work when reference summaries are not available. During the last two years, there has been a spurt in research related to metrics for summary quality (Peyrard, 2019b; Bhandari et al., 2020a; Huang et al., 2020; Vasilyev & Bohannon, 2020; Fabbri et al., 2020; Bhandari et al., 2020b). Most of these works have argued against the ROUGE metric because it fails to robustly match paraphrases resulting in misleading scores, which do not correlate well with human judgements (Zhang et al., 2019; Huang et al., 2020). Zhong et al. (2020a) argue that high semantically similarity with the source document is highly desirable for a good summary.

6.4.1. Semantic Similarity

The current churn in the summary quality evaluation metrics prompts us to employ semantic similarity as an additional measure. Typically, reference summaries are produced by humans and hence are abstractive⁶. Lin & Hovy (2002) observe low inter-human agreement of approximately 40% in single document summarization task and 29% in multi-document summarization task for DUC2001 data-set. The authors advocate evaluation against more reference summaries for higher confidence in the quality of extractive summaries.

Consequent to the above observations, we supplement our investigation by

 $^{^{6}\}mathrm{All}$ four data-sets commonly used for evaluation of extractive summarization systems sport abstractive summaries as reference.

evaluating system summaries using semantics based automatic evaluation measure proposed by Steinberger & Ježek (2012). This method evaluates system summaries w.r.t original document instead of reference summaries to mitigate the challenges related to - (i) few reference summaries, and (ii) difference in the vocabulary of system and reference summaries.

Steinberger & Ježek (2012) propose Latent Semantic Analysis (LSA) based content evaluation measure to evaluate a summary w.r.t the original document. LSA is a Singular Value Decomposition (SVD) based technique, which reveals latent semantic space of the document. We briefly describe the content-based LSA measure for summary evaluation below.

Given the binary term-sentence matrix $A_{m \times n}$, application of SVD yields $A = U \sum V^T$, where $U = [u_{ij}]$ is $m \times r$ term-topic matrix, $\sum = [\sigma_{ij}]$ is $r \times r$ diagonal matrix and V^T is a $r \times n$ topic-sentence matrix (here, $r = \min\{m, n\}$). The diagonal elements in \sum denote the importance of topics in descending order. For computing the importance of terms in latent space, the method computes matrix B as follows.

$$B_{m,r} = \begin{pmatrix} u_{11}\sigma_1^2 & u_{12}\sigma_2^2 & \cdots & u_{1r}\sigma_r^2 \\ u_{21}\sigma_1^2 & u_{22}\sigma_2^2 & \cdots & u_{2r}\sigma_r^2 \\ \vdots & \vdots & \ddots & \vdots \\ u_{m1}\sigma_1^2 & u_{m2}\sigma_2^2 & \cdots & u_{mr}\sigma_r^2 \end{pmatrix}$$

Each element b_{ij} in matrix B quantifies the contribution of term t_i weighted by the importance of the latent topic τ_j . The overall importance of t_i is computed as $|b_i| = \sqrt{b_{i1}^2 + b_{i2}^2 + \ldots + b_{ir}^2}$. The term vector for complete document is given as $\left[|b_1|, |b_2|, \ldots, |b_m| \right]^T$.

The term vector is computed for system summary and the original document. The cosine of angle between two resulting vectors represents semantic similarity between system summary and the original document.

We examine the efficacy of semantic similarity as a measure of automatic evaluation of summary quality. Using DUC2001 and DUC2002 data-sets, we

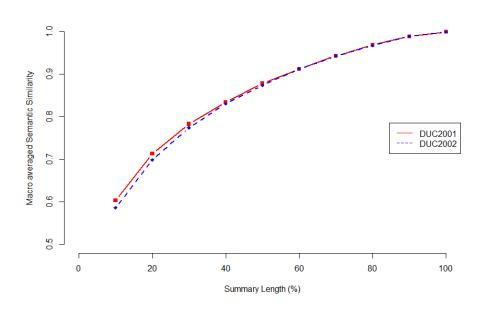


Figure 5: Macro-averaged semantic similarity of E-Summ summaries w.r.t corresponding original documents for summary length as percentage of document size (DUC2001 and DUC2002)

generate E-Summ summaries of varying lengths (10%, 20%, ..., 100% of original document) for each document. Next, we compute the semantic similarity of E-Summ summaries w.r.t original documents and plot the macro-averaged values in Fig. 5. It is clearly seen that increasing summary length improves semantic similarity, approaching 1 for 100% summary length. This experiment validates the efficacy of semantic similarity as a measure for evaluating quality of the summary.

7. Performance Evaluation

We report ROUGE scores of summaries, macro-averaged over all documents in the collection, along with respective standard deviations. We present datasetwise comparative evaluation of E-Summ algorithm in Sections 7.1 to 7.3, followed by quantitative assessment of E-Summ summaries using semantic similarity in Section 7.4. We substantiate the claim of language independence in

Section 7.5.

7.1. Performance on DUC2001 data-set

Table 3 shows results of comparative evaluation of E-Summ algorithm on DUC2001 data-set. To the best of our knowledge, no deep neural method for document summarization has been evaluated on DUC2001 data-set. This limits comparison of the performance evaluation of E-Summ algorithm with only unsupervised methods.

Table 3: Performance comparison of E-Summ algorithm for DUC2001 data-set based on ROUGE recall scores, reported along with standard deviation. Best performance is in bold-face.

		ROUGE-1	ROUGE-2	ROUGE-L
Baseline	NMF-TR (2019)	44.7 ± 0.1	15.9 ± 0.1	39.3 ± 0.1
Methods	NMF-TP (2019)	43.7 ± 0.1	15.6 ± 0.1	38.5 ± 0.1
Proposed Method	E-Summ	45.6 ± 0.1	15.71 ± 0.1	$\textbf{40.22} \pm 0.1$
Unsupervised	TextRank (2004)	43.71	16.63	38.77
Methods	LexRank (2004)	42.15	15.31	37.54
	COSUM (2019)	47.3	20.1	-
	Saini et al. (2019)	50.24	29.24	-

Table 3 shows that the quality of summaries generated by *E-Summ* algorithm is better than those generated by the baseline methods, TextRank (Mihalcea & Tarau, 2004) and LexRank (Erkan & Radev, 2004) methods except for slightly degraded R-2 performance. TextRank and LexRank are two classical algorithms⁷ for extractive document summarization and present strong baselines. Next, we choose two recent unsupervised methods, which co-incidentally formulate document summarization as an optimization problem. Both methods are collection- and domain- independent like *E-Summ*, but extensively use language tools.

The first method, COSUM, formulates document summarization as clustering based optimization problem and employs an adaptive differential evolution algorithm to solve it (Alguliyev et al. (2019)). The method identifies topics in the document and clusters sentences using k-means algorithm. Subsequently, it selects sentences from clusters using an objective function that maximizes cov-

⁷We use the implementation available at https://github.com/miso-belica/sumy.

erage and diversity in summary. The second method, proposed by Saini et al. (2019), employs multi-objective binary differential evolution based optimization strategy to generate document summary. The method simultaneously optimizes multiple summary attributes such as similarity of sentences with document title, position of summary sentences in the document, sentence length, cohesion, and coverage of summary. Both methods use variation of genetic approach to find a global optimum solution.

Table 3 reveals that recent competing methods (Saini et al. (2019); Alguliyev et al. (2019)) have higher R-1 and R-2 scores than *E-Summ* algorithm but do not report R-L score. Further, both methods require high computational effort to obtain the optimal solution. The average running time per document reported by Saini et al. (2019) for this data-set is 32 seconds (Page 20 of the reference), which *excludes* the time required for computation of sentence similarity. Running time for COSUM method is not reported by the authors. We noted that running time per document for *E-Summ* as 0.128^8 second for this data-set, averaged over five runs. This *includes* the time required to compute number of latent topics using community detection method and extraction of summary sentences using Knapsack algorithm.

7.2. Performance on DUC2002 data-set

Performance evaluation of *E-Summ* algorithm for DUC2002 data-set is presented in Table 4. Though the proposed algorithm performs comparably to the baseline methods, it has mixed performance compared to unsupervised and deep neural methods.

We observe that E-Summ algorithm performs better than both TextRank and LexRank methods except for R-2 performance of TextRank. Algorithm CoRank+, which is language independent like the E-Summ and uses a graph based approach, performs better than the proposed algorithm. CoRank+ augments sentence-sentence and word-sentence relationship in the document, which

 $^{^8\}mathrm{Reported}$ configuration of the machine used by Saini et al. (2019) is superior to the one used in our experiments.

		ROUGE-1	ROUGE-2	ROUGE-L
Baseline	NMF-TR (2019)	49.0 ± 0.1	21.5 ± 0.1	44.1 ± 0.1
Methods	NMF-TP (2019)	47.6 ± 0.1	19.7 ± 0.1	42.4 ± 0.1
Proposed Method	E-Summ	50.39 ± 0.1	21.16 ± 0.1	45.19 ± 0.1
Unsupervised	TextRank (2004)	48.33	22.54	43.75
Methods	LexRank (2004)	45.84	20.18	41.38
	CoRank+ (2017)	52.6	25.8	45.1
	COSUM (2019)	49.08	23.09	-
	Saini et al. (2019)	51.66	28.85	-
Deep Neural	NN-SE (2016)	47.4	23.0	43.5
Methods	SummaRuNNer (2017)	46.6 ± 0.8	23.1 ± 0.9	43.03 ± 0.8
	HSSAS (2018)	52.1	24.5	48.8
	DQN (2018)	46.4	22.7	42.9

Table 4: Performance comparison of the proposed method for DUC2002 data-set based on ROUGE recall scores reported along with standard deviation. Best performance is in boldface.

proves to be an advantageous strategy (Fang et al. (2017)). R-1 score of E-Summ is better than that of COSUM (Alguliyev et al. (2019)) method, while R-2 score is lower. Algorithm proposed by Saini et al. (2019) has better R-1 and R-2 performance compared to E-Summ algorithm. Though both COSUM and method by Saini et al. (2019) perform better than the proposed method, their edge over E-Summ is unclear in absence of evaluation report on other data-sets and R-L metric.

CoRank+ reports average running time per document for DUC2002 data-set to be 30 seconds (Sec. 4.3 of Fang et al. (2017)). Average running time per document reported by Saini et al. (2019) for this data-set is 20 seconds (Page 20 of the reference), excluding time to compute sentence similarity. *E-Summ* on an average summarizes a DUC2002 data-set document in 0.105 second including the time to compute number of latent topics and extracting summary sentences using Knapsack algorithm. The reported execution time is averaged over five runs.

It is also evident from Table 4 that between HSSAS (Al-Sabahi et al. (2018)) and *E-Summ*, former is the clear winner. However, compared to the other three methods (Cheng & Lapata (2016); Nallapati et al. (2017); Yao et al. (2018)), *E-Summ* has mixed performance. Considering that all four deep neural methods are trained and tuned on CNN/DailyMail data-set, their cross-collection performance is remarkable.

7.3. Performance on CNN and DailyMail data-sets

Table 5 presents the results of comparative evaluation of E-Summ algorithm on combined CNN and DailyMail data-sets. Performance of E-Summ is better than baseline NMF-TP method but lower than that of NMF-TR method. The reason is that E-Summ being a topic-oriented method, picks sentences from the most informative topics, while CNN and DailyMail documents being news articles, do not have clearly demarcated topics. Consequently, E-Summ suffers the disadvantage compared to NMF-TR, which being term-oriented (Sec. 7 of Khurana & Bhatnagar (2019)), is able to capture better summary sentences.

Table 5: Performance comparison of the proposed method for combined CNN and DailyMail data-sets based on ROUGE F-measure scores reported along with standard deviation. Best performance is in boldface.

		ROUGE-1	ROUGE-2	ROUGE-L
Baseline	NMF-TR (2019)	34.2 ± 0.1	13.2 ± 0.1	31.0 ± 0.1
Methods	NMF-TP (2019)	30.4 ± 0.1	10.9 ± 0.1	27.4 ± 0.1
Proposed Method	E-Summ	30.97 ± 0.1	10.94 ± 0.1	27.78 ± 0.1
Unsupervised	TextRank (2004)	31.88	11.80	28.74
Methods	LexRank (2004)	33.32	11.71	30.00
	NEUSUM (2018)	41.59	19.01	37.98
Deep Neural	REFRESH (2018)	40.0	18.2	36.6
Methods	HSSAS (2018)	42.3	17.8	37.6
	DQN (2018)	39.4	16.1	35.6
	BANDITSUM (2018)	41.5	18.7	37.6
	SemSim (2020)	44.72	21.46	41.53
	GSum (2021)	45.94	22.32	42.48

In absence of evaluation of recent unsupervised extractive single document summarization methods on CNN and DailyMail data-sets, we compare the performance of *E-Summ* with TextRank and LexRank algorithms. We also choose recent Neural summarization algorithms in this category - NEUSUM (Zhou et al., 2018), REFRESH (Narayan et al., 2018), HSSAS (Al-Sabahi et al., 2018), DQN (Yao et al., 2018), BANDITSUM (Dong et al., 2018), SemSim (Yoon et al., 2020) and GSum (Dou et al., 2021) for comparison.

Table 5 reveals that there is a marginal quality gap between E-Summ and TextRank and LexRank summaries. As expected, all deep neural methods demonstrate significantly better performance than E-Summ. We recognize that advances in deep neural methods have been a powerful driver of NLP research in recent years and have particularly benefited automatic text summarization on the benchmark data-sets. We discuss the insights gained from this experiment in Sec. 7.4 and Sec. 8. We report per document running time of E-Summ as 0.087 second, averaged over five runs. Recall that the required summary length for these data-sets is given as number of sentences. Consequently, community detection and Knapsack algorithms are omitted and E-Summ executes expeditiously.

7.4. Semantic Similarity with Original Document

In this section, we assess the quality of E-Summ summaries using contentbased semantic similarity method described in Sec. 6.4.1.

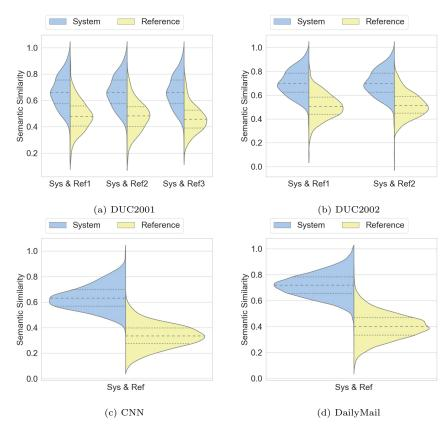


Figure 6: Comparison of semantic similarity of E-Summ and reference summaries w.r.t original document for four data-sets. Doc: Document, Sys: E-Summ Summary, Ref: Reference Summary

Semantic similarity of system (E-Summ) and reference summaries is com-

puted with respect to the original text for each document in all four data-sets. Plots in Figs. 6a to 6d show comparative distributions of similarity scores for system and reference summaries. The plots clearly reveal that for all data-sets the minimum, maximum, average, first and third quartile scores for reference summaries are lower than those for system summaries. It is therefore reasonable to conclude that *E-Summ* summaries carry higher semantic similarity w.r.t the complete document than the reference summaries for all four data-sets.

Table 6: Comparison of semantic similarity w.r.t original documents for four data-sets. Competing algorithms are: E-Summ (ES), TextRank (TR), LexRank (LR), LSARank (LS), BAN-DITSUM (BS), NEUSUM (NS), REFRESH (RF). '-' indicates that summaries are not available for the data-set.

	Extractive methods				Abstractive methods		
	ES	TR	LR	LS	BS	NS	RF
DUC2001	67.27	62.08	59.76	57.70	-	-	-
DUC2002	71.17	65.25	63.09	61.97	-	-	-
CNN	66.13	65.75	54.79	59.66	50.96	54.49	52.59
DailyMail	74.25	70.88	62.22	67.31	50.49	50.69	62.23

We also compare the semantic similarity of *E-Summ* summaries with three unsupervised methods and an equal number of neural methods. Unsupervised methods, TextRank and LexRank offer a strong baseline as evident by ROUGE results presented earlier (Tables 3 - 5). LSARank⁷ (Steinberger et al., 2004) is included for comparison because of its topic modelling based approach for summarization, which is similar to the approach followed by *E-Summ*. Three neural methods - BANDITSUM, NEUSUM, and REFRESH, which exhibit high ROUGE scores (Table 5) are included for comparison because of availability of their CNN & DailyMail summaries⁹.

It is evident from Table 6 that semantic similarity scores of *E-Summ* summaries are highest among extractive methods for DUC data-sets. *E-Summ* also beats all the methods for CNN and DailyMail data-sets. Evidently, *E-Summ* summaries capture more representative textual information than those generated by the selected competing methods.

 $^{^9 \}rm We$ used BANDITSUM, NEUSUM, REFRESH summaries of CNN and DailyMail datasets available at https://github.com/Yale-LILY/SummEval (Fabbri et al., 2020).

7.5. Language Independence of E-Summ

In this section, we substantiate the claim of language independence of E-Summ using the documents in two Indian languages (Hindi and Marathi) and three European languages (German, Spanish and French). All language documents, except Hindi, are sourced from Multiling¹⁰ data-sets. Multiling is a community-driven initiative to promote NLP research in languages other than English (Kubina et al., 2013; Giannakopoulos et al., 2015, 2017a).

India is a country with a diverse set of 22 official languages¹¹. Most of these languages have limited language resources for performing common NLP tasks. Developing technologies for these languages is a thrust area for Government in the country. We choose Hindi for investigating the language independence of E-Summ because it is the most-spoken¹² language in India, and also the official language¹³ alongside English. However, to the best of authors' knowledge no Hindi benchmark data-set is available for single document summarization. We also experiment with Marathi language documents, which is the official and spoken language in Maharashtra, a state situated in the south-west part of India. Marathi language documents for single document summarization are available in Multiling 2017 data-set.

We employ Google translate technology to scrutinize the capability of *E-Summ* for Hindi documents and present detailed results for two documents. We first convert the English document to Hindi, sentence-by-sentence, using Google translate. Next, we tokenize sentences, filter punctuation and stop-words¹⁴ to create a binary term-sentence incidence matrix of the translated document. We generate *E-Summ* summary of the translated document and translate the Hindi summary back to English for evaluation using the standard ROUGE toolkit and semantic similarity measure. Fig. 7 describes the pipeline to assess the per-

¹⁰http://multiling.iit.demokritos.gr/pages/view/1571/datasets

¹¹https://www.mha.gov.in/sites/default/files/EighthSchedule_19052017.pdf

¹²https://www.censusindia.gov.in/2011Census/C-16_25062018_NEW.pdf, Page-6

¹³http://www.mea.gov.in/Images/pdf1/Part17.pdf

¹⁴We use Hindi language stop-words list from https://github.com/taranjeet/ hindi-tokenizer/blob/master/stopwords.txt (Kunchukuttan, 2020).

formance of E-Summ algorithm for Hindi documents. This somewhat quirky sequence of steps allows summarization of an English document in any language using E-Summ algorithm and quantitatively assess the summary quality. Admittedly, the noise introduced in two back-to-back machine translations is expected to degrade the resulting quality scores.

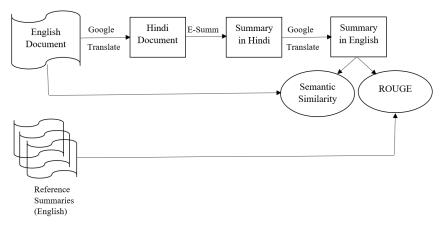


Figure 7: Pipeline for creating Hindi summaries from English documents and evaluating summary quality

We select two documents from DUC2002 data-set (Document FBIS4-42178 and AP890606-0116), each with two reference summaries. The documents were selected because of their diverse R-L scores (83.17 and 29.29, respectively). Table 7 presents the result of the experiment. Rows 1 - 3 show the lengths of the generated summaries, Row 4 specifies the lengths of the two reference summaries. Rows 5 and 6 show ROUGE scores of the Hindi summaries translated to English and *E-Summ* summaries of the original documents, respectively. Rows 7 - 9 show semantic similarity with original document for Hindi translated to English, *E-Summ* English, and reference summaries.

As expected, the quality of translated Hindi summaries¹⁵ for two documents is lower than those of corresponding English summaries using both semantic similarity and ROUGE score. Two successive machine translations alter the

 $^{^{15}\}mathrm{The}$ original documents and summaries are presented in Appendix A.1.

Row		FBIS4-42178	AP890606-0116						
	Summary Length (in words)								
1	E-Summ Hindi Summary	127	104						
2	Translated English Summary	96	90						
3	E-Summ English Summary	123	116						
4	Reference Summaries	99/100	103/103						
	ROUG	ROUGE (R-1/ R-2/ R-L)							
5	Translated English Summary	72.28/39.0/71.29	21.21/3.06/18.18						
6	E-Summ English Summary	85.15/58.0/83.17	31.31/6.12/29.29						
	Semantic Simi	Semantic Similarity with Document (in %)							
7	Translated English Summary	73.87	51.22						
8	E-Summ English Summary	93.99	63.65						
9	Reference Summaries	66.26/77.22	31.40/31.13						

Table 7: Performance evaluation of E-Summ summaries of two DUC2002 documents translated to Hindi following the protocol shown in Fig. 7.

vocabulary resulting in lower lexical overlap with reference summaries and diminish semantic similarity with the original document. Reduction in summary lengths due to translation (Rows 1 and 2) further degrades the performance compared to E-Summ English summaries. These experiments assert competence of E-Summ algorithm to summarize a non-English a document with reasonable quality scores.

Multiling 2017 data-set (Giannakopoulos et al., 2017b) contains thirty Marathi language documents with corresponding summary lengths. We pre-process these documents by tokenizing sentences¹⁶, filtering punctuation and removing stopwords¹⁷ to create the binary term-sentence incidence matrix for each document and apply *E-Summ* algorithm. Since there are no gold standard summaries available, we assess the summary quality by finding the semantic similarity with the original text. The average semantic similarity of *E-Summ* summaries with the original document is found to be 89%. *E-Summ* summaries of Marathi documents with best and least performance are presented in Appendix A.2.

We further experiment with three European languages - German, Spanish and French to scrutinize the language-independence feature of E-Summ algorithm. We consider the test set documents in Multiling 2013 data-set for the

¹⁶We use sentence tokenizer and word tokenizer implementation from https://github.com/ anoopkunchukuttan/indic_nlp_library.

¹⁷We use Marathi language stop-words list from https://github.com/stopwords-iso/ stopwords-mr/blob/master/stopwords-mr.txt.

	GERMAN						
	ROUGE-1	ROUGE-2	ROUGE-L	SS_{doc}			
E-Summ	26.79	3.76	23.50	41.35			
Multiling 2013 Best	34.00	4.00	-	-			
TextRank	24.81	4.05	21.64	40.40			
Lead-3	17.17	2.56	14.97	29.12			
	SPANISH						
	ROUGE-1	ROUGE-2	ROUGE-L	SS_{doc}			
E-Summ	42.47	9.35	37.81	61.86			
TextRank	39.70	8.89	35.14	59.00			
Lead-3	17.12	4.72	15.64	39.43			
	FRENCH						
	ROUGE-1	ROUGE-2	ROUGE-L	SS_{doc}			
E-Summ	41.26	9.03	35.60	58.92			
TextRank	37.12	8.56	32.57	56.36			
Lead-3	17.40	4.43	15.27	37.15			

Table 8: Performance of E-Summ on German, Spanish and French documents in Multiling 2013 data-set. SS_{doc} : Semantic similarity, '-': Not reported or summaries not available.

three languages, each having thirty documents along with the gold standard reference summaries. We compare the ROUGE and semantic similarity of *E-Summ* summaries with those of TextRank and Lead-3, both of which offer strong baseline performances. Following the ROUGE evaluation criteria used in Multiling 2013 shared task (HSS scoring), we truncate the length of system summaries to the length of gold standard reference summaries. Of the three European languages used for our experiments, the participant systems of Multiling 2013 report results only for German language documents. Accordingly, we compare the performance of German test set documents with the winning ROUGE scores of Multiling 2013 (Kubina et al., 2013). Due to the non-availability of results and summaries for Spanish and French documents, we compare the ROUGE performance with TextRank and Lead-3.

Table 8 presents the comparative performance evaluation of *E-Summ* algorithm for the three languages. We observe that *E-Summ* exhibits weak performance compared to the winners of Multiling 2013 for German (System AIC for ROUGE-1 in Fig. 1 and System MD1 for ROUGE-2 in Fig. 2 of Kubina et al. (2013)). However, ROUGE performance of *E-Summ* is better than TextRank and Lead-3 algorithms for the three languages, except for slight degradation in ROUGE-2 score for German language documents. We also note higher values of semantic similarity scores of *E-Summ* summaries compared to TextRank and

Lead-3 summaries.

7.6. Domain Independence of E-Summ

We summarize science articles and generic documents to substantiate the claim of domain independence of E-Summ algorithm.

We use articles from CL-SciSumm Shared Task data-sets 2016 - 2020 (Jaidka et al., 2016, 2017, 2019; Chandrasekaran et al., 2019, 2020), each split into training, development, and test sets. Each article is accompanied by three types of summaries - (i) abstract, written by the author of the paper, (ii) community summary, created using citation spans of the paper, and (iii) human-written summaries by the annotators. We evaluate the performance of E-Summ on the test sets w.r.t human written reference summaries of these documents. Based on the earlier empirical observation that Abstract, Introduction, and Conclusion sections of the scientific articles are germane for summary (Kavila & Radhika, 2015; Cachola et al., 2020), we selectively target these sections for generic, concise, and informative sentences to be included in summaries.

Columns 2 and 3 in Table 9 present 2-F and SU4-F ROUGE scores of *E-Summ* summaries against the published scores of the best algorithm for each year. We report SOTA performance (Yasunaga et al., 2019) on CL-SciSumm 2016 test set. Despite the absence of training and extraneous knowledge, *E-Summ* performs better than the base model trained over thirty documents. However, the performance of the model trained over 1000 documents is significantly superior, confirming the importance of large training sets for high quality performance of neural summarization methods.

For CL-SciSumm 2017 data-set, performance of E-Summ is lower than the best scoring system proposed by Huang (2017). The winning method employs statistical features, estimate feature weights and ensure non-redundancy using Determinantal Point Processes (DPPs) based sentence sampling to select sentences for summary. The test sets for CL-SciSumm 2018 - 2020 are same, and hence there is one row for E-Summ performance. Winning system for CLSciSumm 2018 (Bravo et al., 2018) beats E-Summ. The method employs

Table 9: Performance comparison of E-Summ for CL-SciSumm 2016-2020 test sets. 2-F: F-score ROUGE-2, SU4-F: F-score ROUGE-SU4. Best performance is shown in boldface. '-': score not reported, * base model trained on 30 documents, ** best model trained on 1000 documents.

CL-SciSumm 2016	2-F	SU4-F
E-Summ	24.11	16.32
Yasunaga et al. (2019)*	18.46	12.21
Yasunaga et al. (2019)**	31.54	24.36
CL-SciSumm 2017		
E-Summ	25.45	18.60
CIST (Huang, 2017; Jaidka et al., 2017)	27.50	17.80
	Test set	s for 2018-2020 are same.
CL-SciSumm 2018		
E-Summ	25.53	20.75
LaSTUS/TALN+INCO (Bravo et al., 2018; Jaidka et al., 2019)	28.80	24.00
CL-SciSumm 2019		
CIST (Li et al., 2019; Chandrasekaran et al., 2019)	27.80	20.00
CL-SciSumm 2020		
AUTH (Chandrasekaran et al., 2020)	22.00	-

convolutional neural network to learn relation between context based document features, and uses likelihood based scoring function. The dip in the performance of winning systems for CL-SciSumm 2019 and CL-SciSumm 2020 is unexpected. Li et al. (2019) employ statistical feature model and neural language model to extract summary sentences using DPP sampling. Gidiotis et al. (2020) follow an abstractive summarization technique using PEGASUS model pre-trained on the arXiv data-set and generate the summary of scientific article based on abstract and cited text spans.

Admittedly, summaries generated by the best model proposed by (Huang, 2017; Bravo et al., 2018; Li et al., 2019; Yasunaga et al., 2019) are significantly better than those produced by *E-Summ*. However, frugality in terms of human curated knowledge makes *E-Summ* particularly attractive for summarizing new research articles with little or no citation information available.

WikiHow is a large scale data-set consisting of article-summary pairs prepared from an online knowledge base, written by different human authors and covering a wide range of topics with diverse writing styles (Koupaee & Wang, 2018). The data-set is divided into training, validation and testing sets consisting of 1, 68, 126/6, 000/6, 000 documents respectively. Following previous works (Zhong et al., 2020b; Dou et al., 2021), we extract four sentences for *E-Summ* summaries of WikiHow documents.

Table 10: Performance comparison of the proposed method for WikiHow test set based on ROUGE-F scores. Best performance is in **boldface**. E: Extractive methods, A: Abstractive methods.

Type		ROUGE-1	ROUGE-2	ROUGE-L
	E-Summ	25.72	6.44	23.63
	MatchSum (Zhong et al., 2020b)	31.85	8.98	29.58
E	CUPS (Desai et al., 2020)	30.94	9.06	28.81
	LFIP-SUM (Jang & Kang, 2021)	24.28	5.32	18.69
А	BART (Lewis et al., 2019)	41.46	17.80	39.89
A	GSum (Dou et al., 2021)	41.74	17.73	40.09

Table 10 presents comparative evaluation of *E-Summ* with recent methods evaluated on WikiHow data-set. BART and GSum exhibit SOTA performance on this data-set. Bert based extractive neural summarization methods (Zhong et al., 2020b; Desai et al., 2020) lose by a wide margin of $\approx 10\%$. LFIP-SUM and *E-Summ* have comparable performance, which is clearly weak. LFIP-SUM is an unsupervised extractive summarization method, which formulates summarization as an integer linear programming problem based on pre-trained sentence embeddings and uses Principal Component Analysis for sentence importance and extraction.

Since, WikiHow summaries are highly abstractive with average compression ratio of 2.38% (Koupaee & Wang, 2018), abstractive summarization methods are expected to score much better than extractive methods. High extent of abstraction and lexical variability in WikiHow gold standard reference summaries inevitably lower ROUGE performance of extractive summarization methods as revealed by our investigation.

8. Discussion

This section presents an insightful analysis of the consolidated results presented in the previous section (Tables 3 - 10).

State-of-the-art in Document Summarization

The vast majority of extractive, non-neural summarization algorithms use four data-sets for performance evaluation, exhibiting an interesting pattern. Unsupervised summarization methods majorly evaluate performance on DUC data-sets (Fang et al. (2017); Alguliyev et al. (2019); Saini et al. (2019) among other

recent works), while deep neural summarization methods use CNN and Daily-Mail data-sets. However, some neural methods train on CNN and DailyMail data-sets and test performance on DUC2002 considering it as out-of-domain data-set (Cheng & Lapata (2016); Nallapati et al. (2017); Zhou et al. (2018); Dong et al. (2018); Al-Sabahi et al. (2018)). Recently added NEWSROOM data-set (Grusky et al., 2018) consisting of news articles and corresponding human written reference summaries are gradually gaining popularity among summarization research community.

Table 11 lists performance scores of *E-Summ* algorithm and the winner for each data-set, thereby recording the gap between *E-Summ* and best performance in terms of ROUGE scores. Entries marked '-' indicate missing evaluation of the algorithm, and '*' indicates that the algorithm is not the top-scorer for the corresponding data-set.

Table 11: Consolidated results for all four data-sets. R-1: ROUGE-1, R-2: ROUGE-2, R-L: ROUGE-L. * denotes that algorithm is not top-scorer. -: Not Reported.

	DUC2001			DUC2002			CNN & DailyMail		
	R-1	R-2	R-L	R-1	R-2	R-L	R-1	R-2	R-L
E-Summ	45.6	15.71	40.22	50.39	21.16	45.19	30.97	10.94	27.78
CoRank+ (2017)	-	-	-	52.6	*	*	-	-	-
Saini et al. (2019)	50.24	29.24	-	*	28.85	-	-	-	-
HSSAS (2018)	-	-	-	*	*	48.8	*	*	*
GSum (2021)	-	-	-	-	-	-	45.94	22.32	42.48

GSum (Dou et al., 2021) delivers state-of-the-art performance (all three ROUGE scores) for one data-set. The method uses pre-trained BART with additional guidance as input to control the output. Notably, the selective presentation of evaluation results for data-sets makes fair comparison of algorithms difficult. Under the present circumstances, a method can at best be designated *state-of-the-art* for a *specific data-set*. It is reasonable to conclude that state-of-the-art for generic extractive summarization is yet to be achieved.

E-Summ algorithm, which is well-grounded in information theory, generates summaries with high semantic similarities, even though it suffers from relatively lower lexical matching measured by ROUGE metric. We believe that information theoretic methods like E-Summ have a high potential to evolve and occupy space in the bouquet of summarization algorithms.

Deep Neural Vs. Non-neural methods

Experiments reported in Sec. 7 show that ROUGE scores of summaries generated by deep neural methods are generally higher for all data-sets, suggesting that these methods hold more promise than their unsupervised counterparts.

Understandably, the advantage comes with a price of long model training time and training-data preparation time for neural methods. Dependence on language models, domain- and collection dependence, lack of transparency, and interpretability are ancillary costs of these methods. Furthermore, high ROUGE score performance exhibited by recent neural methods for *specific data-sets* gives an inkling of weak summarization abilities of these methods akin to weak AI.

Though neural methods easily beat *E-Summ* algorithm, *E-Summ* establishes the promise of information theoretic approach for unsupervised extractive document summarization. Vanilla *E-Summ* can be bolstered by effective sentence selection methods to tear apart distracting topics and reveal semantically most relevant sentences. Some interesting ideas that can fortify *E-Summ* include DPP for sentence selection (Huang, 2017; Li et al., 2019), graph-based methods for sentence selection (Zheng & Lapata, 2019; Gupta et al., 2019), multiobjective optimization for sentence selection (Saini et al., 2019; Mishra et al., 2021), BART for abstraction (Chaturvedi et al., 2020; Dou et al., 2021), using embedding based similarity for reducing redundancy (Hailu et al., 2020; Zhong et al., 2020b) etc.

Comparison of Document Summarization Applications

Applications of text summarization have been rising monotonically and will continue to do so in the foreseeable future. There exists a considerable demand for summarization tools in diverse *domains* and *genres*, and more so in the context of *purpose* (Kanapala et al. (2019)). Existing summarization methods do not take cognizance of either genre or purpose, thereby missing salient cues exposed by structure, writing style, vocabulary, etc. They also are oblivious to the requirement of different types of summaries based on evolving user's needs (Lloret & Palomar (2012)).

Most existing deep neural summarization methods are trained on documents belonging to the genre "news" and their performance over scientific articles, literary documents, blogs and web pages, reports, letters and memos, etc. is yet to be examined. However, once trained appropriately, deep neural methods hold high promise for high precision summarization of scholarly documents in science, technology, social science, law and international relations, etc. Unsupervised summarization methods like COSUM, CoRank+, *E-Summ* etc. are independent of collection, with the design inspired by intuitive ideas for summarization by humans, and backed by sound computational techniques. Consequently, they are expected to exhibit more predictable performance across genres.

On-the-fly summarization for web documents is one of the most desired text analytics tasks in the current era. With deeper penetration of digital services, improving literacy rates, advancing language technology, more people are accessing the internet to stay connected via online social networks, to communicate in office and personal domains, satisfy their knowledge needs, etc. Summarization integrated with browsers may become as commonplace as language translation tools over time. To meet this requirement, it is pragmatic to develop language agnostic, lean, and fast methods capable of summarizing generic documents. Recently, Dhaliwal et al. proposed a device based model that employs character-level neural architecture for extractive text summarization (Dhaliwal et al., 2021). So far, real time on-device summarization is an un-chartered territory and we envisage rapid developments in this direction.

Personalized Summary

A summary is *informative* for a user if it adds to her personal knowledge. Peyrard claims that once the reader's background knowledge is modeled, it can be blended with an information-theoretic framework to generate informative personalized summaries (Peyrard, 2019a). Generating user-centric summaries entails capturing user background knowledge (\mathbf{K}) in terms of semantic units and identifying those that maximize *relevance* and minimize *redundancy*. Minimizing KL-Divergence between the distribution of the semantics units in the summary (\mathbf{S}) and original document (\mathbf{D}) addresses *relevance* and *redundancy*, while the amount of new information contained in a summary is given by the cross-entropy between \mathbf{K} and \mathbf{S} . This is a promising line of research and requires addressing additional challenges in the area human-computer interactions.

Limitations of E-Summ

E-Summ is an efficient algorithm to generate extractive summaries without any dependence on extraneous knowledge and with no training, tuning and feature selection overheads. Besides, the method holds the promise of domain and language independence.

Table 12: Execution time for twelve documents from DUC2002 data-set. NMF: time for matrix factorization, Knapsack: time for sentence selection using Knapsack algorithm, Total: total time for execution of E-Summ algorithm. m: number of terms, n: number of sentences in the document. Reported times are in seconds.

	Doc	ument Statist	ics	Execution Time			
	Size (KB)	A $(m \times n)$	#topics	NMF	Knapsack	Total	
LA080890-0078	1	(106×12)	2	5.490E-03	1.128E-04	1.894E-02	
AP900807-0029	2	(183×23)	2	5.295E-03	1.066E-04	3.063E-02	
WSJ880412-0015	3	(258×28)	6	1.309E-02	1.150E-04	4.013E-02	
WSJ870122-0100	4	(288×33)	5	1.189E-02	6.309E-05	4.724E-02	
LA102389-0075	5	(342×53)	9	2.086E-02	3.768E-04	7.623E-02	
WSJ891019-0086	6	(375×42)	7	2.147E-02	1.140E-04	6.776E-02	
FT943-3897	7	(493×56)	6	1.253E-02	9.730E-05	7.727E-02	
LA012090-0110	8	(410×66)	7	2.448E-02	1.380E-04	9.202E-02	
WSJ881004-0111	10	(649×64)	2	1.096E-02	4.385E-05	9.746E-02	
LA101590-0066	16	(911×147)	10	5.808E-02	4.489E-04	2.948E-01	
LA042789-0025	17	(984×188)	14	5.122E-02	9.550E-04	3.473E-01	
LA011990-0091	20	(987×173)	11	5.289E-02	5.216E-04	3.399E-01	

Intuitively, a long document would generate a high dimensional term-sentence matrix and a higher number of latent topics, raising the memory requirement and computational expense of NMF. To investigate the scalability of *E-Summ*, we select twelve documents of different lengths from DUC2002 data-set, and note the size of term-sentence matrix, number of topics and break-up of time for factorization and sentence selection (Table 12). It is evident that dimensions of term-sentence matrix and number of latent topics increase with size of the document, as expected. However, the computational expense of NMF does not increase significantly with the size of the input matrix, thanks to efficient NMF solvers. Since the size of summary is small and same (100 words) for all documents, execution time for Knapsack algorithm is negligible and nearly same for all documents. However, *E-Summ* algorithm suffers from following two limitations.

(i) Long Summaries: E-Summ is not suitable for generating long summaries. Extracting a long summary requires solution for large size knapsack resulting in high execution cost of Knapsack algorithm. We generate summaries of varying lengths for the longest document (LA011990-0091 - 3181 words) in DUC2002 data-set, and observe the timing for execution of Knapsack algorithm. Table 13 reveals that if long summaries are required than sentence selection by Knapsack algorithm is the bottleneck.

Table 13: Execution time of Knapsack algorithm (in seconds) for document no. LA011990-0091 in DUC2002 data-set for different summary lengths (L).

L (words)	100	200	300	400	500	600	700
Knapsack	5.216E-04	1.091E-03	1.309E-03	1.268E-03	1.637E-01	4.050E + 00	1.585E + 02
Total	3.399E-01	3.509E-01	3.456E-01	3.469E-01	6.860E-01	4.680E + 00	1.592E + 02

(ii) Highlight Extraction: E-Summ is not suitable for generating highlights or TLDR summaries. This is evident from the weak results on WikiHow and CNN/Daily mail data-sets, both of which have abstracted highlights of the articles. Scope of summarization methods is subtly different from that of highlights generation task. While both are expected to have document wide coverage, summary of an article is expected to be smooth and coherent, whereas highlights are short sentences that provide a focused overview of the article. The two have been recognized as two independent tasks with contrasting objectives, particularly in the context of scientific articles (Cagliero & La Quatra, 2020). Extractive summarization methods are not suitable for highlight generation, and need to be blended with abstractive summarization models.

9. Conclusion

In this paper, we propose an information theoretic approach for unsupervised, extractive single document summarization. We decompose the binary term-sentence matrix for a document using non-negative matrix factorization and adopt probabilistic perspective of the resulting factor matrices. We extract probability distributions of sentences and topics in latent space, the principal semantic units constituting the document. We then leverage entropy of topics and sentences for generation of the document summary. The proposed *E-Summ* algorithm is domain-, collection-independent and is agnostic to the language of the document. Moreover, the method is explainable and fast enough to meet real-time requirements for on-the-fly summarization of web documents in languages other than English.

We present a comprehensive performance analysis of the proposed method on four well-known public data-sets and present the results dataset-wise. The reported experiments reveal that the combination of NMF and information theory begets advantages of speed and transparency but falls short of comparative performance measured by ROUGE score. Since all gold-standard summaries are abstractive (human generated), ROUGE score measurement for extractive summary has assurance deficit. We proceed to measure semantic similarity of *E-Summ* summary with the complete document and observe that it is higher than that of the reference summaries for all data-sets.

Encouraged by our results in Sec. 7.6, we present *E-Summ* summaries of 150^{18} words for two key sections of this article in Fig. 8. We remove mathematical equations, figures and tables, and determine the number of latent topics using community detection method (Sec. 6.2). Sentences, in summary, are presented in the order in which they appear in the article. We leave it to the reader to judge the quality of summary.

10. Acknowledgement

We sincerely thank the anonymous reviewers for their valuable and constructive feedback, which has led to substantial improvement in the quality of paper. We also thank the authors of winning teams of CL-SciSumm Shared task 2018

 $^{^{18}}$ Summary length of both the sections is slightly long because the last sentence selected for summary overshoots the summary length.

Figure 8: E-Summ summary of Sections 1 and 5 of the present article

(a) 173 words summary of Section 1 (Introduction) : Semantic similarity - 78.41

Exponential growth in textual information available online has spurred the need for automatic processing of text for various tasks that humanity performs on computing devices.

Proposed more than six decades ago by Luhn, modest progress in the area of automatic summarization is evident by moderate scores achieved by sophisticated deep neural methods.

The author further argues that community has exerted over crafting algorithms to improve performance evaluation scores on the benchmark data sets, thereby limiting progress in the science of automatic extractive document summarization. Peyrard contends that the notion of importance unifies non redundancy, relevance and informative-

Peyrard contends that the notion of importance unifies non redundancy, relevance and informativeness, the summary attributes hitherto addressed by the research community in an adhoc manner. Admitting sentences and topics as crucial semantics units for document summarization, we present an in depth analysis of sentence and topic entropy in latent semantic space revealed by Non negative Matrix Factorization.

We also evaluate algorithmic summary quality by computing its semantic similarity with the complete document and show that the reference summaries have relatively less semantic overlap compared to E-Summ summaries.

(b) 185 words summary of Section 5 (Generating Informative Summary) : Semantic similarity - 88.10

In this section, we propose an unsupervised algorithm called E-Summ, which is an information theoretic method for extractive single document summarization.

Based on the ground rule that a sentence with low self information is the good representative of a topic, E-Summ identifies candidates by choosing sentences with the least self information from each latent topic and assigns a score as the sum of sentence entropy in topic space and topic entropy in sentence space as follows.

Considering sentence length as item weight, score as item value, and required summary length as the capacity, the Knapsack algorithm selects sentences from the set of candidates to maximize the total score for the required summary length.

Subsequently, in step 11, the Knapsack optimization algorithm is applied to maximize information content of the summary while delimiting the summary length.

However, when desired summary length is specified as number of sentences, application of Knapsack algorithm is omitted and top scoring candidates are selected for inclusion in summary.

Though NMF is an NP hard problem , efficient polynomial time algorithms that use local search heuristic are commonly available in libraries.

and 2019 for sharing the summaries.

11. References

References

- Al-Sabahi, K., Zuping, Z., & Nadher, M. (2018). A hierarchical structured self-attentive model for extractive document summarization (hssas). *IEEE Access*, 6, 24205–24212.
- Alguliev, R. M., Aliguliyev, R. M., Hajirahimova, M. S., & Mehdiyev, C. A. (2011). Mcmr: Maximum coverage and minimum redundant text summarization model. *Expert Systems with Applications*, 38, 14514–14522.
- Alguliyev, R. M., Aliguliyev, R. M., Isazade, N. R., Abdi, A., & Idris, N. (2019). Cosum: Text summarization based on clustering and optimization. *Expert Systems*, 36, e12340.
- Bhandari, M., Gour, P., Ashfaq, A., & Liu, P. (2020a). Metrics also disagree in the low scoring range: Revisiting summarization evaluation metrics. arXiv preprint arXiv:2011.04096, .
- Bhandari, M., Gour, P., Ashfaq, A., Liu, P., & Neubig, G. (2020b). Re-evaluating evaluation in text summarization. arXiv preprint arXiv:2010.07100, .
- Blei, D. M., Ng, A. Y., & Jordan, M. I. (2003). Latent dirichlet allocation. Journal of machine Learning research, 3, 993–1022.
- Blondel, V. D., Guillaume, J.-L., Lambiotte, R., & Lefebvre, E. (2008). Fast unfolding of communities in large networks. *Journal of statistical mechanics:* theory and experiment, 2008, P10008.
- Boutsidis, C., & Gallopoulos, E. (2008). Svd based initialization: A head start for nonnegative matrix factorization. *Pattern Recognition*, 41, 1350–1362.

- Bravo, À., Chiruzzo, L., Saggion, H. et al. (2018). Lastus/taln+ inco@ clscisumm 2018-using regression and convolutions for cross-document semantic linking and summarization of scholarly literature. In *BIRNDL@ SIGIR*.
- Cachola, I., Lo, K., Cohan, A., & Weld, D. S. (2020). Tldr: Extreme summarization of scientific documents. arXiv preprint arXiv:2004.15011, .
- Cagliero, L., & La Quatra, M. (2020). Extracting highlights of scientific articles: A supervised summarization approach. *Expert Systems with Applications*, 160, 113659.
- Chandrasekaran, M. K., Feigenblat, G., Hovy, E., Ravichander, A., Shmueli-Scheuer, M., & de Waard, A. (2020). Overview and insights from the shared tasks at scholarly document processing 2020: Cl-scisumm, laysumm and longsumm. In *Proceedings of the First Workshop on Scholarly Document Processing* (pp. 214–224).
- Chandrasekaran, M. K., Yasunaga, M., Radev, D., Freitag, D., & Kan, M.-Y. (2019). Overview and results: Cl-scisumm shared task 2019. arXiv preprint arXiv:1907.09854, .
- Chaturvedi, R., Dhani, J. S., Joshi, A., Khanna, A., Tomar, N., Duari, S., Khurana, A., Bhatnagar, V. et al. (2020). Divide and conquer: From complexity to simplicity for lay summarization. In *Proceedings of the First Workshop on Scholarly Document Processing* (pp. 344–355).
- Cheng, J., & Lapata, M. (2016). Neural summarization by extracting sentences and words. arXiv preprint arXiv:1603.07252, .
- Dang, T., & Nguyen, V. T. (2018). Commodeler: Topic modeling using community detection. In *EuroVA@ EuroVis* (pp. 1–5).
- Desai, S., Xu, J., & Durrett, G. (2020). Compressive summarization with plausibility and salience modeling. arXiv preprint arXiv:2010.07886, .

- Dhaliwal, M., Kumar, R., Rungta, M., Tiwari, H., & Vala, V. (2021). On-device extractive text summarization. In 2021 IEEE 15th International Conference on Semantic Computing (ICSC) (pp. 347–354). Los Alamitos, CA, USA: IEEE Computer Society.
- Dong, Y., Shen, Y., Crawford, E., van Hoof, H., & Cheung, J. C. K. (2018). Banditsum: Extractive summarization as a contextual bandit. arXiv:1809.09672,
- Dou, Z.-Y., Liu, P., Hayashi, H., Jiang, Z., & Neubig, G. (2021). Gsum: A general framework for guided neural abstractive summarization. In Proceedings of the 2021 Conference of the North American Chapter of the Association for Computational Linguistics: Human Language Technologies. Association for Computational Linguistics.
- Erkan, G., & Radev, D. R. (2004). Lexrank: Graph-based lexical centrality as salience in text summarization. Journal of artificial intelligence research, 22, 457–479.
- Ermakova, L., Cossu, J. V., & Mothe, J. (2019). A survey on evaluation of summarization methods. *Information processing & management*, 56, 1794– 1814.
- Fabbri, A. R., Kryściński, W., McCann, B., Xiong, C., Socher, R., & Radev, D. (2020). Summeval: Re-evaluating summarization evaluation. arXiv preprint arXiv:2007.12626, .
- Fang, C., Mu, D., Deng, Z., & Wu, Z. (2017). Word-sentence co-ranking for automatic extractive text summarization. *Expert Systems with Applications*, 72, 189–195.
- Gerlach, M., Peixoto, T. P., & Altmann, E. G. (2018). A network approach to topic models. *Science advances*, 4, eaaq1360.
- Giannakopoulos, G., Conroy, J., Kubina, J., Rankel, P. A., Lloret, E., Steinberger, J., Litvak, M., & Favre, B. (2017a). Multiling 2017 overview. In

Proceedings of the MultiLing 2017 workshop on summarization and summary evaluation across source types and genres (pp. 1–6).

- Giannakopoulos, G., Conroy, J., Kubina, J., Rankel, P. A., Lloret, E., Steinberger, J., Litvak, M., & Favre, B. (2017b). Multiling 2017 overview. In Proceedings of the MultiLing 2017 workshop on summarization and summary evaluation across source types and genres (pp. 1–6).
- Giannakopoulos, G., Kubina, J., Conroy, J., Steinberger, J., Favre, B., Kabadjov, M., Kruschwitz, U., & Poesio, M. (2015). Multiling 2015: multilingual summarization of single and multi-documents, on-line fora, and call-center conversations. In *Proceedings of the 16th Annual Meeting of the Special Interest Group on Discourse and Dialogue* (pp. 270–274).
- Gidiotis, A., Stefanidis, S., & Tsoumakas, G. (2020). Auth@ clscisumm 20, laysumm 20, longsumm 20. In Proceedings of the First Workshop on Scholarly Document Processing (pp. 251–260).
- Goodfellow, I., Bengio, Y., & Courville, A. (2016). Deep learning. MIT press.
- Grusky, M., Naaman, M., & Artzi, Y. (2018). Newsroom: A dataset of 1.3 million summaries with diverse extractive strategies. arXiv preprint arXiv:1804.11283, .
- Gupta, A., Kaur, M., Bajaj, A., & Khanna, A. (2019). Entailment and spectral clustering based single and multiple document summarization. *International Journal of Intelligent Systems and Applications*, 10, 39.
- Gupta, A., Kaur, M., Mirkin, S., Singh, A., & Goyal, A. (2014). Text summarization through entailment-based minimum vertex cover. In *Proceedings of* the Third Joint Conference on Lexical and Computational Semantics (* SEM 2014) (pp. 75–80).
- Hailu, T. T., Yu, J., & Fantaye, T. G. (2020). A framework for word embedding based automatic text summarization and evaluation. *Information*, 11, 78.

- Hermann, K. M., Kocisky, T., Grefenstette, E., Espeholt, L., Kay, W., Suleyman, M., & Blunsom, P. (2015). Teaching machines to read and comprehend. In Advances in Neural Information Processing Systems (pp. 1693–1701).
- Huang, D., Cui, L., Yang, S., Bao, G., Wang, K., Xie, J., & Zhang, Y. (2020). What have we achieved on text summarization? arXiv preprint arXiv:2010.04529, .
- Huang, Z. (2017). Cist@ clscisumm-17: Multiple features based citation linkage, classification and summarization. In *BIRNDL@ SIGIR (2)*.
- Jaidka, K., Chandrasekaran, M. K., Jain, D., & Kan, M.-Y. (2017). The clscisumm shared task 2017: Results and key insights. In *BIRNDL@SIGIR*.
- Jaidka, K., Chandrasekaran, M. K., Rustagi, S., & Kan, M.-Y. (2016). Overview of the cl-scisumm 2016 shared task. In Proceedings of the joint workshop on bibliometric-enhanced information retrieval and natural language processing for digital libraries (BIRNDL) (pp. 93–102).
- Jaidka, K., Yasunaga, M., Chandrasekaran, M. K., Radev, D., & Kan, M.-Y. (2019). The cl-scisumm shared task 2018: Results and key insights. arXiv preprint arXiv:1909.00764, .
- Jang, M., & Kang, P. (2021). Learning-free unsupervised extractive summarization model. *IEEE Access*, 9, 14358–14368.
- Jarmasz, M., & Szpakowicz, S. (2004). Roget's thesaurus and semantic similarity. Recent Advances in Natural Language Processing III: Selected Papers from RANLP, 2003, 111.
- Kanapala, A., Pal, S., & Pamula, R. (2019). Text summarization from legal documents: a survey. Artificial Intelligence Review, 51, 371–402.
- Kavila, S. D., & Radhika, Y. (2015). Extractive text summarization using modified weighing and sentence symmetric feature methods. *International Journal of Modern Education and Computer Science*, 7, 33.

- Kennedy, A., Copeck, T., Inkpen, D., & Szpakowicz, S. (2010). Entropy-based sentence selection with roget's thesaurus. In TAC. Citeseer.
- Khurana, A., & Bhatnagar, V. (2019). Extractive document summarization using non-negative matrix factorization. In International Conference on Database and Expert Systems Applications (pp. 76–90). Springer.
- Khurana, A., & Bhatnagar, V. (2020). Nmf ensembles? not for text summarization! In Proceedings of the First Workshop on Insights from Negative Results in NLP (pp. 88–93).
- Kido, G. S., Igawa, R. A., & Barbon Jr, S. (2016). Topic modeling based on louvain method in online social networks. In Anais Principais do XII Simpósio Brasileiro de Sistemas de Informação (pp. 353–360). SBC.
- Koupaee, M., & Wang, W. Y. (2018). Wikihow: A large scale text summarization dataset. arXiv preprint arXiv:1810.09305, .
- Kubina, J., Conroy, J., & Schlesinger, J. D. (2013). Acl 2013 multiling pilot overview. In Proceedings of the MultiLing 2013 Workshop on Multilingual Multi-document Summarization (pp. 29–38).
- Kunchukuttan, A. (2020). The IndicNLP Library. https://github.com/ anoopkunchukuttan/indic_nlp_library/blob/master/docs/indicnlp. pdf.
- Lee, D. D., & Seung, H. S. (1999). Learning the parts of objects by non-negative matrix factorization. *Nature*, 401, 788.
- Lee, J.-H., Park, S., Ahn, C.-M., & Kim, D. (2009). Automatic generic document summarization based on non-negative matrix factorization. *Information Processing & Management*, 45, 20–34.
- Lewis, M., Liu, Y., Goyal, N., Ghazvininejad, M., Mohamed, A., Levy, O., Stoyanov, V., & Zettlemoyer, L. (2019). Bart: Denoising sequence-to-sequence

pre-training for natural language generation, translation, and comprehension. $arXiv\ preprint\ arXiv:1910.13461$, .

- Li, L., Zhu, Y., Xie, Y., Huang, Z., Liu, W., Li, X., & Liu, Y. (2019). Cist@ clscisumm-19: Automatic scientific paper summarization with citances and facets. In *BIRNDL@ SIGIR* (pp. 196–207).
- Lin, C.-Y. (2004). Rouge: A package for automatic evaluation of summaries. Text Summarization Branches Out, .
- Lin, C.-Y., & Hovy, E. (2002). Manual and automatic evaluation of summaries.
 In Proceedings of the ACL-02 Workshop on Automatic Summarization-Volume 4 (pp. 45–51). Association for Computational Linguistics.
- Lloret, E., & Palomar, M. (2012). Text summarisation in progress: a literature review. Artificial Intelligence Review, 37, 1–41.
- Luhn, H. P. (1958). The automatic creation of literature abstracts. *IBM Journal* of research and development, 2, 159–165.
- Luo, W., Zhuang, F., He, Q., & Shi, Z. (2010). Effectively leveraging entropy and relevance for summarization. In Asia Information Retrieval Symposium (pp. 241–250). Springer.
- Mihalcea, R., & Tarau, P. (2004). Textrank: Bringing order into text. In Proceedings of the 2004 conference on empirical methods in natural language processing.
- Mishra, S. K., Saini, N., Saha, S., & Bhattacharyya, P. (2021). Scientific document summarization in multi-objective clustering framework. *Applied Intelligence*, (pp. 1–24).
- Nallapati, R., Zhai, F., & Zhou, B. (2017). Summarunner: A recurrent neural network based sequence model for extractive summarization of documents. In AAAI (pp. 3075–3081).

- Nallapati, R., Zhou, B., & Ma, M. (2016). Classify or select: Neural architectures for extractive document summarization. arXiv:1611.04244, .
- Narayan, S., Cohen, S. B., & Lapata, M. (2018). Ranking sentences for extractive summarization with reinforcement learning. arXiv preprint arXiv:1802.08636, .
- Parveen, D., Ramsl, H.-M., & Strube, M. (2015). Topical coherence for graphbased extractive summarization. In *Proceedings of the 2015 Conference on Empirical Methods in Natural Language Processing* (pp. 1949–1954).
- Peyrard, M. (2019a). A simple theoretical model of importance for summarization. In Proceedings of the 57th Annual Meeting of the Association for Computational Linguistics (pp. 1059–1073).
- Peyrard, M. (2019b). Studying summarization evaluation metrics in the appropriate scoring range. In Proceedings of the 57th Annual Meeting of the Association for Computational Linguistics (pp. 5093–5100).
- Saini, N., Saha, S., Chakraborty, D., & Bhattacharyya, P. (2019). Extractive single document summarization using binary differential evolution: Optimization of different sentence quality measures. *PloS one*, 14.
- Steinberger, J., & Ježek, K. (2012). Evaluation measures for text summarization. Computing and Informatics, 28, 251–275.
- Steinberger, J., Jezek, K. et al. (2004). Using latent semantic analysis in text summarization and summary evaluation. Proc. ISIM, 4, 93–100.
- Vasilyev, O., & Bohannon, J. (2020). Is human scoring the best criteria for summary evaluation? arXiv preprint arXiv:2012.14602, .
- Vavasis, S. A. (2010). On the complexity of nonnegative matrix factorization. SIAM Journal on Optimization, 20, 1364–1377.

- Yadav, C., & Sharan, A. (2018). A new lsa and entropy-based approach for automatic text document summarization. International Journal on Semantic Web and Information Systems (IJSWIS), 14, 1–32.
- Yao, K., Zhang, L., Luo, T., & Wu, Y. (2018). Deep reinforcement learning for extractive document summarization. *Neurocomputing*, 284, 52–62.
- Yasunaga, M., Kasai, J., Zhang, R., Fabbri, A. R., Li, I., Friedman, D., & Radev, D. R. (2019). Scisummet: A large annotated corpus and content-impact models for scientific paper summarization with citation networks. In *Proceedings of the AAAI Conference on Artificial Intelligence* (pp. 7386–7393). volume 33.
- Yoon, W., Yeo, Y. S., Jeong, M., Yi, B.-J., & Kang, J. (2020). Learning by semantic similarity makes abstractive summarization better. arXiv preprint arXiv:2002.07767, .
- Zhang, T., Kishore, V., Wu, F., Weinberger, K. Q., & Artzi, Y. (2019). Bertscore: Evaluating text generation with bert. arXiv preprint arXiv:1904.09675, .
- Zheng, H., & Lapata, M. (2019). Sentence centrality revisited for unsupervised summarization. arXiv preprint arXiv:1906.03508, .
- Zhong, M., Liu, P., Chen, Y., Wang, D., Qiu, X., & Huang, X. (2020a). Extractive summarization as text matching. arXiv preprint arXiv:2004.08795, .
- Zhong, M., Liu, P., Chen, Y., Wang, D., Qiu, X., & Huang, X. (2020b). Extractive summarization as text matching. arXiv preprint arXiv:2004.08795,
- Zhou, Q., Yang, N., Wei, F., Huang, S., Zhou, M., & Zhao, T. (2018). Neural document summarization by jointly learning to score and select sentences. arXiv preprint arXiv:1807.02305, .

A. Appendix

A.1. Summaries of Hindi documents

We report *E-Summ* summaries of the two documents referred in Sec. 7.5. For each document, *E-Summ* Hindi summary appears first, followed by its English translation and *E-Summ* summary of the original English document.

Hindi Summary (127 words)

वकील निकोलस बेकर जिन्होंने 1992 में बर्लिन कोर्ट से पहले और 1993 की शुरुआत में 81 वर्षीय होनेकर का प्रतिनिधित्व किया था ने रविवार दोपहर को डीपीए को बताया कि होनेकर ने एक ऑपरेशन को अस्वीकार कर दिया था।

उनके सहयोगी वोल्फगैंग ज़िग्लर ने पहले कहा था कि जीडीआर में पूर्व सबसे शक्तिशाली व्यक्ति स्पष्ट रूप से अपने जिगर के कैंसर से मर गया था।

उन्होंने यह भी कहा कि वह यह नहीं कह सकते कि क्या मार्गोट होनेकर जिन्होंने बेकर को अपने पति की मृत्यु की सूचना दी थी को चिली में रहने की अनुमति दी जाएगी।

1993 में जेंल से रिहा होने के बाद Honecker ने अपनी बेटी जो एक चिली से शादी की है में शामिल होने के लिए सैंटियागो की यात्रा की थी।

Google translation of Hindi Summary (96 words) R-1/R-2/R-L: 72.28/39.0/71.29

Lawyer Nicholas Baker, who represented 81-year-old Honecker before a Berlin court in 1992 and early 1993, told the DPA on Sunday afternoon that Honecker had rejected an operation. His colleague Wolfgang Ziegler previously stated that the former most powerful man in the

GDR apparently died of his liver cancer.

He also said that he could not say whether Margot Honecker, who had reported Baker's death to her husband, would be allowed to live in Chile.

After his release from prison in 1993, Honecker traveled to Santiago to join his daughter who is married to a Chilean.

E-Summ English Summary (123 words) R-1/R-2/R-L: 85.15/58.0/83.17

Berlin -- Erich Honecker, the former GDR head of state, died at his house in Santiago, Chile on Sunday morning [29 May], according to his lawyer.

Lawyer Nicolas Becker, who had represented \$1-year-old Honecker before the Berlin court in 1992 and early 1993, told DPA on Sunday afternoon that Honecker had rejected an operation. His colleague, Wolfgang Ziegler, had said earlier that the former most powerful man in the GDR had obviously died from his liver cancer.

He also said he cannot say whether Margot Honecker, who had informed Becker of her husband's death, will be allowed to stay in Chile.

After being released from prison in 1993, Honecker had traveled to Santiago to join his daughter, who is married to a Chilean.

Figure 9: Summaries of document no. FBIS4-42178 from DUC2002 data-set with high ROUGE score. Four sentences obtained in Google translation of Hindi summary are present in the *E-Summ* summary of the original English document. ROUGE score of the summary translated from Hindi are lower.

Hindi Summary (104 words)

अप्रैल 18 _ हजारों छात्रों ने बीजिंग और शंघाई में मार्च किया सरकार के प्रति असंतोष व्यक्त किया और लंबे समय तक जीते रहो!

29 अप्रैल _ अधिकारी छात्र नेताओं के साथ मिलते हैं लेकिन स्वतंत्र छात्र समूह संतुष्ट नहीं हैं और 41 विश्वविद्यालयों में एक वर्ग बहिष्कार जारी रखते हैं।

मई 18 _ कई श्रमिकों सहित लगभग 1 मिलियन लोग फिर से भूख हड़ताल करने वालों के लिए अपना समर्थन दिखाने के लिए सडकों पर उतरे।

1 जून _बीजिंग नगर सरकार विदेशी पत्रकारों को चेतावनी देती है कि मार्शल लॉ के तहत उन्हें सभी प्रेस कवरेज के लिए अनुमोदन प्राप्त करना होगा।

Google translation of Hindi Summary (90 words) R-1/R-2/R-L: 21.21/3.06/18.18

April 18 _ Thousands of students marched in Beijing and Shanghai, expressing dissatisfaction with the government and live long!

29 April_Officers meet with student leaders but independent student groups are not satisfied and continue a class boycott at 41 universities.

May 18 _ About 1 million people, including many workers, again took to the streets to show their support for those who went on hunger strikes.

June 1 _ The Beijing city government warns foreign journalists that under martial law they must obtain approval for all press coverage.

E-Summ English Summary (116 words) R-1/R-2/R-L: 31.31/6.12/29.29

Beijing University students put up posters praising him and indirectly criticizing opponents who forced his resignation after student demonstrations in 1986-87.

May 4 _ About 100,000 students and supporters march on Tiananmen Square to celebrate the 70th anniversary of China's first student movement.

June 1 _ The Beijing Municipal Government warns foreign journalists that under martial law they must receive approval for all press coverage.

June 3-4 _ Tens of thousands of troops make several attempts to move on the square but are driven back by crowds of hundreds of thousands of people supporting the students.

US announces suspension of all military sales and visits of Chinese military leaders, but stops short of severing diplomatic ties.

Figure 10: Summaries of document no. AP890606-0116 from DUC2002 data-set with low ROUGE score. Only one sentence obtained in Google translation of Hindi summary is present in the *E-Summ* summary of the original English document. ROUGE score of the summary translated from Hindi are lower.

A.2. Summaries of Marathi documents

We report E-Summ summaries of two Marathi language documents with best

and worst semantic similarity scores with their corresponding original document.

Marathi Summary 448 words (Semantic Similarity 98.35%)

इतर संघ ंच कम ई अश ह त : य श व य फ ने आपल्य इत ह स त पह ल्य ंद च ख जग क्लब ंन त्य ंच्य खेळ ट्रंन आपआपल्य र ष्ट्र य संघ ंकडून खेळू द ल्य बद्दल म बदल द ल .

झ कुम न व त ल झ ह भ ग दक्ष ण आफ्न केच्य za य आंतरर ष्ट्र य लघुरुप तर कुम ह भ ग अनेक आफ्न कन भ ष ंत ल दह अंक च्य उच्च र तून घेण्य त आल आहे.

गट अ गट ब गट क गट ड गट इ गट फ गट ग गट ह ब द फेर १६ संघ ंच फेर सर्व वेळ दक्ष ण आफ्र क प्रम ण वेळ (यूट स +२) उप ंत्यपूर्व फेर उप ंत्य फेर त सन्य स्थ न स ठ च स मन अंत म स मन स ंख्य क ग ल करण रे खेळ डू दक्ष ण आफ्र केच खेळ डू स फ वे शबलल य ने स्पर्धेत ल पह ल ग ल स्पर्धेच्य पह ल्य स मन्य त मेक्स क (१-१) व रूध्द केल.

म न ंकन आण गटव भ गण दक्ष ण आफ्र क ब्र झ ल स्पेन नेदरलँड्स इटल जर्मन आर्जेन्ट न इंग्लंड ऑस्ट्रेल य जप न उत्तर क र य दक्ष ण क र य ह न्डुर स मेक्स क अमेर क न्यूझ लंड अल्ज र य क मेरून क त दर्श्व आर घन यजेर य चल पेर ग्वे उरुग्वे डेन्म की फ्रन्स ग्र स पर्तुंग ल सर्ब य स्लव्ह क य स्लव्हेन य स्व इ्रार्लंड ड सेंबर ४, इ. स. २००९ र ज संध्य कळ ७ व जत केपट उन येथे संघ ंच गट ंमध्ये व भ गण करण्य त आल

पुरस्क र ऑल स्ट र संघ स्पर्ध ंत संघ म न ंकन १. स्पेन २. नेदरलँड्स ३. जर्मन ४. उरुग्वे ५. आर्जेन्ट न ६. ब्र झ ल ७. घ न ८. पेर ग्वे ९. जप न १०. च ल ११. प र्तुग ल १२. अमेर क १३. इंग्लंड १४. मेक्स क १५. दक्ष ण क र य १६. स्ल व्ह क य १७. क त दर्झ्व आर १८. स्ल व्हेन य १९. स्व व्झर्लंड २०. दक्ष ण आफ्र क २१. ऑस्ट्रेल य २२. न्यूझ लंड २३. सर्ब य २४. डेन्म के २५. ग्र स २६. इटल २७. न यजेर य २८. अल्ज र य २९. फ्र न्स ३०. ह न्डुर स ३१. क मेरून ३२. उत्तर क र य

Figure 11: Summary of Marathi document no. c7253fca8da3ef6a43934d0728abe0e5 from Multiling2017 data-set with highest semantic similarity.

Marathi Summary 869 words (Semantic Similarity 43.71%)

ग द वर ख ऱ्य चे प णल ट क्षेत्र ३,१९,८१० क . ब सर येथे देव सरस्वत चे मंद र असून, धर्म पुर (कर मनगर ज ल्ह) हेसुद्ध प्रस द्ध ध में क स्थळ आहे. आंध्रप्रदेश त दर ब र वर्ष ंन पुष्करम मेळ ग द वर त र वर भरत , कुंभमेळ्य प्रम णेच य चे स्न नम ह त्म्य स ंग तले ज ते. इतर नद्य ंश तुलन एकूण ल ंब त ग द वर च जग त ९२व क्रम ंक आहे. नैसर्ग क आपत्त अत वृष्ट , पुर ंच नैसर्ग क संकटे आण क रडे दुष्क ळ द न्ह ह ग द वर च्य ख ऱ्य त आढळून येत त. अंट क्टें क आण ग द वर १३ क ट वर्ष ंपूर्व ग द वर अंट क्टें क खंड तून व ह ल असेल क य च भ रत य संश धक श ध घेत आहेत. क्षमत असल तर आंतरर ज्य लव द नुस र सर्व ख रे म ळून एकूण १,८९० ट . एम. स . नद तुन व हण -य प ण्य पैक ८०% प ण जुलै-ऑक्ट बर य च र मह न्य तच व हन ज ते. है प ण व्यवस्थ त व परले ज वे, पुर[°]ंच प्रश्न म ट व ज्य ठ क ण नद प हचत न ह त्य भ ग त प ण उपलब्ध व्ह वे य स ठ ग द वर ख ऱ्य त अनेक प टबंध रे प्रकल्प ंच न में त केल गेल आहे. खेक्रन ल - खेक्रन ल प्रकल्प, पेंच - पेंच प्रकल्प, ब ग - ब वनथड (स गर)प्रकल्प य व दर्भ तून येण ऱ्य इतर उपनद्य आहेत न ग क ल र कन्ह ण पेंच वैनगंग न ग क ल र कन्ह ण पेंच वैनगंग ग स खुर्द प्रकल्प कर्न टक तून येण र कर्न टक र ज्य त ल ग द वर चे प णल ट क्षेत्र १७०१ वर्ग मैल आहे. स्व तंत्र्य त्तर क ळ त न ज म ने स्वतंत्र भ रत त संलग्न न ह त आपले वेगळे र ष्ट्र न में ण्य च क ंव प क स्त नमध्ये व ल न ह ण्य च घ ट घ तल ह त . ग द वर च्य त्र भुज प्रदेश त ऍव्ह सेन आ प्रज त च्य मँग्र व्ह झ ड ंच जंगले आढळत त त्य ंन स्थ न क तेलुगू ल क म ड अड व असे म्हणत त. ऐत ह स क, ध में क, आख्य य क प्रवरेक ठ प ष ण यग प सुन ग द वर ख न्य त म नव वस्त अस व हडप्प संस्कृत ल समक ल न अश्य संस्कृत च उगम य ख ऱ्य त झ ल अस व , असे दैम ब द येथे झ लेल्य उत्खनन ंनंतर इत ह सतज्ज्ञ ंचे मत झ ले. व ष्णुपुर उपस जलस ंचन प्रकल्प (आश य तल सर्व ंत म ठ उपस जलस ंचन प्रकल्प - न ंदेड) मर ठव ड व भ ग त सर्व प्रकल्प म ळून ४८,००,००० हेक्टर शेतजम न ंपैक ८,००,००० हेक्टर जम न स ंचन ख ल आहे. परंतु क ँग्रेस व आर्य सम ज च्य स्व तंत्र्यसैन क ंन स्व म र म नंद त थे य ंच्य नेतृत्व ख ल हैदर ब द मुक्त संग्र म नेट ने च लवल . भ ग ल क सह्य द्र च्य कुश त पश्च म घ ट त १,०६७ म टर उंच वर सरू ह ण न्य ग द वर च प्रव स मख्यत्त्वे दख्खनच्य पठ र वरून स ध रणतः आग्नेय द शेने ह त . ओड श तन येण न्य आंध्र प्रदेश त ल न सर्ग,शेत व आर्थ क न ंदुर-मधमेश्वर, ज यकव ड जलअभय रण्य त र ह त, करक च , स रस पक्ष ंच्य व भ न्न प्रज त आढळून येत त. नद क ठ ंवर व क लव्य ंवर असलेल अनेक खेड , शहरे, र ज्ये इत्य द प ण्य स ठ , शेत स ठ व औद्य ग क व पर ंकर त ल गण ऱ्य प ण्य कर त परस्पर ंश संघर्ष कर त असत त. म न्सून स डून इतर कळत ल स ंचन त्तर कळत नद चे प्रव ह आध च र ड वलेले व कम वेग चे असत न नद च नैसर्ग क शुद्ध करण च प्रक्र य मंद वते. एक आख्य य केत ग तम ऋष ंच्य ह तून चुक ने घडलेल्य ग वध चे प्र यश्च त्त म्हणून, शंकर च्य इच्छेने अवतरलेल्य गंगेत स्न न करून ऋष ंन प धुतले अश कथ आहे. व ढत्य स ंचन क्षमत ंमुळे पूर्व पेक्ष पुर ध क प तळ कम झ ल असल तर नद प त्र त ल वृक्षत ड नंतर नद प त्र त व ढण र ग ळ आण प त्र लगतच्य व ढत्य मनुष्यवस्त मुळे आर्थ क ह न व मनुष्यह न व ढल्प चे द सून येत आहे.

Figure 12: Summary of Marathi document no. 3abd7d9dd7ff3454f3b9acd68022cc96 from Multiling2017 data-set with least semantic similarity.