CC-Cert: A Probabilistic Approach to Certify General Robustness of Neural Networks

Mikhail Pautov¹, Nurislam Tursynbek¹, Marina Munkhoeva¹,

Nikita Muravev^{2,3}, Aleksandr Petiushko^{2,3,4}, Ivan Oseledets¹

¹Skolkovo Institute of Science and Technology, ²Lomonosov MSU, ³Huawei Moscow Research Center, ⁴AIRI, Moscow mikhail.pautov@skoltech.ru, nurislam.tursynbek@gmail.com, marina.munkhoeva@skolkovotech.ru, muravev.nikita@huawei.com, petyushko@yandex.ru, I.Oseledets@skoltech.ru

Abstract

In safety-critical machine learning applications, it is crucial to defend models against adversarial attacks — small modifications of the input that change the predictions. Besides rigorously studied ℓ_p -bounded additive perturbations, semantic perturbations (e.g. rotation, translation) raise a serious concern on deploying ML systems in real-world. Therefore, it is important to provide provable guarantees for deep learning models against semantically meaningful input transformations. In this paper, we propose a new universal probabilistic certification approach based on Chernoff-Cramer bounds that can be used in general attack settings. We estimate the probability of a model to fail if the attack is sampled from a certain distribution. Our theoretical findings are supported by experimental results on different datasets.

Introduction

Deep neural network (DNN) models have achieved tremendous success in many tasks. On the other hand, it is well known that they are intriguingly susceptible to adversarial attacks of different kinds (Szegedy et al. 2013), thus there is a pressing lack of models that are robust to such attacks. Several mechanisms are proposed as empirical defenses to various known adversarial perturbations. However, these defenses have been later were circumvented by new more aggressive attacks (Carlini and Wagner 2017b; Carlini and Wagner 2017a; Athalye, Carlini, and Wagner 2018; Tramer et al. 2020).

Therefore, a natural question arises: given a DNN model f, can we provide any provable guarantee on its prediction under a certain threat model, i.e. $f(x) = f(x_T)$, where x_T is a transformed input? This is precisely the topic of a growing field of *certified robustness*. A part of the existing research relies on the analysis of the Lipschitz properties of a classifier: its output's Lipschitz-continuity leads to a robustness certificate for additive attacks (Anil, Lucas, and Grosse 2019; Li et al. 2019; Serrurier et al. 2021). Another excellent tool for such a task is *smoothing*: the inference of the model is replaced by averaging of predictions over the set of transformed inputs. First, this approach was developed for small-norm attacks (Cohen, Rosenfeld, and

Copyright © 2022, Association for the Advancement of Artificial Intelligence (www.aaai.org). All rights reserved.

Kolter 2019; Levine and Feizi 2020), but then it was successfully generalized to a much more general class of transforms such as translations or rotations (Balunović et al. 2019; Fischer, Baader, and Vechev 2020). A recent work (Li et al. 2021) and its follow-up (Alfarra et al. 2021) study a general smoothing framework that is able to provide useful certificates for the most common synthetic image modifications and their compositions.

However, a drawback of smoothing methods is that they can only certify a smoothed model which is significantly slower than the original one due to a large number of samples to approximate the expectation. Thus, we need a method that a) can certify any given black-box model, and b) is general and not tailored to a specific threat model (such as small-norm perturbations). Providing an exact rigorous certification in this setting is a very challenging task.

Instead, in this paper, we propose and investigate a probabilistic approach that produces robustness guarantees of a black-box model against different threat models. In this approach, we estimate the probability of misclassification, if the attack is sampled randomly from the admissible set of attacks. We bound this quantity by the probability of the large deviation of a certain random variable Z, which is derived from the distance between the probability vectors (see Lemma 1). To estimate the probability of the large deviation, we propose to use the empirical version of the Chernoff-Cramer bound and show that under the additional assumption on Z this bound holds with high probability (see Theorem 1).

Our contributions are summarized as follows:

- We propose a new framework called Chernoff-Cramer Certification (CC-Cert) for probabilistic robustness bounds and theoretically justify them based on the empirical version of Chernoff-Cramer inequality;
- We test those bounds and demonstrate their efficacy for several models trained in different ways for single semantic parametric transformations and some of their compositions.

Preliminaries

We consider the classification task with fixed set of data samples $\mathcal{S} = \{(x_1, y_1), \dots, (x_m, y_m)\}$ where $x_i \in \mathbb{R}^D$ is a D-dimensional input drawn from unknown data

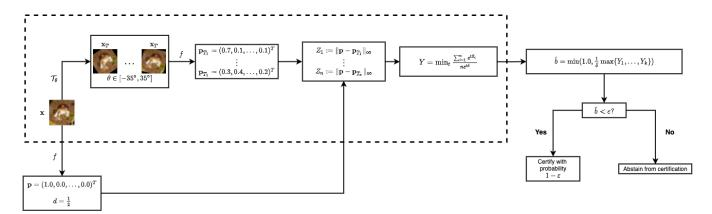


Figure 1: Illustration of Algorithm (1) for a single sample. Classifier f is used to compute vector \mathbf{p} of class probabilities and the difference d between its two largest components for initial sample x. Then, initial sample is perturbed by transformation \mathcal{T}_{θ} to obtain its n perturbed versions $\{x_{T_i}\}_{i=1}^n$. Classifier f is then applied to these perturbed samples to obtain corresponding probability vectors $\{\mathbf{p}_{T_i}\}_{i=1}^n$ and discrepancies $\{Z_i\}_{i=1}^n$. Next, given the discrepancies $\{Z_i\}_{i=1}^n$ and set \mathbf{t} of temperatures, an empirical Chernoff bound is compute. The procedure of computation of bound is repeated k times and resulting maximum bound is divided by δ in order to minimize the probability of bound obtained to be less than the actual one in Chernoff-Cramer method. Finally, the obtained quantity \hat{b} is treated as an upper bound for the probability of change of classifier's prediction under transform \mathcal{T}_{θ} of its input x which is certified with probability $1 - \varepsilon$ if $\hat{b} < \varepsilon$.

distribution p_{data} and $y_i \in \{1,\ldots,K\}$ are corresponding labels. Let $f: \mathbb{R}^D \to [0,1]^K$ be the deterministic function such that $h(x) = \underset{k \in \{1,\ldots,K\}}{\operatorname{arg}} \max f_k(x)$ maps any input x to the

corresponding data label.

Under a transformation $T:\mathbb{R}^D\to\mathbb{R}^D$, an input image x is transformed into $x_T=T(x)$. It is known that f(x) and $f(x_T)$ may differ significantly under certain transformations, namely, some perturbations which do not change semantic of an image may mislead the classifier $h(\cdot)$ that correctly classifies its unperturbed version. In our work, we focus on certifying the stability of $h(\cdot)$ under transformation T with certain assumptions on its parameter space Θ , or, in other words, providing guarantees that $h(\cdot)$ is $probabilistically\ robust$ at x under perturbation of general type. A more formal description of such perturbations is given in

Definition 1. Perturbation of general type is a parametric mapping $T: \Theta \times \mathcal{X} \to \mathcal{X}$. Throughout the paper, we denote Θ as a parameter space of a given transform, $T_{\theta}(x) = x_T$ as the transformed version of x given $\theta \in \Theta$ and $\mathbb{S}_T(x)$ as the space of all transformed versions of x under perturbation T.

Definition 2 (Probabilistic robustness, (Mohapatra et al. 2020a)). Let T be the transformation of general type and x be the input sample with ground truth class c. Suppose that $\mathbb{S}_T(x)$ is the space of all images x_T of x under perturbations induced by T and \mathbb{P} be the probability measure on space $\mathbb{S}_T(x)$. The K-class model f is said to be robust at point x with probability at least $1 - \epsilon$ if

$$\mathbb{P}_{x_T \sim \mathbb{S}_T(x)} \left(\underset{k \in \{1, \dots, K\}}{\text{arg max}} f_k(x_T) = c \right) \ge 1 - \epsilon. \quad (1)$$

Probabilistic Certification of Robustness Robustness and Large Deviations

Our proposal is to certify the robustness of the classifier f by estimating the probability of large deviations of its output probability vectors. The following lemma shows how the discrepancy $f(x) - f(x_T)$ between the output vectors f(x) and $f(x_T)$ assigned by f to the original sample x and its transformed version x_T is connected to their predicted class labels.

Lemma 1. Let $f: \mathbb{R}^D \to [0,1]^C$ be the classifier with a known inference procedure and x be an input sample. Let x_T be a transformation of x after transform $T \in \mathcal{T}$ where \mathcal{T} is a given class of transforms. Assume that $\mathbf{p} = f(x)$ and $\mathbf{p}_T = f(x_T)$ are the probability vectors of the original sample x and its transformed version x_T , respectively. Let $c = \arg\max\mathbf{p}$ and $\tilde{c} = \arg\max\mathbf{p}$ be the classes assigned by f to x and x_T , respectively and let $d = \frac{p_1 - p_2}{2}$ be the half of the difference between two largest components of \mathbf{p} .

Then, if $\|\mathbf{p} - \mathbf{p}_T\|_{\infty} < d$ holds, $\tilde{c} = c$.

Proof. Suppose that $c \neq \tilde{c}$, then, $\mathbf{p}_{T\tilde{c}} > \mathbf{p}_{Tc}$ and $\mathbf{p}_c > \mathbf{p}_{\tilde{c}}$. On the other hand, since the difference norm $\|\mathbf{p} - \mathbf{p}_T\|_{\infty} = \max(|\mathbf{p}_1 - \mathbf{p}_{T_1}|, \dots, |\mathbf{p}_C - \mathbf{p}_{TC}|) < d$, we have

$$\mathbf{p}_c - d < \mathbf{p}_{T_c}$$
 and $\mathbf{p}_{T_{\tilde{c}}} - d < \mathbf{p}_{\tilde{c}}$,

which leads to

$$\mathbf{p}_{Tc} - \mathbf{p}_{T\tilde{c}} > (\mathbf{p}_c - d) - (\mathbf{p}_{\tilde{c}} + d) = \mathbf{p}_c - \mathbf{p}_{\tilde{c}} - 2d.$$

Since $2d = p_1 - p_2 = \mathbf{p}_c - p_2$,

$$\mathbf{p}_c - \mathbf{p}_{\tilde{c}} - 2d = p_2 - \mathbf{p}_{\tilde{c}} \ge 0,$$

yielding a contradiction. Thus, $c = \tilde{c}$.

Intuitively, the lemma states that whenever the maximum change in the output \mathbf{p}_T does not exceed half the distance dbetween the two largest components in p, the argument of the maximum in \mathbf{p}_T does not change in comparison to the

We suggest to estimate the right tail of the probability distribution of $Z = Z_{x,T} = \|\mathbf{p} - \mathbf{p}_T\|_{\infty}$. Namely, we want to bound from above the probability $\mathbb{P}(Z \geq d)$ to provide guarantees that transformations from class \mathcal{T} applied to xdo not lead to a change of class label assigned by f.

Deriving the Bound: Estimates of the Tail of the Distribution

In this section, we describe our method to estimate the tail of probability distribution. Namely, we refer to the Chernoff-Cramer approach and propose a technique that allows us to use a sample mean instead of the population mean in the right-hand side of the bound.

Lemma 2 (Markov's inequality). Let Z be a non-negative scalar random variable with finite expectation and $t \in$ $\mathbb{R}, t > 0$, then

$$\mathbb{P}(Z \ge t) \le \frac{\mathbb{E}(Z)}{t}.$$

Lemma 3 (Chernoff-Cramer method, (Boucheron, Lugosi, and Bousquet 2003)). Let Z be a scalar random variable, $t \in \mathbb{R}, t > 0$ and $d \in \mathbb{R}$. Then

$$\mathbb{P}(Z \ge d) = \mathbb{P}(e^{Zt} \ge e^{dt}) \le \frac{\mathbb{E}(e^{Zt})}{e^{dt}}$$
 (2)

by a Markov's inequality.

The right-hand side of Eq. 2 is the upper-bound for ϵ in Eq. 1. Note that depending on the value of t, Eq. 2 produces a lot of bounds, so it is natural to choose t that minimizes its right-hand side.

Sample Mean Instead of True Expectation. Overall, we want to use Eq. (2) to bound the probability that the deviation between p and p_T is greater than half the difference between the two largest components of p, i.e. d. Unfortunately, it is impractical to compute its right hand side directly, because the population mean of e^{Zt} is unknown in general. Instead, the task is to estimate the density of

$$Y = \exp(-dt)\frac{1}{n}\sum_{i=1}^{n}\exp(Z_{i}t),$$
 (3)

where $\forall i \in \{1, \dots n\}$ $Z_i = \|\mathbf{p} - \mathbf{p}_{T_i}\|_{\infty}$ is the norm of the difference in the probability vectors of original and transformed samples. There is a certain challenge in such an approach: when the population mean is replaced by the sample mean, it is possible to underestimate the true expectation, and thus, provide an incorrect bound which is less than the right-hand side of Eq. (2). It implies that the inequality

$$\mathbb{P}(Z \ge d) \le Y,\tag{4}$$

which is the modification of (2) by the replacement of the true expectation by a sample mean, holds with

some probability: it is guaranteed to hold only in case $Y \geq e^{-dt}\mathbb{E}(e^{Zt}).$

Thus, the probability of the sample mean to underestimate the population mean,

$$\mathbb{P}\left(Y \le \frac{\mathbb{E}(e^{Zt})}{e^{dt}}\right),\tag{5}$$

needs to be small as it regulates the correctness of computation of the bound in the form of Eq. (3). Our proposal is to bound from above the probability in Eq. (5) by sampling k i.i.d. sample means $\{Y_1, \ldots, Y_k\}$ in the form of (3) and exploit the statistics of the random variable $\max(\{Y_1,\ldots,Y_k\}).$

The pseudo-code in Algorithm 1 summarizes the bound computation for a single input x^1 .

Algorithm 1 Chernoff-Cramer bound calculation algorithm.

function BOUND(f, \mathbf{x} , y, \mathbf{t} , transform, n, k, δ)

 $\mathbf{p} \leftarrow f(\mathbf{x})$ \triangleright compute model output on original x $d = \frac{\mathbf{p}[0] - \mathbf{p}[1]}{2}$ > Compute the difference between top

 $\hat{y} = \max(\mathbf{p})$ $\mathtt{hit} \leftarrow \hat{y} == y$ boolean variable indicating correctness of prediction for initial input

 $\mathbf{x}_n = \mathtt{repeat}(\mathbf{x}, n) \triangleright \mathtt{repeat} \ \mathtt{original} \ \mathtt{input} \ n \ \mathtt{times}$ $\mathbf{p}_n = \mathtt{repeat}(\mathbf{p}, n)$ \triangleright repeat **p** n times bounds $\leftarrow \{0, \dots, 0\}$ initialize placeholder for bounds with k zeros

for i=0, i < k, i++do

 $\mathbf{x}_T = \operatorname{transform}(\mathbf{x}_n)$ □ apply random transforms to input \mathbf{x}_n

 $\mathbf{p}_T \leftarrow f(\mathbf{x}_T)$ ⊳ compute model output on transformed \mathbf{x}_T

 $\mathbf{Z} = \|\mathbf{p}_n - \mathbf{p}_T\|_{\infty}$ ⊳ compute the change in

output vector in terms of max norm $\mathbf{Z}\mathbf{t}^{\top} = \mathtt{outer}(\mathbf{Z},\mathbf{t}) \qquad \triangleright \mathbf{1}$ ⊳ multiply every diff by vector of temperatures ${\bf t}$

 $\mathbb{E}(e^{\mathbf{Z}\mathbf{t}}) = \text{mean}_0(\exp(\mathbf{Z}\mathbf{t}^\top)) \triangleright \text{compute sample}$ mean over n random transforms

 $e^{d\mathbf{t}} = \exp(d\mathbf{t})$ $\mathbf{b} = \mathbb{E}(e^{\mathbf{Z}\mathbf{t}})/e^{d\mathbf{t}}$ > get the bounds vector over temperatures

 $b_{\min} = \min(\mathbf{b})$ ⊳ compute the smallest bound over temperatures

bounds[i] $\leftarrow b_{\min}$

bound = $\frac{1}{\delta}$ max(bounds) \triangleright compute the largest of obtained bounds and normalize by δ

return min(1.0, bound), hit

Several Sample Means Instead of One. In this section, we show that, under certain assumptions, bound provided by the Algorithm (1) may be used instead of the right-hand side of Eq. (2).

¹In our repository the code is parallelized for batches.

Lemma 4 (Paley-Zygmund, (Paley and Zygmund 1930)). Suppose a random variable X is positive and have finite variance, $\sigma_X^2 < \infty$. Then, $\forall \delta \in (0,1)$,

$$\mathbb{P}\left(X < \delta \mathbb{E}(X)\right) \le \frac{\sigma_X^2}{\sigma_X^2 + (1 - \delta)^2 (\mathbb{E}(X))^2}.$$
 (6)

Theorem 1 (Worst-out-of-k-bounds). Suppose that random variable X takes values from [0,1], probability density function of random variable $\xi=e^{Xt}$ is positively skewed and has coefficient of variation $C_v=\frac{\sigma_\xi}{\mathbb{E}(\xi)}\sim 1$. Then, given \tilde{b} as the bound produced by the Algorithm 1,

$$\mathbb{P}\left(\hat{b} < \frac{\mathbb{E}(\xi)}{e^{dt}}\right) < \left(\frac{1}{1 + \frac{n(1-\delta)^2}{C_*^2}}\right)^k. \tag{7}$$

Proof. As one of the steps of the Algorithm 1, sample means $Y_j = \overline{\xi}_j e^{-dt} = \left\{\frac{\sum_{i=1}^n e^{tX_i}}{ne^{dt}}\right\}_j$ are computed. Note that the expectation and variance of $\bar{\xi}$ and $\bar{\xi}$ are related as $\mathbb{E}(\overline{\xi}) = \mathbb{E}(\xi) = \mu_{\xi} \text{ and } \sigma_{\overline{\xi}}^2 = \frac{\sigma_{\xi}^2}{n}$, respectively. Then, according to (6),

$$\mathbb{P}\left(\overline{\xi} < \delta \mathbb{E}(\overline{\xi})\right) = \mathbb{P}\left(\overline{\xi} < \delta \mu_{\xi}\right) \le \frac{\sigma_{\overline{\xi}}^2}{\sigma_{\overline{\xi}}^2 + (1 - \delta)^2 (\mu_{\xi})^2}$$
$$= \frac{\sigma_{\xi}^2}{\sigma_{\xi}^2 + n(1 - \delta)^2 \mu_{\xi}^2} = \frac{1}{1 + \frac{n(1 - \delta)^2}{C_v^2}}$$
$$= p(n, C_v).$$

Since sample means $\overline{\xi}_j = Y_j e^{dt}, j \in [1, \dots, k]$, in Algorithm (1) are i.i.d.,

$$\mathbb{P}\left(\max(\overline{\xi_1},\dots,\overline{\xi_k}) < \delta\mu_{\xi}\right) = \prod_{j=1}^k \mathbb{P}\left(\xi_j < \delta\mu_{\xi}\right)$$
$$\leq \prod_{j=1}^k p(n,C_v) = p(n,C_v)^k.$$

Thus, since the left-hand side of the above inequality is the one from (7), namely

$$\mathbb{P}\left(\max(\overline{\xi_1}, \dots, \overline{\xi_k}) < \delta\mu_{\xi}\right) = \mathbb{P}\left(\frac{1}{\delta}\max(\overline{\xi_1}, \dots, \overline{\xi_k}) < \mu_{\xi}\right)$$
$$= \mathbb{P}\left(\hat{b} < \frac{\mathbb{E}(\xi)}{e^{dt}}\right),$$

inequality (7) holds.

Remark. When the number of samples in the Algorithm 1 is enough, namely, $n > n_0 = (1 - \delta)^{-2}C_v^2$, the right hand side of inequality (7) is less than $\left(\frac{1}{2}\right)^k$. In other words, there exists a number n_0 such that for all $n > n_0$ the probability can be made small for not very large k. In Figure 2, we present an example of positively skewed probability density.

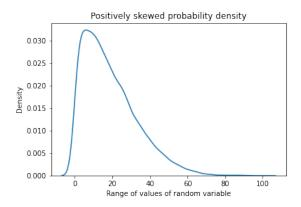


Figure 2: Example of positively skewed probability density function.

Types of Model Training and Computation Cost of **Inference**

It should be mentioned that our method can be applied for certification of any model f(x), i.e. it does not require changing the inference procedure as it is done in smoothing methods. However, if the model training is done in the standard way, the overall robust accuracy is expected to be significantly lower than the plain accuracy of the model. A straightforward way to improve the robustness of the model is to modify the training procedure. We can adapt the training procedure used in smoothing methods such as (Li et al. 2021). Such procedure can be implemented through data augmentation: the model is trained on transformed samples, thus we expect it will have higher robust accuracy. During the inference stage, the smoothed model has to be evaluated many times (Horváth et al. 2021), thus increasing the complexity. In our approach, we can apply the certification directly to the original model trained in an augmented way. Our numerical experiments confirm that such models typically have better accuracy, however, there are notable exceptions. This means that more research is needed in training more robust plain models and/or mixed approaches such as smoothing with a small number of samples.

Experiments

In order to evaluate our method, we assess the proposed bounds on the public datasets, namely, MNIST and CIFAR-

All the models, training and testing procedures are implemented in PyTorch (Paszke et al. 2019), and the transformations considered are implemented with use of Kornia framework (Riba et al. 2020). We use architectures, training parameters and procedures from (Li et al. 2021) and evaluate our approach on 500 random test samples for each experiment, following (Cohen, Rosenfeld, and Kolter 2019).

As a result of the experiments, we provide probabilistically certified accuracy, PCA, in dependence on probability threshold ε and show how it is connected to empirical robust accuracy, ERA, under corresponding adaptive attack. Namely, given the classifier $h(\cdot)$, set of images $\mathcal{S} = \{(x_1, y_1), \dots, (x_m, y_m)\}$ and threshold ε , probabilistically certified accuracy is computed as

$$\mathrm{PCA}(\mathcal{S}, \varepsilon) = \frac{|(x,y) \in \mathcal{S} : \mathrm{BOUND}(x) < \varepsilon \ \& \ h(x) = y|}{m}.$$

At the same time, given the discretization $\Theta = \{\theta_1, \dots, \theta_r\}$ of space of parameters of the transform T, empirical robust accuracy is computed as a fraction of objects from $\mathcal S$ that are correctly classified under all the transformations $T_{\theta_i}, i \in [1, \dots, r]$:

$$\mathrm{ERA}(\mathcal{S}) = \frac{|(x,y) \in \mathcal{S} : h(T_{\theta_i}(x)) = y \ \forall i \in [1,\dots r]|}{m}.$$

Bound Computation Parameters and Cost

In all our experiments, we use the following parameters for the Algorithm 1: number of samples n=200, number of bounds k=30, parameter $\delta=0.9$ for Lemma (4), temperature vector t consists of 500 evenly spaced numbers from interval $\left[10^{-4},10^4\right]$. We use r=20 as discretization parameter for space of parameters for each transform. Execution of the Algorithm 1 on single GPU Tesla V100-SXM2-16GB takes 30-1000 seconds on MNIST and 60-2000 seconds on CIFAR-10 depending on the transform complexity.

Considered Transformations

Here we present the set of transformations studied in this work and provide the set of corresponding parameters used in the experiments with single transformations.

Image Rotation. The transformation of rotation is parameterized by the rotation angle ϕ and is assumed to be followed by the bilinear interpolation with zero-padding of rotated images. In case of CIFAR-10 dataset, we use $\Theta = \{\phi \in [-10^\circ, 10^\circ]\}$, and $\Theta = \{\phi \in [-50^\circ, 50^\circ]\}$ for MNIST.

Image Translation. The transformation of image translation is parameterized by a translation vector and is also assumed to be followed by bilinear interpolation. We use zero-padding and are not restricted to discrete translations. In case of CIFAR-10, we use $\Theta = \{v \in \mathbb{R}^2 : |v| \leq 0.2 * w\}$, and for MNIST $\Theta = \{v \in \mathbb{R}^2 : |v| \leq 0.3 * w\}$, with w equal to the width/height of the image, i.e. translation by no more than 20% of image for CIFAR-10 and no more than 30% of image for MNIST, respectively.

Brightness Adjustment. The transformation of brightness adjustment is just an element-wise addition of a brightness factor to an image. We change the brightness by no more than 40% for CIFAR-10 and by no more than 50% for MNIST.

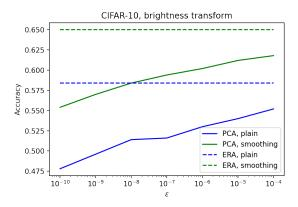


Figure 3: An illustration of the evaluation protocol on CIFAR-10 dataset, brightness adjustment transform. Number of samples n=20000, number of computed bounds $k=30, \ \delta=0.9$, brightness adjustment parameter $\theta_b \in [-40\%, +40\%]$.

Contrast Adjustment. The transformation of contrast adjustment is just an element-wise multiplication of image by a contrast factor. We change contrast by no more than 40% for CIFAR-10 and by no more than 50% for MNIST.

Image Scaling. The transform of image scaling is resize of one by two factors corresponding to spatial dimensions. In our work, we zero-pad downscaled images and use $\Theta = \{s \in \mathbb{R}^2 : \|s\|_2^2 \in [0.7, 1.3]\}$ for CIFAR-10 and $\Theta = \{s \in \mathbb{R}^2 : \|s\|_2^2 \in [0.5, 1.5]\}$ for MNIST. In other words, we adjust no more than 30% of image size on CIFAR-10 and no more than 50% of image size on MNIST.

Gaussian Blurring. The transformation of Gaussian blurring (Li et al. 2021) convolves an image with the Gaussian function

$$G_{\sigma}(k) = \frac{1}{\sqrt{2\pi\sigma}} e^{-k^2/2\sigma},$$

where a squared kernel radius σ is a parameter. In our experiments, $\Theta=\{\sigma\in(0,9]\}$ for both CIFAR-10 and MNIST.

Composition of Transformations. Aside from single transformations, we consider more complicated image perturbations, namely compositions of transformations. For example, the composition of translation and rotation of an image is a consecutive application of (a) rotation and (b) translation, with two steps of interpolation en route.

Quantitative Results of Experiments. We present considered transformations, corresponding parameters, and quantitative results in Table 1 and visualize our results in the Technical Appendix. In almost all cases, PCA bounds are smaller than ERA, and the difference is small. This confirms that our bounds are sufficiently tight for a wide class of transformations.

Table 1: Comparison of probabilistically certified accuracy and empirical robust accuracy. We report probabilistically certified accuracy for three levels of threshold parameter ε : high confidence in certification ($\varepsilon < 10^{-10}$), middle level of confidence ($\varepsilon < 10^{-4}$). In the column **PA**, we report initial accuracy on the whole datasets.

Dataset	Transform	Parameters	Training type	ERA	$PCA(\varepsilon)$			PA
					$\varepsilon = 10^{-10}$	$\varepsilon = 10^{-7}$	$\varepsilon = 10^{-4}$	ΓA
CIFAR-10	Brightness	$\theta_b \in [-40\%, 40\%]$	plain	58.4%	47.8%	51.6%	55.2%	91.18%
			smoothing	65.0%	55.4%	59.4%	61.8%	88.67%
	Contrast	$\theta_c \in [-40\%, 40\%]$	plain	91.6%	62.4%	67.0%	69.6%	91.18%
			smoothing	88.0%	67.0%	72.8%	74.2%	88.67%
	Rotation	$\theta_r \in [-10^\circ, 10^\circ]$	plain	73.4%	64.6%	69.0%	71.0%	91.18%
			smoothing	72.4%	57.4%	63.6%	67.4%	87.77%
	Gaussian blur	$\theta_g \in [0,3]$ – kernel radius	plain	12.2%	11.0%	11.0%	11.0%	91.18%
			smoothing	60.4%	57.2%	57.2%	57.8%	81.11%
	Translation	$ \theta_t \le 20\%$	plain	40.4%	28.0%	31.2%	35.2%	91.18%
			smoothing	35.0%	17.8%	22.4%	25.6%	85.98%
	Scale	$\theta_s \in [70\%, 130\%]$	plain	57.0%	54.4%	54.4%	54.4%	91.18%
			smoothing	55.0%	53.4%	53.4%	53.6%	86.76%
	Contrast + Brightness	see Contrast & Brightness	plain	0.0%	0.0%	0.0%	0.0%	91.18%
			smoothing	0.4%	0.0%	0.0%	0.0%	88.67%
	Rotation + Brightness	see Rotation & Brightness	plain	22.6%	16.2%	20.6%	21.8%	91.18%
			smoothing	30.4%	21.2%	24.6%	27.6%	84.50%
	Scale + Brightness	see Scale & Brightness	plain	10.2%	10.4%	10.4%	10.4%	91.18%
			smoothing	41.8%	40.6%	40.6%	40.6%	86.53%
MNIST	Brightness	$\theta_b \in [-50\%, 50\%]$	plain	97.8%	94.8%	96.4%	97.0%	99.26%
			smoothing	98.6%	97.0%	98.2%	98.2%	99.04%
	Contrast	$\theta_c \in [-50\%, 50\%]$	plain	98.8%	96.0%	97.0%	97.2%	99.26%
			smoothing	98.6%	98.2%	98.2%	98.2%	99.04%
	Rotation	$\theta_r \in [-50^\circ, 50^\circ]$	plain	18.8%	11.6%	14.8%	16.4%	99.26%
			smoothing	98.0%	97.0%	97.4%	97.6%	99.01%
	Gaussian blur	$\theta_g \in [0,3]$ – kernel radius	plain	78.0%	68.8%	68.8%	68.8%	99.26%
			smoothing	97.8%	97.8%	97.8%	97.8%	98.35%
	Translation	$ \theta_t \le 30\%$	plain	0.0%	0.0%	0.0%	0.0%	99.26%
			smoothing	39.6%	31.4%	34.4%	38.2%	99.09%
	Scale	$\theta_s \in [70\%, 130\%]$	plain	21.6%	21.0%	21.0%	21.0%	99.26%
			smoothing	34.4%	34.4%	34.4%	34.4%	99.25%
	Contrast + Brightness	see Contrast & Brightness	plain	8.4%	0.0%	0.0%	0.0%	99.26%
			smoothing	7.6%	2.4%	2.4%	2.4%	99.04%
	Rotation + Brightness	see Rotation & Brightness	plain	14.0%	9.2%	11.2%	13.0%	99.26%
			smoothing	95.2%	93.0%	93.4%	94.6%	99.08%
	Scale + Brightness	see Scale & Brightness	plain	13.0%	13.4%	13.4%	13.4%	99.26%
			smoothing	93.4%	93.0%	93.0%	93.4%	99.37%

Evaluation Protocol Illustration

Figure 3 illustrates the certification of the model to brightness adjustment on CIFAR-10. Following Theorem 1, it is at least $1-\left(\frac{1}{2}\right)^{30}$ chance that almost 60% of considered samples will be correctly classified by a considered model trained with smoothing after no more than 40% brightness adjustment with probability $1-\varepsilon > 1-10^{-7}$.

Comparison with the Clopper-Pearson Confidence Intervals

It is natural to compare upper bound for probability of a model to fail obtained via proposed method with the upper limit of corresponding Clopper-Pearson confidence interval (Clopper and Pearson 1934) for an unknown binomial probability p. Namely, we randomly sample n transforms and count the number k of the ones that mislead a classifier. If it is zero, we can upper bound the probability $p \leq \frac{C(\alpha)}{n}$ given confidence level α . Thus, in order to get bound of 10^{-4} we need at least 10000 transformed version of a

sample. Analogously to probabilistically certified accuracy, Clopper-Pearson certified accuracy (CPCA) is computed as

$$\mathrm{CPCA}(\mathcal{S},\varepsilon) = \frac{|(x,y) \in \mathcal{S} : \mathrm{CP}(x) < \varepsilon \ \& \ h(x) = y|}{m},$$

where ${\tt CP}(x)={\tt CP}(x,n,k,\alpha)$ is the upper limit of the classical Clopper-Pearson bound for sample x given n,k,α from above.

In Figures 4, 5, we compare Clopper-Pearson certified accuracy for different number of trials n and probabilistically certified accuracy for the same experiment, respectively.

It can be seen that the method proposed in this paper allows to get a better bound with smaller number of samples. The reason is that we use additional information – the distribution of the random variable Z, unlike the CP approach which relies solely on the fact of misclassification.

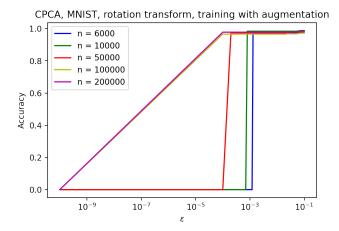


Figure 4: Clopper-Pearson certified accuracy depending on number of trials n for experiment with rotation transform on MNIST.

Related Work

Adversarial Vulnerability. Adversarial examples (Szegedy et al. 2013; Goodfellow, Shlens, and Szegedy 2014) have attracted significant attention due to vulnerability of neural networks in safety-critical scenarios. Although initially found as ℓ_p -bounded attacks (Goodfellow, Shlens, and Szegedy 2014; Moosavi-Dezfooli, Fawzi, and Frossard 2016), several beyond ℓ_p adversaries have been proposed that degrade performance of deep models. They include semantic perturbations, such as rotation and translation (Kanbak, Moosavi-Dezfooli, and Frossard 2018; Engstrom et al. 2018; Xiao et al. 2018), color manipulation (Hosseini and Poovendran 2018), renderer-based lightness and geometry transformation (Liu et al. 2018), parametric attribute manipulation (Joshi et al. 2019), 3d scene parameters such as camera pose, sun position, global translation, rotation (Li et al. 2018b). These threats present a serious obstacle for model deployment in safety-critical real-world applications.

Certified Defenses Against Additive Perturbations. To overcome the adversarial vulnerability of deep models, several empirical defenses have been presented, however, they were found to fail against new adaptive attacks (Tramer et al. 2020). This forced researchers to provide certified defenses that guarantee stable performance. A number of works have been tackling this problem for small additive perturbations from different perspectives. This includes semi-definite programming (Raghunathan, Steinhardt, and Liang 2018), interval bound propagation (Gowal et al. 2018), convex relaxation (Wong and Kolter 2018), duality perspective (Dvijotham et al. 2018), Satisfiability Modulo Theory (Bunel et al. 2017; Katz et al. 2017; Ehlers 2017). Although these methods consider small networks, randomized smoothing (Cohen, Rosenfeld, and Kolter 2019; Li et al. 2018a; Lecuyer et al. 2019) and its improvements (Salman et al. 2019; Zhai et al. 2020) have been proposed as a certified defense for any network that can be applied to

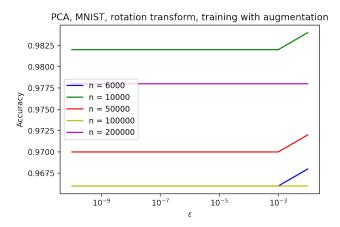


Figure 5: Probabilistically certified accuracy depending on number of samples n for experiment with rotation transform on MNIST.

large-scale datasets.

Certified Defenses Against Image Transformations. Following certificates for ℓ_p -bounded perturbations, several methods proposed certified robustness against semantic perturbations. Generating linear relaxation and propagating through a neural network was used in (Singh et al. 2019; Balunović et al. 2019; Mohapatra et al. 2020b). Extensions of MCMC-based randomized smoothing (Cohen, Rosenfeld, and Kolter 2019) to the space of semantic transformations were presented in (Fischer, Baader, and Vechev 2020; Li et al. 2021; Alfarra et al. 2021). Our work presents a probabilistic approach for certifying neural networks against different semantic perturbations. Perhaps, the closest to our approach are PROVEN (Weng et al. 2019), where authors present a framework to probabilistically certify neural networks against ℓ_p perturbations and work of (Mangal, Nori, and Orso 2019), where authors certify a neural network in a probabilistic way by overapproximation of input regions that violate model's robustness. However, these works do not consider probabilistic certifications under semantic transformations.

Conclusion and Future Work

We proposed a new framework CC-Cert for probabilistic certification of the robustness of DNN models to synthetic transformations and provide theoretical bounds on its robustness guarantees. Our experiments show the applicability of our approach for certification of model's robustness to a random transformation of input. An important question that is not considered in our work is the worst-case analysis of robustness to synthetic transformations. Future work includes analysis of the discrepancy between worst-case transformations of general type and corresponding random transformations. A possible gap between certification with probability and certification in worst-case should be carefully analyzed and narrowed.

Acknowledgements

This work was partially supported by a grant for research centers in the field of artificial intelligence, provided by the Analytical Center for the Government of the Russian Federation in accordance with the subsidy agreement (agreement identifier 00000D730321P5Q0002) and the agreement with the Ivannikov Institute for System Programming of the Russian Academy of Sciences dated November 2, 2021 No. 70-2021-00142.

References

- [Alfarra et al. 2021] Alfarra, M.; Bibi, A.; Khan, N.; Torr, P. H.; and Ghanem, B. 2021. Deformrs: Certifying input deformations with randomized smoothing. *arXiv preprint arXiv:2107.00996*.
- [Anil, Lucas, and Grosse 2019] Anil, C.; Lucas, J.; and Grosse, R. 2019. Sorting out Lipschitz function approximation. In *International Conference on Machine Learning*, 291–301. PMLR.
- [Athalye, Carlini, and Wagner 2018] Athalye, A.; Carlini, N.; and Wagner, D. 2018. Obfuscated gradients give a false sense of security: Circumventing defenses to adversarial examples. In *International conference on machine learning*, 274–283. PMLR.
- [Balunović et al. 2019] Balunović, M.; Baader, M.; Singh, G.; Gehr, T.; and Vechev, M. 2019. Certifying geometric robustness of neural networks. *Advances in Neural Information Processing Systems 32*.
- [Boucheron, Lugosi, and Bousquet 2003] Boucheron, S.; Lugosi, G.; and Bousquet, O. 2003. Concentration inequalities. In *Summer School on Machine Learning*, 208–240. Springer.
- [Bunel et al. 2017] Bunel, R.; Turkaslan, I.; Torr, P. H.; Kohli, P.; and Kumar, M. P. 2017. A unified view of piecewise linear neural network verification. *arXiv preprint arXiv:1711.00455*.
- [Carlini and Wagner 2017a] Carlini, N., and Wagner, D. 2017a. Adversarial examples are not easily detected: Bypassing ten detection methods. In *Proceedings of the 10th ACM workshop on artificial intelligence and security*, 3–14.
- [Carlini and Wagner 2017b] Carlini, N., and Wagner, D. 2017b. Towards evaluating the robustness of neural networks. In 2017 ieee symposium on security and privacy (sp), 39–57. IEEE.
- [Clopper and Pearson 1934] Clopper, C. J., and Pearson, E. S. 1934. The use of confidence or fiducial limits illustrated in the case of the binomial. *Biometrika* 404–413.
- [Cohen, Rosenfeld, and Kolter 2019] Cohen, J.; Rosenfeld, E.; and Kolter, Z. 2019. Certified adversarial robustness via randomized smoothing. In *International Conference on Machine Learning*, 1310–1320. PMLR.
- [Dvijotham et al. 2018] Dvijotham, K.; Stanforth, R.; Gowal, S.; Mann, T. A.; and Kohli, P. 2018. A dual approach to scalable verification of deep networks. In *UAI*, volume 1, 3.

- [Ehlers 2017] Ehlers, R. 2017. Formal verification of piecewise linear feed-forward neural networks. In *International Symposium on Automated Technology for Verification and Analysis*, 269–286. Springer.
- [Engstrom et al. 2018] Engstrom, L.; Tran, B.; Tsipras, D.; Schmidt, L.; and Madry, A. 2018. A rotation and a translation suffice: Fooling cnns with simple transformations.
- [Fischer, Baader, and Vechev 2020] Fischer, M.; Baader, M.; and Vechev, M. 2020. Certified defense to image transformations via randomized smoothing.
- [Goodfellow, Shlens, and Szegedy 2014] Goodfellow, I. J.; Shlens, J.; and Szegedy, C. 2014. Explaining and harnessing adversarial examples. *arXiv* preprint *arXiv*:1412.6572.
- [Gowal et al. 2018] Gowal, S.; Dvijotham, K.; Stanforth, R.; Bunel, R.; Qin, C.; Uesato, J.; Arandjelovic, R.; Mann, T.; and Kohli, P. 2018. On the effectiveness of interval bound propagation for training verifiably robust models. *arXiv* preprint arXiv:1810.12715.
- [Horváth et al. 2021] Horváth, M. Z.; Müller, M. N.; Fischer, M.; and Vechev, M. 2021. Boosting randomized smoothing with variance reduced classifiers.
- [Hosseini and Poovendran 2018] Hosseini, H., and Poovendran, R. 2018. Semantic adversarial examples. In *Proceedings of the IEEE Conference on Computer Vision and Pattern Recognition Workshops*, 1614–1619.
- [Joshi et al. 2019] Joshi, A.; Mukherjee, A.; Sarkar, S.; and Hegde, C. 2019. Semantic adversarial attacks: Parametric transformations that fool deep classifiers. In *Proceedings of the IEEE/CVF International Conference on Computer Vision*, 4773–4783.
- [Kanbak, Moosavi-Dezfooli, and Frossard 2018] Kanbak, C.; Moosavi-Dezfooli, S.-M.; and Frossard, P. 2018. Geometric robustness of deep networks: analysis and improvement. In *Proceedings of the IEEE Conference on Computer Vision and Pattern Recognition*, 4441–4449.
- [Katz et al. 2017] Katz, G.; Barrett, C.; Dill, D. L.; Julian, K.; and Kochenderfer, M. J. 2017. Reluplex: An efficient smt solver for verifying deep neural networks. In *International Conference on Computer Aided Verification*, 97–117. Springer.
- [Lecuyer et al. 2019] Lecuyer, M.; Atlidakis, V.; Geambasu, R.; Hsu, D.; and Jana, S. 2019. Certified robustness to adversarial examples with differential privacy. In 2019 IEEE Symposium on Security and Privacy (SP), 656–672. IEEE.
- [Levine and Feizi 2020] Levine, A., and Feizi, S. 2020. Robustness certificates for sparse adversarial attacks by randomized ablation. In *Proceedings of the AAAI Conference on Artificial Intelligence*, volume 34, 4585–4593.
- [Li et al. 2018a] Li, B.; Chen, C.; Wang, W.; and Carin, L. 2018a. Certified adversarial robustness with additive noise. *arXiv preprint arXiv:1809.03113*.
- [Li et al. 2018b] Li, T.-M.; Aittala, M.; Durand, F.; and Lehtinen, J. 2018b. Differentiable monte carlo ray tracing

- through edge sampling. ACM Transactions on Graphics (TOG) 37(6):1–11.
- [Li et al. 2019] Li, Q.; Haque, S.; Anil, C.; Lucas, J.; Grosse, R. B.; and Jacobsen, J.-H. 2019. Preventing gradient attenuation in Lipschitz constrained convolutional networks. *Advances in Neural Information Processing Systems* 32:15390–15402.
- [Li et al. 2021] Li, L.; Weber, M.; Xu, X.; Rimanic, L.; Kailkhura, B.; Xie, T.; Zhang, C.; and Li, B. 2021. TSS: Transformation-specific smoothing for robustness certification.
- [Liu et al. 2018] Liu, H.-T. D.; Tao, M.; Li, C.-L.; Nowrouzezahrai, D.; and Jacobson, A. 2018. Beyond pixel norm-balls: Parametric adversaries using an analytically differentiable renderer. *arXiv preprint arXiv:1808.02651*.
- [Mangal, Nori, and Orso 2019] Mangal, R.; Nori, A. V.; and Orso, A. 2019. Robustness of neural networks: A probabilistic and practical approach. In 2019 IEEE/ACM 41st International Conference on Software Engineering: New Ideas and Emerging Results (ICSE-NIER), 93–96. IEEE.
- [Mohapatra et al. 2020a] Mohapatra, J.; Ko, C.-Y.; Weng, T.-W.; Chen, P.-Y.; Liu, S.; and Daniel, L. 2020a. Higher-order certification for randomized smoothing. *arXiv* preprint *arXiv*:2010.06651.
- [Mohapatra et al. 2020b] Mohapatra, J.; Weng, T.-W.; Chen, P.-Y.; Liu, S.; and Daniel, L. 2020b. Towards verifying robustness of neural networks against a family of semantic perturbations. In *Proceedings of the IEEE/CVF Conference on Computer Vision and Pattern Recognition*, 244–252.
- [Moosavi-Dezfooli, Fawzi, and Frossard 2016] Moosavi-Dezfooli, S.-M.; Fawzi, A.; and Frossard, P. 2016. Deepfool: a simple and accurate method to fool deep neural networks. In *Proceedings of the IEEE Conference on Computer Vision and Pattern Recognition*, 2574–2582.
- [Paley and Zygmund 1930] Paley, R., and Zygmund, A. 1930. On some series of functions,(1). In *Mathematical Proceedings of the Cambridge Philosophical Society*, volume 26, 337–357. Cambridge University Press.
- [Paszke et al. 2019] Paszke, A.; Gross, S.; Massa, F.; Lerer, A.; Bradbury, J.; Chanan, G.; Killeen, T.; Lin, Z.; Gimelshein, N.; Antiga, L.; et al. 2019. Pytorch: An imperative style, high-performance deep learning library. Advances in Neural Information Processing Systems 32:8026–8037.
- [Raghunathan, Steinhardt, and Liang 2018] Raghunathan, A.; Steinhardt, J.; and Liang, P. 2018. Semidefinite relaxations for certifying robustness to adversarial examples. *arXiv preprint arXiv:1811.01057*.
- [Riba et al. 2020] Riba, E.; Mishkin, D.; Ponsa, D.; Rublee, E.; and Bradski, G. 2020. Kornia: an open source differentiable computer vision library for pytorch. In *Proceedings of the IEEE/CVF Winter Conference on Applications of Computer Vision*, 3674–3683.
- [Salman et al. 2019] Salman, H.; Yang, G.; Li, J.; Zhang, P.; Zhang, H.; Razenshteyn, I.; and Bubeck, S. 2019. Provably

- robust deep learning via adversarially trained smoothed classifiers. arXiv preprint arXiv:1906.04584.
- [Serrurier et al. 2021] Serrurier, M.; Mamalet, F.; González-Sanz, A.; Boissin, T.; Loubes, J.-M.; and del Barrio, E. 2021. Achieving robustness in classification using optimal transport with hinge regularization. In *Proceedings of the IEEE/CVF Conference on Computer Vision and Pattern Recognition*, 505–514.
- [Singh et al. 2019] Singh, G.; Gehr, T.; Püschel, M.; and Vechev, M. 2019. An abstract domain for certifying neural networks. *Proceedings of the ACM on Programming Languages* 3(POPL):1–30.
- [Szegedy et al. 2013] Szegedy, C.; Zaremba, W.; Sutskever, I.; Bruna, J.; Erhan, D.; Goodfellow, I.; and Fergus, R. 2013. Intriguing properties of neural networks. *arXiv preprint arXiv:1312.6199*.
- [Tramer et al. 2020] Tramer, F.; Carlini, N.; Brendel, W.; and Madry, A. 2020. On adaptive attacks to adversarial example defenses. *arXiv preprint arXiv:2002.08347*.
- [Weng et al. 2019] Weng, L.; Chen, P.-Y.; Nguyen, L.; Squillante, M.; Boopathy, A.; Oseledets, I.; and Daniel, L. 2019. PROVEN: Verifying robustness of neural networks with a probabilistic approach. In *International Conference on Machine Learning*, 6727–6736. PMLR.
- [Wong and Kolter 2018] Wong, E., and Kolter, Z. 2018. Provable defenses against adversarial examples via the convex outer adversarial polytope. In *International Conference on Machine Learning*, 5286–5295. PMLR.
- [Xiao et al. 2018] Xiao, C.; Zhu, J.-Y.; Li, B.; He, W.; Liu, M.; and Song, D. 2018. Spatially transformed adversarial examples. *arXiv preprint arXiv:1801.02612*.
- [Zhai et al. 2020] Zhai, R.; Dan, C.; He, D.; Zhang, H.; Gong, B.; Ravikumar, P.; Hsieh, C.-J.; and Wang, L. 2020. Macer: Attack-free and scalable robust training via maximizing certified radius. *arXiv preprint arXiv:2001.02378*.