Contrastive Learning for Fair Representations

Aili Shen, Xudong Han, Trevor Cohn, Timothy Baldwin, Lea Frermann

School of Computing and Information Systems The University of Melbourne Victoria 3010, Australia

{aili.shen, t.cohn, tbaldwin, lfrermann}@unimelb.edu.au, xudongh1@student.unimelb.edu.au

Abstract

Trained classification models can unintentionally lead to biased representations and predictions, which can reinforce societal preconceptions and stereotypes. Existing debiasing methods for classification models, such as adversarial training, are often expensive to train and difficult to optimise. In this paper, we propose a method for mitigating bias in classifier training by incorporating contrastive learning, in which instances sharing the same class label are encouraged to have similar representations, while instances sharing a protected attribute are forced further apart. In such a way our method learns representations which capture the task label in focused regions, while ensuring the protected attribute has diverse spread, and thus has limited impact on prediction and thereby results in fairer models. Extensive experimental results across four tasks in NLP and computer vision show (a) that our proposed method can achieve fairer representations and realises bias reductions compared with competitive baselines; and (b) that it can do so without sacrificing main task performance; (c) that it sets a new state-of-the-art performance in one task despite reducing the bias. Finally, our method is conceptually simple and agnostic to network architectures, and incurs minimal additional compute cost.

Introduction

Neural methods have achieved great success for classification tasks in NLP and computer vision. However, datasets which neural models are trained on embody cultural and societal stereotypes from the real world. Models trained on such datasets often capture spurious correlations between target labels and protected attributes, leading to biased predictions (i.e., models perform unequally for different subgroups) and leakage of authorship-related sensitive information from learned representations (i.e., attackers can recover the demographic information from learned representations). This kind of unfairness has been identified in various tasks, such as twitter sentiment analysis (Blodgett, Green, and O'Connor 2016; Han, Baldwin, and Cohn 2021b), partof-speech tagging (Hovy and Søgaard 2015; Li, Baldwin, and Cohn 2018; Han, Baldwin, and Cohn 2021a), and image activity recognition (Wang et al. 2019; Zhao et al. 2017).

To mitigate bias associated with protected attributes, various kinds of methods have been proposed (Zhao et al. 2018, 2017; Li, Baldwin, and Cohn 2018). Data manipulation, such as balancing the dataset with respect to the protected attribute (Wang et al. 2019) and augmenting a genderbiased dataset with gender-swapped sentences (Zhao et al. 2018), can reduce bias at the input level, however it can be costly in terms of time and compute resources. And it has been demonstrated that it is not an effective way to reduce bias. Adversarial training is a popular method for mitigating bias by preventing a discriminator from reverse engineering protected attribute information from learned representations (Elazar and Goldberg 2018; Resheff et al. 2019; Han, Baldwin, and Cohn 2021b,a; Li, Baldwin, and Cohn 2018). However, it is often difficult to optimise and increases model complexity and, consequently, computational cost.

We propose a novel debiasing method based on contrastive learning (Oord, Li, and Vinyals 2018; Li et al. 2021a; Tian, Krishnan, and Isola 2020; Henaff 2020; Bui et al. 2021; Li et al. 2021b; Chen et al. 2020b). Driven by the intuition that good and fair representations for classification should pull instances together only if they belong to the same class but not based on shared protected attributes (such as gender or race), we present an effective debiasing method based on contrastive learning. Specifically, our proposed method combines two contrastive loss components with a cross-entropy loss, thereby maximising the similarities of instance pairs which share a main task label and minimising the similarities of such pairs from the protected attribute perspective. To the best of our knowledge, our work is the first to integrate contrastive loss components to obtain fairer representations. We demonstrate the effectiveness of our method across four tasks, spanning NLP and computer vision. Our contributions in this work are:

- We present a debiasing method based on contrastive learning, combining cross-entropy loss with two con-trastive loss components;
- Experimental results over four NLP and computer vision tasks show that our proposed method achieves the best accuracy–fairness tradeoff in each case;
- Our method is simple to implement and agnostic to model architectures, and incurs minimal additional computing cost.

Copyright © 2022, Association for the Advancement of Artificial Intelligence (www.aaai.org). All rights reserved.

Related Work

We briefly review research in the two most related areas: debiasing methods and contrastive learning.

Debiasing Methods

Prior debiasing methods fall into three categories. First, data manipulation aims to balance the input, followed by retraining the model on a fairer dataset (Wang et al. 2019; Badjatiya, Gupta, and Varma 2019; De-Arteaga et al. 2019; Elazar and Goldberg 2018). However, it has been shown to be both computationally prohibitive for large datasets or models, and ineffective in ensuring fair models (De-Arteaga et al. 2019; Wang et al. 2019). Second, post-processing methods "bleach" sensitive information from learnt representations after main task training. For example, Iterative Null Space Projection (INLP; Ravfogel et al. (2020)) iteratively trains a linear discriminator over a protected attribute given pre-computed fixed representations. The representations are then projected onto the linear discriminator's nullspace, thereby making it difficult for a linear classifier to identify the protected attribute. In the third category, approaches augment the original training objective, to encourage the model to learn representations that are oblivious to protected attributes. Adversarial models are the prime example (Li, Baldwin, and Cohn 2018; Zhang, Lemoine, and Mitchell 2018; Resheff et al. 2019; Wang et al. 2019; Barrett et al. 2019; Han, Baldwin, and Cohn 2021b), in leveraging one (Li, Baldwin, and Cohn 2018; Elazar and Goldberg 2018) or more (Han, Baldwin, and Cohn 2021b) discriminators to encourage the main model to learn representations that do not reveal protected information. Our method also introduces an augmented objective, however, unlike adversarial methods, it does not add additional model parameters, and hence is computationally much lighter weight. We compare our method against INLP and adversarial baselines.

Contrastive Learning

The basic idea behind contrastive learning (CL) is to pull similar instances together and push dissimilar instances apart by maximising the similarities of similar instances and minimising those of dissimilar pairs within the unit feature space (Oord, Li, and Vinyals 2018; Tian, Krishnan, and Isola 2020; Li et al. 2021a; Grill et al. 2020; Chen et al. 2020a; Henaff 2020). CL has been particularly successful in computer vision, where positive (similar) instance pairs can be generated via data augmentation (i.e., systematic, meaninginvariant manipulation of an input image such as cropping or blurring (Chen et al. 2020a; Fang et al. 2020; Cubuk et al. 2019)), and negative (dissimilar) instance pairs correspond to different items in the original data. More recently, supervised contrastive learning (SCL) was proposed in the context of classification, where positive instances belong to the same class, and negative instances belong to different classes (Khosla et al. 2020). SCL, when combined with a cross entropy loss, has been shown to improve model robustness to noise and data sparsity (Gunel et al. 2021) as well as adversarial attacks (Bui et al. 2021). We adapt SCL to fair supervised learning, and present evidence of its effectiveness in learning debiased representations and fair classifiers.

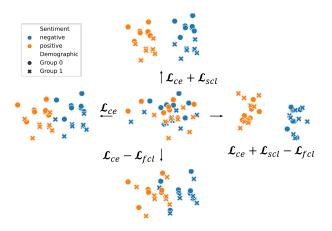


Figure 1: Illustration of our proposed method in the context of sentiment classification, where \mathcal{L}_{ce} is cross-entropy loss, \mathcal{L}_{scl} is contrastive loss based on main task, and \mathcal{L}_{fcl} is contrastive loss based on the protected attribute.

Fair & Supervised Contrastive Learning

Our proposed method equips supervised contrastive learning with an improved loss function which simultaneously encourages data separation in terms of the main class labels, and discourages the differentiation of data points on the basis of their protected attributes. Fair contrastive learning is illustrated in Figure 1, and is compatible with different classifier architectures and data modalities, such as language and vision. Our architecture consists of three components:

- An embedding module, e = Embed (x), which maps an input instance x (e.g., a document or an image) to a vector representation e, which is in turn used as input to the encoder network;
- 2. An *encoder network*, h = Enc(e), which maps the input representation to the final hidden representation;
- 3. An *aggregated objective* (\mathcal{L}_*) , which is a weighted combination of a cross-entropy loss, contrastive loss based on main task labels, and contrastive loss based on protected attribute labels.

Cross-entropy Loss

The cross-entropy loss is defined as

$$\mathcal{L}_{ce} = -\frac{1}{N} \sum_{i=1}^{N} \sum_{c=1}^{Y} y_{i,c} \log \hat{y}_{i,c},$$
(1)

where Y is the number of main task classes; $y_{i,c}$ denotes that the *i*th instance belongs to the main task class c; $\hat{y}_{i,c}$ denotes the predicted probability of the *i*th instance belonging to the main task class c; and $\hat{y}_{i,c}$ is the softmax output from the classifier, whose input is h. However, cross-entropy loss focuses only on maximising the predicted probability of the *i*th instance belonging to the gold-standard class, and not on how similar versus dissimilar instances are located in representation space. In this work, we explicitly model the similarity of instances in the representation space via supervised contrastive learning.

Contrastive Losses

Given a mini-batch with a set of N randomly sampled instances, positive instance pairs (those which are truly equivalent) and negative instance pairs (those representing distinct concepts) are formed. We use two different criteria for creating these pairs: their main task label, and their protected attribute, as described below. Assuming a batch of positive and negative pairs, the contrastive loss is computed as,

$$\mathcal{L}_{\rm scl} = \sum_{i=1}^{N} \frac{-1}{|P(i)|} \sum_{p \in P(i)} \log \frac{\exp(\tilde{\boldsymbol{h}}_i \cdot \tilde{\boldsymbol{h}}_p / \tau)}{\sum_{q \in Q(i)} \exp(\tilde{\boldsymbol{h}}_i \cdot \tilde{\boldsymbol{h}}_q / \tau)}, \quad (2)$$

where $i=1\ldots N$ is the index of an instance in the mini-batch, and $Q(i) \equiv \{1\ldots N\} \setminus \{i\};$ $\tilde{h}_i = l_2(\textit{Enc}(\textit{Embed}(x_i)))$ is the normalised representation; and $\tau > 0$ is a scalar temperature parameter controlling softness. $P(i) \equiv \{p \in Q(i) : y^p = y^i\}$ is the set of instances that result in positive pairs with the *i*th instance, and |P(i)| is its cardinality. We next describe how positive/negative pairs are created.

Supervised Contrastive Loss: \mathcal{L}_{scl} is computed on positive and negative samples constructed based on main task labels (e.g., POS vs NEG sentiment), where instances in the mini-batch belonging to the same main task class are used to construct positive samples; otherwise, they are used to form negative samples. The intuition behind this loss component is that representations that are well-separated for the main task are more desirable, as illustrated in the top quadrant of Figure 1, where the main task labels are indicated in blue and orange, and are separated into distinct clusters.

Fair Contrastive Loss: \mathcal{L}_{fcl} is based on positive and negative samples with respect to protected attribute labels (e.g., MALE vs FEMALE), where instances belonging to the same protected attribute class form positive samples; otherwise, they are used to construct negative samples. Our goal is to infer latent representations which are oblivious to the protected attribute of an instance. We enforce representations of instances with different protected attribute values to mix together by discouraging the model from effectively contrasting those instances, with the goal of reducing the correlation between the main task and protected attribute. This intuition is illustrated in the bottom quadrant of Figure 1.

Objective Function

Our final objective incorporates both contrastive learning methods, to produce task-indicative and protected-attributeagnostic representations, as illustrated in the right quadrant of Figure 1. It is formulated as a weighted average of \mathcal{L}_{ce} , \mathcal{L}_{scl} , and \mathcal{L}_{fcl} ,

$$\mathcal{L}_* = \alpha \mathcal{L}_{ce} + \beta \{ \mathcal{L}_{scl} - \mathcal{L}_{fcl} \}.$$
(3)

The second term, \mathcal{L}_{scl} , pulls instances from the same main task label closer together, and pushes instances from different classes further apart, while the third term, \mathcal{L}_{fcl} , encourages instances with the same protected attribute to stay apart and instances from different classes to mix together. α and β

are hyperparameters that control the relative importance of the cross entropy and contrastive learning terms.

We experiment with two versions of the presented model. Con_{*} learns all components in an end-to-end fashion. In addition, we present a pipelined setup, where we first train the $Enc(\cdot)$ module using the two contrastive loss components $\mathcal{L}_{scl} - \mathcal{L}_{fcl}$, and then use its output to train a logistic classifier for the main classification task. This method is denoted as Con^{ft}.

Our method differs from existing debiasing methods in that fairer representations and predictions are: (1) achieved via contrastive learning rather than data manipulation; (2) jointly trained with the base classifier, rather than removing protected attribute information through post-processing, such as with INLP (Ravfogel et al. 2020); and (3) obtained without the need to train an additional network, as necessary for adversarial methods (Li, Baldwin, and Cohn 2018). We show in extensive experiments that our model is superior to adversarial and post-processing methods in terms of the performance–fairness tradeoff, and more efficient to train than adversarial debiasing.

Experiments

We vary the architecture of Embed (.) across different tasks, and do not finetune it during training.¹ The architecture of $Enc(\cdot)$ consists of two fully-connected layers with a hidden size of 300. All models are trained and evaluated on the same dataset splits, and models are selected based on their performance on the development set. For fair comparisons, we finetune the learning rate, batch size, and extra hyperparameters introduced by the corresponding debiasing methods for each model on each dataset. Details of the hyperparameters for each model and dataset, such as the number of layers and activation functions, are included in Supplementary Material. For all experiments, we use the Adam optimiser (Kingma and Ba 2015) and early stopping with a patience of 5. In the absence of a standardised method for performing model selection in fairness research (noting the complexity of model selection given the multi-objective accuracy-fairness tradeoff), we determine the best-achievable accuracy for a given model, and select the hyperparameter settings that minimise GAP while maintaining accuracy as close as possible to the best-achievable value (all based on the dev set). The development of a robust, reproducible, standardised model selection method is desperately needed in fairness research, and something that we plan to investigate in future work.

Baselines

We compare our method with various baselines:

- 1. CE: train *Enc* (·) with cross-entropy loss and no explicit bias mitigation.
- 2. INLP: train *Enc*(·) with cross-entropy loss, and apply iterative null-space projection ("INLP": Ravfogel et al.

¹For hate speech detection and activity recognition, $Embed(\cdot)$ is first pretrained or finetuned to obtain task-specific representations, and then fixed in later stages of training.

(2020)) to the learned representations. Specifically, a linear discriminator is iteratively trained over the protected attribute to project the representation onto the discriminator's null-space, thereby reducing protected attribute information from the representation.

3. Adv: jointly train *Enc*(·) with cross-entropy loss and an ensemble of 3 adversarial discriminators over the protected attribute, with an orthogonality constraint applied to each pair of sub-discriminators to encourage them to learn different aspects of the representations (Han, Baldwin, and Cohn 2021b).

Evaluation Metrics

To evaluate the performance of models on the main task, we adopt **Accuracy** for all four datasets. We measure model bias in a number of different ways, via bias in the model predictions or linear leakage over hidden or logit representations.

True positive rate (TPR) gap measures the difference in TPR between binary protected attribute a and $\neg a$ for each main task class, defined as $\text{GAP}_{a,y}^{\text{TPR}} = |\text{TPR}_{a,y} - \text{TPR}_{\neg a,y}|, y \in Y$, where $\text{TPR}_{a,y} = \mathbb{P}\{\hat{y} = y | y, a\}$. Here \hat{y} and y are the predicted and gold-standard main task labels; Y is the set of main task labels; and a and $\neg a$ represent the binary protected attribute value (such as FEMALE vs. MALE, or AAE vs. SAE). $TPR_{a,y}$ measures the percentage of correct predictions among instances with main task label y and protected attribute a. GAP^{TPR}_{a,y} measures the absolute difference between the two different groups represented by the protected attribute, with a larger absolute value indicating larger bias. A difference of 0 indicates a fair model, as the prediction \hat{y} is conditionally independent of protected attribute a. Note that this formulation of the metric does not generalise to multiclass protected attributes, but in all four datasets used in this paper, all protected attributes are binary. To be able to evaluate fairness where the main task label is multiclass, we follow De-Arteaga et al. (2019) and Ravfogel et al. (2020) in calculating the root mean square of $GAP_{a,y}^{TPR}$ over all classes $y \in Y$, to get a single score:

$$GAP = \sqrt{\frac{1}{|Y|} \sum_{y \in Y} (GAP_{a,y}^{TPR})^2}$$
(4)

Linear leakage measures the ability of a linear classifier to recover the protected attribute from a model's output hidden representations or logits.

- 1. Leakage@h: based on the final hidden representation before the classifier layer.
- 2. Leakage@ $\hat{\mathbf{y}}$: based on the main task output \hat{y} (logits).

In each case, we train a linear-kernel SVM on outputs generated for the training instances, and measure leakage over the test instances. Lower values indicate a fairer model.

Tradeoff is a single aggregate measure comprising model performance as well as the three fairness metrics (GAP and leakage at h and \hat{y}). Before aggregation, we scale each metric to the unit interval by dividing the model-specific

values by their respective maximum $(N(\cdot))$, so that normalized values reflect the performance of each model relative to the best result. Next we assign predictive performance and overall fairness equal weights. Between fairness measures, we weigh prediction bias equal to overall leakage, leading to: Tradeoff= $\frac{1}{2}N(\text{Accuracy}) + \frac{1}{4}N(1-\text{GAP}) + \frac{1}{8}N(1-\text{Leakage}@\mathbf{h}) + \frac{1}{8}N(1-\text{Leakage}@\hat{\mathbf{y}})$. The best achievable Tradeoff is 1, which indicates that a model outperformed all other models with respect to all metrics.

Efficiency measures the GPU time required to train a model to achieve the reported results, averaged over 10 runs.

We apply our models across 4 datasets, covering NLP and vision tasks, in the form of both binary and multiclass main task classification problems. We report results in terms of accuracy, fairness (GAP and linear leakage), and efficiency across all tasks. We additionally explore the accuracy–fairness tradeoff in detail for one binary NLP task (**Moji**) and one multi-class computer vision task (**imSitu**).

Experiment 1: Twitter Sentiment Analysis

Task and Dataset The task is to predict the binary sentiment for a given English tweet, based on the dataset of Blodgett, Green, and O'Connor (2016) (**Moji** hereafter), where each tweet is also annotated with a binary private attribute indirectly capturing the race of the tweet author as either African American English (AAE) or Standard American English (SAE). Following previous studies (Ravfogel et al. 2020; Han, Baldwin, and Cohn 2021b), the training dataset is balanced with respect to both sentiment and race but skewed in terms of sentiment–race combinations (40% HAPPY -AAE, 10% HAPPY -SAE, 10% SAD -AAE, and 40% SAD -SAE, respectively).² The number of instances in the training, dev, and test sets are 100k, 8k, and 8k, respectively.

Implementation Details Following previous work (Elazar and Goldberg 2018; Ravfogel et al. 2020; Han, Baldwin, and Cohn 2021b), we use DeepMoji (Felbo et al. 2017), a model pretrained over 1.2 billion English tweets, as $Embed(\cdot)$ to obtain text representations. The parameters of DeepMoji are fixed in our experiments.

Results Table 1 (**Moji**) presents the results. Compared to the CE model, INLP moderately reduces model bias across all metrics while retaining comparable accuracy, and Adv improves main task accuracy compared to CE while simultaneously reducing model bias. Both versions of our model, Con_{*} and Con^{ft}, lead to the largest gain in accuracy and also the largest bias reduction across all metrics by a large margin. With leakage scores around 55, our model approaches the lower-bound value of 50 (indicating that an attacker would guess the binary protected attribute at exactly chance level). Overall, our methods achieve the best accuracy–fairness tradeoff. It is encouraging to see that incorporating debiasing techniques can contribute to improvement on the main task. We hypothesise that incorporating

²Note that the dev and test set are balanced in terms of sentiment-race combinations.

Dataset	Model	Accuracy↑	GAP↓	Leakage@h↓	Leakage@ŷ↓	Tradeoff	Time↓
	CE	$72.09 {\pm} 0.65$	40.21±1.23	85.75±0.46	$70.96{\pm}2.11$	0.77	$1.0 \times$
Мојі	INLP	$72.81 {\pm} 0.01$	36.81 ± 3.49	$68.15 {\pm} 1.98$	$67.80{\pm}1.80$	0.84	-
	Adv	$74.47 {\pm} 0.68$	$30.59 {\pm} 2.94$	$81.98 {\pm} 2.90$	$65.04{\pm}1.49$	0.84	6.5 imes
	Con^{ft}_{*}	75.99 ±0.20	$14.40{\pm}1.83$	$57.01 {\pm} 2.41$	$55.42{\pm}1.14$	0.99	0.2 imes
	Con _*	$75.84{\pm}0.16$	13.92 ±0.44	55.75 ±0.21	55.32 ±0.25	1.00	$1.5 \times$
Hate speech	CE	85.04 ±0.04	$18.03 {\pm} 0.20$	$62.70 {\pm} 0.25$	54.51±3.10	0.95	$1.0 \times$
	INLP	$83.76 {\pm} 0.12$	13.35 ±0.46	56.81 ± 2.61	52.38±0.11	0.98	-
	Adv	$84.00 {\pm} 1.39$	17.34 ± 3.45	58.44 ± 1.44	53.22 ± 1.75	0.96	7.6 imes
	Con^{ft}_{*}	$83.99 {\pm} 0.35$	$14.01 {\pm} 0.70$	52.83 ±0.24	$52.57 {\pm} 0.18$	0.99	0.6 imes
	Con _*	$83.56{\pm}0.48$	$13.49{\pm}1.80$	52.84 ±1.80	$52.51 {\pm} 0.45$	0.99	$1.9 \times$
Bios	CE	82.19 ±0.04	$16.68 {\pm} 0.46$	99.24±0.05	92.72±0.85	0.76	$1.0 \times$
	INLP	$79.42 {\pm} 0.28$	$15.45 {\pm} 1.05$	$92.77 {\pm} 6.22$	$67.01 {\pm} 0.77$	0.85	-
	Adv	$79.72{\pm}1.02$	$16.78 {\pm} 0.87$	71.41 ± 7.44	$69.54{\pm}6.62$	0.92	$2.8 \times$
	Con^{ft}_{*}	$56.57 {\pm} 0.97$	7.35±1.18	66.66±2.29	61.06 ±1.34	0.84	0.2 imes
	Con _*	$81.69{\pm}0.07$	$16.83{\pm}0.36$	$75.20{\pm}1.10$	$66.38{\pm}1.12$	0.93	0.9 imes
imSitu	CE	58.97 ±0.66	11.77±0.73	$72.78 {\pm} 0.70$	$64.96 {\pm} 0.30$	0.94	$1.0 \times$
	INLP	$57.36 {\pm} 0.47$	$10.53 {\pm} 0.87$	60.10 ±2.04	$59.06 {\pm} 0.38$	0.97	-
	Adv	$58.38{\pm}0.50$	$10.58 {\pm} 0.60$	$67.31 {\pm} 0.94$	$62.37 {\pm} 0.73$	0.97	$4.5 \times$
	Con^{ft}_{*}	$57.67 {\pm} 0.30$	9.41 ±1.12	$71.04{\pm}0.83$	58.34±0.47	0.97	0.1 imes
	Con _*	$57.14{\pm}0.83$	$10.41 {\pm} 0.77$	$64.44{\pm}1.37$	$59.51 {\pm} 1.47$	0.98	0.9 imes

Table 1: Experimental results on the four datasets (averaged over 10 runs). The best result for each dataset is indicated in bold. Here, \uparrow and \downarrow indicate that higher and lower performance, resp., is better for the given metric.

debiasing techniques (either in the form of adversarial training or contrastive loss) acts as a form of regularisation, leading to greater robustness over the training dataset skew relative to the unbiased test set.

Accuracy–Fairness tradeoff. We plot the tradeoff between Accuracy and Leakage@h for INLP, Adv, and Con_{*} on the test set in Figure 2, where points in red circles are Pareto frontiers for each model.³ The results are obtained by varying the most-sensitive hyperparameter for each model: the number of iterations for INLP, the weight for adversarial loss for Adv, and β for our method Con_{*}. We can see that our proposed method achieves the best performance in terms of both Accuracy and Leakage@h, while INLP and Adv achieve better Leakage@h at the cost of Accuracy.

Experiment 2: Hate Speech Detection

Task and Dataset The task is to predict whether a tweet contains hate speech, based on the English Twitter dataset of Huang et al. (2020) (**Hate speech**), where each instance is labelled with several binary protected author attributes: binary gender (m/f), race (white/non-white), and age ($\leq 29/>29$). Following the work of Huang et al. (2020) and Han, Baldwin, and Cohn (2021a), we debias models for age, which was shown to lead to the highest model bias in

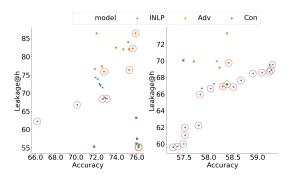


Figure 2: Accuracy vs. Leakage@h of different models on the **Moji** (left) and **imSitu** (right) test set, as we vary the most sensitive hyperparameter for each model. Note that points in red circles are pareto-optimal for each model.

prior work. We use the standard data split of 31K/7K/7K train/dev/test instances, respectively.

Implementation Details Following Huang et al. (2020) and Han, Baldwin, and Cohn (2021a), we train a bidirectional Gated Recurrent Unit (Cho et al. 2014) (bi-GRU) with a cell size of 200 to predict whether a tweet contains abusive language, which is later used as $Embed(\cdot)$ to obtain text representations (400d). We opt for a bi-GRU architecture as it has been shown to achieve the best bias reduction on the dataset (Huang et al. 2020).

³Given two predictions whose Accuracy and Leakage@h are (a_1, b_1) and (a_2, b_2) , if $a_1 > a_2$ and $b_1 < b_2$, we say the prediction (a_2, b_2) is dominated by the prediction (a_1, b_1) ; otherwise, they are non-dominated predictions, and form part of the Pareto frontier.

Results Table 1 (**Hate speech**) shows the results on the test set. The vanilla CE model results in less bias on this dataset compared to **Moji**, across all bias metrics, presumably because the train/dev/test distributions are the same for **Hate speech**, but not for **Moji** (see Experiment 1). The drop in main task performance is comparable across all methods. INLP achieves the largest reduction in bias except for Leakage@h, while Adv decreases bias only slightly. On the other hand, Con_* and Con_*^{ft} achieve comparable debiasing performance with INLP in terms of GAP, the best performance in terms of Leakage@h among all methods, and the best overall Tradeoff.

Experiment 3: Profession Classification

Task and Dataset The task is to predict a person's profession given their biography, based on the dataset of De-Arteaga et al. (2019), consisting of short online biographies which have been labelled with one of 28 professions (main task label) and binary gender (protected attribute). We use the dataset split of (De-Arteaga et al. 2019; Ravfogel et al. 2020), consisting of 257K/40K/99K train/dev/test instances.⁴

Implementation Details Following the work of Ravfogel et al. (2020), we use the "CLS" token representation of the pretrained uncased BERT-base (Devlin et al. 2019) as $Embed(\cdot)$, without any further finetuning.

Results Table 1 (**Bios**) shows the results on the test set. We can see that INLP achieves the best performance in terms of GAP, but the absolute bias reduction is small compared to CE. Con_{*} achieves the best performance in terms of Leakage@ \hat{y} at similar accuracy to CE, while Adv achieves the best performance in terms of Leakage@h. While Con_*^{ft} substantially reduces bias across the three fairness metrics, it comes at the cost of a large drop in Accuracy, indicating the necessity of explicitly incorporating class information during training for this task. Worryingly, both Adv and Con_{*} actually marginally increase GAP. We hypothesise that this is because of the multi-class setting (28 classes), and the larger number of main task classes inhibiting the ability of adversarial training and contrastive learning to mitigate bias in the model under joint training. Overall, Con, once again achieves the best Tradeoff of all the models.

Experiment 4: Activity Recognition

Task and Dataset Given an image, the task is to predict the activity depicted in the image based on the imSitu dataset (Zhao et al. 2017; Wang et al. 2019), which contains 211 activity classes and binary gender labels. The dataset contains roughly 110 instances for each activity, making it difficult to obtain decent performance without finetuning the backbone model, and also making debiasing impractical. Therefore, we group these fine-grained labels according to their corresponding coarse-grained labels, where similar verbs

are grouped into one class according to the FrameNet label hierarchy (Baker, Fillmore, and Lowe 1998). The resulting dataset contains 12 main task labels, and 12K/3K/2K train/dev/test instances.

Implementation Details Following Wang et al. (2019), we use standard ResNet-50 encoder (He et al. 2016) pretrained on ImageNet, and replace the classifier layer. To extract activity-capturing representations, following the work of Wang et al. (2019), the classifier layer is first trained with a learning rate of 0.0001 and a batch size of 128 for at most 60 epochs. Then ResNet-50 is finetuned with a learning rate of 1e-5 and a batch size of 64 for at most 60 epochs. The best-performing snapshot evaluated on the dev set is used as the *Embed* (·) to obtain image representations (2,048d).

Results Table 1 (**imSitu**) shows the results on the test set. INLP and Adv decrease gap and leakage to varying degrees, with INLP achieving better performance in terms of Leakage@ \hat{y} , and Adv achieving better performance in terms of Leakage@ \hat{y} , and Adv achieving better performance in terms of Leakage@ \hat{y} and Leakage@ \hat{y} and Leakage@ \hat{y} and Leakage@ \hat{y} and Leakage@ \hat{y} . Surprisingly, Con^{ft} achieves the best performance in terms of GAP and Leakage@ \hat{y} , which we attribute to the fact that the classifier for the main task is disconnected from the encoder training, thereby leading to better bias reduction. Once again, Con_{*} is best overall in terms of Tradeoff.

Accuracy–Fairness tradeoff. Figure 2 shows the tradeoff plot between Accuracy and Leakage@h on the test set. Different models perform differently in terms of the tradeoff, with neither Adv nor Con_* reducing bias substantially over INLP at higher levels of accuracy.

Analysis

Effect of Loss Components To explore the impact of \mathcal{L}_{scl} and \mathcal{L}_{fcl} , we conduct ablation studies on the **Moji** and **Bios** datasets by ablating one of the two contrastive loss components. We denote the model trained with $\alpha \mathcal{L}_{ce} + \beta \mathcal{L}_{scl}$ as Con_{ce+scl} , and the model trained with $\alpha \mathcal{L}_{ce} - \beta \mathcal{L}_{fcl}$ as Con_{ce-fcl} .

The results are shown in Figure 3. We can see that Con_* achieves the best performance across all evaluation metrics on the **Moji** dataset. On the **imSitu** dataset, Con_* also achieves the best accuracy, while roughly equalling the best bias results. This illustrates the advantage of incorporating both contrastive loss components.

Visualising Representations In Figure 4, we show t-SNE plots of the learned representations of CE and Con_{*} on the **Moji** training set from the perspectives of the main task labels and protected attribute values. We can clearly see that for CE, the positive (HAPPY) instances are mostly on the left of the figure and negative (SAD) instances are mostly on the right of Figure 4 (upper left figure). From the race perspective, AAE instances are most likely to be towards the left and instances with SAE are most likely to be towards the right of Figure 4 (bottom left figure). For Con_{*}, the resulting representations show that instances belonging to the same class cluster together in terms of sentiment, and instances

⁴There are slight differences between our dataset and that used by De-Arteaga et al. (2019) and Ravfogel et al. (2020) as a small number of biographies were no longer available on the web when we scraped them.

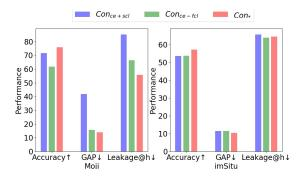


Figure 3: Effects of contrastive loss components.

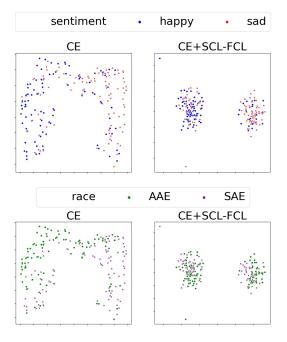


Figure 4: t-SNE scatter plots of learned representations of CE and Con_{*} over the Moji dataset (based on 100 random samples from each main task class; best viewed in colour). Red and blue colours indicate that they have different sentiment (main task) labels: red \rightarrow SAD and blue \rightarrow HAPPY. Green and purple colours indicate that they have different race groups (protected attribute): green \rightarrow SAE and purple \rightarrow AAE.

belonging to the different classes mix together in terms of race, affirming our motivation.

Binary Classification vs. Multi-class Classification Based on experimental results from Table 1, we observed that Con_* is effective in reducing bias in terms of GAP, Leakage@ \hat{y} , and Leakage@h on the Moji and Hate speech datasets, which are both binary classification tasks. The relatively less impressive results of Con_* on Bios and imSitu can be explained by the fact that it is difficult to find the sweet spot for representing instances in multi-class classification settings. That is, the more classes there are, the harder it is for the optimiser to separate the classes

Model	Accuracy↑	GAP↓	Leakage@h↓	Leakage@ŷ↓
CE^m	$73.64{\pm}0.98$	$21.60{\pm}0.75$	$98.98{\pm}0.05$	$93.67{\pm}0.38$
CE ^b INLP Adv Con _*	96.60 ±0.04 96.58±0.09 96.38±0.39 94.56±0.16	16.72±0.24 15.84±0.78 10.41±2.04 4.88 ±0.46	$\begin{array}{c} 99.06 {\pm} 0.04 \\ 92.51 {\pm} 1.71 \\ 89.99 {\pm} 2.04 \\ \textbf{85.61} {\pm} 0.32 \end{array}$	90.29 ± 0.76 89.40 ± 0.08 87.85 ± 0.41 85.61 ± 0.32

Table 2: Results of Con_* in the binary classification setting (nurse vs. surgeon) on the **Bios** test set.

from one another, leading to scattered representations at the main task class level, and making contrastive learning less effective in bias reduction.

To verify this hypothesis, we focus on the professions of NURSE and SURGEON in the Bios dataset, two professions with well-documented gender stereotypes. As shown in Table 2, the row of CE^m presents the results of the instances belonging to the class "nurse" and "surgeon" in the multi-class classification setting and the row of CE^b shows the results of the same set data in the binary classification setting. We can see that moving from the multi-class classification setting, there is a big increase in Accuracy and a small decrease in GAP and Leakage@ \hat{y} . In the binary classification setting, neither INLP nor Adv can effectively reduce GAP, while Con_{*} is much more effective at reducing gender bias across all bias evaluation metrics in the binary classification setting, with a small decrease in Accuracy.

Limitations

A limitation of our proposed approach is that the method is designed to remove information related to protected attributes based on the assumption that the attacker model will be a linear classifier. We leave the investigation of protecting against attacks by non-linear classifiers to future work. In our work, the $Embed(\cdot)$ is not learned or fine-tuned together with $Enc(\cdot)$ and the classification layer in an endto-end fashion. However, finetuning the $Embed(\cdot)$ has the potential for better task-specific or semantic-preserving representations of text and images, which may further remove biases encoded in the the pretrained models. Exploring how to construct informative negative samples in the multi-class classification setting, which has not been studied in the literature, is also an interesting direction for future work.

Conclusion

Biased representations and predictions can reinforce existing societal biases and stereotypes. Based on the intuition that similar instances belonging to the same main task class should be pulled together and similar instances belonging to the same protected attribute class should be pushed apart in the representation space, we proposed to combine crossentropy loss with two contrastive loss components in optimising neural networks. Experimental results over four NLP and vision datasets demonstrate the effectiveness of our proposed method. Further analysis and ablation studies indicate the necessity of incorporating both contrastive loss components in bias reduction, to maintain main task accuracy.

References

Badjatiya, P.; Gupta, M.; and Varma, V. 2019. Stereotypical bias removal for hate speech detection task using knowledge-based generalizations. In *The World Wide Web Conference*, 49–59.

Baker, C. F.; Fillmore, C. J.; and Lowe, J. B. 1998. The Berkeley FrameNet project. In *Proceedings of the 36th Annual Meeting of the Association for Computational Linguistics and 17th International Conference on Computational Linguistics, Volume 1*, 86–90.

Barrett, M.; Kementchedjhieva, Y.; Elazar, Y.; Elliott, D.; and Søgaard, A. 2019. Adversarial Removal of Demographic Attributes Revisited. In *Proceedings of the 2019 Conference on Empirical Methods in Natural Language Processing and the 9th International Joint Conference on Natural Language Processing*, 6330–6335.

Blodgett, S. L.; Green, L.; and O'Connor, B. 2016. Demographic Dialectal Variation in Social Media: A Case Study of African-American English. In *Proceedings of the 2016 Conference on Empirical Methods in Natural Language Processing*, 1119–1130.

Bui, A.; Le, T.; Zhao, H.; Montague, P.; Camtepe, S.; and Phung, D. 2021. Understanding and Achieving Efficient Robustness with Adversarial Supervised Contrastive Learning. *arXiv preprint arXiv:2101.10027*.

Chen, T.; Kornblith, S.; Norouzi, M.; and Hinton, G. 2020a. A simple framework for contrastive learning of visual representations. In *International Conference on Machine Learning*, 1597–1607.

Chen, T.; Kornblith, S.; Swersky, K.; Norouzi, M.; and Hinton, G. E. 2020b. Big Self-Supervised Models are Strong Semi-Supervised Learners. In *Proceedings of Advances in Neural Information Processing Systems 33*.

Cho, K.; van Merrienboer, B.; Gülçehre, Ç.; Bahdanau, D.; Bougares, F.; Schwenk, H.; and Bengio, Y. 2014. Learning Phrase Representations using RNN Encoder-Decoder for Statistical Machine Translation. In *Proceedings of the* 2014 Conference on Empirical Methods in Natural Language Processing, 1724–1734.

Cubuk, E. D.; Zoph, B.; Mane, D.; Vasudevan, V.; and Le, Q. V. 2019. Autoaugment: Learning augmentation strategies from data. In *Proceedings of the IEEE/CVF Conference on Computer Vision and Pattern Recognition*, 113–123.

De-Arteaga, M.; Romanov, A.; Wallach, H.; Chayes, J.; Borgs, C.; Chouldechova, A.; Geyik, S.; Kenthapadi, K.; and Kalai, A. T. 2019. Bias in Bios: A Case Study of semantic Representation Bias in a High-stakes Setting. In *Proceedings of the Conference on Fairness, Accountability, and Transparency*, 120–128.

Devlin, J.; Chang, M.-W.; Lee, K.; and Toutanova, K. 2019. BERT: Pre-training of Deep Bidirectional Transformers for Language Understanding. In *Proceedings of the 2019 Conference of the North American Chapter of the Association for Computational Linguistics: Human Language Technologies, Volume 1 (Long and Short Papers)*, 4171–4186. Elazar, Y.; and Goldberg, Y. 2018. Adversarial Removal of Demographic Attributes from Text Data. In *Proceedings of the 2018 Conference on Empirical Methods in Natural Language Processing*, 11–21.

Fang, H.; Wang, S.; Zhou, M.; Ding, J.; and Xie, P. 2020. Cert: Contrastive self-supervised learning for language understanding. *arXiv preprint arXiv:2005.12766*.

Felbo, B.; Mislove, A.; Søgaard, A.; Rahwan, I.; and Lehmann, S. 2017. Using millions of emoji occurrences to learn any-domain representations for detecting sentiment, emotion and sarcasm. In *Proceedings of the 2017 Conference on Empirical Methods in Natural Language Processing*, 1615–1625.

Grill, J.; Strub, F.; Altché, F.; Tallec, C.; Richemond, P. H.; Buchatskaya, E.; Doersch, C.; Pires, B. Á.; Guo, Z.; Azar, M. G.; Piot, B.; Kavukcuoglu, K.; Munos, R.; and Valko, M. 2020. Bootstrap Your Own Latent - A New Approach to Self-Supervised Learning. In *Proceedings of Advances in Neural Information Processing Systems 33*.

Gunel, B.; Du, J.; Conneau, A.; and Stoyanov, V. 2021. Supervised Contrastive Learning for Pre-trained Language Model Fine-tuning. In *International Conference on Learning Representations*.

Han, X.; Baldwin, T.; and Cohn, T. 2021a. Decoupling Adversarial Training for Fair NLP. In *Findings of the Association for Computational Linguistics*, 471–477.

Han, X.; Baldwin, T.; and Cohn, T. 2021b. Diverse Adversaries for Mitigating Bias in Training. In *Proceedings of the 16th Conference of the European Chapter of the Association for Computational Linguistics: Main Volume*, 2760–2765.

He, K.; Zhang, X.; Ren, S.; and Sun, J. 2016. Deep residual learning for image recognition. In *Proceedings of the IEEE Conference on Computer Vision and Pattern Recognition*, 770–778.

Henaff, O. 2020. Data-efficient image recognition with contrastive predictive coding. In *International Conference on Machine Learning*, 4182–4192.

Hovy, D.; and Søgaard, A. 2015. Tagging performance correlates with author age. In *Proceedings of the 53rd annual meeting of the Association for Computational Linguistics and the 7th International Joint Conference on Natural Language Processing (volume 2: Short papers)*, 483–488.

Huang, X.; Xing, L.; Dernoncourt, F.; and Paul, M. J. 2020. Multilingual Twitter Corpus and Baselines for Evaluating Demographic Bias in Hate Speech Recognition. In *Proceedings of the 12th Language Resources and Evaluation Conference*, 1440–1448.

Khosla, P.; Teterwak, P.; Wang, C.; Sarna, A.; Tian, Y.; Isola, P.; Maschinot, A.; Liu, C.; and Krishnan, D. 2020. Supervised Contrastive Learning. In *Proceedings of Advances in Neural Information Processing Systems 33*.

Kingma, D. P.; and Ba, J. 2015. Adam: A Method for Stochastic Optimization. In *Proceedings of the 3rd International Conference on Learning Representations*. Li, J.; Zhou, P.; Xiong, C.; and Hoi, S. C. H. 2021a. Prototypical Contrastive Learning of Unsupervised Representations. In *Proceedings of the 9th International Conference on Learning Representations*.

Li, Y.; Baldwin, T.; and Cohn, T. 2018. Towards Robust and Privacy-preserving Text Representations. In *Proceedings of the 56th Annual Meeting of the Association for Computational Linguistics*, 25–30.

Li, Y.; Hu, P.; Liu, J. Z.; Peng, D.; Zhou, J. T.; and Peng, X. 2021b. Contrastive Clustering. In *Thirty-Fifth AAAI Conference on Artificial Intelligence*, 8547–8555.

Oord, A. v. d.; Li, Y.; and Vinyals, O. 2018. Representation learning with contrastive predictive coding. *arXiv preprint arXiv:1807.03748*.

Ravfogel, S.; Elazar, Y.; Gonen, H.; Twiton, M.; and Goldberg, Y. 2020. Null It Out: Guarding Protected Attributes by Iterative Nullspace Projection. In *Proceedings of the 58th Annual Meeting of the Association for Computational Linguistics*, 7237–7256.

Resheff, Y. S.; Elazar, Y.; Shahar, M.; and Shalom, O. S. 2019. Privacy and Fairness in Recommender Systems via Adversarial Training of User Representations. In *Proceedings of the 8th International Conference on Pattern Recognition Applications and Methods*, 476–482.

Tian, Y.; Krishnan, D.; and Isola, P. 2020. Contrastive multiview coding. In *Proceeding of the 16th European Conference on Computer Vision*, 776–794.

Wang, T.; Zhao, J.; Yatskar, M.; Chang, K.-W.; and Ordonez, V. 2019. Balanced datasets are not enough: Estimating and mitigating gender bias in deep image representations. In *Proceedings of the IEEE/CVF International Conference on Computer Vision*, 5310–5319.

Zhang, B. H.; Lemoine, B.; and Mitchell, M. 2018. Mitigating unwanted biases with adversarial learning. In *Proceedings of the 2018 AAAI/ACM Conference on AI, Ethics, and Society*, 335–340.

Zhao, J.; Wang, T.; Yatskar, M.; Ordonez, V.; and Chang, K. 2018. Gender Bias in Coreference Resolution: Evaluation and Debiasing Methods. In *Proceedings of the 2018 Conference of the North American Chapter of the Association for Computational Linguistics: Human Language Technologies*, 15–20.

Zhao, J.; Wang, T.; Yatskar, M.; Ordonez, V.; and Chang, K.-W. 2017. Men Also Like Shopping: Reducing Gender Bias Amplification using Corpus-level Constraints. In *Proceedings of the 2017 Conference on Empirical Methods in Natural Language Processing*, 2979–2989.