On the Intercept Probability and Secure Outage Analysis of Mixed ($\alpha - \kappa - \mu$)-shadowed and Málaga Turbulent Model

Noor Ahmad Sarker¹, A. S. M. Badrudduza¹, S. M. Riazul Islam², Sheikh Habibul Islam³, Milton Kumar Kundu⁴, Imran Shafique Ansari⁵, and Kyung-Sup Kwak⁶

¹Department of Electronics & Telecommunication Engineering, Rajshahi University of Engineering & Technology (RUET), Rajshahi-6204, Bangladesh

²Department of Computer Science and Engineering, Sejong University, Seoul 05006, South Korea

³Department of Electrical & Electronic Engineering,RUET, Rajshahi-6204, Bangladesh

⁴Department of Electrical & Computer Engineering, RUET, Rajshahi-6204, Bangladesh

⁵ James Watt School of Engineering, University of Glasgow, Glasgow G12 8QQ, United Kingdom ⁶ School of Information and Communication Engineering, Inha University, Incheon 22212, South Korea

This work deals with the secrecy performance analysis of a dual-hop RF-FSO DF relaying network composed of a source, a relay, a destination, and an eavesdropper. We assume the eavesdropper is located close to the destination and overhears the relay's transmitted optical signal. The RF and FSO links undergo ($\alpha - \kappa - \mu$)-shadowed fading and unified Málaga turbulence with pointing error. The secrecy performance of the mixed system is studied by deriving closed-form analytical expressions of secure outage probability (SOP), strictly positive secrecy capacity (SPSC), and intercept probability (IP). Besides, we also derive the asymptotic SOP, SPSC, and IP upon utilizing the unfolding of Meijer's *G* function where the electrical SNR of the FSO link tends to infinity. Finally, the Monte-Carlo simulation is performed to corroborate the analytical expressions. Our results illustrate that fading, shadowing, detection techniques (i.e. heterodyne detection (HD) and intensity modulation and direct detection (IM/DD)), atmospheric turbulence, and pointing error significantly affect the secrecy performance. In addition, better performance is obtained exploiting the HD technique at the destination relative to IM/DD technique.

Keywords: Intercept probability, Málaga turbulence, physical layer security, secure outage probability.

1. INTRODUCTION

A. Background and Related Works

Free space optical (FSO) technology has drawn significant attention of the research communities compared to traditional radio frequency (RF) technologies in wireless communication applications due to advantages of high-frequency bandwidth, high speed, high security, large transmission capacity, disaster recovery, fast deployment, unlicensed spectrum, back-haul for wireless cellular networks, solution for the last-mile access problem, fiber backup, and no interference, among many others [1]. However, pointing error and atmospheric turbulence highly impact the system performance of FSO schemes [2–5] that can be mitigated by utilizing a dual-hop mixed RF-FSO relaying system.

Since the wireless medium is time-varying in nature, recently, researchers are devoting their concentrations to composite fading models that can unify the characteristics of a wide range of classical multipath / generalized fading models, thereby applicable to more practical / real-life scenarios [6]. $\alpha - \mu$ [7], ($\alpha - \mu$)-shadowed [8],

 $\kappa - \mu$ [9], ($\kappa - \mu$)-shadowed [10], and $\eta - \mu$ [11, 12] are widely used as generalized models in the literature. To obtain further generalization, authors in [13] proposed $\alpha - \kappa - \mu$ and $\alpha - \eta - \mu$ distributions that were further generalized by $\alpha - \kappa - \eta - \mu$ model [14]. It can be noted that the authors considered randomly fluctuated dominant specular components, non-linearity of the propagation medium, non-line-of-sight (NLOS), line-of-sight (LOS) propagation link, etc., criterion for channel modeling. Considering all of those channel effects, ($\alpha - \kappa - \mu$)-shadowed (AKM-shadowed) model was formulated in [15] that possesses a good mathematical tractability and offers a natural generalization to all the aforementioned channel models.

In recent years, researchers have carried out a mesmerizing amount of works on FSO communication systems [16–21]. The analysis of the system performance considering the FSO scheme was first performed in [22] focusing on the impact of turbulence-induced fading. This model was further upgraded with multiple receive and transmit apertures in the existence of both background and shot noises [23]. Data transmission using series and parallel relays in FSO communication scheme was introduced in [24]. The authors in [25, 26] performed the error control coding for two different FSO models. A Unique multi-input multi-output (MIMO) model was proposed in [27] with multiple transmitters and receivers considering the effect of fading and pointing error. The adverse effect of boresight pointing error on a FSO link for both intensity modulation / direct detection (IM/DD) and heterodyne detection (HD) techniques was analyzed in [28]. The unification of the existing FSO models was done by introducing the Málaga turbulence model in [29].

Recently, mixed RF-FSO systems have been investigated thoroughly to eliminate atmospheric turbulence dependency of the FSO links. In such types of scenarios, long-distance communication is performed over the RF hop whereas shorter distance is accomplished over the FSO hop. The authors in [30] studied the performance of amplify-and-forward (AF) fixed gain relaying technique in terms of outage probability (OP) considering Rayleigh-ΓΓ fading scenario. The performance of a nearly similar model was analyzed [31] for both HD and IM/DD techniques. Authors in [32] investigated the impact of aperture averaging of the FSO link. In [33–35], authors considered both decode-and-forward (DF) and AF relaying methods for dual-hop RF-FSO network and derived closed-form expressions (CFE) for OP, ergodic capacity (EC), and bit error rate (BER). Similar performance parameters were also investigated [36] where the authors choose different fading models as for both RF and FSO link. The increment in atmospheric temperature causes the thermal expansion in the buildings around us which in turn produces non-zero boresight pointing error. Authors in [37] modeled a RF-FSO system to analyze the impact of such error.

With the rapid growth of wireless networks, secret information transmission in presence of adversaries is an extremely critical issue. The traditional security methods depend on cryptographic techniques at upper layers of wireless networks that are difficult to utilize. In this perspective, physical layer security (PLS) is the only solution that utilizes the randomness of the propagation channel to enhance the secrecy level [38–41]. The effect of imperfect channel state information was considered in [42] and the performance analysis was carried out in terms of secrecy outage probability (SOP) adopting the fixed gain relaying technique. In [43], the authors observed that RF hop has a little impact on SOP and average secrecy capacity (ASC) performances relative to FSO hop. The position of eavesdropper was considered close to the destination in [44, 45] where the authors presented the expressions of SOP and strictly positive secrecy capacity (SPSC) with DF relaying system. A passive RF eavesdropping scheme was used in mixed RF-FSO systems over $\Gamma\Gamma$ [46, 47], Málaga [48–50], exponentiate-Weibull [42, 51], etc., scenarios to obtain ASC, SOP, and SPSC. The effects of transmit antenna selection (TAS) scheme over the RF hop in a RF-FSO mixed system was examined by [52]. In [53, 54], authors compared the performance between RF and FSO eavesdropping over Málaga and double generalized Gamma (DGG) models and demonstrated that FSO technology is more secure than RF technology.

B. Motivation and Contributions

Based on aforecited literature, it is seen that among the existing PLS works on RF-FSO schemes, RF hop is typically assumed to experience multipath / generalized fading while none of these works considered the impact of shadowing on the RF hop. In this work, we consider a mixed RF-FSO dual-hop DF relaying system where the RF and FSO links, respectively, experience AKM-shadowed fading and Málaga turbulence fading model included with pointing error. We consider the position of the eavesdropper is very close to the

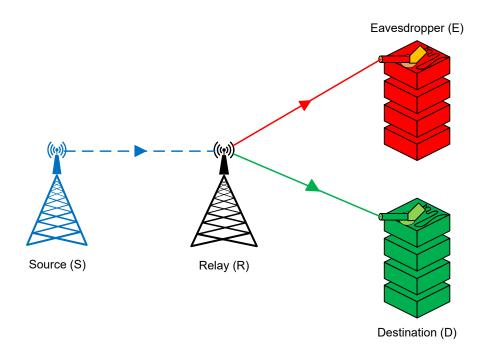
destination and can decipher the transmitted optical signals from the relay. Our main contributions in this work are pointed as follows.

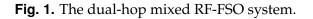
- We first realize the probability density functions (PDFs) and cumulative distribution functions (CDFs) of the AKM-Shadowed link and Málaga turbulence link for the individual hops of the considered dual-hop system. Since our considered RF and FSO models account for a high form of generality, our obtained results can be ascertained as a generalization of the existing results in [44, 49].
- To analyze the secrecy performance, we derive the CFEs for the SOP, SPSC, and intercept probability (IP). To obtain more practical insights, the asymptotic expressions for these performance parameters are also provided. Finally, we present Monte-Carlo simulations to verify the accuracy of the CFEs.
- Capitalizing on the final expressions of the secrecy performance parameters, we observe impacts of fading, shadowing, atmospheric turbulence, pointing error, etc., on the secrecy of the proposed scenario. Additionally, we also present a comparison between the performance of two detection techniques i.e. HD and IM/DD techniques.

C. Organization

The rest of the paper is arranged in the following manner. The system model is described in Section II including formulations of the fading channels. In Section III, expressions for SOP, SPSC, and IP are derived in both exact and asymptotic forms. Analytical and simulation results are presented in Section IV, and finally, the concluding remarks are provided in Section V.

2. SYSTEM MODEL AND PROBLEM FORMULATION





We consider a combined RF-FSO DF-based relaying system as demonstrated in Fig. 1. Here, information is transferred from a stable source *S* to a destination *D* via a relay *R* that works as an intermediate medium

between *S* and *D*. It is considered that an unexpected eavesdropper *E* tries to hijack the classified information from *R* that is supposed to reach *D*. Similar to [55], we presume that *E* is firmly located around *D*. *S* with a single antenna transmits information to *R* through an independent and identically distributed (i.i.d.) AKMshadowed RF fading link where *R* consists of one receiving antenna and one transmit aperture. After receiving the RF signal, *R* converts the same to an optical signal and then re-transmits it. Both R - D and R - E links are connected linked via FSO technology experiencing Málaga (\mathcal{M}) turbulence with pointing error. Here, *D* and *E* both contain one receive aperture for receiving the optical signals.

A. SNRs of Each Link

As for the considered communication scenario in Fig. 1, the instantaneous signal-to-noise ratios (SNRs) denoted by S - R, R - D, and R - E links are γ_r , γ_d , and γ_e , respectively. These terms take arithmetic forms such as $\gamma_r = \phi_r ||\beta_r||^2$, $\gamma_d = \phi_d ||\beta_d||^2$, and $\gamma_e = \phi_e ||\beta_e||^2$, where β_r , β_d , and β_e represent channel gains, and ϕ_r , ϕ_d , and ϕ_e represent average SNRs of the S - R, R - D, and R - E links, respectively. As relay R employs DF relaying scheme, end-to-end SNRs for both main S - R - D receiver link and eavesdropper S - R - E receiver link are formulated as [Eq. (5), 56]

$$\gamma_{sd} = \min\left\{\gamma_r, \gamma_d\right\},\tag{1a}$$

$$\gamma_{se} = \min\left\{\gamma_r, \gamma_e\right\}. \tag{1b}$$

B. RF Channel

As the link between *S* and *R* experiences AKM-shadowed distribution, the PDF can be expressed as [Eq. (4), 15]

$$f_{\gamma_r}(\gamma) = \mathcal{A}_1 \gamma^{\frac{\alpha\mu}{2} - 1} e^{-\mathcal{A}_2 \gamma^{\alpha/2}} {}_1 F_1(x, \mu; \mathcal{A}_3 \gamma^{\alpha/2}),$$
⁽²⁾

where $A_1 = \frac{x^{\kappa} \alpha \phi_r^{-\alpha \mu/2}}{2d^{\mu} \Gamma(\mu)(\mu \kappa + x)^{\kappa}}$, $A_2 = \frac{1}{d\phi_r^{\alpha/2}}$, and $A_3 = \frac{\mu \kappa}{d(\mu \kappa + x)\phi_r^{\alpha/2}}$. The terms x, μ , α , and κ are all real shape parameters with non-negative values i.e. α is a power term indicating non-linearity nature of signal envelop [7], κ defines the ratio of total amount of powers between dominant and scattered waves [10], and μ and x denote number of cluster and fading severity parameters, respectively, [15]. $\Gamma(.)$ represents Gamma function [Eq. (8.310), 57]. The function ${}_1F_1(.)$ is the confluent hypergeometric function as defined in [Eq. (13.1.2), 58]. The constant term d is described as

$$d = \left[\frac{(\mu\kappa + x)^{x}\Gamma(\mu)}{x^{x}\Gamma(\mu + \frac{2}{\alpha})_{2}F_{1}(x, \mu + \frac{2}{\alpha}; \mu; \frac{\mu\kappa}{\mu\kappa + x})}\right]^{\alpha/2}.$$

Here, the function $_2F_1(.)$ is the Gauss hypergeometric function as defined in [Eq. (15.1.1), 58]. AKM-shadowed is a composite fading model that houses many multipath and generalized fading channel models. Such a model promises to provide more insights over a wide range of variations of channel conditions that is treated as more practical propagation environment by the wireless communication researchers [59, 60]. Table 1 lists some familiar RF fading channels that can be obtained as special cases of AKM-shadowed fading channel. Utilizing [Eq. (9.14.1), 57], Eq. (2) is alternatively expressed as

$$f_{\gamma_r}(\gamma) = \mathcal{A}_1 \sum_{i=0}^{\infty} \mathcal{A}_4 \gamma^{\frac{\alpha(\mu+i)}{2} - 1} e^{-\mathcal{A}_2 \gamma^{\frac{\alpha}{2}}},$$
(3)

where $A_4 = \frac{x^i A_3^i}{\mu^i i!}$. The CDF of this channel can be found by utilizing

$$F_{\gamma_r}(\gamma) = \int_0^{\gamma} f_{\gamma_r}(\gamma) d\gamma.$$
(4)

Channels	AKM-Shadowed Fading Parameters
Rayleigh	$\alpha=2, \kappa=0, \mu=1$
Nakagami-m	$\alpha = 2, \kappa = 0, \mu = m$
$\kappa - \mu$	$lpha=2,$ $\kappa=\kappa,$ $\mu=\mu,$ $x o\infty$
$\eta - \mu$	$\alpha = 2, \kappa = (1 - \eta) / (2\eta), \mu = 2\mu, x = \mu$
Weibull	$\alpha = lpha, \kappa = 0, \mu = 1$
$\alpha - \kappa - \mu$	$\alpha = lpha, \kappa = \kappa, \mu = \mu, x o \infty$

Table 1. Special Cases of AKM-Shadowed Composite Fading Channel [Table I, 15].

Placing Eq. (3) into Eq. (4), utilizing [eqs. (3.381.8) and (8.352.6), 57], and performing integration, Eq. (4) is obtained as

$$F_{\gamma_r}(\gamma) = 1 - \frac{2\mathcal{A}_1}{\alpha} \sum_{i=0}^{\infty} \sum_{j=0}^{\mu+i-1} \mathcal{A}_5 \gamma^{\frac{\alpha_j}{2}} e^{-\mathcal{A}_2 \gamma^{\frac{\alpha_j}{2}}},$$
(5)

where $A_5 = \frac{A_4\Gamma(\mu+i)}{j!A_2^{\mu+i-j}}$.

C. FSO Channel

Now, PDF of FSO link, formulated by unified \mathcal{M} turbulence model, is expressed as [Eq. (9), 29]

$$f_{\gamma_m}(\gamma) = \frac{\mathcal{Z}_1}{\gamma} \sum_{q_m=0}^b h_{q_m} G_{1,3}^{3,0} \left[\mathcal{Z}_2 \left(\frac{\gamma}{U_m} \right)^{\frac{1}{s_m}} \left| \begin{array}{c} \epsilon^2 + 1 \\ \epsilon^2, a, q_m \end{array} \right],$$
(6)

where $m \in \{d, e\}$ correspond to R - D and R - E links, respectively,

$$\begin{aligned} \mathcal{Z}_{1} &= \frac{2^{1-s_{m}} \epsilon^{2} a^{a/2}}{r_{m}^{1+\frac{a}{2}} \Gamma(a)} \left(\frac{r_{m}b}{r_{m}b+\zeta_{t_{m}}}\right)^{b+\frac{a}{2}}, \\ \mathcal{Z}_{2} &= \frac{\epsilon^{2} a b (r_{m}+\zeta_{t_{m}})}{(\epsilon^{2}+1)(r_{m}b+\zeta_{t_{m}})}, \\ h_{q_{m}} &= j_{q_{m}} \left(\frac{ab}{r_{m}b+\zeta_{t_{m}}}\right)^{-\frac{a+q_{m}}{2}}, \\ j_{q_{m}} &= {\binom{b-1}{q_{m}-1}} \frac{(r_{m}b+\zeta_{t_{m}})^{1-\frac{q_{m}}{2}}}{(q_{m}-1)!} \left(\frac{\zeta_{t_{m}}}{r_{m}}\right)^{q_{m}-1} \left(\frac{a}{b}\right)^{\frac{q_{m}}{2}}, \end{aligned}$$

 $\mathcal{Z} \in \{\mathcal{B}, \mathcal{C}\}$ correspond to R - D and R - E links, respectively, a and b both are related to the turbulence conditions in atmosphere with a being firmly related to the effective number that is followed by the large-scale cells and b being related to the scattering process [61], ϵ is identified as a ratio between the tantamount beam radius signal beam and the standard deviation (jitter) due to pointing error misalignment, s_m represents detection type at the receiver (i.e. $s_m = 1$ for HD technique and $s_m = 2$ for IM/DD technique), U_m represents the electrical SNR of FSO link that is expressed dependent on the detection technique s_m such that $U_1 = \phi_m$ for HD technique and $U_2 = \frac{a\epsilon^2(\epsilon^2+1)^{-2}(\epsilon^2+2)(r_m+\zeta_{tm})}{(a+1)[2r_m(r_m+2\zeta_{tm})+\zeta_{tm}^2(1+1/b)]}\phi_m$ for IM/DD technique [29], r_m represents the

average power of scattering components that is received by the off-axis eddies subjected to the FSO link [62], $\zeta_{t_m} = \zeta_m + 2h_{0m}\varrho + \sqrt{2h_{0m}\varrho\zeta_m}\cos(\theta_{x_m} - \theta_{y_m})$ i.e. average power subjected to the coherent contributions in the FSO link, $\zeta_m = 2h_{0m}(1-\varrho)$ represents the average power of LOS component, $2h_{0m}$ is the average power of all scattered components, ϱ denotes the total amount of scattering coupled power placed at LOS component with the limit $0 \le \varrho \le 1$, θ_{x_m} and θ_{y_m} both are the LOS deterministic phases [62], and G[.] symbolizes the Meijer's *G* function as defined in [Eq. (9.301), 57]. Málaga distribution is one of the most popular FSO fading models among optical wireless communication researchers due to its outstanding generic characteristics. Table 2 lists some classical FSO fading channels that can be obtained from the unified \mathcal{M} turbulence model via tuning some of its parameters.

Channels	${\mathcal M}$ Turbulence Fading Parameters		
ГГ	$\varrho=1, r_m=0, \zeta_{t_m}=1$		
Rice-Nakagami	arrho=0		
Lognormal	$arrho=0, r_m ightarrow 0$		
K distribution	<i>ǫ</i> = 0, <i>b</i> = 1		

Table 2. Some Special Cases of \mathcal{M} Turbulence Fading Channel [Table 1, 62]

The CDF for this link is expressed as [Eq. (11), 29]

$$F_{\gamma_m}(\gamma) = \mathcal{Z}_3 \sum_{q_m=0}^{b} w_{q_m} G_{s_m+1,3s_m+1}^{3s_m,1} \left[\frac{\mathcal{Z}_4}{U_m} \gamma \Big|_{l_{m_2},0}^{1,l_{m_1}} \right],$$
(7)

where $\mathcal{Z}_3 = \frac{\mathcal{Z}_1}{(2\pi)^{s_m-1}}$, $w_{q_m} = h_{q_m} s_m^{a+q_m-1}$, $\mathcal{Z}_4 = \frac{\mathcal{Z}_2^{s_m}}{s_m^{2s_m}}$. Both l_{m_1} and l_{m_2} are series, described as $l_{m_1} = \left\{\frac{\epsilon^2 + 1}{s_m}, ..., \frac{\epsilon^2 + s_m}{s_m}\right\}$ containing s_m terms and $l_{m_2} = \left\{\frac{\epsilon^2}{s_m}, ..., \frac{\epsilon^2 + s_m - 1}{s_m}, \frac{a}{s_m}, ..., \frac{a+s_m-1}{s_m}, \frac{q_m}{s_m}, ..., \frac{q_m + s_m - 1}{s_m}\right\}$ containing $3s_m$ terms.

D. Secrecy Capacity

For secured transmission between *S* to *D* via intermediate relay *R*, we have to find out the secrecy rate of the system wherein confidential and secrete information can be transmitted by dumping the unwanted effects of the eavesdropper. For the considered dual-hop system in Fig. 1, secrecy capacity (SC) must be defined for both hops (i.e. S - R and R - D). The network in Fig. 1 demonstrates first hop is independent of the effects of eavesdropper, so instantaneous SC for the RF hop is defined as

$$\mathcal{T}_{SR} = \frac{1}{2}\log_2(1+\gamma_r). \tag{8}$$

For main FSO link that is largely affected by the eavesdropper, instantaneous SC for FSO hop is defined as

$$\mathcal{T}_{RD} = \left[\frac{1}{2} \left\{ \log_2(1+\gamma_d) - \log_2(1+\gamma_e) \right\} \right]^+, \tag{9}$$

where $[z]^+ = max \{z, 0\}$. For DF-based relaying network, the system considered in Fig. 1 can be described as a series system where such dual-hop network will usually be dominated by worst hop and the instantaneous SC is expressed as [Eq. (13), 63]

$$\mathcal{T}_{SD} = min(\mathcal{T}_{SR}, \mathcal{T}_{RD}). \tag{10}$$

3. PERFORMANCE ANALYSIS

In this section, we derive closed-form expressions for SOP, SPSC, and IP in both exact and asymptotic forms.

A. Secrecy Outage Probability

SOP is an important and crucial performance metric for secrecy measurement in wireless systems. It is basically a parameter that indicates the probability of the instantaneous SC falling below the target SC (T_c). For the proposed RF-FSO relaying system, SOP can be defined as [64]

$$SOP = \Pr\left\{\mathcal{T}_{SD} < \mathcal{T}_c\right\}.$$
(11)

We can rewrite Eq. (11) by using Eq. (10) as

$$SOP = \Pr \left\{ \min(\mathcal{T}_{SR}, \mathcal{T}_{RD}) < \mathcal{T}_c \right\}$$

= 1 - Pr $\left\{ \min(\mathcal{T}_{SR}, \mathcal{T}_{RD}) \ge \mathcal{T}_c \right\}$
= 1 - Pr $\left\{ \mathcal{T}_{SR} \ge \mathcal{T}_c \right\}$ Pr $\left\{ \mathcal{T}_{RD} \ge \mathcal{T}_c \right\}$. (12)

Substituting Eq. (5)-Eq. (7) into Eq. (12), we have

$$SOP = \int_0^\infty F_{\gamma_d}(\varphi\gamma + \varphi - 1)f_{\gamma_e}(\gamma)(1 - F_{\gamma_r}(\varphi - 1)) + F_{\gamma_r}(\varphi - 1)d\gamma,$$
(13)

where $\varphi = 2^{2T_c}$. Due to mathematical complexities, we derive the SOP at lower bound. Letting the condition $\gamma_e \rightarrow \infty$, the lower bound of SOP can be evaluated from Eq. (13) as [65]

$$SOP \ge SOP_L \cong \int_0^\infty F_{\gamma_d}(\varphi\gamma) f_{\gamma_e}(\gamma) (1 - F_{\gamma_r}(\varphi - 1)) + F_{\gamma_r}(\varphi - 1) d\gamma.$$
(14)

Plugging Eq. (5)-Eq. (7) into Eq. (14) and integrating utilizing [Eq. (2.24.1.1), 66] by means of some mathematical simplifications, actual expression of the lower bound of SOP is obtained as

$$SOP_{L} = 1 - \sum_{i=0}^{\infty} \sum_{j=0}^{\mu+i-1} \Re \left(1 - \underbrace{\mathcal{B}_{3}\mathcal{C}_{3}}_{q_{e}=1} \sum_{q_{d}=1}^{b} w_{q_{e}} w_{q_{d}}}_{\triangleq \sum_{q_{d,e}}} G^{3s_{e}+1,3s_{d}}_{s_{\mathcal{M}}+1,s_{\mathcal{E}}+1} \left[\frac{\mathcal{C}_{4}U_{d}}{\mathcal{B}_{4}\varphi U_{e}} \right| \frac{1 - l_{d_{2}}, 1, l_{e_{1}}}{l_{e_{2}}, 0, 1 - l_{d_{1}}} \right] \right),$$
(15)

where $s_{\mathcal{M}} = s_e + 3s_d$, $s_{\mathcal{E}} = 3s_e + s_d$, and $\Re = 2\mathcal{A}_1\mathcal{A}_5(\varphi - 1)^{\frac{\alpha}{2}}exp(-\mathcal{A}_2(\varphi - 1)^{\frac{\alpha}{2}})/\alpha$. It is noted the expression in Eq. (15) can be reduced to [Eq. (19), 44] for Rayleigh- $\Gamma\Gamma$ considering the conditions ($\alpha = 2$, $\kappa = r_d = r_e = 0$, $\mu = \varrho = \zeta_{t_d} = \zeta_{t_e} = 1$) and to (Nakagami-*m*)-Málaga of [Eq. (35), 49] considering the conditions ($\alpha = \mu = 2$, $\kappa = 0$).

Asymptotic Expression:

To get better analytical and tractable understanding on secrecy performance, we derive asymptotic expressions of our secrecy performance metrics by considering the condition $U_m \rightarrow \infty$. Applying the formula given in [Eq. (29), 49] and performing some mathematical manipulations on the Meijer's *G* function in Eq. (15), the asymptotic expression of lower bound SOP is obtained as

$$SOP_{\infty} = 1 - \sum_{i=0}^{\infty} \sum_{j=0}^{\mu+i-1} \Re \left[1 - \sum_{q_{d,e}} \sum_{p=1}^{3s_d} \frac{\prod_{l=1,l\neq p}^{3s_d} \Gamma(L_{1,p} - L_{1,l}) \prod_{l=1}^{3s_e+1} \Gamma(1 + L_{2,l} - L_{1,p})}{\prod_{l=3s_e+2}^{s_e} \Gamma(L_{1,p} - L_{2,l})} \left(\frac{\mathcal{C}_4 U_d}{\mathcal{B}_4 \varphi U_e} \right)^{L_{1,p}-1} \right],$$
(16)

where $L_1 = (1 - l_{d_2}, 1, l_{e_1})$ and $L_2 = (l_{e_2}, 0, 1 - l_{d_1})$. The asymptotic expression in [Eq. (36), 49] can be obtained from Eq. (16) with $\alpha = \mu = 2$ and $\kappa = 0$.

B. Strictly Positive Secrecy Capacity

For ensuring a secure communication, SPSC is one of the fundamental parameters that is used to place importance to the existence of the SC. According to [67], the probability of SPSC can be defined as

$$SPSC = \Pr \left\{ \min(\mathcal{T}_{SR}, \mathcal{T}_{RD}) > 0 \right\}$$

=
$$\Pr \left\{ \mathcal{T}_{SR} > 0 \right\} \Pr \left\{ \mathcal{T}_{RD} > 0 \right\}.$$
 (17)

The two probability terms defined in Eq. (17) can be evaluated as

$$Pr \{ \mathcal{T}_{SR} > 0 \} = Pr \left\{ \frac{1}{2} \log_2(1 + \gamma_r) > 0 \right\}$$

= Pr \{\gamma_r > 0\}
= 1, (18)

and

$$\Pr\left\{\mathcal{T}_{RD} > 0\right\} = \Pr\left\{\frac{1}{2}\left\{\log_2(1+\gamma_d) - \log_2(1+\gamma_e)\right\} > 0\right\}$$
$$= \Pr\left\{\gamma_d > \gamma_e\right\}$$
$$= 1 - \int_0^\infty F_{\gamma_d}(\gamma) f_{\gamma_e}(\gamma) d\gamma.$$
(19)

Plugging Eq. (18) and Eq. (19) into Eq. (17), we get

$$SPSC = 1 - \int_0^\infty F_{\gamma_d}(\gamma) f_{\gamma_e}(\gamma) d\gamma.$$
 (20)

Placing the values of Eq. (6) and Eq. (7) into Eq. (20), performing integration utilizing [Eq. (2.24.1.1), 66], and employing mathematical simplifications, the exact form of Eq. (20) is evaluated to

$$SPSC = 1 - \sum_{q_{d,e}} G^{3s_e+1,3s_d}_{s_{\mathcal{M}}+1,s_{\mathcal{E}}+1} \left[\frac{\mathcal{C}_4 U_d}{\mathcal{B}_4 U_e} \middle| \begin{array}{c} 1 - l_{d_2}, 1, l_{e_1} \\ l_{e_2}, 0, 1 - l_{d_1} \end{array} \right].$$
(21)

The expression of SPSC as given in Eq. (21) can be reduced to the Rayleigh- $\Gamma\Gamma$ scenario [Eq. (23), 44] with $\alpha = 2$, $\kappa = r_d = r_e = 0$, $\mu = \varrho = \zeta_{t_d} = \zeta_{t_e} = 1$.

Asymptotic Expression:

Utilizing similar process to Eq. (16), the asymptotic expression of SPSC in Eq. (21) is derived as

$$SPSC_{\infty} = 1 - \sum_{q_{d,e}} \sum_{p=1}^{3s_d} \frac{\prod_{l=1,l\neq p}^{3s_d} \Gamma(L_{1,p} - L_{1,l}) \prod_{l=1}^{3s_e+1} \Gamma(1 + L_{2,l} - L_{1,p})}{\prod_{l=3s_d+1}^{s_{\mathcal{M}}} \Gamma(1 + L_{1,l} - L_{1,p}) \prod_{l=3s_e+2}^{s_{\mathcal{E}}} \Gamma(L_{1,p} - L_{2,l})} \left(\frac{\mathcal{C}_4 U_d}{\mathcal{B}_4 U_e}\right)^{L_{1,p}-1}.$$
(22)

C. Intercept probability

The probability at which the eavesdropper succeeds in intercepting the data upheld at the actual receiving device is addressed as intercept probability (IP). It basically indicates the probability that SC is less than zero. For the proposed communication scenario, IP can be mathematically defined as [Eq. (31), 68]

$$IP = \Pr \{ \mathcal{T}_{RD} < 0 \}$$

= $\Pr \{ \gamma_d < \gamma_e \}$
= $\int_0^\infty F_{\gamma_d}(\gamma) f_{\gamma_e}(\gamma) d\gamma$ (23)

Plugging Eq. (6) and Eq. (7) into Eq. (23), performing integration utilizing [Eq. (2.24.1.1), 66], and simplifying the expression, IP is evaluated to

$$IP = \sum_{q_{d,e}} G_{s_{\mathcal{M}}+1,s_{\mathcal{E}}+1}^{3s_{e}+1,3s_{d}} \left[\frac{\mathcal{C}_{4}U_{d}}{\mathcal{B}_{4}U_{e}} \right| \left| \begin{array}{c} 1 - l_{d_{2}}, 1, l_{e_{1}} \\ l_{e_{2}}, 0, 1 - l_{d_{1}} \end{array} \right].$$
(24)

Asymptotic Expression:

Applying identical process as was performed for Eq. (16) and Eq. (22), the asymptotic expression of IP in Eq. (24) is expressed as

$$IP_{\infty} = \sum_{q_{d,e}} \sum_{p=1}^{3s_d} \frac{\prod_{l=1,l\neq p}^{3s_d} \Gamma(L_{1,p} - L_{1,l}) \prod_{l=1}^{3s_e+1} \Gamma(1 + L_{2,l} - L_{1,p})}{\prod_{l=3s_d+1}^{s_{\mathcal{M}}} \Gamma(1 + L_{1,l} - L_{1,p}) \prod_{l=3s_e+2}^{s_{\mathcal{E}}} \Gamma(L_{1,p} - L_{2,l})} \left(\frac{\mathcal{L}_4 U_d}{\mathcal{B}_4 U_e}\right)^{L_{1,p}-1}.$$
(25)

4. NUMERICAL RESULTS

In this section, we present the numerical results utilizing the deduced expressions of secrecy parameters i.e. SOP, SPSC, and IP. Besides, we also plot Monte-Carlo simulation results to validate our analysis via MATLAB. The AKM-shadowed and \mathcal{M} random variables are generated via MATLAB, where we make an average of 100,000 channel realizations to obtain every value of secrecy parameters. The whole analysis is performed considering $\alpha \ge 0$, $\kappa \ge 0$, $\mu \ge 0$, $\mathcal{T}_{SD} = 1$, $\mathcal{T}_c = 0.5$ bits/sec/Hz, $x \ge 0$, (a, b)=(2.296, 2) for strong turbulence, (4.2, 3) for moderate turbulence, and (8, 4) for weak turbulence, $s_d = s_e = (1, 2)$, and $\epsilon = 1.1$ and 6.7.

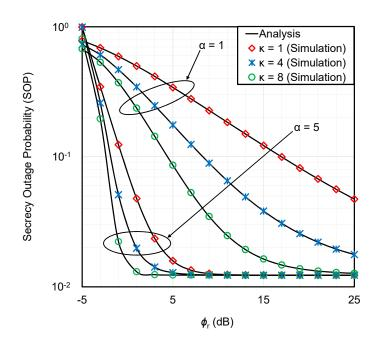


Fig. 2. SOP versus ϕ_r for selected values of α and κ with $\mu = 1$, x = 100, a = 4.2, b = 3, $s_d = s_e = 1$, $U_d = 15dB$, $U_e = -5dB$, $\epsilon = 1.1$, $r_d = r_e = 0.1$, and $\zeta_{t_d} = \zeta_{t_e} = 1$.

Figures 2 and 3 depict the impact of channel parameters of AKM-shadowed fading channel (i.e. x, α , κ , and μ) on secrecy performance of the proposed system. For this purpose, the SOP is plotted against ϕ_r in both figures. It can clearly be seen that with the increase in x, α , κ , and μ , the SOP significantly decreases as testified in [15]. In fact, an increase in α , κ , and μ decreases the overall fading thereby improving the secrecy performance. Additionally, higher values of x denotes lower amount of shadowing and hence the SOP decreases with x.

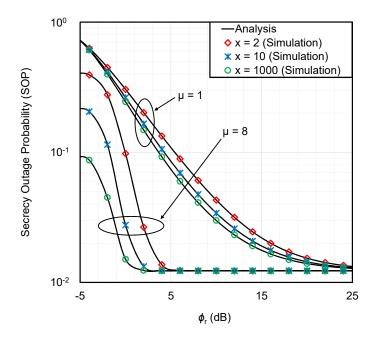


Fig. 3. SOP versus ϕ_r for selected values of μ and x with $\alpha = \kappa = 2$, a = 4.2, b = 3, $s_d = s_e = 1$, $U_d = 10dB$, $U_e = -10dB$, $\epsilon = 1.1$, $r_d = r_e = 0.1$, and $\zeta_{t_d} = \zeta_{t_e} = 1$.

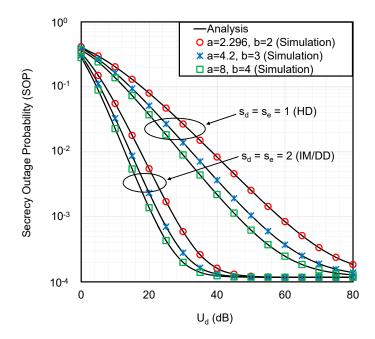


Fig. 4. SOP versus U_d for selected values of a, b, s_d , and s_e with $\alpha = 2.5$, $\kappa = \mu = 2$, x = 1000, $\phi_r = 10dB$, $U_e = -5dB$, $\epsilon = 1.1$, $r_d = r_e = 0.1$, and $\zeta_{t_d} = \zeta_{t_e} = 1$.

Impact of two types of detection techniques (HD and IM/DD) at the receiver and eavesdropper on secrecy performance are demonstrated in Figs. 4-6. Results demonstrate that better secrecy performance can be achieved while employing HD technique ($s_d = s_e = 1$) at both *D* and *E* relative to IM/DD technique ($s_d = s_e = 2$). The reason behind this outcome is due to the fact of obtaining a better SNR at the destination with HD technique compared to IM/DD technique. Our exhibited results also match with the results exhibited in [44, 49].

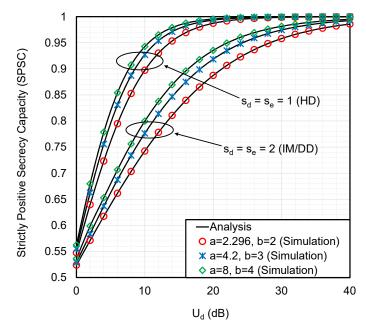


Fig. 5. SPSC versus U_d for selected values of a, b, s_d , and s_e with $U_e = -1dB$, $\epsilon = 1.1$, $r_d = r_e = 0.1$, and $\zeta_{t_d} = \zeta_{t_e} = 1$.

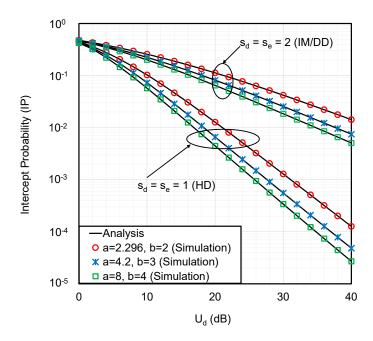


Fig. 6. IP versus U_d for selected values of a, b, s_d , and s_e with $U_e = -1dB$, $\epsilon = 1.1$, $r_d = r_e = 0.1$, and $\zeta_{t_d} = \zeta_{t_e} = 1$.

The influence of pointing error on the secrecy performance is analyzed in Figs. 7-9 by depicting SOP, SPSC, and IP against U_d . Results reveal that when the FSO link experiences severe ($\epsilon = 1.1$) to negligible pointing error ($\epsilon = 6.7$), secrecy performance improves dramatically. This is because a lower pointing error indicates better pointing accuracy. Similar impacts of pointing error were also experienced in [44, 49] that proves our analytical and simulation results are accurate. To gain further insights, we also provide asymptotic analysis and it is noteworthy that in a high SNR regime, the simulation, asymptotic, and analytical results match tightly

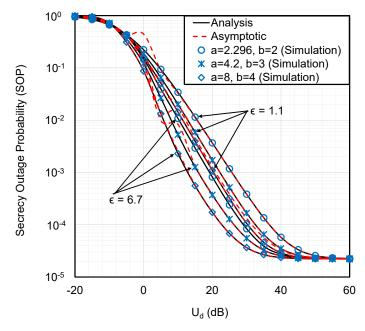


Fig. 7. SOP versus U_d for selected values of a, b, and ϵ with $\alpha = 3$, $\kappa = \mu = 2$, x = 1000, $\phi_r = 12dB$, $s_d = s_e = 1$, $U_e = -10dB$, $r_d = r_e = 0.1$, and $\zeta_{t_d} = \zeta_{t_e} = 1$.

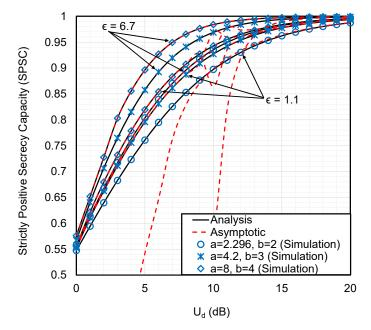


Fig. 8. SPSC versus U_d for selected values of a, b, and ϵ with $s_d = s_e = 1$, $U_e = 2dB$, $r_d = r_e = 0.1$, and $\zeta_{t_d} = \zeta_{t_e} = 1$.

with each other.

Besides the detection types and pointing error, atmospheric turbulence also affects secrecy performance as demonstrated in Figs. 4-9. Analytical and simulation results indicate that similar to results in [44] and [49], our secrecy performance is the best at weaker turbulence scenarios and vice versa holds true too. These outcomes are obvious as severe turbulence affects the received SNR at the destination quite drastically relative to weaker turbulence.

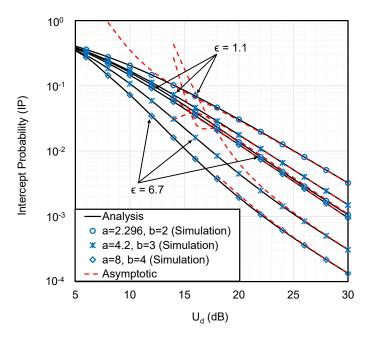


Fig. 9. IP versus U_d for selected values of a, b, and ϵ with $s_d = s_e = 1$, $U_e = 3dB$, $r_d = r_e = 0.1$, and $\zeta_{t_d} = \zeta_{t_e} = 1$.

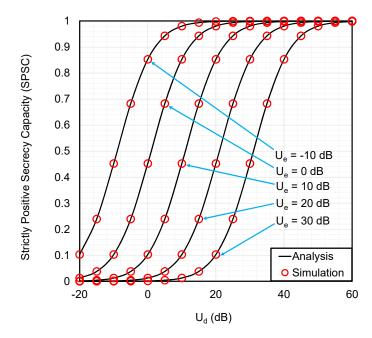


Fig. 10. SPSC versus U_d for selected values of U_e with a = 2.296, b = 2, $s_d = s_e = 1$, $\epsilon = 1.1$, $r_d = r_e = 0.1$, and $\zeta_{t_d} = \zeta_{t_e} = 1$.

We observe the impact of electrical SNR U_e of the R - E link in Fig. 10 with respect to SPSC. Our results demonstrate the expected outcome as SPSC decreases when U_e increases from a lower to a higher value. This occurs since higher U_e signifies a stronger R - E link. A similar type of result was also exhibited in [49] that strongly justifies our results.

The generic characteristics of AKM-shadowed fading is demonstrated in Fig. 11 following Table 1. It is observed from Fig. 11 that not only multipath fading channels (e.g. Rayleigh, Nakagami-*m*, and Weibull),

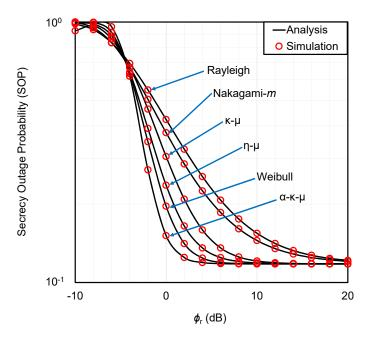


Fig. 11. SOP versus ϕ_r for selected values of α , κ , μ , and x with a = 2.296, b = 2, $s_d = s_e = 1$, $U_d = 15dB$, $U_e = 0dB$, $\epsilon = 1.1$, $r_d = r_e = 0.1$, and $\zeta_{t_d} = \zeta_{t_e} = 1$.

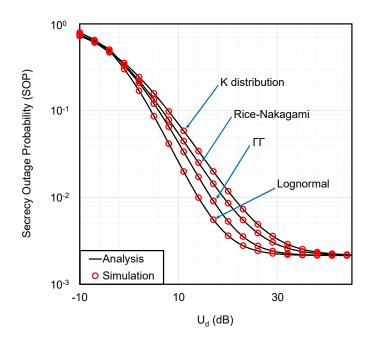


Fig. 12. SOP versus U_d for selected values of r_d , r_e , ζ_{t_d} , and ζ_{t_e} with $\alpha = 3$, $\kappa = 1$, $\mu = 2$, x = 1000, $\phi_r = 5dB$, a = 4.2, b = 3, $s_d = s_e = 1$, $U_e = -5dB$, and $\epsilon = 1.1$.

but also generalized fading channels (e.g. $\eta - \mu$, $\kappa - \mu$, and $\alpha - \kappa - \mu$) can be obtained as special cases to our proposed RF model. Figure 12 demonstrates the generic characteristics of \mathcal{M} distribution by utilizing the parameter values as presented in Table 2.

It can clearly be observed that *K* distribution, Rice-Nakagami, ΓΓ, Lognormal, etc., models can easily be obtained as special cases to our work.

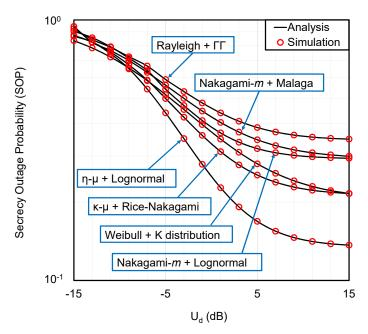


Fig. 13. SOP versus U_d for selected values of α , κ , μ , x, r_d , r_e , ζ_{t_d} , ζ_{t_e} , and b with $\phi_r = 0dB$, a = 4.2, $s_d = s_e = 1$, $U_e = -10dB$, and $\epsilon = 1.1$.

We assume our RF link experiences the AKM-shadowed fading model whereas the FSO link experiences the unified \mathcal{M} turbulence with pointing error impairment. AKM-shadowed is a composite fading model that comprises a large number of multipath and generalized fading models as listed in Table 1. On the other hand, the \mathcal{M} turbulence model also houses immense generic characteristics (Table 2) that make it one of the most popular FSO turbulence models among optical wireless communication researchers. Hence, our hybrid RF-FSO system model can unify a wide range of both existing and non-existing RF-FSO hybrid scenarios for which a summary is deduced in Table 3. Subsequently, Fig. 13 demonstrates this generalization graphically wherein we can clearly observe the proposed model exhibits significant generality and novelty relative to the open literature.

Reference Model	RF link	FSO link
-	Nakagami- <i>m</i> ($\alpha = 2, \kappa = 0, \mu = x = 2$)	Lognormal ($\zeta_{t_m} = 2, r_m = 0.0001, b = 3$)
-	Weibull ($\alpha = 3, \kappa = 0, \mu = x = 1$)	K distribution ($\zeta_{t_m} = 2, r_m = 0.1, b = 1$)
-	$\eta - \mu$ ($\alpha = 2, \kappa = 0, \mu = 4, x = 2$)	Log-normal ($\zeta_{t_m} = 2, r_m = 0.0001, b = 3$)
-	$\kappa - \mu$ ($\alpha = 2, \kappa = 1, \mu = 2, x = 100$)	Rice-Nakagami ($\zeta_{t_m} = 2, r_m = 0.1, b = 3$)
[44]	Rayleigh ($\alpha = 2, \kappa = 0, \mu = x = 1$)	$\Gamma\Gamma\left(\zeta_{t_m}=1, r_m=0, b=2\right)$
[(Scenario-2) 49]	Nakagami- m ($\alpha = 2, \kappa = 0, \mu = x = 2$)	Málaga ($\zeta_{t_m} = 1, r_m = 0.1, b = 3$)

Table 3. Special Cases of Our Proposed Model

5. CONCLUSIONS

This work focuses on the protection of secret information against FSO eavesdropping over a RF-FSO mixed system where the RF and FSO links are assumed to follow AKM-shadowed and Málaga turbulence fading models. Secrecy analysis was carried out in terms of closed-form expressions for three secrecy metrics i.e. SOP, SPSC, and IP that were validated via Monte-Carlo simulations. Additionally, we also investigated the asymptotic expressions for each metric to demonstrate more useful insights and tractability, and it is observed the asymptotic expressions exhibit appropriate tightness in high SNR regimes. Numerical results reveal that fading, shadowing, atmospheric turbulence, and pointing misalignment error have tremendous detrimental impacts on the secrecy performance. Moreover, the HD technique always outperforms IM/DD technique. Since, in our considered scenario, both RF and FSO links are generalized, our demonstrated results exhibit superiority over the existing literature via providing these results to the design engineers while working on more real-life systems considering higher order of randomness in the propagation channel.

REFERENCES

- 1. B. Makki, T. Svensson, and M.-S. Alouini, "On the performance of millimeter wave-based RF-FSO links with HARQ feedback," in 2016 IEEE 27th Annual International Symposium on Personal, Indoor, and Mobile Radio Communications (PIMRC), (IEEE, 2016), pp. 1–6.
- 2. A. Al-Habash, L. C. Andrews, and R. L. Phillips, "Mathematical model for the irradiance probability density function of a laser beam propagating through turbulent media," Opt. Eng. 40, 1554–1563 (2001).
- 3. A. A. Farid and S. Hranilovic, "Outage capacity optimization for free-space optical links with pointing errors," J. Light. technology 25, 1702–1710 (2007).
- I. S. Ansari, M. M. Abdallah, M. Alouini, and K. A. Qaraqe, "A performance study of two hop transmission in mixed underlay RF and FSO fading channels," in 2014 IEEE Wireless Communications and Networking Conference (WCNC), (2014), pp. 388–393.
- 5. F. S. Al-Qahtani, A. H. A. El-Malek, I. S. Ansari, R. M. Radaydeh, and S. A. Zummo, "Outage analysis of mixed underlay cognitive RF MIMO and FSO relaying with interference reduction," IEEE Photonics J. 9, 1–22 (2017).
- 6. I. S. Ansari, "Composite and cascaded Generalized-K fading channel modeling and their diversity and performance analysis," (2010).
- 7. M. D. Yacoub, "The α-μ distribution: A physical fading model for the stacy distribution," IEEE Transactions on Veh. Technol. 56, 27–34 (2007).
- V. K. Upaddhyay, S. K. Soni, and P. S. Chauhan, "An approximate statistical analysis of wireless channel over α- μ shadowed fading channel," Int. J. Commun. Syst. p. e4884.
- N. Bhargav, S. L. Cotton, and D. E. Simmons, "Secrecy capacity analysis over κ μ fading channels: Theory and applications," IEEE Transactions on Commun. 64, 3011–3024 (2016).
- 10. J. F. Paris, "Statistical characterization of $\kappa \mu$ shadowed fading," IEEE Transactions on Veh. Technol. **63**, 518–526 (2013).
- 11. J. P. Pena-Martin, J. M. Romero-Jerez, and C. Tellez-Labao, "Performance of selection combining diversity in $\eta \mu$ fading channels with integer values of μ ," IEEE Transactions on Veh. Technol. **64**, 834–839 (2014).
- I. S. Ansari, F. Yilmaz, and M. Alouini, "On the sum of squared η-μ random variates with application to the performance of wireless communication systems," in 2013 IEEE 77th Vehicular Technology Conference (VTC Spring), (2013), pp. 1–6.
- G. Fraidenraich and M. D. Yacoub, "The α-η-μ and α-κ-μ fading distributions," in 2006 IEEE Ninth International Symposium on Spread Spectrum Techniques and Applications, (IEEE, 2006), pp. 16–20.
- 14. C. R. N. da Silva, E. J. Leonardo, and M. D. Yacoub, "Product of two envelopes taken from $\alpha \mu$, $\kappa \mu$, and $\eta \mu$ distributions," IEEE Transactions on Commun. **66**, 1284–1295 (2017).
- P. Ramirez-Espinosa, J. M. Moualeu, D. B. da Costa, and F. J. Lopez-Martinez, "The *α κ μ* shadowed fading distribution: Statistical characterization and applications," 2019 IEEE Glob. Commun. Conf. (GLOBECOM) pp. 1–6 (2019).
- 16. A. Malik and P. Singh, "Free space optics: current applications and future challenges," Int. J. Opt. 2015 (2015).
- 17. H. A. Willebrand and B. S. Ghuman, "Fiber optics without fiber," IEEE spectrum 38, 40-45 (2001).
- I. S. Ansari, M. Alouini, and J. Cheng, "On the capacity of FSO links under Lognormal and Rician-Lognormal turbulences," in 2014 IEEE 80th Vehicular Technology Conference (VTC2014-Fall), (2014), pp. 1–6.
- 19. V. Sharma and G. Kaur, "High speed, long reach OFDM-FSO transmission link incorporating OSSB and OTSB schemes," Optik 124, 6111–6114 (2013).
- R. K. Z. Sahbudin, M. Kamarulzaman, S. Hitam, M. Mokhtar, and S. B. A. Anas, "Performance of SAC OCDMA-FSO communication systems," Optik-International J. for Light. Electron Opt. 124, 2868–2870 (2013).
- 21. I. S. Ansari, M. M. Abdallah, M. Alouini, and K. A. Qaraqe, "Outage analysis of asymmetric RF-FSO systems," in 2016 IEEE 84th Vehicular Technology Conference (VTC-Fall), (2016), pp. 1–6.
- 22. X. Zhu and J. M. Kahn, "Free-space optical communication through atmospheric turbulence channels," IEEE Transactions on communications 50, 1293–1300 (2002).
- 23. S. M. Haas and J. H. Shapiro, "Capacity of wireless optical communications," IEEE J. on Sel. Areas communications 21, 1346–1357 (2003).
- 24. M. Safari and M. Uysal, "Relay-assisted free-space optical communication," IEEE Transactions on Wirel. Commun. 7, 5441–5449 (2008).
- M. Uysal, S. M. Navidpour, and J. Li, "Error rate performance of coded free-space optical links over strong turbulence channels," IEEE Commun. Lett. 8, 635–637 (2004).
- M. Uysal, J. Li, and M. Yu, "Error rate performance analysis of coded free-space optical links over Gamma-Gamma atmospheric turbulence channels," IEEE Transactions on wireless communications 5, 1229–1233 (2006).
- 27. A. A. Farid and S. Hranilovic, "Diversity gain and outage probability for MIMO free-space optical links with misalignment," IEEE Transactions on Commun. **60**, 479–487 (2012).
- I. S. Ansari, M. S. Alouini, and J. Cheng, "Ergodic capacity analysis of free-space optical links with nonzero boresight pointing errors," IEEE Transactions on Wirel. Commun. 14, 4248–4264 (2015).
- I. S. Ansari, F. Yilmaz, and M. S. Alouini, "Performance analysis of free-space optical links over Málaga (*M*) turbulence channels with pointing errors," IEEE Transactions on Wirel. Commun. 15, 91–102 (2015).

- E. Lee, J. Park, D. Han, and G. Yoon, "Performance analysis of the asymmetric dual-hop relay transmission with mixed RF/FSO links," IEEE Photonics Technol. Lett. 23, 1642–1644 (2011).
- 31. E. Zedini, I. S. Ansari, and M.-S. Alouini, "Performance analysis of mixed Nakagami-*m* and Gamma-Gamma dual-hop FSO transmission systems," IEEE Photonics J. **7**, 1–20 (2014).
- 32. J. Zhao, S.-H. Zhao, W.-H. Zhao, Y. Liu, and X. Li, "Performance of mixed RF/FSO systems in exponentiated Weibull distributed channels," Opt. Commun. 405, 244–252 (2017).
- E. Soleimani-Nasab and M. Uysal, "Generalized performance analysis of mixed RF/FSO cooperative systems," IEEE Transactions on Wirel. Commun. 15, 714–727 (2015).
- 34. R. Li, T. Chen, L. Fan, and A. Dang, "Performance analysis of a multiuser dual-hop amplify-and-forward relay system with FSO/RF links," J. Opt. Commun. Netw. **11**, 362–370 (2019).
- 35. O. M. S. Al-Ebraheemy, A. M. Salhab, A. Chaaban, S. A. Zummo, and M.-S. Alouini, "Precise performance analysis of dual-hop mixed RF/unified-FSO DF relaying with heterodyne detection and two im-dd channel models," IEEE Photonics J. **11**, 1–22 (2019).
- J. Gupta, V. K. Dwivedi, and V. Karwal, "On the performance of RF-FSO system over rayleigh and kappa-mu/inverse gaussian fading environment," IEEE Access 6, 4186–4198 (2018).
- K. O. Odeyemi and P. A. Owolawi, "Impact of non-zero boresight pointing errors on multiuser mixed rf/fso system under best user selection scheme," Int. J. Microw. Opt. Technol 14, 210–222 (2019).
- A. Mostafa and L. Lampe, "Physical-layer security for MISO visible light communication channels," IEEE J. on Sel. Areas Commun. 33, 1806–1818 (2015).
- J.-Y. Wang, C. Liu, J.-B. Wang, Y. Wu, M. Lin, and J. Cheng, "Physical-layer security for indoor visible light communications: Secrecy capacity analysis," IEEE Transactions on Commun. 66, 6423–6436 (2018).
- H. Fang, L. Xu, and K.-K. R. Choo, "Stackelberg game based relay selection for physical layer security and energy efficiency enhancement in cognitive radio networks," Appl. Math. Comput. 296, 153–167 (2017).
- 41. D. H. Ibrahim, E. S. Hassan, and S. A. El-Dolil, "Relay and jammer selection schemes for improving physical layer security in two-way cooperative networks," computers & security **50**, 47–59 (2015).
- 42. H. Lei, H. Luo, K.-H. Park, Z. Ren, G. Pan, and M.-S. Alouini, "Secrecy outage analysis of mixed RF-FSO systems with channel imperfection," IEEE Photonics J. 10, 1–13 (2018).
- 43. H. Lei, Z. Dai, I. S. Ansari, K.-H. Park, G. Pan, and M.-S. Alouini, "On secrecy performance of mixed RF/FSO systems," IEEE Photonics J. 9, 1–14 (2017).
- 44. X. Pan, H. Ran, G. Pan, Y. Xie, and J. Zhang, "On secrecy analysis of DF based dual hop mixed RF-FSO systems," IEEE Access 7, 66725–66730 (2019).
- 45. D. R. Pattanayak, V. K. Dwivedi, and V. Karwal, "On the physical layer security of hybrid RF-FSO system in presence of multiple eavesdroppers and receiver diversity," Opt. Commun. 477, 126334 (2020).
- 46. H. Lei, Z. Dai, I. S. Ansari, K.-H. Park, G. Pan, and M.-S. Alouini, "On secrecy performance of mixed RF-FSO systems," IEEE Photonics J. 9, 1–14 (2017).
- N. A. Sarker, A. Badrudduza, S. R. Islam, S. H. Islam, I. S. Ansari, M. K. Kundu, M. F. Samad, M. B. Hossain, and H. Yu, "Secrecy performance analysis of mixed hyper-Gamma and Gamma-Gamma cooperative relaying system," IEEE Access 8, 131273–131285 (2020).
- 48. S. H. Islam, A. Badrudduza, S. R. Islam, F. I. Shahid, I. S. Ansari, M. K. Kundu, S. K. Ghosh, M. B. Hossain, A. S. Hosen, and G. H. Cho, "On secrecy performance of mixed generalized Gamma and Málaga RF-FSO variable gain relaying channel," IEEE Access (2020).
- 49. D. R. Pattanayak, V. K. Dwivedi, and V. Karwal, "Physical layer security of a two way relay based mixed FSO/RF network in the presence of multiple eavesdroppers," Opt. Commun. 463, 125429 (2020).
- 50. N. S. Mandira, M. K. Kundu, S. H. Islam, A. Badrudduza, and I. S. Ansari, "On secrecy performance of mixed $\alpha \eta \mu$ and Málaga RF-FSO variable gain relaying channel," arXiv preprint arXiv:2105.12265 (2021).
- N. H. Juel, A. Badrudduza, S. R. Islam, S. H. Islam, M. kumar Kundu, I. S. Ansari, M. M. Mowla, and K.-S. Kwak, "Secrecy performance analysis of mixed *α*-μ and Exponentiated Weibull RF-FSO cooperative relaying system," IEEE Access (2021).
- 52. H. Lei, H. Luo, K.-H. Park, I. S. Ansari, W. Lei, G. Pan, and M.-S. Alouini, "On secure mixed RF-FSO systems with TAS and imperfect CSI," IEEE Transactions on Commun. (2020).
- 53. S. H. Islam, A. Badrudduza, S. R. Islam, F. I. Shahid, I. S. Ansari, M. K. Kundu, and H. Yu, "Impact of correlation and pointing error on secure outage performance over arbitrary correlated Nakagami-*m* and *M*-turbulent fading mixed RF-FSO channel," IEEE Photonics J. **13**, 1–17 (2021).
- 54. N. A. Sarker, A. Badrudduza, M. K. Kundu, and I. S. Ansari, "Effects of eavesdropper on the performance of mixed *η μ* and DGG cooperative relaying system," arXiv preprint arXiv:2106.06951 (2021).
- 55. M. J. Saber and S. M. S. Sadough, "On secure free-space optical communications over málaga turbulence channels," IEEE Wirel. Commun. Lett. 6, 274–277 (2017).
- M. O. Hasna and M.-S. Alouini, "A performance study of dual-hop transmissions with fixed gain relays," IEEE transactions on wireless communications 3, 1963–1968 (2004).
- 57. I. Gradshteyn and I. Ryzhik, Table of integrals, series, and products (Elsevier, 2007).
- 58. M. Abramowitz and I. Stegun, "Handbook of mathematical functions: With formulas, graphs, and mathematical tables," U. S. Dep. Commer. 55 (1964).
- 59. I. S. Ansari and M. Alouini, "Asymptotic ergodic capacity analysis of composite Lognormal shadowed channels," in 2015 IEEE 81st Vehicular Technology Conference (VTC Spring), (2015), pp. 1–5.
- 60. I. S. Ansari and M. Alouini, "On the performance analysis of digital communications over Weibull-Gamma channels," in 2015 IEEE 81st Vehicular Technology Conference (VTC Spring), (2015), pp. 1–7.
- 61. E. Zedini, H. Soury, and M. Alouini, "On the performance analysis of dual-hop mixed FSO/RF systems," IEEE Transactions on Wirel. Commun. 15, 3679–3689 (2016).
- A. Jurado-Navas, J. M. Garrido-Balsells, J. F. Paris, A. Puerta-Notario, and J. Awrejcewicz, "A unifying statistical model for atmospheric optical scintillation," Numer. simulations physical engineering processes 181 (2011).
- 63. Y. Ai, A. Mathur, M. Cheffena, M. R. Bhatnagar, and H. Lei, "Physical layer security of hybrid SATELLITE-FSO cooperative systems," IEEE Photonics J. 11, 1–14 (2019).
- 64. A. Badrudduza, M. Sarkar, and M. K. Kundu, "Enhancing security in multicasting through correlated Nakagami-*m* fading channels with opportunistic relaying," Phys. Commun. **43**, 101177 (2020).

- 65. M. Ibrahim, A. S. M. Badrudduza, M. Hossen, M. K. Kundu, and I. S. Ansari, "Enhancing security of TAS/MRC based mixed RF-UOWC system with induced underwater turbulence effect," arXiv preprint arXiv:2105.09088 (2021).
- 66. A. Prudnikov, Y. Brychkov, and O. Marichev, Integrals and Series: More special functions, vol. 3 (Gordon And Breach Science Publishers, 1992).
- 67. X. Liu, "Probability of strictly positive secrecy capacity of the Rician-Rician fading channel," IEEE Wirel. Commun. Lett. 2, 50-53 (2013).
- 68. A. Pandey and S. Yadav, "Physical layer security in cooperative amplify-and-forward relay networks over mixed Nakagami-m and double Nakagami-m fading channels: performance evaluation and optimisation," IET Commun. **14**, 95–104 (2020).